1 General [intro]

1.1 Scope [intro.scope]

This International Standard specifies requirements for implementations of the C++ programming language. The first such requirement is that they implement the language, and so this International Standard also defines C++. Other requirements and relaxations of the first requirement appear at various places within the Standard.

- C++ is a general purpose programming language based on the C programming language as described in ISO/IEC 9899:1990 Programming Languages C (1.2). In addition to the facilities provided by C, C++ provides additional data types, classes, templates, exceptions, inline functions, operator overloading, function name overloading, references, free store management operators, function argument checking and type conversion, and additional library facilities. These extensions to C are summarized in C.1. The differences between C++ and ISO C¹⁾ are summarized in C.2. The extensions to C++ since 1985 are summarized in C.1.2.
- Clauses 17 through 27 (the *library clauses*) describe the Standard C++ library, which provides definitions for the following kinds of entities: macros (16.3), values (3), types (8.1, 8.3), templates (14), classes (9), functions (8.3.5), and objects (7).
- For classes and class templates, the library clauses specify partial definitions. Private members (11) are not specified, but each implementation shall supply them to complete the definitions according to the description in the library clauses.
- For functions, function templates, objects, and values, the library clauses specify declarations. Implementations shall supply definitions consistent with the descriptions in the library clauses.
- The names defined in the library have namespace scope (7.3). A C++ translation unit (2.1) obtains access to these names by including the appropriate standard library header (16.2).
- The templates, classes, functions, and objects in the library have external linkage (3.5). The implementation provides definitions for standard library entities, as necessary, while combining translation units to form a complete C++ program (2.1).

1.2 Normative references [intro.refs]

- The following standards contain provisions which, through reference in this text, constitute provisions of this International Standard. At the time of publication, the editions indicated were valid. All standards are subject to revision, and parties to agreements based on this International Standard are encouraged to investigate the possibility of applying the most recent editions of the standards indicated below. Members of IEC and ISO maintain registers of currently valid International Standards.
 - ISO/IEC 2382 Dictionary for Information Processing Systems.
 - ISO/IEC 9899:1990 Programming Languages C
 - ISO/IEC:1990 Programming Languages C AMENDMENT 1: C Integrity
- The library described in Clause 7 of the C Standard and Clause 7 of Amendment 1 to the C Standard is hereinafter called the *Standard C Library*. 1)

¹⁾ With the qualifications noted in clauses 17 through 27, and in C.4, the Standard C library is a subset of the Standard C++ library.

DRAFT: 28 May 1996

1.3 Implementation compliance

[intro.compliance]

- 1 The set of "diagnosable semantic rules" consists of all semantic rules in this International Standard except for those rules containing an explicit notation that "no diagnostic is required."
- Every conforming C++ implementation shall, within its resource limits, accept and correctly execute well-formed C++ programs, and shall issue at least one diagnostic message when presented with any ill-formed program that contains a violation of any diagnosable semantic rule or of any syntax rule.
- 3 If an ill-formed program contains no violations of diagnosable semantic rules, this International Standard places no requirement on implementations with respect to that program.
- Two kinds of implementations are defined: *hosted* and *freestanding*. For a hosted implementation, this International Standard defines the set of available libraries. A freestanding implementation is one in which execution may take place without the benefit of an operating system, and has an implementation-defined set of libraries that includes certain language-support libraries (17.3.1.3).
- Although this International Standard states only requirements on C++ implementations, those requirements are often easier to understand if they are phrased as requirements on programs, parts of programs, or execution of programs. Such requirements have the following meaning:
 - Whenever this International Standard places a requirement on the form of a program (that is, the characters, tokens, syntactic elements, and types that make up the program), and a program does not meet that requirement, the program is ill-formed and the implementation shall issue a diagnostic message when processing that program.
 - Whenever this International Standard places a requirement on the execution of a program (that is, the values of data that are used as part of program execution) and the data encountered during execution do not meet that requirement, the behavior of the program is undefined and this International Standard places no requirements at all on the behavior of the program.
- In this International Standard, a term is italicized when it is first defined. In this International Standard, the examples, the notes, the footnotes, and the non-normative annexes are not part of the normative Standard. Each example is introduced by "[Example:" and terminated by "]". Each note is introduced by "[Note:" and terminated by "]".
- A conforming implementation may have extensions (including additional library functions), provided they do not alter the behavior of any well-formed program. One example of such an extension is allowing identifiers to contain characters outside the basic source character set. Implementations are required to diagnose programs that use such extensions that are ill-formed according to this Standard. Having done so, however, they can compile and execute such programs.

1.4 Definitions [intro.defs]

- For the purposes of this International Standard, the definitions given in ISO/IEC 2382 and the following definitions apply.
 - **argument:** An expression in the comma-separated list bounded by the parentheses in a function call expression, a sequence of preprocessing tokens in the comma-separated list bounded by the parentheses in a function-like macro invocation, the operand of throw, or an expression in the comma-separated list bounded by the angle brackets in a template instantiation. Also known as an "actual argument" or "actual parameter."
 - **diagnostic message:** A message belonging to an implementation-defined subset of the implementation's output messages.
 - **dynamic type:** The *dynamic type* of an Ivalue expression is the type of the most derived object (1.7) to which the Ivalue refers. [*Example:* if a pointer (8.3.1) p whose static type is "pointer to class B" is pointing to an object of class D, derived from B (10), the dynamic type of the expression *p is "pointer to D." References (8.3.2) are treated similarly.] The *dynamic type* of an rvalue expression is its static type.

1.4 Definitions DRAFT: 28 May 1996 General 1-3

- **ill-formed program:** input to a C++ implementation that is not a well-formed program (q, v).
- **implementation-defined behavior:** Behavior, for a well-formed program construct and correct data, that depends on the implementation and that each implementation shall document.
- **implementation limits:** Restrictions imposed upon programs by the implementation.
- locale-specific behavior: Behavior that depends on local conventions of nationality, culture, and language that each implementation shall document.
- **multibyte character:** A sequence of one or more bytes representing a member of the extended character set of either the source or the execution environment. The extended character set is a superset of the basic character set.
- **parameter:** an object or reference declared as part of a function declaration or definition, or in the catch clause of an exception handler that acquires a value on entry to the function or handler; an identifier from the comma-separated list bounded by the parentheses immediately following the macro name in a function-like macro definition; or a *template-parameter*. Parameters are also known as "formal arguments" or "formal parameters."
- **signature:** The signature of a function is the information about that function that participates in overload resolution (13.3): the types of its parameters and, if the function is a class member, the *cv* qualifiers (if any) on the function itself and the class in which the member function is declared.²⁾ The signature of a template function specialization includes the types of its template arguments (14.5.5.1).
- **static type:** The *static type* of an expression is the type (3.9) resulting from analysis of the program without consideration of execution semantics. It depends only on the form of the program and does not change while the program is executing.
- **undefined behavior:** Behavior, such as might arise upon use of an erroneous program construct or of erroneous data, for which the Standard imposes no requirements. Undefined behavior may also be expected when the standard omits the description of any explicit definition of behavior. [*Note:* permissible undefined behavior ranges from ignoring the situation completely with unpredictable results, to behaving during translation or program execution in a documented manner characteristic of the environment (with or without the issuance of a diagnostic message), to terminating a translation or execution (with the issuance of a diagnostic message). Note that many erroneous program constructs do not engender undefined behavior; they are required to be diagnosed.]
- **unspecified behavior:** Behavior, for a well-formed program construct and correct data, that depends on the implementation. The implementation is not required to document which behavior occurs. [*Note:* usually, the range of possible behaviors is delineated by the Standard.]
- **well-formed program:** a C++ program constructed according to the syntax rules, diagnosable semantic rules, and the One Definition Rule (3.2).
- 2 Clause 17.1 defines additional terms that are used only in the library clauses (17-27).

1.5 Syntax notation [syntax]

In the syntax notation used in this International Standard, syntactic categories are indicated by *italic* type, and literal words and characters in constant width type. Alternatives are listed on separate lines except in a few cases where a long set of alternatives is presented on one line, marked by the phrase "one of." An optional terminal or nonterminal symbol is indicated by the subscript "opt," so

$$\{expression_{opt}\}$$

indicates an optional expression enclosed in braces.

²⁾ Function signatures do not include return type, because that does not participate in overload resolution.

- 2 Names for syntactic categories have generally been chosen according to the following rules:
 - X-name is a use of an identifier in a context that determines its meaning (e.g. class-name, typedef-name).
 - X-id is an identifier with no context-dependent meaning (e.g. qualified-id).
 - *X-seq* is one or more *X*'s without intervening delimiters (e.g. *declaration-seq* is a sequence of declarations).
 - X-list is one or more X's separated by intervening commas (e.g. expression-list is a sequence of expressions separated by commas).

1.6 The C++ memory model

[intro.memory]

- The fundamental storage unit in the C++ memory model is the *byte*. A byte is at least large enough to contain any member of the basic execution character set and is composed of a contiguous sequence of bits, the number of which is implementation-defined. The least significant bit is called the *low-order* bit; the most significant bit is called the *high-order* bit. The memory available to a C++ program consists of one or more sequences of contiguous bytes. Every byte has a unique address.³⁾
- 2 [*Note*: the representation of types is described in 3.9.]

1.7 The C++ object model

[intro.object]

- The constructs in a C++ program create, refer to, access, and manipulate objects. An *object* is a region of storage. An object is created by a *definition* (3.1), by a *new-expression* (5.3.4) or by the implementation (12.2) when needed. The properties of an object are determined when the object is created. An object can have a *name* (3). An object has a *storage duration* (3.7) which influences its *lifetime* (3.8). An object has a *type* (3.9). The term *object type* refers to the type with which the object is created. The object's type determines the number of bytes that the object occupies and the interpretation of its content. Some objects are *polymorphic* (10.3); the implementation generates information carried in each such object that makes it possible to determine that object's type during program execution. For other objects, the interpretation of the values found therein is determined by the type of the *expressions* (5) used to access them.
- Objects can contain other objects, called *sub-objects*. A sub-object can be a *member sub-object* (9.2) or a *base class sub-object* (10). An object that is not a sub-object of any other object is called a *complete object*.
- 3 For every object x, there is some object called *the complete object of* x, determined as follows:
 - If x is a complete object, then x is the complete object of x.
 - Otherwise, the complete object of x is the complete object of the (unique) object that contains x.

If a complete object, a nonstatic data member (9.2), or an array element is of class type, its type is considered the *most derived* class, to distinguish it from the class type of any base class subobject; an object of a most derived class type is called a *most derived object*.

- 4 Unless it is a bit-field (9.6), a most derived object shall have a non-zero size and shall occupy one or more bytes of storage. Base class sub-objects may have zero size. An object of POD type (3.9) shall occupy contiguous bytes of storage.
- 5 [*Note:* C++ provides a variety of built-in types and several ways of composing new types from existing types (3.9).]

³⁾ The implementation is free to disregard this, or any other, requirement as long as doing so has no perceptible effect on the execution of the program. Thus, for example, an implementation is free to place any variable in an internal register that does not have an address as long as the program does not do anything that depends on the address of the variable.

1.8 Program execution

[intro.execution]

- 1 The semantic descriptions in this International Standard define a parameterized nondeterministic abstract machine. This International Standard places no requirement on the structure of conforming implementations. In particular, they need not copy or emulate the structure of the abstract machine. Rather, conforming implementations are required to emulate (only) the observable behavior of the abstract machine as explained below.
- 2 Certain aspects and operations of the abstract machine are described in this International Standard as implementation-defined (for example, sizeof(int)). These constitute the parameters of the abstract machine. Each implementation shall include documentation describing its characteristics and behavior in these respects. Such documentation shall define the instance of the abstract machine that corresponds to that implementation (referred to as the "corresponding instance" below).
- Certain other aspects and operations of the abstract machine are described in this International Standard as 3 unspecified (for example, order of evaluation of arguments to a function). Where possible, the Standard defines a set of allowable behaviors. These define the nondeterministic aspects of the abstract machine. An instance of the abstract machine can thus have more than one possible execution sequence for a given program and a given input.
- Certain other operations are described in this International Standard as undefined (for example, the effect of 4 dereferencing the null pointer). [Note: this International Standard imposes no requirements on the behavior of programs that contain undefined behavior.
- 5 A conforming implementation executing a well-formed program shall produce the same observable behavior as one of the possible execution sequences of the corresponding instance of the abstract machine with the same program and the same input. However, if any such execution sequence contains an undefined operation, this International Standard places no requirement on the implementation executing that program with that input (not even with regard to operations previous to the first undefined operation).
- 6 The observable behavior of the abstract machine is its sequence of reads and writes to volatile data and calls to library I/O functions.⁴⁾
- 7 Accessing an object designated by a volatile Ivalue (3.10), modifying an object, modifying a file, or calling a function that does any of those operations are all side effects, which are changes in the state of the execution environment. Evaluation of an expression might produce side effects. At certain specified points in the execution sequence called sequence points, all side effects of previous evaluations shall be complete and no side effects of subsequent evaluations shall have taken place.
- Once the execution of a function begins, no expressions from the calling function are evaluated until execu-8 tion of the called function has completed.⁶⁾
- 9 In the abstract machine, all expressions are evaluated as specified by the semantics. An actual implementation need not evaluate part of an expression if it can deduce that its value is not used and that no needed side effects are produced (including any caused by calling a function or accessing a volatile object).
- 10 When the processing of the abstract machine is interrupted by receipt of a signal, only the values of objects as of the previous sequence point may be relied on. Objects that may be modified between the previous sequence point and the next sequence point need not have received their correct values yet.
- 11 An instance of each object with automatic storage duration (3.7.2) is associated with each entry into its block. Such an object exists and retains its last-stored value during the execution of the block and while the block is suspended (by a call of a function or receipt of a signal).

⁴⁾ An implementation can offer additional library I/O functions as an extension. Implementations that do so should treat calls to those functions as "observable behavior" as well.

5) Note that some aspects of sequencing in the abstract machine are unspecified; the preceding restriction upon side effects applies to

that particular execution sequence in which the actual code is generated.

6) In other words, function executions do not interleave with each other.

- The least requirements on a conforming implementation are:
 - At sequence points, volatile objects are stable in the sense that previous evaluations are complete and subsequent evaluations have not yet occurred.

1.8 Program execution

- At program termination, all data written into files shall be identical to one of the possible results that execution of the program according to the abstract semantics would have produced.
- The input and output dynamics of interactive devices shall take place in such a fashion that prompting messages actually appear prior to a program waiting for input. What constitutes an interactive device is implementation-defined.

[Note: more stringent correspondences between abstract and actual semantics may be defined by each implementation.]

- 13 A *full-expression* is an expression that is not a subexpression of another expression.
- 14 [*Note:* certain contexts in C++ cause the evaluation of a full-expression that results from a syntactic construct other than *expression* (5.18). For example, in 8.5 one syntax for *initializer* is

```
( expression-list )
```

but the resulting construct is a function call upon a constructor function with *expression-list* as an argument list; such a function call is a full-expression. For example, in 8.5, another syntax for *initializer* is

```
= initializer-clause
```

but again the resulting construct might be a function call upon a constructor function with one *assignment-expression* as an argument; again, the function call is a full-expression.]

- [Note: that the evaluation of a full-expression can include the evaluation of subexpressions that are not lexically part of the full-expression. For example, subexpressions involved in evaluating default argument expressions (8.3.6) are considered to be created in the expression that calls the function, not the expression that defines the default argument.
- 16 [*Note:* operators can be regrouped according to the usual mathematical rules only where the operators really are associative or commutative.⁷⁾ For example, in the following fragment

```
int a, b;

/*...*/

a = a + 32760 + b + 5;
```

the expression statement behaves exactly the same as

```
a = (((a + 32760) + b) + 5);
```

due to the associativity and precedence of these operators. Thus, the result of the sum (a + 32760) is next added to b, and that result is then added to 5 which results in the value assigned to a. On a machine in which overflows produce an exception and in which the range of values representable by an int is [-32768,+32767], the implementation cannot rewrite this expression as

```
a = ((a + b) + 32765);
```

since if the values for a and b were, respectively, -32754 and -15, the sum a + b would produce an exception while the original expression would not; nor can the expression be rewritten either as

```
a = ((a + 32765) + b);
```

or

$$a = (a + (b + 32765));$$

since the values for a and b might have been, respectively, 4 and -8 or -17 and 12. However on a machine

⁷⁾ Overloaded operators are never assumed to be associative or commutative.

in which overflows do not produce an exception and in which the results of overflows are reversible, the above expression statement can be rewritten by the implementation in any of the above ways because the same result will occur.

- 17 There is a sequence point at the completion of evaluation of each full-expression⁸⁾.
- When calling a function (whether or not the function is inline), there is a sequence point after the evaluation of all function arguments (if any) which takes place before execution of any expressions or statements in the function body. There is also a sequence point after the copying of a returned value and before the execution of any expressions outside the function. Several contexts in C++ cause evaluation of a function call, even though no corresponding function call syntax appears in the translation unit. [Example: evaluation of a new expression invokes one or more allocation and constructor functions; see 5.3.4. For another example, invocation of a conversion function (12.3.2) can arise in contexts in which no function call syntax appears.] The sequence points at function-entry and function-exit (as described above) are features of the function calls as evaluated, whatever the syntax of the expression that calls the function might be.
- 19 In the evaluation of each of the expressions

```
a && b
a || b
a ? b : c
a , b
```

using the built-in meaning of the operators in these expressions (5.14, 5.15, 5.16, 5.18) there is a sequence point after the evaluation of the first expression ¹⁰.

Box 1

The Working Group is still discussing whether there is a sequence point after the operand of dynamic-cast is evaluated; this is a context from which an exception might be thrown, even though no function call is performed. This has not yet been voted upon by the Working Group, and it may be redundant with the sequence point at function-exit.

As specified in 12.2, after the "end-of-full-expression" sequence point, a sequence of zero or more invocations of destructor functions for temporary objects takes place, in reverse order of the construction of each temporary object.

The sequence point at the function return is not explicitly specified in ISO C, and can be considered redundant with sequence points at full-expressions, but the extra clarity is important in C++. In C++, there are more ways in which a called function can terminate its execution, such as the throw of an exception.

10) The operators indicated in this paragraph are the built-in operators, as described in Clause 5. When one of these operators is over-

The operators indicated in this paragraph are the built-in operators, as described in Clause 5. When one of these operators is overloaded (13) in a valid context, thus designating a user-defined operator function, the expression designates a function invocation, and the operands form an argument list, without an implied sequence point between them.

- The text of the program is kept in units called *source files* in this International Standard. A source file together with all the headers (17.3.1.2) and source files included (16.2) via the preprocessing directive #include, less any source lines skipped by any of the conditional inclusion (16.1) preprocessing directives, is called a *translation unit*. [Note: a C++ program need not all be translated at the same time.]
- [Note: previously translated translation units and instantiation units can be preserved individually or in libraries. The separate translation units of a program communicate (3.5) by (for example) calls to functions whose identifiers have external linkage, manipulation of objects whose identifiers have external linkage, or manipulation of data files. Translation units can be separately translated and then later linked to produce an executable program. (3.5).

2.1 Phases of translation [lex.phases]

- 1 The precedence among the syntax rules of translation is specified by the following phases. 11)
 - 1 Physical source file characters are mapped to the source character set (introducing new-line characters for end-of-line indicators) if necessary. Trigraph sequences (2.3) are replaced by corresponding single-character internal representations. Any source file character not in the basic source character set (2.2) is replaced by the universal-character-name that designates that character. ¹²⁾
 - Each instance of a new-line character and an immediately preceding backslash character is deleted, splicing physical source lines to form logical source lines. A source file that is not empty shall end in a new-line character, which shall not be immediately preceded by a backslash character.
 - The source file is decomposed into preprocessing tokens (2.4) and sequences of white-space characters (including comments). A source file shall not end in a partial preprocessing token or partial comment ¹³⁾. Each comment is replaced by one space character. New-line characters are retained. Whether each nonempty sequence of white-space characters other than new-line is retained or replaced by one space character is implementation-defined. The process of dividing a source file's characters into preprocessing tokens is context-dependent. [Example: see the handling of < within a #include preprocessing directive.]
 - 4 Preprocessing directives are executed and macro invocations are expanded. A #include preprocessing directive causes the named header or source file to be processed from phase 1 through phase 4, recursively.
 - 5 Each source character set member, escape sequence, or universal-character-name in character literals and string literals is converted to a member of the execution character set.
 - 6 Adjacent character string literal tokens are concatenated. Adjacent wide string literal tokens are

II) Implementations must behave as if these separate phases occur, although in practice different phases might be folded together.

¹²⁾ The process of handling extended characters is specified in terms of mapping to an encoding that uses only the basic source character set, and, in the case of character literals and strings, further mapping to the execution character set. In practical terms, however, any internal encoding may be used, so long as an actual extended character encountered in the input, and the same extended character expressed in the input as a universal-character-name (i.e. using the notation), are handled equivalently.

¹³⁾ A partial preprocessing token would arise from a source file ending in one or more characters of a multi-character token followed by a "line-splicing" backslash. A partial comment would arise from a source file ending with an unclosed /* comment, or a // comment line that ends with a "line-splicing" backslash.

concatenated.

- 7 White-space characters separating tokens are no longer significant. Each preprocessing token is converted into a token. (2.6). The resulting tokens are syntactically and semantically analyzed and translated.
- 8 Translated translation units and instantiation units are combined as follows: [Note: some or all of these may be supplied from a library.] Each translated translation unit is examined to produce a list of required instantiations. [Note: this may include instantiations which have been explicitly requested (14.7.2).] The definitions of the required templates are located. It is implementation-defined whether the source of the translation units containing these definitions is required to be available. [Note: an implementation could encode sufficient information into the translated translation unit so as to ensure the source is not required here.] All the required instantiations are performed to produce instantiation units. [Note: these are similar to translated translation units, but contain no references to uninstantiated templates and no template definitions.] The program is ill-formed if any instantiation fails.
- 9 All external object and function references are resolved. Library components are linked to satisfy external references to functions and objects not defined in the current translation. All such translator output is collected into a program image which contains information needed for execution in its execution environment.

Box 2

Corfield: The inclusion model for template compilation does not require the two sentences in phase 8: The definitions of the required templates are located. It is implementation-defined whether the source of the translation units containing these definitions is required to be available.

Box 3

What about shared libraries?

2.2 Basic source character set

[lex.charset]

1 The *basic source character set* consists of 96 characters: the space character, the control characters representing horizontal tab, vertical tab, form feed, and new-line, plus the following 91 graphical characters:

```
a b c d e f g h i j k l m n o p q r s t u v w x y z
A B C D E F G H I J K L M N O P Q R S T U V W X Y Z
0 1 2 3 4 5 6 7 8 9
_ { } [ ] # ( ) < > % : ; . ? * + - / ^ & | ~ ! = , " '
```

The *universal-character-name* construct provides a way to name other characters.

hex-quad:

 $hexa decimal-digit\ hexa decimal-digit\ hexa decimal-digit\ hexa decimal-digit$

```
universal-character-name:
??u hex-quad
??U hex-quad hex-quad
```

The character designated by the universal-character-name ??UNNNNNNN is that character whose encoding in ISO/IEC 10646 is the hexadecimal value NNNNNNNN; the character designated by the universal-character-name ??uNNNN is that character whose encoding in ISO/IEC 10646 is the hexadecimal value 0000NNNN.

2.3 Trigraph sequences

[lex.trigraph]

Before any other processing takes place, each occurrence of one of the following sequences of three characters ("*trigraph sequences*") is replaced by the single character indicated in Table 1.

Table 1—trigraph sequences

DRAFT: 28 May 1996

trigraph	replacement	trigraph	replacement	trigraph	replacement
; ? =	#	35([??<	{
3.5/	\	??)]	??>	}
??′	^	??!		??-	~

2 [Example:

??=define arraycheck(a,b) a??(b??) ??!??! b??(a??)

becomes

```
#define arraycheck(a,b) a[b] || b[a]
```

—end example]

3 [*Note:* no other trigraph sequence exists. Each? that does not begin one of the trigraphs listed above is not changed.]

2.4 Preprocessing tokens

[lex.pptoken]

preprocessing-token:

header-name
identifier
pp-number
character-literal
string-literal
preprocessing-op-or-punc
each non-white-space character that cannot be one of the above

- Each preprocessing token that is converted to a token (2.6) shall have the lexical form of a keyword, an identifier, a literal, an operator, or a punctuator.
- A preprocessing token is the minimal lexical element of the language in translation phases 3 through 6. The categories of preprocessing token are: header names, identifiers, preprocessing numbers, character literals, string literals, preprocessing-op-or-punc, and single non-white-space characters that do not lexically match the other preprocessing token categories. If a ' or a " character matches the last category, the behavior is undefined. Preprocessing tokens can be separated by white space; this consists of comments (2.7), or white-space characters (space, horizontal tab, new-line, vertical tab, and form-feed), or both. As described in Clause 16, in certain circumstances during translation phase 4, white space (or the absence thereof) serves as more than preprocessing token separation. White space can appear within a preprocessing token only as part of a header name or between the quotation characters in a character literal or string literal.
- If the input stream has been parsed into preprocessing tokens up to a given character, the next preprocessing token is the longest sequence of characters that could constitute a preprocessing token, even if that would cause further lexical analysis to fail.
- [Example: The program fragment 1Ex is parsed as a preprocessing number token (one that is not a valid floating or integer literal token), even though a parse as the pair of preprocessing tokens 1 and Ex might produce a valid expression (for example, if Ex were a macro defined as +1). Similarly, the program fragment 1E1 is parsed as a preprocessing number (one that is a valid floating literal token), whether or not E is a macro name.

*

[Example: The program fragment x+++++y is parsed as x ++ ++ + y, which, if x and y are of built-in 5 types, violates a constraint on increment operators, even though the parse x ++ + ++ y might yield a correct expression.]

2.5 Alternative tokens [lex.digraph]

- Alternative token representations are provided for some operators and punctuators ¹⁴). 1
- In all respects of the language, each alternative token behaves the same, respectively, as its primary token, 2 except for its spelling ¹⁵⁾. The set of alternative tokens is defined in Table 2.

alternative	primary	alternative	primary	alternative	primary
<%	{	and	&&	and_eq	=&
%>	}	bitor		or_eq	=
<:	[or		xor_eq	^=
:>]	xor	^	not	!
%:	#	compl	~	not_eq	! =
%:%:	##	bitand	&		

Table 2—alternative tokens

2.6 Tokens [lex.token]

token:

identifier keyword literal operator punctuator

There are five kinds of tokens: identifiers, keywords, literals, 16) operators, and other separators. Blanks, 1 horizontal and vertical tabs, newlines, formfeeds, and comments (collectively, "white space"), as described below, are ignored except as they serve to separate tokens. Some white space is required to separate otherwise adjacent identifiers, keywords, and literals.

2.7 Comments [lex.comment]

1 The characters /* start a comment, which terminates with the characters */. These comments do not nest. The characters // start a comment, which terminates with the next new-line character. If there is a formfeed or a vertical-tab character in such a comment, only white-space characters shall appear between it and the new-line that terminates the comment; no diagnostic is required. [Note: The comment characters //, /*, and */ have no special meaning within a // comment and are treated just like other characters. Similarly, the comment characters // and /* have no special meaning within a /* comment.

¹⁴⁾ These include "digraphs" and additional reserved words. The term "digraph" (token consisting of two characters) is not perfectly descriptive, since one of the alternative preprocessing-tokens is %:%: and of course several primary tokens contain two characters. Nonetheless, those alternative tokens that aren't lexical keywords are colloquially known as "digraphs".

15) Thus [and <: behave differently when "stringized" (16.3.2), but can otherwise be freely interchanged.

¹⁶⁾ Literals include strings and character and numeric literals.

2.8 Header names DRAFT: 28 May 1996 Lexical conventions 2-5

2.8 Header names [lex.header]

- 1 Header name preprocessing tokens shall only appear within a #include preprocessing directive (16.2). The sequences in both forms of *header-names* are mapped in an implementation-defined manner to external source file names as specified in 16.2.
- If the characters ', ', or /* appear in the sequence between the < and > delimiters, or between the delimiters, the behavior is undefined. 17)

2.9 Preprocessing numbers

[lex.ppnumber]

```
pp-number:
digit
. digit
pp-number digit
pp-number nondigit
pp-number e sign
pp-number E sign
pp-number .
```

- 1 Preprocessing number tokens lexically include all integral literal tokens (2.13.1) and all floating literal tokens (2.13.3).
- A preprocessing number does not have a type or a value; it acquires both after a successful conversion (as part of translation phase 7, 2.1) to an integral literal token or a floating literal token.

2.10 Identifiers [lex.name]

identifier:

nondigit identifier nondigit identifier digit

¹⁷⁾ Thus, sequences of characters that resemble escape sequences cause undefined behavior.

- An identifier is an arbitrarily long sequence of letters and digits. Each universal-character-name in an identifier shall designat a character whose encoding in ISO 10646 falls into one of the ranges specified in E. Upper- and lower-case letters are different. All characters are significant. (18)
- In addition, identifiers containing a double underscore (_ _) or beginning with an underscore and an upper-case letter are reserved for use by C++ implementations and standard libraries and shall not be used otherwise; no diagnostic is required.

2.11 Keywords [lex.key]

1 The identifiers shown in Table 3 are reserved for use as keywords (that is, they are unconditionally treated as keywords in phase 7):

Table 3—keywords

asm	do	inline	short	typeid
auto	double	int	signed	typename
bool	dynamic_cast	long	sizeof	union
break	else	mutable	static	unsigned
case	enum	namespace	static_cast	using
catch	explicit	new	struct	virtual
char	extern	operator	switch	void
class	false	private	template	volatile
const	float	protected	this	wchar_t
const_cast	for	public	throw	while
continue	friend	register	true	
default	goto	reinterpret_cast	try	
delete	if	return	typedef	

Furthermore, the alternative representations shown in Table 4 for certain operators and punctuators (2.5) are reserved and shall not be used otherwise:

Table 4—alternative representations

and	and_eq	bitand	bitor	compl	not
not_eq	or	or_eq	xor	xor_eq	

¹⁸⁾ On systems in which linkers cannot accept extended characters, an encoding of the universal-character-name may be used in forming valid external identifiers. For example, some otherwise unused character or sequence of characters may be used to encode the ??u in a universal-character-name. Extended characters may produce a long external identifier, but C++ does not place a translation limit on significant characters for external identifiers. In C++, upper- and lower-case letters are considered different for all identifiers, including external identifiers.

2.12 Operators and punctuators

1 The lexical representation of C++ programs includes a number of preprocessing tokens which are used in the syntax of the preprocessor or are converted into tokens for operators and punctuators:

```
preprocessing-op-or-punc: one of
                                                ##
{
                   Γ
                                                          (
                                      응:
                                                응:응:
<:
         :>
                   <%
                             %>
         delete
                   ?
                            ::
new
                                      응
                                                         ۶
+
                   <
                                      +=
!
                            >
                                                -=
                                                                   /=
                                                                             %=
^=
         چ=
                   |=
                             <<
                                      >>
                                                >>=
                                                         <<=
                                                                   ==
                                                                             ! =
<=
         >=
                   &&
                             ++
                                                                   ->*
                                                                             ->
                            bitor
         and_eq
                   bitand
                                                         not_eq
and
                                      compl
                                                not
                                                                   or
                                                                            or_eq
         xor_eq
xor
```

Each preprocessing-op-or-punc is converted to a single token in translation phase 7 (2.1).

2.13 Literals [lex.literal]

1 There are several kinds of literals. ¹⁹⁾

literal:

integer-literal character-literal floating-literal string-literal boolean-literal

2.13.1 Integer literals [lex.icon]

```
integer-literal:
```

decimal-literal integer-suffix_{opt} octal-literal integer-suffix_{opt} hexadecimal-literal integer-suffix_{ovt}

decimal-literal:

nonzero-digit decimal-literal digit

 $octal\hbox{-} literal:$

0 octal-literal octal-digit

hexadecimal-literal:

0x hexadecimal-digit 0X hexadecimal-digit

hexadecimal-literal hexadecimal-digit

nonzero-digit: one of

1 2 3 4 5 6 7 8 9

octal-digit: one of

0 1 2 3 4 5 6 7

 $[\]overline{^{19)}}$ The term "literal" generally designates, in this International Standard, those tokens that are called "constants" in ISO C.

2-8 Lexical conventions DRAFT: 28 May 1996 2.13.1 Integer literals

```
hexadecimal-digit: one of
          0 1
                  2
                      3
                           4
                              5
                                   6 7
                                           8
          a b c d
                              f
                          е
             B C D
integer-suffix:
          unsigned-suffix long-suffix<sub>ont</sub>
          long-suffix unsigned-suffix ont
unsigned-suffix: one of
          u U
long-suffix: one of
          1 т.
```

- An integer literal is a sequence of digits that has no period or exponent part. An integer literal may have a prefix that specifies its base and a suffix that specifies its type. The lexically first digit of the sequence of digits is the most significant. A *decimal* integer literal (base ten) begins with a digit other then 0 and consists of a sequence of decimal digits. An *octal* integer literal (base eight) begins with the digit 0 and consists of a sequence of octal digits. An *hexadecimal* integer literal (base sixteen) begins with 0x or 0X and consists of a sequence of hexadecimal digits which include the decimal digits and the letters a or A through f or F with decimal values ten through fifteen. [*Example:* the number twelve can be written 12, 014, or 0XC.]
- The type of an integer literal depends on its form, value, and suffix. If it is decimal and has no suffix, it has the first of these types in which its value can be represented: int, long int, unsigned long int. If it is octal or hexadecimal and has no suffix, it has the first of these types in which its value can be represented: int, unsigned int, long int, unsigned long int. If it is suffixed by u or U, its type is the first of these types in which its value can be represented: unsigned int, unsigned long int. If it is suffixed by 1 or L, its type is the first of these types in which its value can be represented: long int, unsigned long int. If it is suffixed by ul, lu, uL, Lu, Ul, UL, or LU, its type is unsigned long int.
- A program is ill-formed if one of its translation units contains an integer literal that cannot be represented by any of the allowed types.

2.13.2 Character literals [lex.ccon]

```
character-literal:
    'c-char-sequence'
L'c-char-sequence'

c-char-sequence:
    c-char
    c-char-sequence c-char

c-char:
    any member of the source character set except
    the single-quote ', backslash \, or new-line character
    escape-sequence
    universal-character-name
```

The digits 8 and 9 are not octal digits.

²¹⁾ A decimal integer literal with no suffix never has type unsigned int. Otherwise, for example, on an implementation where unsigned int values have 16 bits and unsigned long values have strictly more than 17 bits, we would have -30000<0, -50000>0 (because 50000 would have type unsigned int), and -70000<0 (because 70000 would have type long).

2.13.2 Character literals DRAFT: 28 May 1996 Lexical conventions 2-9

```
escape-sequence:
    simple-escape-sequence
    octal-escape-sequence

simple-escape-sequence: one of
    \' \" \? \\
    \a \b \f \n \r \t \v

octal-escape-sequence:
    \octal-digit
    \octal-digit octal-digit
    \octal-digit octal-digit octal-digit

hexadecimal-escape-sequence:
    \x hexadecimal-digit
    hexadecimal-digit
hexadecimal-escape-sequence hexadecimal-digit
```

- A character literal is one or more characters enclosed in single quotes, as in 'x', optionally preceded by the letter L, as in L'x'. Single character literals that do not begin with L have type char, with value equal to the numerical value of the character in the execution character set. Multicharacter literals that do not begin with L have type int and implementation-defined value.
- A character literal that begins with the letter L, such as L'ab', is a wide-character literal. Wide-character literals have type wchar_t. Wide-character literals have implementation-defined values, regardless of the number of characters in the literal.
- Certain nongraphic characters, the single quote ', the double quote ", the question mark ?, and the back-slash \, can be represented according to Table 5.

Table 5—escape sequences

I		
new-line	NL (LF)	\n
horizontal tab	HT	\t
vertical tab	VT	$\setminus \mathbf{v}$
backspace	BS	\b
carriage return	CR	\r
form feed	FF	\f
alert	BEL	\a
backslash	\	\\
question mark	?	\?
single quote	,	\'
double quote	"	\"
octal number	000	$\setminus ooo$
hex number	hhh	$\xspace{$\setminus$} xhhh$

The double quote " and the question mark?, can be represented as themselves or by the escape sequences \" and \? respectively, but the single quote ' and the backslash \ shall be represented by the escape sequences \' and \\ respectively. If the character following a backslash is not one of those specified, the behavior is undefined. An escape sequence specifies a single character.

The escape \ooo consists of the backslash followed by one, two, or three octal digits that are taken to specify the value of the desired character. The escape \xhhh consists of the backslash followed by x followed by one or more hexadecimal digits that are taken to specify the value of the desired character. There is no

They are intended for character sets where a character does not fit into a single byte.

5

1

limit to the number of digits in a hexadecimal sequence. A sequence of octal or hexadecimal digits is terminated by the first character that is not an octal digit or a hexadecimal digit, respectively. The value of a character literal is implementation-defined if it falls outside of the implementation-defined range defined for char (for ordinary literals) or wchar t (for wide literals).

A universal-character-name is translated to the encoding, in the execution character set, of the character named. If there is no such encoding, the universal-character-name is translated to an implementation-defined encoding. [Note: in translation phase 1, a universal-character-name is introduced whenever an actual extended character is encountered in the source text. Therefore, all extended characters are described in terms of universal-character-names. However, the actual compiler implementation may use its own native character set, so long as the same results are obtained.]

2.13.3 Floating literals [lex.fcon]

```
floating-literal:
    fractional-constant exponent-part<sub>opt</sub> floating-suffix<sub>opt</sub>
    digit-sequence exponent-part floating-suffix<sub>opt</sub>

fractional-constant:
    digit-sequence<sub>opt</sub> digit-sequence
    digit-sequence
    E sign<sub>opt</sub> digit-sequence
    E sign<sub>opt</sub> digit-sequence

sign: one of
    + -

digit-sequence:
    digit
    digit-sequence digit

floating-suffix: one of
    f 1 F L
```

A floating literal consists of an integer part, a decimal point, a fraction part, an e or E, an optionally signed integer exponent, and an optional type suffix. The integer and fraction parts both consist of a sequence of decimal (base ten) digits. Either the integer part or the fraction part (not both) can be omitted; either the decimal point or the letter e (or E) and the exponent (not both) can be omitted. The integer part, the optional decimal point and the optional fraction part form the *significant part* of the floating literal. The exponent, if present, indicates the power of 10 by which the significant part is to be scaled. If the scaled value is in the range of representable values for its type, the result is either the nearest representable value, or the larger or smaller representable value immediately adjacent to the nearest representable value, chosen in an implementation-defined manner. The type of a floating literal is double unless explicitly specified by a suffix. The suffixes f and F specify float, the suffixes l and L specify long double. If the scaled value is not in the range of representable values for its type, the program is ill-formed.

2.13.4 String literals [lex.string]

```
string-literal:

"s-char-sequence<sub>opt</sub>"

L"s-char-sequence<sub>opt</sub>"

s-char-sequence:

s-char

s-char-sequence s-char
```

s-char:

any member of the source character set except the double-quote ", backslash \, or new-line character escape-sequence universal-character-name

- A string literal is a sequence of characters (as defined in 2.13.2) surrounded by double quotes, optionally beginning with the letter L, as in "..." or L"...". A string literal that does not begin with L has type "array of *n* char" and *static* storage duration (3.7), where *n* is the size of the string as defined below, and is initialized with the given characters. A string literal that begins with L, such as L"asdf", is a wide string literal. A wide string literal has type "array of *n* wchar_t" and has static storage duration, where *n* is the size of the string as defined below, and is initialized with the given characters.
- Whether all string literals are distinct (that is, are stored in nonoverlapping objects) is implementationdefined. The effect of attempting to modify a string literal is undefined.
- In translation phase 6 (2.1), adjacent string literals are concatenated and adjacent wide string literals are concatenated. If a string literal token is adjacent to a wide string literal token, the behavior is undefined. Characters in concatenated strings are kept distinct. [Example:

contains the two characters ' \xA' ' and 'B' after concatenation (and not the single hexadecimal character ' \xAB').

- After any necessary concatenation, in translation phase 7 (2.1), '\0' is appended to every string literal so that programs that scan a string can find its end.
- Escape sequences and universal-character-names in string literals have the same meaning as in character literals (2.13.2), except that the single quote ' is representable either by itself or by the escape sequence \', and the double quote " shall be preceded by a \. In a non-wide string literal, a universal-character-name may map to more than one char element. The size of a wide string literal is the total number of escape sequences, universal-character-names, and other characters, plus one for the terminating L'\0'. The size of a non-wide string literal is the total number of escape sequences and other characters, plus at least one for the multibyte encoding of each universal-character-name, plus one for the terminating '\0'.

2.13.5 Boolean literals [lex.bool]

boolean-literal: false true

1 The Boolean literals are the keywords false and true. Such literals have type bool. They are not lvalues.

- [Note: this clause presents the basic concepts of the C++ language. It explains the difference between an object and a name and how they relate to the notion of an lvalue. It introduces the concepts of a declaration and a definition and presents C++'s notion of type, scope, linkage, and storage duration. The mechanisms for starting and terminating a program are discussed. Finally, this clause presents the fundamental types of the language and lists the ways of constructing compound types from these.
- 2 This clause does not cover concepts that affect only a single part of the language. Such concepts are discussed in the relevant clauses.]
- An *entity* is a value, object, subobject, base class subobject, array element, variable, function, set of functions, instance of a function, enumerator, type, class member, template, or namespace.
- A *name* is a use of an identifier (2.10) that denotes an entity or *label* (6.6.4, 6.1). A *variable* is introduced by the declaration of an object. The variable's name denotes the object.
- Every name that denotes an entity is introduced by a *declaration*. Every name that denotes a label is introduced either by a goto statement (6.6.4) or a *labeled-statement* (6.1).
- Some names denote types, classes, enumerations, or templates. In general, it is necessary to determine whether or not a name denotes one of these entities before parsing the program that contains it. The process that determines this is called *name lookup* (3.4).
- 7 Two names are *the same* if
 - they are identifiers composed of the same character sequence; or
 - they are the names of overloaded operator functions formed with the same operator; or
 - they are the names of user-defined conversion functions formed with the same type.
- An identifier used in more than one translation unit can potentially refer to the same entity in these translation units depending on the linkage (3.5) of the identifier specified in each translation unit.

3.1 Declarations and definitions

[basic.def]

- A declaration (7) introduces names into a translation unit or redeclares names introduced by previous declarations. A declaration specifies the interpretation and attributes of these names.
- A declaration is a *definition* unless it declares a function without specifying the function's body (8.4), it contains the extern specifier (7.1.1) and neither an *initializer* nor a *function-body*, it declares a static data member in a class declaration (9.4), it is a class name declaration (9.1), or it is a typedef declaration (7.1.3), a using declaration(7.3.3), or a using directive(7.3.4).
- 3 [Example: all but one of the following are definitions:

```
// defines a
        int a;
        extern const int c = 1;
                                       // defines c
        int f(int x) { return x+a; } // defines f and defines x
        struct S { int a; int b; }; // defines S
        struct X {
                                        // defines X
                                        // defines nonstatic data member x
             int x;
                                     // declares static data member y
             static int y;
             X(): x(0) \{ \}
                                       // defines a constructor of X
        };
        int X::y = 1;
                                        // defines X∷y
        int x::y = 1;
enum { up, down };
namespace N { int d; }
                                       // defines up and down
                                       // defines N and N::d
        namespace N1 = N;
                                        // defines N1
                                        // defines anX
        X anX;
whereas these are just declarations:
        extern int a;
                                       // declares a
        extern const int c;
                                       // declares c
        int f(int);
                                       // declares f
                                       // declares S
        struct S;
        typedef int Int;
                                       // declares Int
        extern X anotherX;
                                       // declares anotherX
                                        // declares N::d
        using N::d;
—end example]
```

4 [*Note:* in some circumstances, C++ implementations implicitly define the default constructor (12.1), copy constructor (12.8), assignment operator (12.8), or destructor (12.4) member functions. [*Example:* given

the implementation will implicitly define functions to make the definition of C equivalent to

```
struct C {
    string s;
    C(): s() { }
    C(const C& x): s(x.s) { }
    C& operator=(const C& x) { s = x.s; return *this; }
    ~C() { }
};
```

—end example] —end note]

- 5 [*Note:* a class name can also be implicitly declared by an *elaborated-type-specifier* (3.3.1).]
- A program is ill-formed if the definition of any object gives the object an incompletely-defined object type (3.9).

3.2 One definition rule [basic.def.odr]

No translation unit shall contain more than one definition of any variable, function, class type, enumeration type or template.

3.2 One definition rule DRAFT: 28 May 1996 Basic concepts 3-3

A function is *used* if it is called, its address is taken, it is used to form a pointer to member, or it is a virtual member function that is not pure (10.4). Every program shall contain at least one definition of every function that is used in that program. That definition can appear explicitly in the program, it can be found in the standard or a user-defined library, or (when appropriate) it is implicitly defined (see 12.1, 12.4 and 12.8). If a non-virtual function is not defined, a diagnostic is required only if an attempt is actually made to call that function. If a virtual function is not defined and it is neither called nor used to form a pointer to member, no diagnostic is required.

Box 4

This says nothing about user-defined libraries. Probably it shouldn't, but perhaps it should be more explicit that it isn't discussing it.

A non-local variable with static storage duration shall have exactly one definition in a program unless the variable either has a built-in type or is an aggregate and unless it is either unused or used only as the operand of the sizeof operator.

Box 5

This is still uncertain.

Exactly one definition of a class is required in a translation unit if the class is used in a way that requires the class type to be complete. [Example: the following complete translation unit is well-formed, even though it never defines X:

```
struct X; // declare X as a struct type
struct X* x1; // use X in pointer formation
X* x2; // use X in pointer formation
```

—end example] [Note: the rules for declarations and expressions describe in which contexts complete class types are required. A class type T must be complete if:

- an object of type T is defined (3.1, 5.3.4), or
- an Ivalue-to-rvalue conversion is applied to an Ivalue referring to an object of type T (4.1), or
- an expression is converted (either implicitly or explicitly) to type T (4, 5.2.3, 5.2.7, 5.2.9, 5.4), or
- an expression is converted to the type pointer to T or reference to T using an implicit conversion (4), a dynamic_cast (5.2.7) or a static_cast (5.2.9), or
- a class member access operator is applied to an object expression of type T (5.2.5), or
- the typeid operator (5.2.8) or the sizeof operator (5.3.3) is applied to an operand of type T, or
- a function with a return type of type T is called (5.2.2), or
- an Ivalue of type T is assigned to (5.17).
- There can be more than one definition of a class type (9), enumeration type (7.2), inline function with external linkage (7.1.2), class template (14), non-static function template (14.5.5), static data member of a class template (14.5.1.3), member function template (14.5.1.1), or template specialization for which some template parameters are not specified (14.7, 14.5.4) in a program provided that each definition appears in a different translation unit, and provided the definitions satisfy the following requirements. Given such an entity named D defined in more than one translation unit, then
 - each definition of D shall consist of the same sequence of tokens; and
 - in each definition of D, corresponding names, looked up according to 3.4, shall refer to an entity defined within the definition of D, or shall refer to the same entity, after overload resolution (13.3) and after matching of partial template specialization (14.8.3), except that a name can refer to a const object with internal or no linkage if the object has the same integral or enumeration type in all definitions of D,

and the object is initialized with a constant expression (5.19), and the value (but not the address) of the object is used, and the object has the same value in all definitions of D; and

- in each definition of D, the overloaded operators referred to, the implicit calls to conversion operators, constructors, operator new functions and operator delete functions, shall refer to the same function, or to a function defined within the definition of D; and
- in each definition of D, a default argument used by an (implicit or explicit) function call is treated as if its token sequence were present in the definition of D; that is, the default argument is subject to the three requirements described above (and, if the default argument has sub-expressions with default arguments, this requirement applies recursively). ²³⁾
- if D is a class with an implicitly-declared constructor (12.1), it is as if the constructor was implicitly defined in every translation unit where it is used, and the implicit definition in every translation unit shall call the same constructor for a base class or a class member of D. [Example:

```
// translation unit 1:
struct X {
        X(int);
        X(int, int);
};
X::X(int = 0) { }
class D: public X { };
D d2; // X(int) called by D()
// translation unit 2:
struct X {
        X(int);
        X(int, int);
X::X(int = 0, int = 0) { }
class D: public X { };
                            // X(int, int) called by D();
                            // D()'s implicit definition
                            // violates the ODR
```

—end example] If D is a template, and is defined in more than one translation unit, then the last four requirements from the list above shall apply to names from the template's enclosing scope used in the template definition (14.6.3), and also to dependent names at the point of instantiation (14.6.2). If the definitions of D satisfy all these requirements, then the program shall behave as if there were a single definition of D. If the definitions of D do not satisfy these requirements, then the behavior is undefined.

3.3 Declarative regions and scopes

[basic.scope]

Every name is introduced in some portion of program text called a *declarative region*, which is the largest part of the program in which that name is *valid*, that is, in which that name may be used as an unqualified name to refer to the same entity. In general, each particular name is valid only within some possibly discontiguous portion of program text called its *scope*. To determine the scope of a declaration, it is sometimes convenient to refer to the *potential scope* of a declaration. The scope of a declaration is the same as its potential scope unless the potential scope contains another declaration of the same name. In that case, the potential scope of the declaration in the inner (contained) declarative region is excluded from the scope of the declaration in the outer (containing) declarative region.

2 [Example: in

^{8.3.6} describes how default argument names are looked up.

```
int j = 24;
int main()
{
        int i = j, j;
        j = 42;
}
```

the identifier j is declared twice as a name (and used twice). The declarative region of the first j includes the entire example. The potential scope of the first j begins immediately after that j and extends to the end of the program, but its (actual) scope excludes the text between the , and the j. The declarative region of the second declaration of j (the j immediately before the semicolon) includes all the text between j and j, but its potential scope excludes the declaration of j. The scope of the second declaration of j is the same as its potential scope.

- The names declared by a declaration are introduced into the scope in which the declaration occurs, except that the presence of a friend specifier (11.4), certain uses of the *elaborated-type-specifier* (3.3.1), and *using-directives* (7.3.4) alter this general behavior.
- 4 [*Note:* the name look up rules are summarized in 3.4.]

3.3.1 Point of declaration

[basic.scope.pdecl]

The *point of declaration* for a name is immediately after its complete declarator (8) and before its *initializer* (if any), except as noted below. [*Example*:

```
int x = 12;
{ int x = x; }
```

Here the second x is initialized with its own (indeterminate) value.

2 [Note: a nonlocal name remains visible up to the point of declaration of the local name that hides it. [Example:

```
const int i = 2;
{ int i[i]; }
```

declares a local array of two integers.]]

3 The point of declaration for an enumerator is immediately after its *enumerator-definition*. [Example:

```
const int x = 12; { enum { x = x }; }
```

Here, the enumerator x is initialized with the value of the constant x, namely 12.

After the point of declaration of a class member, the member name can be looked up in the scope of its class. [*Note:* this is true even if the class is an incomplete class. For example,

```
struct X {
        enum E { z = 16 };
        int b[X::z]; //ok
};
```

—end note]

- 5 The point of declaration of a class first declared in an *elaborated-type-specifier* is as follows:
 - if the *elaborated-type-specifier* has the form:

```
class-key identifier ;
```

the *elaborated-type-specifier* declares the *identifier* to be a *class-name* in the scope that contains the declaration, otherwise

— if the *elaborated-type-specifier* has the form

class-key identifier . . .

the *identifier* is declared as a *class-name* in the smallest non-class, non-function prototype scope that contains the declaration. [*Note:* except for the friend class declaration case mentioned below, any other * form of *elaborated-type-specifier* must refer to an already declared *class-name* or *enum-name*; see 3.4.3.]

6 A class declared as a friend with a declaration of the form:

friend class-key identifier;

and not previously declared is introduced in the smallest enclosing non-class scope that contains the friend declaration. A function declared as a friend and not previously declared, is introduced in the smallest enclosing non-class scope that contains the friend declaration. [*Note:* when looking for a prior declaration of a class or function introduced by a friend declaration, scopes outside of the innermost enclosing namespace scope are not considered; see 7.3.1.2.]

7 [*Note:* For point of instantiation of a template, see 14.7.1.]

3.3.2 Local scope [basic.scope.local]

- A name declared in a block (6.3) is local to that block. Its potential scope begins at its point of declaration (3.3.1) and ends at the end of its declarative region.
- The potential scope of a function parameter name in a function definition (8.4) begins at its point of declaration and ends at the end of the outermost block of the function definition. A parameter name shall not be redeclared in the outermost block of the function definition.
- 3 The name in a catch exception-declaration is local to the handler and shall not be redeclared in the outer-most block of the handler.
- Names declared in the *for-init-statement*, and in the *condition* of if, while, for, and switch statements are local to the if, while, for, or switch statement (including the controlled statement), and shall not be redeclared in a subsequent condition of that statement nor in the outermost block (or, for the if statement, any of the outermost blocks) of the controlled statement; see 6.4.

3.3.3 Function prototype scope

[basic.scope.proto]

In a function declaration, or in any function declarator except the declarator of a function definition (8.4), names of parameters (if supplied) have function prototype scope, which terminates at the end of the nearest enclosing function declarator.

3.3.4 Function scope

1 Labels (6.1) have *function scope* and may be used anywhere in the function in which they are declared. Only labels have function scope.

3.3.5 Namespace scope

[basic.scope.namespace]

The declarative region of a *namespace-definition* is its *namespace-body*. The potential scope denoted by an *original-namespace-name* is the concatenation of the declarative regions established by each of the *namespace-definitions* in the same declarative region with that *original-namespace-name*. Entities declared in a *namespace-body* are said to be *members* of the namespace, and names introduced by these declarations into the declarative region of the namespace are said to be *member names* of the namespace. A namespace member name has namespace scope. Its potential scope includes its namespace from the name's point of declaration (3.3.1) onwards, as well as the potential scope of any *using directive* (7.3.4) that nominates its namespace. [*Example:*

```
namespace N {
        int i;
        int g(int a) { return a; }
        int k();
        void q();
}
namespace { int l=1; }
// the potential scope of l is from its point of declaration
// to the end of the translation unit
namespace N {
        int g(char a)
                              // overloads N::g(int)
        {
                return 1+a;
                              // l is from unnamed namespace
        }
        int i;
                              // error: duplicate definition
        int k();
                              // ok: duplicate function declaration
        int k()
                              // ok: definition of N::k()
                return g(i); // calls N::g(int)
                              // error: different return type
        int q();
```

—end example]

- A namespace member can also be referred to after the :: scope resolution operator (5.1) applied to the name of its namespace; see 3.4.2.2.
- A name declared outside all named or unnamed namespaces (7.3), blocks (6.3) and classes (9) has *global namespace scope* (also called *global scope*). The potential scope of such a name begins at its point of declaration (3.3.1) and ends at the end of the translation unit that is its declarative region. Names declared in the global namespace scope are said to be *global*.

3.3.6 Class scope [basic.scope.class]

- 1 The following rules describe the scope of names declared in classes.
 - 1) The potential scope of a name declared in a class consists not only of the declarative region following the name's declarator, but also of all function bodies, default arguments, and constructor *ctorinitializers* in that class (including such things in nested classes).
 - 2) A name N used in a class S shall refer to the same declaration when re-evaluated in its context and in the completed scope of S.
 - 3) If reordering member declarations in a class yields an alternate valid program under (1) and (2), the program's behavior is ill-formed, no diagnostic is required.
 - 4) A name declared within a member function hides a declaration of the same name whose scope extends to or past the end of the member function's class.
 - 5) The potential scope of a declaration that extends to or past the end of a class definition also extends to the regions defined by its member definitions, even if the members are defined lexically outside the class (this includes static data member definitions, nested class definitions and member function definitions (that is, the *parameter-declaration-clause* including default arguments (8.3.6), the member function body and, for constructor functions (12.1), the ctor-initializer (12.6.2)). [Example:

```
typedef int c;
enum { i = 1 };
```

```
class X {
           char v[i]; // error: 'i' refers to ::i
                        // but when reevaluated is X::i
           int f() { return sizeof(c); } // okay: X::c
           char c;
           enum \{ i = 2 \};
       };
       typedef char*
       struct Y {
                    // error: 'T' refers to ::T
                     // but when reevaluated is Y::T
           typedef long T;
           T b;
       };
       struct Z {
           int f(const R); // error: 'R' is parameter name
                             // but swapping the two declarations
                             // changes it to a type
            typedef int R;
       };
—end example]
```

- 2 The name of a class member shall only be used as follows:
 - in the scope of its class (as described above) or a class derived (10) from its class,
 - after the . operator applied to an expression of the type of its class (5.2.5) or a class derived from its class,
 - after the -> operator applied to a pointer to an object of its class (5.2.5) or a class derived from its class,
 - after the :: scope resolution operator (5.1) applied to the name of its class or a class derived from its class.
 - or after a using declaration (7.3.3).
- 3 [*Note*: the scope of names introduced by friend declarations is described in 3.3.1.]

3.3.7 Name hiding [basic.scope.hiding]

- A name can be hidden by an explicit declaration of that same name in a nested declarative region or derived class (10.2).
- A class name (9.1) or enumeration name (7.2) can be hidden by the name of an object, function, or enumerator declared in the same scope. If a class or enumeration name and an object, function, or enumerator are declared in the same scope (in any order) with the same name, the class or enumeration name is hidden wherever the object, function, or enumerator name is visible.
- In a member function definition, the declaration of a local name hides the declaration of a member of the class with the same name; see 3.3.6. The declaration of a member in a derived class (10) hides the declaration of a member of a base class of the same name; see 10.2.
- 4 If a name is in scope and is not hidden it is said to be *visible*.

3.4 Name look up DRAFT: 28 May 1996 Basic concepts 3-9

3.4 Name look up [basic.lookup]

The name look up rules apply uniformly to all names (including *typedef-names* (7.1.3), *namespace-names* (7.3) and *class-names* (9.1)) wherever the grammar allows such names in the context discussed by a particular rule. Name look up associates the use of a name with a declaration (3.1) of that name. Name look up shall find an unambiguous declaration for the name (see 10.2). Name look up may associate more than one declaration with a name if it finds the name to be a function name; the declarations are said to form a set of overloaded functions (13.1). Overload resolution (13.3) takes place after name look up has succeeded. The access rules (11) are considered only once name look up and function overload resolution (if applicable) have succeeded. Only after name look up, function overload resolution (if applicable) and access checking have succeeded are the attributes introduced by the name's declaration used further in expression processing (5).

- A name "looked up in the context of an expression" is looked up as an unqualified name in the scope where the expression is found.
- 3 [*Note:* 3.5 discusses linkage issues. The notions of scope, point of declaration and name hiding are discussed in 3.3.]

3.4.1 Unqualified name look up

[basic.lookup.unqual]

- In all the cases listed in this subclause, the scopes are searched for a declaration in the order listed in each of the respective category; name look up ends as soon as a declaration is found for the name. If no declaration is found, the program is ill-formed.
- The declarations from the namespace nominated by a *using-directive* become visible in a namespace enclosing the *using-directive*; see 7.3.4. For the purpose of the unqualified name look up rules described in this subclause, the declarations from the namespace nominated by the *using-directive* are considered members of the enclosing namespace.
- A name used in global scope, outside of any function, class or user-declared namespace, shall be declared before its use in global scope.
- A name used in a user-declared namespace outside of the definition of any function or class shall be declared before its use in that namespace or before its use in a namespace enclosing its namespace.
- A name used in the definition of a function²⁴⁾ that is a member of namespace N (where, only for the purpose of exposition, N could represent the global scope) shall be declared before its use in the block in which it is used or in one of its enclosing blocks (6.3) or, shall be declared before its use in namespace N or, if N is a nested namespace, shall be declared before its use in one of N's enclosing namespaces. [Example:

²⁴⁾ This refers to unqualified names following the function declarator; such a name may be used as a type or as a default argument name in the *parameter-declaration-clause*, or may be used in the function body.

- A name used in the definition of a class X outside of a member function body or nested class definition ²⁵⁾ * 6 shall be declared in one of the following ways:
 - before its use in class X or be a member of a base class of X (10.2), or
 - if X is a nested class of class Y (9.7), before the definition of X in Y, or shall be a member of a base class of Y (this look up applies in turn to Y's enclosing classes, starting with the innermost enclosing class).²⁶⁾ or
 - if X is a local class (9.8) or is a nested class of a local class, before the definition of class X in a block enclosing the definition of class X, or
 - if X is a member of namespace N, or is a nested class of a class that is a member of N, or is a local class or a nested class within a local class of a function that is a member of N, before the definition of class X in namespace N or in one of N's enclosing namespaces.

[Example:

7

```
namespace M {
       class B { };
namespace N {
        class Y : public M::B {
                class X {
                        int a[i];
                };
        };
}
// The following scopes are searched for a declaration of i:
// 1) scope of class N::Y::X, before the use of i
// 2) scope of class N::Y, before the definition of N::Y::X
// 3) scope of N::Y's base class M::B
// 4) scope of namespace N, before the definition of N::Y
// 5) global scope, before the definition of N
```

—end example] [Note: when looking for a prior declaration of a class or function introduced by a friend declaration, scopes outside of the innermost enclosing namespace scope are not considered; see 7.3.1.2. [Note: 3.3.6 further describes the restrictions on the use of names in a class definition. 9.7 further describes the restrictions on the use of names in nested class definitions. 9.8 further describes the restrictions on the use of names in local class definitions.]

- A name used in the definition of a function that is a member function (9.3)²⁷⁾ of class X shall be declared in one of the following ways:
 - before its use in the block in which it is used or in an enclosing block (6.3), or
 - shall be a member of class X or be a member of a base class of X (10.2), or
 - if X is a nested class of class Y (9.7), shall be a member of Y, or shall be a member of a base class of Y (this look up applies in turn to Y's enclosing classes, starting with the innermost enclosing class), ²⁸⁾ or
 - if X is a local class (9.8) or is a nested class of a local class, before the definition of class X in a block

This refers to unqualified names following the class name; such a name may be used in the base-clause or may be used in the class definition. 26 This look up applies whether the definition of x is nested within Y's definition or whether x's definition appears in a namespace

scope enclosing Y's definition (9.7).

That is, an unqualified name following the function declarator; such a name may be used as a type or as a default argument name in the parameter-declaration-clause, or may be used in the function body, or, if the function is a constructor, may be used in the expression of a mem-initializer.

28) This look up applies whether the member function is defined within the definition of class X or whether the member function is

defined in a namespace scope enclosing X's definition.

enclosing the definition of class X, or

— if X is a member of namespace N, or is a nested class of a class that is a member of N, or is a local class or a nested class within a local class of a function that is a member of N, before the member function definition, in namespace N or in one of N's enclosing named namespaces.

[Example:

```
class B { };
namespace M {
        namespace N {
                class X : public B {
                        void f();
                };
        }
void M::N::X::f() {
        i = 16;
// The following scopes are searched for a declaration of i:
// 1) function scope of M::N::X::f, before the use of i
// 2) scope of class M::N::X
// 3) scope of M::N::X's base class B
// 4) scope of namespace M::N
// 5) scope of namespace M
// 6) global scope, before the definition of M::N::X::f
```

—end example] [Note: 9.3 and 9.4 further describe the restrictions on the use of names in member function definitions. 9.7 further describes the restrictions on the use of names in the scope of nested classes. 9.8 further describes the restrictions on the use of names in local class definitions.]

- Name look up for a name used in the definition of a friend function (11.4) defined inline in the class granting friendship shall proceed as described for look up in member function definitions. If the friend function is not defined in the class granting friendship, name look up in the friend function definition shall proceed as described for look up in namespace member function definitions.
- A name used in a function *parameter-declaration-clause* as a default argument (8.3.6) or used in the *expression* of a *mem-initializer* (12.6.2) is looked up as if the name were used in the outermost block of the function definition. In particular, the function parameter names are visible for name look up in default arguments and in *mem-initializers*. [Note: 8.3.6 further describes the restrictions on the use of names in default arguments. 12.6.2 further describes the restrictions on the use of names in a ctor-initializer.]
- A name used in the definition of a static member of class X (9.4.2) (after the *qualified-id* of the static member) is looked up as if the name was used in a member function of X. [*Note:* 9.4.2 further describes the restrictions on the use of names in the definition of a static data member.]
- A name used in the handler for a *function-try-block* (15) is looked up as if the name was used in the outermost block of the function definition. In particular, the function parameter names shall not be redeclared in the *exception-declaration* or in the outermost block of a handler for the *function-try-block*. Names declared in the outermost block of the function definition are not found when looked up in the scope of a handler for the *function-try-block*.
- 12 [*Note:* the rules for name look up in template definitions are described in 14.6.]

3.4.2 Qualified name look up

[basic.lookup.qual]

The name of a class or namespace member can be referred to after the :: scope resolution operator (5.1) applied to a *nested-name-specifier* that nominates its class or namespace. During the look up for a name preceding the :: scope resolution operator, object, function, and enumerator names are ignored. If the name found is not a *class-name* (9) or *namespace-name* (7.3.1), the program is ill-formed. [Example:

—end example]

- 2 [Note: Multiply qualified names, such as N1::N2::N3::n, can be used to refer to members of nested classes (9.7) or members of nested namespaces.
- In a declaration in which the *declarator-id* is a *qualified-id*, names used before the *qualified-id* being declared are looked up in the defining namespace scope; names following the *qualified-id* are looked up in the scope of the member's class or namespace. [Example:

—end example]

- A name prefixed by the unary scope operator :: (5.1) is looked up in global scope, in the translation unit where it is used. The name shall be declared in global namespace scope or shall be a name whose declaration is visible in global scope because of a using directive (3.4.2.2). The use of :: allows a global name to be referred to even if its identifier has been hidden (3.3.7).
- A nested-name-specifier that names a scalar type, followed by ::, followed by ~type-name is a pseudo-destructor-name for a scalar type (5.2.4). The type-name is looked up as a type in the scope of the nested-name-specifier. [Example:

—end example] [Note: 3.4.4 describes how name look up proceeds after the . and -> operators.]

3.4.2.1 Class members [class.qual]

If the *nested-name-specifier* of a *qualified-id* nominates a class, the name specified after the *nested-name-specifier* is looked up in the scope of the class. The name shall represent a member of that class or a member of one of its base classes (10). [*Note:* a class member can be referred to using a *qualified-id* as soon as the member point of declaration (3.3.1) in the class *member-specification* has been encountered.] [*Note:* 10.2 describes how name look up proceeds in class scope.]

A class member name hidden by a name in a nested declarative region or by the name of a derived class member can still be found if qualified by the name of its class followed by the :: operator.

3.4.2.2 Namespace members

[namespace.qual]

- 1 If the *nested-name-specifier* of a *qualified-id* nominates a namespace, the name specified after the *nested-name-specifier* is looked up in the scope of the namespace.
- Given X::m, where X is a namespace, if m is declared directly in X, let S be the set of all such declarations of m. Else if there are no *using-directives* in X, S is the empty set. Else let S be the union of all sets of declarations of m found in the namespaces designated by the *using-directives* in X. If m is declared directly in these namespaces, let S be the set of all such declarations of m. Else if these namespaces do not contain any *using-directives*, S is the empty set. Else, this search is applied recursively to the namespaces designated by the *using-directives* in these namespaces. No namespace is searched more than once in the lookup of a name. If S is the empty set the program is ill-formed, otherwise S is the required set of declarations of m. If S has exactly one member then X::m refers to that member. Otherwise if the use of m is not one that allows a unique declaration to be chosen from S, the program is ill-formed. [Note: the choice could be made by overload resolution (13.3) or resolution between class names and non-class names (9.1). For example:

```
int x;
namespace Y {
        void f(float);
        void h(int);
}
namespace Z {
        void h(double);
namespace A {
        using namespace Y;
        void f(int);
        void g(int);
        int i;
}
namespace B {
        using namespace Z;
        void f(char);
        int i;
}
namespace AB {
        using namespace A;
        using namespace B;
        void g();
}
```

```
void h()
                     // g is declared directly in AB,
        AB::q();
                     // therefore S is { AB::g() } and AB::g() is chosen
                     // f is not declared directly in AB so the rules are
        AB::f(1);
                     // applied recursively to A and B;
                     // namespace Y is not searched and Y::f(float)
                     // is not considered;
                     // S is \{ A::f(int), B::f(char) \} and overload
                     // resolution chooses A::f(int)
        AB::f('c');
                    // as above but resolution chooses B::f(char)
        AB::x++;
                     // x is not declared directly in AB, and
                     // is not declared in A or B, so the rules are
                     // applied recursively to Y and Z,
                     // S is \{\ \} so the program is ill-formed
                     // i is not declared directly in AB so the rules are
        AB::i++;
                     // applied recursively to A and B,
                     // S is { A::i, B::i } so the use is ambiguous
                     // and the program is ill-formed
        AB::h(16.8); // h is not declared directly in AB and
                     // not declared directly in A or B so the rules are
                     // applied recursively to Y and Z,
                     // S is { Y::h(int), Z::h(float) } and overload
                     // resolution chooses Z::h(float)
}
```

The same declaration found more than once is not an ambiguity (because it is still a unique declaration). For example:

```
namespace A {
        int a;
}
namespace B {
       using namespace A;
}
namespace C {
       using namespace A;
namespace BC {
       using namespace B;
       using namespace C;
}
void f()
        BC::a++; // ok: S is { A::a, A::a }
namespace D {
        using A::a;
namespace BD {
       using namespace B;
        using namespace D;
}
```

```
void g()
{
         BD::a++; // ok: S is { A::a, A::a }
}
```

4 Since each referenced namespace is searched at most once, the following is well-defined:

```
namespace B {
    int b;
}

namespace A {
    using namespace B;
    int a;
}

namespace B {
    using namespace A;
}

void f()
{
    A::a++; // ok: a declared directly in A, S is { A::a }
    B::a++; // ok: both A and B searched (once), S is { A::a }
    A::b++; // ok: both A and B searched (once), S is { B::b }
    B::b++; // ok: b declared directly in B, S is { B::b }
}
```

—end note]

During the look up of a qualified namespace member name, if the look up finds more than one declaration of the member, and if one declaration introduces a class name or enumeration name and the other declarations either introduce the same object, the same enumerator or a set of functions, the non-type name hides the class or enumeration name if and only if the declarations are from the same namespace; otherwise (the declarations are from different namespaces), the program is ill-formed. [*Example*:

In a declaration for a namespace member in which the *declarator-id* is a *qualified-id*, given that the *qualified-id* for the namespace member has the form

nested-name-specifier unqualified-id

the *unqualified-id* shall name a member of the namespace designated by the *nested-name-specifier*. [Example:

—end example] However, in such namespace member declarations, the nested-name-specifier may rely on using-directives to implicitly provide the initial part of the nested-name-specifier. [Example:

3.4.3 Elaborated type specifiers

1

3

[basic.lookup.elab]

- An *elaborated-type-specifier* may be used to refer to a previously declared *class-name* or *enum-name* even though the name has been hidden by an object, function, or enumerator declaration (3.3.7). The *class-name* or *enum-name* in the *elaborated-type-specifier* may either be a simple *identifier* or be a *qualified-id*.
- If the name in the *elaborated-type-specifier* is a simple *identifer*, and unless the *elaborated-type-specifier* has the following form:

```
class-key identifier ;
```

the *identifier* is looked up according to 3.4.1 but ignoring any objects, functions or enumerators that have been declared. If this name look up finds a *typedef-name*, the *elaborated-type-specifier* is ill-formed. If the *elaborated-type-specifier* refers to an *enum-name* and this look up does not find a previously declared *enum-name*, the *elaborated-type-specifier* is ill-formed. If the *elaborated-type-specifier* refers to an *class-name* and this look up does not find a previously declared *class-name*, or if the *elaborated-type-specifier* has the form:

```
class-key identifier ;
```

the elaborated-type-specifier is a declaration that introduces the class-name as described in 3.3.1.

If the name is a *qualified-id*, the name is looked up according its qualifications, as described in 3.4.2, but ignoring any objects, functions or enumerators that have been declared. If this name look up finds a *typedef-name*, the *elaborated-type-specifier* is ill-formed. If this name look up does not find a previously declared *class-name* or *enum-name*, the *elaborated-type-specifier* is ill-formed. [*Example*:

```
struct Data {
      struct Node* Node;
                         // ok: Refers to Node at global scope
      friend struct ::Glob; // error: Glob is not declared
                        // cannot introduce a qualified type
      friend struct Glob;
                         // ok: Declares Glob in global scope
      /* ... */
};
struct Base {
      struct Data;
                                // ok: Declares nested Data
      struct ::Data* thatData; // ok: Refers to ::Data
      friend class ::Data; // ok: global Data is a friend
      friend class Data;
                                // ok: nested Data is a friend
      struct Data;
                                // ok: Redeclares nested Data
};
                  // ok: Redeclares Data at global scope
struct Data;
struct ::Data;
                  // error: cannot introduce a qualified type
struct Base::Data;
                  // error: cannot introduce a qualified type
struct Base::Datum; // error: Datum undefined
struct Base::Data* pBase; // ok: refers to nested Data
```

3.4.4 Class member access

[basic.lookup.classref]

- If the *id-expression* in a class member access (5.2.5) is an *unqualified-id*, and the type of the object expression is of a class type C (or of pointer to a class type C), the *unqualified-id* is looked up in the scope of class C. If the type of the object expression is of pointer to scalar type, the *unqualified-id* is looked up in the scope of the object expression.
- If the *unqualified-id* is *"type-name*, and the type of the object expression is of a class type C (or of pointer to a class type C), the *type-name* is looked up in the context of the entire *postfix-expression* and in the scope of class C. The *type-name* shall refer to a *class-name*. If *type-name* is found in both contexts, the name shall refer to the same class type. If the type of the object expression is of scalar type, the *type-name* is looked up in the scope of the object expression (5.2.4).
- 3 If the *id-expression* in a class member access is a *qualified-id* of the form

```
class-name-or-namespace-name::...
```

the *class-name-or-namespace-name* following the . or -> operator is looked up both in the context of the entire *postfix-expression* and in the scope of the class of the object expression. If the name is found only in the scope of the class of the object expression, the name shall refer to a *class-name*. If the name is found only in the context of the entire *postfix-expression*, the name shall refer to a *class-name* or *namespace-name*. If the name is found in both contexts, the *class-name-or-namespace-name* shall refer to the same entity. [*Note:* because the name of a class is inserted in its class scope (9), the name of a class is also considered a nested member of that class.]

4 If the *qualified-id* has the form

```
::class-name-or-namespace-name::...
```

the class-name-or-namespace-name is looked up in global scope as a class-name or namespace-name.

If the *nested-name-specifier* contains a class *template-id* (14.2), its *template-arguments* are evaluated in the context in which the entire *postfix-expression* occurs.

If the *id-expression* is a *conversion-function-id*, its *conversion-type-id* shall denote the same type in both the context in which the entire *postfix-expression* occurs and in the context of the class of the object expression (or the class pointed to by the pointer expression).

3.4.5 Using directives and namespace aliases

[basic.lookup.udir]

When looking up a *namespace-name* in a *using-directive* or *namespace-alias-definition*, only namespace names are considered.

3.5 Program and linkage

[basic.link]

1 A *program* consists of one or more *translation units* (2) linked together. A translation unit consists of a sequence of declarations.

translation unit:

declaration- seq_{opt}

- A name is said to have *linkage* when it might denote the same object, reference, function, type, template, namespace or value as a name introduced by a declaration in another scope:
 - When a name has *external linkage*, the entity it denotes can be referred to by names from scopes of other translation units or from other scopes of the same translation unit.
 - When a name has *internal linkage*, the entity it denotes can be referred to by names from other scopes in the same translation unit.
 - When a name has *no linkage*, the entity it denotes cannot be referred to by names from other scopes.
- 3 A name having namespace scope (3.3.5) has internal linkage if it is the name of
 - an object that is explicitly declared static or, is explicitly declared const and neither explicitly declared extern nor previously declared to have external linkage; or
 - a function that is explicitly declared static or, is explicitly declared inline and neither explicitly declared extern nor previously declared to have external linkage; or
 - a function template that is explicitly declared static or, is explicitly declared inline; or
 - the name of a data member of an anonymous union.
- 4 A name having namespace scope has external linkage if it is the name of
 - an object, unless it has internal linkage; or
 - a function, unless it has internal linkage; or
 - a named class (9), or an unnamed class defined in a typedef declaration in which the class has the typedef name for linkage purposes (7.1.3); or
 - a named enumeration (7.2), or an unnamed enumeration defined in a typedef declaration in which the enumeration has the typedef name for linkage purposes (7.1.3); or
 - an enumerator belonging to an enumeration with external linkage; or
 - a template, unless it is a function template that has internal linkage (14); or
 - a namespace (7.3), unless it is declared within an unnamed namespace.
- 5 In addition, a name of class scope has external linkage if the name of the class has external linkage.
- The name of a function declared in a block scope has linkage. If the block scope function declaration matches a prior visible declaration of the same function, the function name receives the linkage of the previous declaration; otherwise, it receives external linkage. The name of an object declared by a block scope extern declaration has linkage. If the block scope declaration matches a prior visible declaration of the same object, the name introduced by the block scope declaration receives the linkage of the previous

declaration; otherwise, it receives external linkage. [Example:

```
static void f();
static int i = 0;
void g() {
        extern void f(); // internal linkage
        int i; // 'i' has no linkage
        {
            extern void f(); // internal linkage
            extern int i; // external linkage
        }
}
```

—end example]

Names not covered by these rules have no linkage. Moreover, except as noted, a name declared in a local scope (3.3.2) has no linkage. A name with no linkage (notably, the name of a class or enumeration declared in a local scope (3.3.2)) shall not be used to declare an entity with linkage. If a declaration uses a typedef name, it is the linkage of the type name to which the typedef refers that is considered. [Example:

—end example] This implies that names with no linkage cannot be used as template arguments (14.3).

- Two names that are the same (3) and that are declared in different scopes shall denote the same object, reference, function, type, enumerator, template or namespace if
 - both names have external linkage or else both names have internal linkage and are declared in the same translation unit; and
 - both names refer to members of the same namespace or to members, not by inheritance, of the same class; and
 - when both names denote functions, the function types are identical for purposes of overloading; and
 - when both names denote function templates, the signatures (14.5.5.1) are the same.
- After all adjustments of types (during which typedefs (7.1.3) are replaced by their definitions), the types specified by all declarations of a particular external name shall be identical, except that declarations for an array object can specify array types that differ by the presence or absence of a major array bound (8.3.4), and declarations for functions with the same name can specify different numbers and types of parameters (8.3.5). A violation of this rule on type identity does not require a diagnostic.
- 10 [Note: linkage to non-C++ declarations can be achieved using a linkage-specification (7.5).]

3.6 Start and termination

[basic.start]

3.6.1 Main function [basic.start.main]

- A program shall contain a global function called main, which is the designated start of the program. It is implementation-defined whether a program in a freestanding environment is required to define a main function. [Note: in a freestanding environment, start-up and termination is implementation-defined; start-up contains the execution of constructors for objects of namespace scope with static storage duration; termination contains the execution of destructors for objects with static storage duration.]
- An implementation shall not predefine the main function. This function shall not be overloaded. It shall have a return type of type int, but otherwise its type is implementation-defined. All implementations shall allow both of the following definitions of main:

```
int main() { /* ... */ }
int main(int argc, char* argv[]) { /* ... */ }
```

In the latter form argc shall be the number of arguments passed to the program from the environment in which the program is run. If argc is nonzero these arguments shall be supplied in argv[0] through argv[argc-1] as pointers to the initial characters of null-terminated multibyte strings (NTMBSs) and argv[0] shall be the pointer to the initial character of a NTMBS that represents the name used to invoke the program or "". The value of argc shall be nonnegative. The value of argv[argc] shall be 0. [Note: it is recommended that any further (optional) parameters be added after argv.]

- The function main shall not be called from within a program. The linkage (3.5) of main is implementation-defined. A program that takes the address of main, or declares it inline or static is ill-formed. The name main is not otherwise reserved. [Example: member functions, classes, and enumerations can be called main, as can entities in other namespaces.]
- 4 Calling the function

and

```
void exit(int);
```

declared in <cstdlib> (18.3) terminates the program without leaving the current block and hence without destroying any objects with automatic storage duration (12.4). If exit is called to end a program during the destruction of an object with static storage duration, the program has undefined behavior.

A return statement in main has the effect of leaving the main function (destroying any objects with automatic storage duration) and calling exit with the return value as the argument. If control reaches the end of main without encountering a return statement, the effect is that of executing

```
return 0;
```

3.6.2 Initialization of non-local objects

[basic.start.init]

- The storage for objects with static storage duration (3.7.1) shall be zero-initialized (8.5) before any other initialization takes place. Objects of POD types (3.9) with static storage duration initialized with constant expressions (5.19) shall be initialized before any dynamic initialization takes place. Objects of namespace scope with static storage duration defined in the same translation unit and dynamically initialized shall be initialized in the order in which their definition appears in the translation unit. [*Note:* 8.5.1 describes the order in which aggregate members are initialized. The initialization of local static objects is described in 6.7.]
- An implementation is permitted to perform the initialization of an object of namespace scope with static storage duration as a static initialization even if such initialization is not required to be done statically, provided that
 - the dynamic version of the initialization does not change the value of any other object of namespace scope with static storage duration prior to its initialization, and
 - the static version of the initialization produces the same value in the initialized object as would be produced by the dynamic initialization if all objects not required to be initialized statically were initialized dynamically.

[Note: as a consequence, if the initialization of an object obj1 refers to an object obj2 of namespace scope with static storage duration potentially requiring dynamic initialization and defined later in the same translation unit, it is unspecified whether the value of obj2 used will be the value of the fully initialized obj2 (because obj2 was statically initialized) or will be the value of obj2 merely zero-initialized. For example,

It is implementation-defined whether the dynamic initialization (8.5, 9.4, 12.1, 12.6.1) of an object of namespace scope with static storage duration is done before the first statement of main or deferred to any point in time after the first statement of main but before the first use of a function or object defined in the same translation unit. [Example:

```
// -- File 1 --
#include "a.h"
#include "b.h"
B b;
A::A(){
        b.Use();
// -- File 2 --
#include "a.h"
A a;
// -- File 3 --
#include "a.h"
#include "b.h"
extern A a;
extern B b;
main() {
        a.Use();
        b.Use();
}
```

It is implementation-defined whether a is defined before main is entered or whether its definition is delayed until a is first used in main. It is implementation-defined whether b is defined before main is entered or whether its definition is delayed until b is first used in main. In particular, if a is defined before main is entered, it is not guaranteed that b will be initialized before it is used by the initialization of a, that is, before A::A is called.]

If construction or destruction of a non-local static object ends in throwing an uncaught exception, the result is to call terminate (18.6.3.3).

3.6.3 Termination [basic.start.term]

- Destructors (12.4) for initialized objects of static storage duration (declared at block scope or at namespace scope) are called when returning from main and when calling exit (18.3). These objects are destroyed in the reverse order of the completion of their constructors. For an object of array or class type, all subobjects of that object are destroyed before any local object with static storage duration initialized during the construction of the subobjects is destroyed.
- If a function contains a local object of static storage duration that has been destroyed and the function is called during the destruction of an object with static storage duration, the program has undefined behavior if the flow of control passes through the definition of the previously destroyed local object.
- If a function is registered with atexit (see <cstdlib>, 18.3) then following the call to exit, any objects with static storage duration initialized prior to the registration of that function will not be destroyed until the registered function is called from the termination process and has completed. For an object with static storage duration constructed after a function is registered with atexit, then following the call to

exit, the registered function is not called until the execution of the object's destructor has completed.

- Where a C++ implementation coexists with a C implementation, any actions specified by the C implementation to take place after the atexit functions have been called take place after all destructors have been called.
- 5 Calling the function

```
void abort();
```

declared in <cstdlib> terminates the program without executing destructors for objects of automatic or static storage duration and without calling the functions passed to atexit().

3.7 Storage duration [basic.stc]

- Storage duration is the property of an object that defines the minimum potential lifetime of the storage containing the object. The storage duration is determined by the construct used to create the object and is one of the following:
 - static storage duration
 - automatic storage duration
 - dynamic storage duration
- 2 Static and automatic storage durations are associated with objects introduced by declarations (3.1). The dynamic storage duration is associated with objects created with operator new (5.3.4).
- 3 The storage class specifiers static and auto are related to storage duration as described below.
- 4 References (8.3.2) might or might not require storage; however, the storage duration categories apply to references as well.

3.7.1 Static storage duration

[basic.stc.static]

- 1 All non-local objects have *static storage duration*. The storage for these objects shall last for the duration of the program (3.6.2, 3.6.3).
- If an object of static storage duration has initialization or a destructor with side effects, it shall not be eliminated even if it appears to be unused.
- The keyword static can be used to declare a local variable with static storage duration. [Note: 6.7 describes the initialization of local static variables; 3.6.3 describes the destruction of local static variables.]
- 4 The keyword static applied to a class data member in a class definition gives the data member static storage duration.

3.7.2 Automatic storage duration

[basic.stc.auto]

- 1 Local objects explicitly declared auto or register or not explicitly declared static or extern have automatic storage duration. The storage for these objects lasts until the block in which they are created exits.
- 2 [*Note:* these objects are initialized and destroyed as described 6.7.]
- If a named automatic object has initialization or a destructor with side effects, it shall not be destroyed before the end of its block, nor shall it be eliminated as an optimization even if it appears to be unused.

3.7.3 Dynamic storage duration

[basic.stc.dynamic]

1 Objects can be created dynamically during program execution (1.8), using new-expressions (5.3.4), and destroyed using *delete-expressions* (5.3.5). A C++ implementation provides access to, and management of, dynamic storage via the global allocation functions operator new and operator new[] and the global deallocation functions operator delete and operator delete[].

DRAFT: 28 May 1996

2 The global allocation and deallocation functions are always implicitly declared. The library provides default definitions for them (18.4.1). A C++ program shall provide at most one definition of any of the functions

```
::operator new(size_t)
::operator new(size_t, void*)
::operator new(size_t, const std::nothrow&)
::operator new[](size_t)
::operator new[](size_t, void*)
::operator new[](size_t, const std::nothrow&)
::operator delete(void*)
::operator delete(void*, void*)
::operator delete(void*, const std::nothrow&)
::operator delete[](void*)
::operator delete[](void*, void*)
::operator delete[](void*, const nothrow&)
```

Any such function definitions replace the default versions. This replacement is global and takes effect upon program startup (3.6). Allocation and/or deallocation functions can also be declared and defined for any

3 Any allocation and/or deallocation functions defined in a C++ program shall conform to the semantics specified in this subclause.

3.7.3.1 Allocation functions

[basic.stc.dynamic.allocation]

- Allocation functions shall be class member functions or global functions; a program is ill-formed if alloca-1 tion functions are declared in a namespace scope other than global scope or declared static in global scope. They can be overloaded, but the return type shall always be void* and the first parameter type shall always be size t (5.3.3), an implementation-defined integral type defined in the standard header <cstddef> (18). For these functions, parameters other than the first can have associated default arguments (8.3.6).
- 2 The function shall return the address of a block of available storage at least as large as the requested size. The order, contiguity, and initial value of storage allocated by successive calls to an allocation function is unspecified. The pointer returned is suitably aligned so that it can be assigned to a pointer of any type and then used to access such an object or an array of such objects in the storage allocated (until the storage is explicitly deallocated by a call to a corresponding deallocation function). The pointer returned points to the start (lowest byte address) of the allocated storage. If the size of the space requested is zero, the value returned shall not be a null pointer value (4.10) and shall not point to or within any other currently allocated storage. The results of dereferencing a pointer returned as a request for zero size are undefined.²⁹⁾
- If an allocation function is unable to obtain an appropriate block of storage, it can invoke the currently 3 installed new handler³⁰⁾ and/or throw an exception (15) of class bad alloc (18.4.2.1) or a class derived from bad_alloc.

The intent is to have operator new() implementable by calling malloc() or calloc(), so the rules are substantially the same. C++ differs from C in requiring a zero request to return a non-null pointer. 30) A program-supplied allocation function can obtain the address of the currently installed new_handler (18.4.2.2) using the

set_new_handler() function(18.4.2.3).

4 If the allocation function returns the null pointer the result is implementation-defined.

3.7.3.2 Deallocation functions

[basic.stc.dynamic.deallocation]

- 1 Deallocation functions shall be class member functions or global functions; a program is ill-formed if deallocation functions are declared in a namespace scope other than global scope or declared static in global scope.
- Each deallocation function shall return void and its first parameter shall be void*. For class member deallocation functions, a second parameter of type size_t (18.1) may be added. If both versions are declared in the same class, the one-parameter form is the usual deallocation function and the two-parameter form is used for placement delete (5.3.4). If the second version is declared but not the first, it is the usual deallocation function, not placement delete.
- The value of the first parameter supplied to a deallocation function shall be a null pointer value, or refer to storage allocated by the corresponding allocation function (even if that allocation function was called with a zero argument). If the value of the first argument is a null pointer value, the call to the deallocation function has no effect. If the value of the first argument refers to a pointer already deallocated, the effect is undefined.
- If the argument given to a deallocation function is a pointer that is not the null pointer value (4.10), the deallocation function will deallocate the storage referenced by the pointer and render the pointer invalid. The value of a pointer that refers to *deallocated storage* is indeterminate. The effect of using the value of a pointer to deallocated storage is undefined.³¹⁾

3.7.4 Duration of sub-objects

[basic.stc.inherit]

1 The storage duration of member subobjects, base class subobjects and array elements is that of their complete object (1.7).

3.8 Object Lifetime [basic.life]

- 1 The *lifetime* of an object is a runtime property of the object. The lifetime of an object of type T begins
 - storage with the proper alignment and size for type T is obtained, and
 - if T is a class type with a non-trivial constructor (12.1), the constructor call has completed.

The lifetime of an object of type T ends when:

- if T is a class type with a non-trivial destructor (12.4), the destructor call starts, or
- the storage which the object occupies is reused or released.
- [*Note:* the lifetime of an array object or of an object of POD types (3.9) starts as soon as storage with proper size and alignment is obtained, and its lifetime ends when the storage which the array or object occupies is reused or released. 12.6.2 describes the lifetime of base and member subobjects.
- The properties ascribed to objects throughout this International Standard apply for a given object only during its lifetime. [*Note:* in particular, before the lifetime of an object starts and after its lifetime ends there are significant restrictions on the use of the object, as described below, in 12.6.2 and in 12.7. Also, the behavior of an object under construction and destruction might not be the same as the behavior of an object whose lifetime has started and not ended. 12.6.2 and 12.7 describe the behavior of objects during the construction and destruction phases.]

³¹⁾ On some implementations, it causes a system-generated runtime fault.

- A program may end the lifetime of any object by reusing the storage which the object occupies or by explicitly calling the destructor for an object of a class type with a non-trivial destructor. For an object of a class type with a non-trivial destructor, the program is not required to call the destructor explicitly before the storage which the object occupies is reused or released; however, if there is no explicit call to the destructor or if a *delete-expression* (5.3.5) is not used to release the storage, the destructor shall not be implicitly called and any program that depends on the side effects produced by the destructor has undefined behavior.
- Before the lifetime of an object has started but after the storage which the object will occupy has been allocated ³²⁾ or, after the lifetime of an object has ended and before the storage which the object occupied is reused or released, any pointer that refers to the storage location where the object will be or was located may be used but only in limited ways. Such a pointer refers to allocated storage (3.7.3.2), and using the pointer as if the pointer were of type void*, is well-defined. Such a pointer may be dereferenced (to initialize a reference, for example) but converting the resulting lvalue to an rvalue (4.1) results in undefined behavior. If the object will be or was of a class type with a non-trivial destructor, and the pointer is used as the operand of a *delete-expression*, the program has undefined behavior. If the object will be or was of a non-POD class type, the program has undefined behavior if:
 - the pointer is used to access a non-static data member or call a non-static member function of the object, or
 - the pointer is implicitly converted (4.10) to a pointer to a base class type, or
 - the pointer is used as the operand of a static_cast (5.2.9) (except when the conversion is to void* or char*)
 - the pointer is used as the operand of a dynamic_cast (5.2.7). [Example:

```
struct B {
       virtual void f();
       void mutate();
       virtual ~B();
};
struct D1 : B { void f(); };
struct D2 : B { void f(); };
void B::mutate() {
       new (this) D2; // reuses storage - ends the lifetime of '*this'
                       // undefined behavior
       f();
        ... = this;
                       // ok, 'this' points to valid memory
}
void g() {
       void* p = malloc(sizeof(D1) + sizeof(D2));
       B* pb = new (p) D1;
       pb->mutate();
                       // ok: pb points to valid memory
       ida&
                       // ok: pb points to valid memory
       void* q = pb;
       pb->f();
                       // undefined behavior, lifetime of *pb has ended
}
```

6

Similarly, before the lifetime of an object has started but after the storage which the object will occupy has been allocated or, after the lifetime of an object has ended and before the storage which the object occupied is reused or released, any reference to the original object may be used but only in limited ways. Such a reference refers to allocated storage (3.7.3.2), and using the reference as an Ivalue (to initialize another

³²⁾ For example, before the construction of a global object of non-POD class type (12.7).

reference, for example) is well-defined. If an Ivalue-to-rvalue conversion (4.1) is applied to such a reference, the program has undefined behavior; if the original object will be or was of a non-POD class type, the program has undefined behavior if:

- the reference is used to access a non-static data member or call a non-static member function of the object, or
- the reference is used as the operand of a static_cast (5.2.9) (except when the conversion is to * char&), or
- the reference is used as the operand of a dynamic_cast (5.2.7) or as the operand of typeid.
- If, after the lifetime of an object has ended and before the storage which the object occupied is reused or released, a new object is created at the storage location which the original object occupied, a pointer that pointed to the original object or, a reference that referred to the original object or, the name of the original object will automatically refer to the new object and, once the lifetime of the new object has started, can be used to manipulate the new object, if:
 - the storage for the new object exactly overlays the storage location which the original object occupied,
 and
 - the new object is of the same type as the original object (ignoring the top-level cv-qualifiers), and
 - the original object was a most derived object (1.7) of type T and the new object is a most derived object of type T (that is, they are not base class subobjects). [Example:

```
struct C {
       int i;
       void f();
       const C& operator=( const C& );
};
const C& C::operator=( const C& other)
       if ( this != &other )
                                   // lifetime of '*this' ends
                this->~C();
               new (this) C(other); // new object of type C created
                            // well-defined
       return *this;
}
C c1;
C c2;
c1 = c2; // well-defined
cl.f(); // well-defined; cl refers to a new object of type C
```

—end example]

8

If a program ends the lifetime of an object of type T with static (3.7.1) or automatic (3.7.2) storage duration and if T has a non-trivial destructor, ³³⁾ the program must ensure that an object of the original type occupies that same storage location when the implicit destructor call takes place; otherwise the behavior of the program is undefined. This is true even if the block is exited with an exception. [*Example*:

³³⁾ that is, an object for which a destructor will be called implicitly -- either upon exit from the block for an object with automatic storage duration or upon exit from the program for an object with static storage duration.

9 Creating a new object at the storage location that a const object with static or automatic storage duration occupies or, at the storage location that such a const object used to occupy before its lifetime ended results in undefined behavior. [Example:

```
struct B {
          B();
          ~B();
};
const B b;
void h() {
          b.~B();
          new (&b) const B; // undefined behavior
}
```

—end example]

3.9 Types [basic.types]

1 [*Note:* these clauses impose requirements on implementations regarding the representation of types. There are two kinds of types: fundamental types and compound types. Types describe objects (1.7), references (8.3.2), or functions (8.3.5).

For any object type T, whether or not the object holds a valid value of type T, the underlying bytes (1.6) making up the object can be copied into an array of char or unsigned char. If the content of the array of char or unsigned char is copied back into the object, the object shall subsequently hold its original value. [Example:

—end example]

For any POD type T, if two pointers to T point to distinct T objects obj1 and obj2, if the value of obj1 is copied into obj2, using the memcpy library function, obj2 shall subsequently hold the same value as obj1. [Example:

³⁴⁾ By using, for example, the library functions (17.3.1.2) memcpy or memmove.

- The *object representation* of an object of type T is the sequence of *N* unsigned char objects taken up by the object of type T, where *N* equals sizeof(T). The *value representation* of an object is the sequence of bits that hold the value of type T. For POD types, the value representation is a sequence of bits in the object representation that determines a *value*, which is one discrete element of an implementation-defined set of values.³⁵⁾
- Object types have *alignment requirements* (3.9.1, 3.9.2). The *alignment* of an object type is an implementation-defined integer value representing a number of bytes; an object is allocated at an address that meets the alignment requirements of its object type.
- A class that has been declared but not defined or, an array of unknown size or of incomplete element type is an incomplete type. ³⁶⁾ Also, the void type is an incomplete type (3.9.1). Objects shall not be defined to have an incomplete type. The term *incompletely-defined object type* is a synonym for *incomplete type*; the term *completely-defined object type* is a synonym for *complete type*.
- A class type (such as "class X") might be incomplete at one point in a translation unit and complete later on; the type "class X" is the same type at both points. The declared type of an array object might be an array of incomplete class type and therefore incomplete; if the class type is completed later on in the translation unit, the array type becomes complete; the array type at those two points is the same type. The declared type of an array object might be an array of unknown size and therefore be incomplete at one point in a translation unit and complete later on; the array types at those two points ("array of unknown bound of T" and "array of N T") are different types. The type of a pointer to array of unknown size, or of a type defined by a typedef declaration to be an array of unknown size, cannot be completed. [Example:

```
class X;
                       // X is an incomplete type
                      // xp is a pointer to an incomplete type
extern X* xp;
extern int arr[]; // the type of arr is incomplete
typedef int UNKA[]; // UNKA is an incomplete type
UNKA* arrp;
                       // arrp is a pointer to an incomplete type
UNKA** arrpp;
void foo()
{
                      // ill-formed: X is incomplete
// ill-formed: incomplete type
// okay: sizeof UNKA* is known
    xp++;
    arrp++;
    arrpp++;
}
struct X { int i; }; // now X is a complete type
int arr[10];
                       // now the type of arr is complete
```

³⁵⁾ The intent is that the memory model of C++ is compatible with that of ISO/IEC 9899 Programming Language C.

³⁶⁾ The size and layout of an instance of an incomplete type is unknown.

- 8 [*Note:* the rules for declarations and expressions describe in which contexts incomplete types are prohibited.]
- Arithmetic types (3.9.1), enumeration types, pointer types, and pointer to member types (3.9.2), and *cv-qualified* versions of these types (3.9.3) are collectively called *scalar types*. Scalar types, POD union types (9), arrays of such types and *cv-qualified* versions of these types (3.9.3) are collectively called *POD types*.
- If two types T1 and T2 are the same type, then T1 and T2 are *layout-compatible* types. [*Note:* Layout-compatible enumerations are described in 7.2. Layout-compatible POD-structs and POD-unions are described in 9.2.]

3.9.1 Fundamental types

[basic.fundamental]

- Objects declared as characters (char) shall be large enough to store any member of the implementation's basic character set. If a character from this set is stored in a character object, its value shall be equivalent to the integer code of that character. It is implementation-defined whether a char object can hold negative values. Characters can be explicitly declared unsigned or signed. Plain char, signed char, and unsigned char are three distinct types. A char, a signed char, and an unsigned char occupy the same amount of storage and have the same alignment requirements (3.9); that is, they have the same object representation. For character types, all bits of the object representation participate in the value representation. For unsigned character types, all possible bit patterns of the value representation represent numbers. These requirements do not hold for other types. In any particular implementation, a plain char object can take on either the same values as a signed char or an unsigned char; which one is implementation-defined.
- There are four *signed integer types*: "signed char", "short int", "int", and "long int." In this list, each type provides at least as much storage as those preceding it in the list. Plain ints have the natural size suggested by the architecture of the execution environment³⁷⁾; the other signed integer types are provided to meet special needs.
- For each of the signed integer types, there exists a corresponding (but different) *unsigned integer type*: "unsigned char", "unsigned short int", "unsigned int", and "unsigned long int," each of which occupies the same amount of storage and has the same alignment requirements (3.9) as the corresponding signed integer type³⁸⁾; that is, each signed integer type has the same object representation as its corresponding unsigned integer type. The range of nonnegative values of a *signed integer* type is a subrange of the corresponding *unsigned integer* type, and the value representation of each corresponding signed/unsigned type shall be the same.
- Unsigned integers, declared unsigned, shall obey the laws of arithmetic modulo 2^n where n is the number of bits in the representation of that particular size of integer. ³⁹⁾

³⁷⁾ that is, large enough to contain any value in the range of INT_MIN and INT_MAX, as defined in the header <cli>climits>.

See 7.1.5.2 regarding the correspondence between types and the sequences of *type-specifiers* that designate them.

This implies that unsigned arithmetic does not overflow because a result that cannot be represented by the resulting unsigned integer type is reduced modulo the number that is one greater than the largest value that can be represented by the resulting unsigned integer type.

- 5 Type wchar t is a distinct type whose values can represent distinct codes for all members of the largest extended character set specified among the supported locales (22.1.1). Type wchar_t shall have the same size, signedness, and alignment requirements (1.6) as one of the other integral types, called its underlying
- Values of type bool are either true or false. (Note: there are no signed, unsigned, short, or 6 long bool types or values.] As described below, bool values behave as integral types. Values of type bool participate in integral promotions (4.5).
- Types bool, char, wchar_t, and the signed and unsigned integer types are collectively called integral 7 types. 41) A synonym for integral type is *integer type*. The representations of integral types shall define values by use of a pure binary numeration system. [Example: this International Standard permits 2's complement, 1's complement and signed magnitude representations for integral types.
- There are three *floating point* types: float, double, and long double. The type double provides 8 at least as much precision as float, and the type long double provides at least as much precision as double. The set of values of the type float is a subset of the set of values of the type double; the set of values of the type double is a subset of the set of values of the type long double. The value representation of floating-point is implementation-defined. Integral and floating types are collectively called arithmetic types. Specializations of the standard template numeric_limits (18.2) shall specify the maximum and minimum values of each arithmetic types for an implementation.
- 9 The void type has an empty set of values. The void type is an incomplete type that cannot be completed. It is used as the return type for functions that do not return a value. Any expression can be explicitly converted to type void (5.4); the resulting expression shall be used only as an expression statement (6.2), as the left operand of a comma expression (5.18), or as a second or third operand of ?: (5.16).
- 10 [Note: even if the implementation defines two or more basic types to have the same value representation, they are nevertheless different types.

3.9.2 Compound types [basic.compound]

- Compound types can be constructed from the fundamental types in the following ways: 1
 - arrays of objects of a given type, 8.3.4;
 - functions, which have parameters of given types and return void or references or objects of a given type, 8.3.5;
 - pointers to void or objects or functions (including static members of classes) of a given type, 8.3.1;
 - references to objects or functions of a given type, 8.3.2;
 - constants, which are values of a given type, 7.1.5;
 - classes containing a sequence of objects of various types (9), a set of functions for manipulating these objects (9.3), and a set of restrictions on the access to these objects and functions, 11;
 - unions, which are classes capable of containing objects of different types at different times, 9.5;
 - enumerations, which comprise a set of named constant values. Each distinct enumeration constitutes a different enumerated type, 7.2;
 - pointers to non-static⁴³⁾ class members, which identify members of a given type within objects of a

⁴⁰⁾ Using a bool value in ways described by this International Standard as "undefined," such as by examining the value of an uninitialized automatic variable, might cause it to behave as if is neither true nor false.

41) Therefore, enumerations (7.2) are not integral; however, enumerations can be promoted to int, unsigned int, long, or

unsigned long, as specified in 4.5.

A positional representation for integers that uses the binary digits 0 and 1, in which the values represented by successive bits are additive, begin with 1, and are multiplied by successive integral power of 2, except perhaps for the bit with the highest position. (Adapted from the *American National Dictionary for Information Processing Systems.*)

43) Static class members are objects or functions, and pointers to them are ordinary pointers to objects or functions.

DRAFT: 28 May 1996

given class, 8.3.3.

- These methods of constructing types can be applied recursively; restrictions are mentioned in 8.3.1, 8.3.4, 8.3.5, and 8.3.2.
- A pointer to objects of type T is referred to as a "pointer to T." [Example: a pointer to an object of type int is referred to as "pointer to int" and a pointer to an object of class X is called a "pointer to X."] Except for pointers to static members, text referring to "pointers" does not apply to pointers to members. Pointers to incomplete types are allowed although there are restrictions on what can be done with them (3.9). The value representation of pointer types is implementation-defined. Pointers to cv-qualified and cv-unqualified versions (3.9.3) of layout-compatible types shall have the same value representation and alignment requirements (3.9).
- Objects of cv-qualified (3.9.3) or cv-unqualified type void* (pointer to void), can be used to point to objects of unknown type. A void* shall be able to hold any object pointer. A cv-qualified or cv-unqualified (3.9.3) void* shall have the same representation and alignment requirements as a cv-qualified or cv-unqualified char*.

3.9.3 CV-qualifiers

[basic.type.qualifier]

- A type mentioned in 3.9.1 and 3.9.2 is a *cv-unqualified type*. Each cv-unqualified fundamental type (3.9.1) has three corresponding cv-qualified versions of its type: a *const-qualified* version, a *volatile-qualified* version, and a *const-volatile-qualified* version. The term *object type* (1.7) includes the cv-qualifiers specified when the object is created. The presence of a const specifier in a *decl-specifier-seq* declares an object of *const-qualified object type*; such object is called a *const object*. The presence of a volatile specifier in a *decl-specifier-seq* declares an object of *volatile-qualified object type*; such object is called a *volatile object*. The presence of both *cv-qualifiers* in a *decl-specifier-seq* declares an object of *const-volatile-qualified object type*; such object is called a *const volatile object*. The cv-qualified or cv-unqualified versions of a type are distinct types; however, they shall have the same representation and alignment requirements (3.9). 44)
- A compound type (3.9.2) is not cv-qualified by the cv-qualifiers (if any) of the type from which it is compounded. Any cv-qualifiers that appear in an array declaration apply to the array element type, not the array type (8.3.4).
- Each non-function, non-static, non-mutable member of a const-qualified class object is const-qualified, each non-function, non-static member of a volatile-qualified class object is volatile-qualified and similarly for members of a const-volatile class. See 8.3.5 and 9.3.2 regarding cv-qualified function types.
- There is a (partial) ordering on cv-qualifiers, so that a type can be said to be *more cv-qualified* than another. Table 6 shows the relations that constitute this ordering.

Table 6—relations on const and volatile

no cv-qualifier < const
no cv-qualifier < volatile
no cv-qualifier < const volatile
const < const volatile
volatile < const volatile</pre>

In this International Standard, the notation cv (or cv1, cv2, etc.), used in the description of types, represents an arbitrary set of cv-qualifiers, i.e., one of {const}, {volatile}, {const}, volatile}, or the empty set. Cv-qualifiers applied to an array type attach to the underlying element type, so the notation "cv T," where T is an array type, refers to an array whose elements are so-qualified. Such array types can

*

The same representation and alignment requirements are meant to imply interchangeability as arguments to functions, return values from functions, and members of unions.

be said to be more (or less) cy-qualified than other types based on the cy-qualification of the underlying element types.

3.10 Lvalues and rvalues [basic.lval]

- 1 Every expression is either an *lvalue* or an *rvalue*.
- An Ivalue refers to an object or function. Some rvalue expressions—those of class or cv-qualified class 2 type—also refer to objects. 45)
- [Note: some built-in operators and function calls yield lvalues. [Example: if E is an expression of pointer 3 type, then *E is an Ivalue expression referring to the object or function to which E points. As another example, the function

```
int& f();
```

yields an lvalue, so the call f () is an lvalue expression.]]

- [Note: some built-in operators expect lvalue operands. [Example: built-in assignment operators all expect 4 their left hand operands to be Ivalues.] Other built-in operators yield rvalues, and some expect them. [Example: the unary and binary + operators expect rvalue arguments and yield rvalue results.] The discussion of each built-in operator in clause 5 indicates whether it expects Ivalue operands and whether it yields an Ivalue. 1
- Constructor invocations and calls to functions that do not return references are always rvalues. User 5 defined operators are functions, and whether such operators expect or yield lvalues is determined by their
- 6 Whenever an Ivalue appears in a context where an rvalue is expected, the Ivalue is converted to an rvalue; see 4.1, 4.2, and 4.3.
- 7 The discussion of reference initialization in 8.5.3 and of temporaries in 12.2 indicates the behavior of lvalues and rvalues in other significant contexts.
- 8 Class rvalues can have cv-qualified types; non-class rvalues always have cv-unqualified types. Rvalues shall always have complete types or the void type; in addition to these types, Ivalues can also have incomplete types.
- 9 An Ivalue for an object is necessary in order to modify the object except that an rvalue of class type can also be used to modify its referent under certain circumstances. [Example: a member function called for an object (9.3) can modify the object.
- 10 Functions cannot be modified, but pointers to functions can be modifiable.
- A pointer to an incomplete type can be modifiable. At some point in the program when the pointed to type 11 is complete, the object at which the pointer points can also be modified.
- 12 The referent of a const-qualified expression shall not be modified (through that expression), except that if it is of class type and has a mutable component, that component can be modified (7.1.5.1).
- If an expression can be used to modify the object to which it refers, the expression is called *modifiable*. A 13 program that attempts to modify an object through a nonmodifiable lyalue or ryalue expression is illformed.
- 14 If a program attempts to access the stored value of an object through an Ivalue of other than one of the following types the behavior is undefined⁴⁶:
 - the dynamic type of the object,

Expressions such as invocations of constructors and of functions that return a class type refer to objects, and the implementation can invoke a member function upon such objects, but the expressions are not lvalues.

46) The intent of this list is to specify those circumstances in which an object may or may not be aliased.

3.10 Lvalues and rvalues DRAFT: 28 May 1996 Basic concepts 3–33

— a cv-qualified version of the dynamic type of the object,	
— a type that is the signed or unsigned type corresponding to the dynamic type of the object,	
 a type that is the signed or unsigned type corresponding to a cv-qualified version of the dynamic type of the object, 	•
 an aggregate or union type that includes one of the aforementioned types among its members (including, recursively, a member of a subaggregate or contained union), 	
— a type that is a (possibly cv-qualified) base class type of the dynamic type of the object,	
— a char or unsigned char type	

- Standard conversions are implicit conversions defined for built-in types. The full set of such conversions is enumerated in this clause. A *standard conversion sequence* is a sequence of standard conversions in the following order:
 - Zero or one conversion from the following set: lvalue-to-rvalue conversion, array-to-pointer conversion, and function-to-pointer conversion.
 - Zero or one conversion from the following set: integral promotions, floating point promotion, integral conversions, floating point conversions, floating-integral conversions, pointer conversions, pointer to member conversions, and boolean conversions.
 - Zero or one qualification conversion.

[Note: a standard conversion sequence can be empty, i.e., it can consist of no conversions.] A standard conversion sequence will be applied to an expression if necessary to convert it to a required destination type.

- 2 [*Note:* expressions with a given type will be implicitly converted to other types in several contexts:
 - When used as operands of operators. The operator's requirements for its operands dictate the destination type. See 5.
 - When used in the condition of an if statement or iteration statement (6.4, 6.5). The destination type is bool.
 - When used in the expression of a switch statement. The destination type is integral (6.4).
 - When used as the source expression for an initialization (which includes use as an argument in a function call and use as the expression in a return statement). The type of the entity being initialized is (generally) the destination type. See 8.5, 8.5.3.
 - —end note]
- An expression e can be *implicitly converted* to a type T if and only if the declaration "T t=e;" is well-formed, for some invented temporary variable t (8.5). The effect of the implicit conversion is the same as performing the declaration and initialization and then using the temporary variable as the result of the conversion. The result is an Ivalue if T is a reference type (8.3.2), and an rvalue otherwise. The expression e is used as an Ivalue if and only if the declaration uses it as an Ivalue.
- 4 [*Note:* For user-defined types, user-defined conversions are considered as well; see 12.3. In general, an implicit conversion sequence (13.3.3.1) consists of a standard conversion sequence followed by a user-defined conversion followed by another standard conversion sequence.
- There are some contexts where certain conversions are suppressed. For example, the lvalue-to-rvalue conversion is not done on the operand of the unary & operator. Specific exceptions are given in the descriptions of those operators and contexts.

4.1 Lvalue-to-rvalue conversion

[conv.lval]

1 An Ivalue (3.10) of a non-function, non-array type T can be converted to an rvalue. If T is an incomplete type, a program that necessitates this conversion is ill-formed. If the object to which the Ivalue refers is not an object of type T and is not an object of a type derived from T, or if the object is uninitialized, a program that necessitates this conversion has undefined behavior. If T is a non-class type, the type of the rvalue is the cv-unqualified version of T. Otherwise, the type of the rvalue is T. ⁴⁷⁾ If the lvalue refers to a bit-field of type T, the resulting rvalue is not a bit-field.

DRAFT: 28 May 1996

- 2 The value contained in the object indicated by the Ivalue is the rvalue result. When an Ivalue-to-rvalue conversion occurs within the operand of sizeof (5.3.3) the value contained in the referenced object is not accessed, since that operator does not evaluate its operand.
- 3 [Note: See also 3.10.]

4.2 Array-to-pointer conversion

[conv.array]

An Ivalue or rvalue of type "array of N T" or "array of unknown bound of T" can be converted to an rvalue 1 of type "pointer to T." The result is a pointer to the first element of the array.

4.3 Function-to-pointer conversion

[conv.func]

- An Ivalue of function type T can be converted to an rvalue of type "pointer to T." The result is a pointer to 1 the function.⁴⁸⁾
- 2 [Note: See 13.4 for additional rules for the case where the function is overloaded.]

4.4 Qualification conversions

[conv.qual]

- An rvalue of type "pointer to cv1 T" can be converted to an rvalue of type "pointer to cv2 T" if "cv2 T" is 1 more cv-qualified than "cv1 T."
- An rvalue of type "pointer to member of X of type cv1 T" can be converted to an rvalue of type "pointer to member of X of type cv2 T" if "cv2 T" is more cv-qualified than "cv1 T."
- A conversion can add cy-qualifiers at levels other than the first in multi-level pointers, subject to the fol-3 lowing rules:49)

Two pointer types T1 and T2 are *similar* if there exists a type T and integer N > 0 such that:

.mc|T1 is $cv_{1,0}$ pointer to $cv_{1,1}$ pointer to \cdots $cv_{1,n}$ pointer to T.mc

and

.mc|T2 is $cv_{2,0}$ pointer to $cv_{2,1}$ pointer to \cdots $cv_{2,n}$ pointer to T.mc

where each $cv_{i,j}$ is const, volatile, const volatile, or nothing. An expression of type T1can be converted to type T2 if and only if the following conditions are satisfied:

- the pointer types are similar.
- for every j > 0, if const is in $cv_{1,j}$ then const is in $cv_{2,j}$, and similarly for volatile.
- if the $cv_{1,j}$ and $cv_{2,j}$ are different, then const is in every $cv_{2,k}$ for 0 < k < j.

[Note: if a program could assigned a pointer of type T** to a pointer of type const T**, (that is, if line //1 below was allowed), a program could inadvertently modify a const object (as it is done on line //2). For example,

⁴⁷⁾ In C++ class rvalues can have cv-qualified types (because they are objects). This differs from ISO C, in which non-lvalues never

have cv-qualified types. ⁴⁸⁾ This conversion never applies to nonstatic member functions because an Ivalue that refers to a nonstatic member function cannot be obtained. 49 These rules ensure that const-safety is preserved by the conversion.

A multi-level pointer to member type, or a multi-level mixed pointer and pointer to member type has the form:

$$cv_0P_0$$
 to $cv_1P_1 \cdot \cdot \cdot \cdot cv_nP_n$ to T

where P_i is either a pointer or pointer to member and where T is not a pointer type or pointer to member type.

For multi-level pointers to members and multi-level mixed pointers and pointers to members, the rules for adding cv-qualifiers are the same as those used for pointers; the "member" aspect of a pointer to member level is ignored when determining if a cv-qualifier is added.

4.5 Integral promotions

[conv.prom]

- An rvalue of type char, signed char, unsigned char, short int, or unsigned short int can be converted to an rvalue of type int if int can represent all the values of the source type; otherwise, the source rvalue can be converted to an rvalue of type unsigned int.
- An rvalue of type wchar_t (3.9.1) or an enumeration type (7.2) can be converted to an rvalue of the first of the following types that can represent all the values of its underlying type: int, unsigned int, long, or unsigned long.
- An rvalue for an integral bit-field (9.6) can be converted to an rvalue of type int if int can represent all the values of the bit-field; otherwise, it can be converted to unsigned int if unsigned int can represent all the values of the bit-field. If the bit-field is larger yet, it is not eligible for integral promotion. If the bit-field has an enumerated type, it is treated as any other value of that type for promotion purposes.
- An rvalue of type bool can be converted to an rvalue of type int, with false becoming zero and true becoming one.
- 5 These conversions are called integral promotions.

4.6 Floating point promotion

[conv.fpprom]

- An rvalue of type float can be converted to an rvalue of type double. The value is unchanged.
- 2 This conversion is called floating point promotion.

4.7 Integral conversions

[conv.integral]

- An revalue of an integer type can be converted to an revalue of another integer type. An revalue of an enumeration type can be converted to an revalue of an integer type.
- If the destination type is unsigned, the resulting value is the least unsigned integer congruent to the source integer (modulo 2^n where n is the number of bits used to represent the unsigned type). [*Note:* In a two's complement representation, this conversion is conceptual and there is no change in the bit pattern (if there is no truncation).]
- If the destination type is signed, the value is unchanged if it can be represented in the destination type (and bit-field width); otherwise, the value is implementation-defined.

- 4 If the destination type is bool, see 4.12. If the source type is bool, the value false is converted to zero and the value true is converted to one.
- 5 The conversions allowed as integral promotions are excluded from the set of integral conversions.

4.8 Floating point conversions

[conv.double]

- An revalue of floating point type can be converted to an revalue of another floating point type. If the source value can be exactly represented in the destination type, the result of the conversion is that exact representation. If the source value is between two adjacent destination values, the result of the conversion is an unspecified choice of either of those values. Otherwise, the behavior is undefined.
- 2 The conversions allowed as floating point promotions are excluded from the set of floating point conversions

4.9 Floating-integral conversions

[conv.fpint]

- An revalue of a floating point type can be converted to an revalue of an integer type. The conversion truncates; that is, the fractional part is discarded. The behavior is undefined if the truncated value cannot be represented in the destination type. [*Note*: If the destination type is bool, see 4.12.]
- An rvalue of an integer type or of an enumeration type can be converted to an rvalue of a floating point type. The result is exact if possible. Otherwise, it is an unspecified choice of either the next lower or higher representable value. [Note: loss of precision occurs if the integral value cannot be represented exactly as a value of the floating type.] If the source type is bool, the value false is converted to zero and the value true is converted to one.

4.10 Pointer conversions [conv.ptr]

- An integral constant expression (5.19) rvalue of integer type that evaluates to zero (called a *null pointer constant*) can be converted to a pointer type. The result is a value (called the *null pointer value* of that type) * distinguishable from every pointer to an object or function. Two null pointer values of the same type shall compare equal.
- An rvalue of type "pointer to cv T," where T is an object type, can be converted to an rvalue of type "pointer to cv void." The result of converting a "pointer to cv T" to a "pointer to cv void" points to the start of the storage location where the object of type T resides, as if the object is a most derived object (1.7) of type T (that is, not a base class subobject).
- An rvalue of type "pointer to $cv \, D$," where D is a class type, can be converted to an rvalue of type "pointer to $cv \, B$," where B is a base class (10) of D. If B is an inaccessible (11) or ambiguous (10.2) base class of D, a program that necessitates this conversion is ill-formed. The result of the conversion is a pointer to the base class sub-object of the derived class object. The null pointer value is converted to the null pointer value of the destination type.

4.11 Pointer to member conversions

[conv.mem]

- A null pointer constant (4.10) can be converted to a pointer to member type. The result is a value (called the *null member pointer value* of that type) distinguishable from a pointer to any member. Two null member pointer values of the same type shall compare equal.
- An rvalue of type "pointer to member of B of type cv T," where B is a class type, can be converted to an rvalue of type "pointer to member of D of type cv T," where D is a derived class (10) of B. If B is an inaccessible (11), ambiguous (10.2) or virtual (10.1) base class of D, a program that necessitates this conversion is ill-formed. The result of the conversion refers to the same member as the pointer to member before the conversion took place, but it refers to the base class member as if it were a member of the derived class. The result refers to the member in D's instance of B. Since the result has type "pointer to member of D of type cv T," it can be dereferenced with a D object. The result is the same as if the pointer to member of B were dereferenced with the B sub-object of D. The null member pointer value is converted to the null

*

member pointer value of the destination type.⁵⁰⁾

4.12 Boolean conversions [conv.bool]

DRAFT: 28 May 1996

An rvalue of arithmetic, enumeration, pointer, or pointer to member type can be converted to an rvalue of type bool. A zero value, null pointer value, or null member pointer value is converted to false; any other value is converted to true.

The rule for conversion of pointers to members (from pointer to member of base to pointer to member of derived) appears inverted compared to the rule for pointers to objects (from pointer to derived to pointer to base) (4.10, 10). This inversion is necessary to ensure type safety. Note that a pointer to member is not a pointer to object or a pointer to function and the rules for conversions of such pointers do not apply to pointers to members. In particular, a pointer to member cannot be converted to a void*.

- 1 [*Note:* this clause defines the syntax, order of evaluation, and meaning of expressions. An expression is a sequence of operators and operands that specifies a computation. An expression can result in a value and can cause side effects.
- Operators can be overloaded, that is, given meaning when applied to expressions of class type (9) or enumeration type (7.2). Uses of overloaded operators are transformed into function calls as described in 13.5. Overloaded operators obey the rules for syntax specified in this clause, but the requirements of operand type, lvalue, and evaluation order are replaced by the rules for function call. Relations between operators, such as ++a meaning a+=1, are not guaranteed for overloaded operators (13.5), and are not guaranteed for operands of type bool. —end note]
- This clause defines the effects of operators when applied to types for which they have not been overloaded. Operator overloading shall not modify the rules for the *built-in operators*, that is, for operators applied to types for which they are defined by this Standard. However, these built-in operators participate in overload resolution; see 13.3.1.2.
- Except where noted, the order of evaluation of operands of individual operators and subexpressions of individual expressions, and the order in which side effects take place, is unspecified. Between the previous and next sequence point a scalar object shall have its stored value modified at most once by the evaluation of an expression. Furthermore, the prior value shall be accessed only to determine the value to be stored. The requirements of this paragraph shall be met for each allowable ordering of the subexpressions of a full expression; otherwise the behavior is undefined. [Example:

If during the evaluation of an expression, the result is not mathematically defined or not in the range of representable values for its type, the behavior is undefined, unless such an expression is a constant expression (5.19), in which case the program is ill-formed.

Box 6

Change: The sentence above was modified to indicate that a compile-time diagnostic is *required* if the expression is a constant expression; this follows a resolution adopted by ISO C to deal with a Defect Report.

[*Note:* most existing implementations of C++ ignore integer overflows. Treatment of division by zero and all floating point exceptions vary among machines, and is usually adjustable by a library function.]

If an expression initially has the type "reference to T" (8.3.2, 8.5.3), the type is adjusted to "T" prior to any further analysis, the expression designates the object or function denoted by the reference, and the expression is an Ivalue.

- 7 An expression designating an object is called an *object-expression*.
- Whenever an Ivalue expression appears as an operand of an operator that expects an rvalue for that operand, * the Ivalue-to-rvalue (4.1), array-to-pointer (4.2), or function-to-pointer (4.3) standard conversions are applied to convert the expression to an rvalue. [Note: because cv-qualifiers are removed from the type of an expression of non-class type when the expression is converted to an rvalue, an Ivalue expression of type const int can, for example, be used where an rvalue expression of type int is required.]
- 9 Many binary operators that expect operands of arithmetic type cause conversions and yield result types in a similar way. The purpose is to yield a common type, which is also the type of the result. This pattern is called the *usual arithmetic conversions*, which are defined as follows:
 - If either operand is of type long double, the other shall be converted to long double.
 - Otherwise, if either operand is double, the other shall be converted to double.
 - Otherwise, if either operand is float, the other shall be converted to float.
 - Otherwise, the integral promotions (4.5) shall be performed on both operands. ⁵¹⁾
 - Then, if either operand is unsigned long the other shall be converted to unsigned long.
 - Otherwise, if one operand is a long int and the other unsigned int, then if a long int can represent all the values of an unsigned int, the unsigned int shall be converted to a long int; otherwise both operands shall be converted to unsigned long int.
 - Otherwise, if either operand is long, the other shall be converted to long.
 - Otherwise, if either operand is unsigned, the other shall be converted to unsigned.

[Note: otherwise, the only remaining case is that both operands are int]

The values of the floating operands and the results of floating expressions may be represented in greater precision and range than that required by the type; the types are not changed thereby. 52)

5.1 Primary expressions

[expr.prim]

1 Primary expressions are literals, names, and names qualified by the scope resolution operator ::.

```
primary-expression:
literal
this
: identifier
: operator-function-id
: qualified-id
(expression)
id-expression

id-expression

unqualified-id
qualified-id
```

- A *literal* is a primary expression. Its type depends on its form (2.13). A string literal is an Ivalue; all other literals are rvalues.
- The keyword this names a pointer to the object for which a nonstatic member function (9.3.2) is invoked. The keyword this shall be used only inside a nonstatic class member function body (9.3) or in a constructor *mem-initializer* (12.6.2).

As a consequence, operands of type bool, wchar_t, or an enumerated type are converted to some integral type.

The cast and assignment operators must still perform their specific conversions as described in 5.4, 5.2.9 and 5.17.

8

١

- The operator :: followed by an *identifier*, a *qualified-id*, or an *operator-function-id* is a *primary-expression*. Its type is specified by the declaration of the identifier, name, or *operator-function-id*. The result is the identifier, name, or *operator-function-id*. The result is an Ivalue if the identifier, name, or *operator-function-id* is. The identifier, name, or *operator-function-id* shall have global namespace scope. [Note: the use of :: allows a type, an object, a function, or an enumerator declared in the global namespace to be referred to even if its identifier has been hidden (3.4.2).
- A parenthesized expression is a primary expression whose type and value are identical to those of the enclosed expression. The presence of parentheses does not affect whether the expression is an Ivalue.
- An *id-expression* is a restricted form of a *primary-expression*. [*Note:* an *id-expression* can appear after and -> operators (5.2.5).]

An *identifier* is an *id-expression* provided it has been suitably declared (7). [*Note:* for *operator-function-ids*, see 13.5; for *conversion-function-ids*, see 12.3.2. A *class-name* prefixed by ~ denotes a destructor; see 12.4.]

```
qualified-id:

nested-name-specifier template<sub>opt</sub> unqualified-id
nested-name-specifier:

class-or-namespace-name:: nested-name-specifier<sub>opt</sub>

class-or-namespace-name:

namespace-name
```

A nested-name-specifier that names a class, optionally followed by the keyword template (14.8.1), and then followed by the name of a member of either that class (9.2) or one of its base classes (10), is a qualified-id; 3.4.2.1 describes name look up for class members that appear in qualified-ids. The type of the qualified-id is the type of the member. The result is the member. The result is an Ivalue if the member is. [Note: a class member can be used in a qualified-id as soon as the member's point of declaration (3.3.1) has been encountered in the class member-specification.] Where class-name :: class-name is used, and the two class-names refer to the same class, this notation names the constructor (12.1). Where class-name :: ~ class-name is used, the two class-names shall refer to the same class; this notation names the destructor (12.4). [Note: a typedef-name that names a class is a class-name (7.1.3). Except as the identifier in the declarator for a constructor or destructor definition outside of a class member-specification (12.1, 12.4), a typedef-name that names a class may be used in a qualified-id to refer to a constructor or destructor.

- A *nested-name-specifier* that names a namespace (7.3), followed by the name of a member of that name-space is a *qualified-id*; 3.4.2.2 describes name look up for namespace members that appear in *qualified-ids*. The type of the *qualified-id* is the type of the member. The result is the member. The result is an Ivalue if the member is.
- In a *qualified-id*, if the *id-expression* is a *conversion-function-id*, its *conversion-type-id* shall denote the same type in both the context in which the entire *qualified-id* occurs and in the context of the class denoted by the *nested-name-specifier*.

- An *id-expression* that denotes a nonstatic data member or member function of a class can only be used:
 - as part of a class member access (5.2.5) in which the object-expression refers to the member's class or a class derived from that class, or
 - to form a pointer to member (5.3.1), or
 - in the body of a nonstatic member function of that class or of a class derived from that class (9.3.1), or
 - in a mem-initializer for a constructor for that class or for a class derived from that class (12.6.2).
- 12 A template-id shall be used as an unqualified-id only as specified in clauses 14.7.2, 14.7, and 14.5.4.

5.2 Postfix expressions

[expr.post]

1 Postfix expressions group left-to-right.

```
postfix-expression:
           primary-expression
           postfix-expression [ expression ]
           postfix-expression ( expression-list<sub>opt</sub> )
           simple-type-specifier ( expression-list<sub>opt</sub>
           postfix-expression . template_{opt} ::_{opt}id-expression
           postfix-expression -> template<sub>opt</sub> :: _{opt}id-expression
           postfix-expression . pseudo-destructor-name
           postfix-expression -> pseudo-destructor-name
           postfix-expression ++
           postfix-expression --
           dynamic_cast < type-id > ( expression )
           static_cast < type-id > ( expression )
           reinterpret_cast < type-id > ( expression )
           const_cast < type-id > ( expression )
           typeid ( expression )
           typeid ( type-id )
expression-list:
           assignment-expression
           expression-list, assignment-expression
pseudo-destructor-name:
           ::_{opt} nested-name-specifier<sub>opt</sub> type-name :: ~ type-name
           ::_{opt} nested-name-specifier<sub>opt</sub> ~ type-name
```

5.2.1 Subscripting [expr.sub]

A postfix expression followed by an expression in square brackets is a postfix expression. One of the expressions shall have the type "pointer to T" and the other shall have enumeration or integral type. The result is an Ivalue of type "T." The type "T" shall be a completely-defined object type. ⁵³⁾ The expression E1[E2] is identical (by definition) to *((E1)+(E2)). [Note: see 5.3 and 5.7 for details of * and + and 8.3.4 for details of arrays.]

5.2.2 Function call [expr.call]

There are two kinds of function call: ordinary function call and member function ⁵⁴⁾ (9.3) call. A function call is a postfix expression followed by parentheses containing a possibly empty, comma-separated list of expressions which constitute the arguments to the function. For an ordinary function call, the postfix expression shall be either an Ivalue that refers to a function (in which case the function-to-pointer standard

⁵³⁾ This is true even if the subscript operator is used in the following common idiom: &x[0].

⁵⁴⁾ A static member function (9.4) is an ordinary function.

5.2.2 Function call DRAFT: 28 May 1996 Expressions 5-5

conversion (4.3) is suppressed on the postfix expression), or it shall have pointer to function type. For a member function call, the postfix expression shall be an implicit (9.3.1, 9.4) or explicit class member access (5.2.5) whose *id-expression* is a function member name, or a pointer-to-member expression (5.5) selecting a function member. The first expression in the postfix expression is then called the *object expression*, and the call is as a member of the object pointed to or referred to. In the case of an implicit class member access, the implied object is the one pointed to by this. [*Note:* a member function call of the form f() is interpreted as (*this).f() (see 9.3.1).] If a function or member function name is used, the name can be overloaded (13), in which case the appropriate function shall be selected according to the rules in 13.3. The function called in a member function call is normally selected according to the static type of the object expression (see 10), but if that function is virtual the function actually called will be the final overrider (10.3) of the selected function in the dynamic type of the object expression [*Note:* the type of the object pointed or referred to by the current value of the object expression. Clause 12.7 describes the behavior of virtual function calls when the object-expression refers to an object under construction or destruction.]

- The type of the function call expression is the return type of the statically chosen function (i.e., ignoring the virtual keyword), even if the type of the function actually called is different. This type shall be a complete object type, a reference type or the type void.
- 3 When a function is called, each parameter (8.3.5) shall be initialized (8.5, 12.8, 12.1) with its corresponding argument. When a function is called, the parameters that have object type shall have completely-defined object type. [Note: this still allows a parameter to be a pointer or reference to an incomplete class type. However, it prevents a passed-by-value parameter to have an incomplete class type.] During the initialization of a parameter, an implementation may avoid the construction of extra temporaries by combining the conversions on the associated argument and/or the construction of temporaries with the initialization of the parameter (see 12.2). The lifetime of a parameter ends when the function in which it is defined returns. The initialization and destruction of each parameter occurs within the context of the calling function. [Example: the access of the constructor, conversion functions or destructor is checked at the point of call in the calling function. If a constructor or destructor for a function parameter throws an exception, the search for a handler starts in the scope of the calling function; in particular, if the function called has a functiontry-block with a handler that could handle the exception, this handler is not considered. The value of a function call is the value returned by the called function except in a virtual function call if the return type of the final overrider is different from the return type of the statically chosen function, the value returned from the final overrider is converted to the return type of the statically chosen function.
- [*Note:* a function can change the values of its non-const parameters, but these changes cannot affect the values of the arguments except where a parameter is of a non-const reference type (8.3.2). Where a parameter is of reference type a temporary object is introduced if needed (7.1.5, 2.13, 2.13.4, 8.3.4, 12.2). In addition, it is possible to modify the values of nonconstant objects through pointer parameters.
- A function can be declared to accept fewer arguments (by declaring default arguments (8.3.6)) or more arguments (by using the ellipsis, . . . 8.3.5) than the number of parameters in the function definition (8.4).
- If no declaration of the called function is accessible from the scope of the call the program is ill-formed. [*Note:* this implies that, except where the ellipsis (...) is used, a parameter is available for each argument.
- When there is no parameter for a given argument, the argument is passed in such a way that the receiving function can obtain the value of the argument by invoking va_arg (18.7). The lvalue-to-rvalue (4.1), array-to-pointer (4.2), and function-to-pointer (4.3) standard conversions are performed on the argument expression. After these conversions, if the argument does not have arithmetic, enumeration, pointer, pointer to member, or class type, the program is ill-formed. If the argument has a non-POD class type (9), the behavior is undefined. If the argument has integral or enumeration type that is subject to the integral promotions (4.5), or a floating point type that is subject to the floating point promotion (4.6), the value of the argument is converted to the promoted type before the call. These promotions are referred to as the default argument promotions.

- 8 The order of evaluation of arguments is unspecified. All side effects of argument expression evaluations take effect before the function is entered. The order of evaluation of the postfix expression and the argument expression list is unspecified.
- 9 Recursive calls are permitted.
- 10 A function call is an Ivalue if and only if the result type is a reference.

5.2.3 Explicit type conversion (functional notation)

[expr.type.conv]

- A simple-type-specifier (7.1.5) followed by a parenthesized expression-list constructs a value of the speci-1 fied type given the expression list. If the expression list specifies a single value, the expression is equivalent (in definedness, and if defined in meaning) to the corresponding cast expression (5.4). If the simpletype-specifier specifies a class type, the class type shall be complete. If the expression list specifies more than a single value, the type shall be a class with a suitably declared constructor (8.5, 12.1), and the expression T(x1, x2, ...) is equivalent in effect to the declaration T(x1, x2, ...); for some invented temporary variable t, with the result being the value of t as an rvalue.
- 2 The expression T(), where T is a simple-type-specifier (7.1.5.2), creates an rvalue of the specified type, whose value is determined by default-initialization (8.5). [Note: if T is a non-class type that is cv-qualified, the cv-qualifiers are ignored when determining the type of the resulting rvalue (3.10).

5.2.4 Pseudo destructor call

[expr.pseudo]

- 1 The use of a pseudo-destructor-name after a dot . or arrow -> operator represents the destructor for the non-class type named by type-name. The result shall only be used as the operand for the function call operator (), and the result of such a call has type void. The only effect is the evaluation of the postfixexpression before the dot or arrow.
- 2 The left hand side of the dot operator shall be of scalar type. The left hand side of the arrow operator shall be of pointer to scalar type. This scalar type is the object type. The type designated by the pseudodestructor-name shall be the same as the object type. Furthermore, the two type-names in a pseudodestructor-name of the form

 $::_{opt}$ nested-name-specifier $_{opt}$ type-name :: ~ type-name

shall designate the same scalar type.

5.2.5 Class member access

[expr.ref]

- A postfix expression followed by a dot . or an arrow ->, optionally followed by the keyword template 1 (14.8.1), and then followed by an id-expression, is a postfix expression. The postfix expression before the dot or arrow is evaluated;⁵⁵⁾ the result of that evaluation, together with the *id-expression*, determine the result of the entire postfix expression.
- 2 For the first option (dot) the type of the first expression (the *object expression*) shall be "class object" (of a complete type). For the second option (arrow) the type of the first expression (the pointer expression) shall be "pointer to class object" (of a complete type). In these cases, the *id-expression* shall name a member of the class. [Note: because the name of a class is inserted in its class scope (9), the name of a class is also considered a nested member of that class.] [Note: 3.4.4 describes how names are looked up after the . and -> operators.]
- 3 If E1 has the type "pointer to class X," then the expression E1->E2 is converted to the equivalent form (*(E1)). E2; the remainder of this subclause will address only the first option (dot)⁵⁶⁾. Abbreviating object-expression.id-expression as E1. E2, then the type and Ivalue properties of this expression are determined as follows. In the remainder of this subclause, cq represents either const or the absence of const;

⁵⁵⁾ This evaluation happens even if the result is unnecessary to determine the value of the entire postfix expression, for example if the *id-expression* denotes a static member. 56) Note that if any

Note that if E1 has the type "pointer to class X", then (*(E1)) is an Ivalue.

vq represents either volatile or the absence of volatile. cv represents an arbitrary set of cv-qualifiers, as defined in 3.9.3.

- If E2 is declared to have type "reference to T", then E1.E2 is an Ivalue; the type of E1.E2 is T. Otherwise, one of the following rules applies.
 - If E2 is a static data member, and the type of E2 is T, then E1.E2 is an Ivalue; the expression designates the named member of the class. The type of E1.E2 is T.
 - If E2 is a non-static data member, and the type of E1 is "cq1 vq1 X", and the type of E2 is "cq2 vq2 T", the expression designates the named member of the object designated by the first expression. If E1 is an Ivalue, then E1.E2 is an Ivalue. Let the notation vq12 stand for the "union" of vq1 and vq2; that is, if vq1 or vq2 is volatile, then vq12 is volatile. Similarly, let the notation cq12 stand for the "union" of cq1 and cq2; that is, if cq1 or cq2 is const, then cq12 is const. If E2 is declared to be a mutable member, then the type of E1.E2 is "vq12 T". If E2 is not declared to be a mutable member, then the type of E1.E2 is "cq12 vq12 T".
 - If E2 is a (possibly overloaded) member function, function overload resolution (13.3) is used to determine whether E1.E2 refers to a static or a non-static member function.
 - If it refers to a static member function, and the type of E2 is "function of (parameter type list) returning T", then E1.E2 is an Ivalue; the expression designates the static member function. The type of E1.E2 is the same type as that of E2, namely "function of (parameter type list) returning T".
 - Otherwise, if E1.E2 refers to a non-static member function, and the type of E2 is "function of (parameter type list) cv returning T", then E1.E2 is not an lvalue. The expression designates a non-static member function. The expression can be used only as the left-hand operand of a member function call (9.3). The member function shall be at least as cv-qualified as E1. The type of E1.E2 is "function of (parameter type list) cv returning T".
 - If E2 is a nested type, the expression E1.E2 is ill-formed.
 - If E2 is a member enumerator, and the type of E2 is T, the expression E1.E2 is not an Ivalue. The type of E1.E2 is T.
- 5 [*Note:* "class objects" can be structures (9.2) and unions (9.5). Classes are discussed in clause 9.

5.2.6 Increment and decrement

[expr.post.incr]

- The value obtained by applying a postfix ++ is the value that the operand had before applying the operator. [Note: the value obtained is a copy of the original value] The operand shall be a modifiable lvalue. The type of the operand shall be an arithmetic type or a pointer to object type. After the result is noted, the value of the object is modified by adding 1 to it, unless the object is of type bool, in which case it is set to true. [Note: this use is deprecated, see annex D.] The result is an rvalue. The type of the result is the cv-unqualified version of the type of the operand. See also 5.7 and 5.17.
- 2 The operand of postfix -- is decremented analogously to the postfix ++ operator, except that the operand shall not be of type bool.

5.2.7 Dynamic cast

[expr.dynamic.cast]

- The result of the expression dynamic_cast<T>(v) is the result of converting the expression v to type T. T shall be a pointer or reference to a complete class type, or "pointer to cv void". Types shall not be defined in a dynamic_cast. The dynamic_cast operator shall not cast away constness (5.2.11).
- If T is a pointer type, v shall be an rvalue of a pointer to complete class type, and the result is an rvalue of type T. If T is a reference type, v shall be an Ivalue of a complete class type, and the result is an Ivalue of the type referred to by T.

- If the type of v is the same as the required result type (which, for convenience, will be called R in this description), or it can be converted to R via a qualification conversion (4.4) in the pointer case, the result is v (converted if necessary).
- 4 If the value of v is a null pointer value in the pointer case, the result is the null pointer value of type R.
- If T is "pointer to cvI B" and v has type "pointer to cv2 D" such that B is a base class of D, the result is a pointer to the unique B sub-object of the D object pointed to by v. Similarly, if T is "reference to cvI B" and v has type "cv2 D" such that B is a base class of D, the result is an Ivalue for the unique ⁵⁷⁾ B sub-object of the D object referred to by v. In both the pointer and reference cases, cvI shall be the same cv-qualification as, or greater cv-qualification than, cv2, and B shall be an accessible unambiguous base class of D. [Example:

```
struct B {};
struct D : B {};
void foo(D* dp)
{
    B* bp = dynamic_cast<B*>(dp); // equivalent to B* bp = dp;
}
```

- Otherwise, v shall be a pointer to or an Ivalue of a polymorphic type (10.3).
- If T is "pointer to *cv* void," then the result is a pointer to the most derived object pointed to by v. Otherwise, a run-time check is applied to see if the object pointed or referred to by v can be converted to the type pointed or referred to by T.
- The run-time check logically executes like this: If, in the most derived object pointed (referred) to by v, v points (refers) to a public base class sub-object of a T object, and if only one object of type T is derived from the sub-object pointed (referred) to by v, the result is a pointer (an Ivalue referring) to that T object. Otherwise, if the type of the most derived object has an unambiguous public base class of type T, the result is a pointer (reference) to the T sub-object of the most derived object.
- 9 Otherwise, the run-time check *fails*.
- The value of a failed cast to pointer type is the null pointer value of the required result type. A failed cast to reference type throws bad cast (18.5.2). [Example:

```
class A { virtual void f(); };
class B { virtual void g(); };
class D : public virtual A, private B {};
void q()
   D
       d;
   B^* bp = (B^*)\&d; // cast needed to break protection
   A* ap = &d;
                    // public derivation, no cast needed
   D& dr = dynamic_cast<D&>(*bp); // succeeds
   ap = dynamic_cast<A*>(bp);
                                  // succeeds
   bp = dynamic_cast<B*>(ap);
                                  // fails
   ap = dynamic_cast<A*>(&dr);
                                  // succeeds
                                  // fails
   bp = dynamic_cast<B*>(&dr);
}
```

 $[\]overline{57}$ The most derived object (1.7) pointed or referred to by v can contain other B objects as base classes, but these are ignored.

—end example] [Note: Clause 12.7 describes the behavior of a dynamic_cast applied to an object under construction or destruction.]

5.2.8 Type identification

[expr.typeid]

- The result of a typeid expression is an Ivalue of type const std::type_info (18.5.1). The lifetime of the object referred to by the Ivalue extends to the end of the program. Whether or not the destructor is called for the type_info object at the end of the program is unspecified.
- When typeid is applied to an Ivalue expression whose type is a polymorphic class type (10.3), the result refers to a type_info object representing the type of the most derived object (1.7) (that is, the dynamic type) to which the Ivalue refers. If the Ivalue expression is obtained by applying the unary * operator to a pointer⁵⁸⁾ and the pointer is a null pointer value (4.10), the typeid expression throws the bad_typeid exception (18.5.3).
- When typeid is applied to an expression other than an Ivalue of a polymorphic class type, the result refers to a type_info object representing the static type of the expression. Lvalue-to-rvalue (4.1), array-to-pointer (4.2), and function-to-pointer (4.3) conversions are not applied to the expression. If the type of the expression is a class type, the class shall be completely-defined. The expression is not evaluated.
- When typeid is applied to a *type-id*, the result refers to a type_info object representing the type of the *type-id*. If the type of the *type-id* is a reference type, the result of the typeid expression refers to a type_info object representing the referenced type. If the type of the *type-id* is a class type or a reference to a class type, the class shall be completely-defined.
- The top-level cv-qualifiers of the lvalue expression or the *type-id* that is the operand of typeid are always ignored. [*Example:*

- If the header <typeinfo> (18.5.1) is not included prior to a use of typeid, the result of a typeid expression is an Ivalue that has the incompletely-defined class type const std::type_info, and a program that explicitly names this class type before inclusion of the header is ill-formed.
- 7 [*Note:* clause 12.7 describes the behavior of typeid applied to an object under construction or destruction.]

⁵⁸⁾ If p is an expression of pointer type, then *p, (*p), *(p), ((*p)), *((p)), and so on all meet this requirement.

5.2.9 Static cast [expr.static.cast]

The result of the expression static_cast<T>(v) is the result of converting the expression v to type T. If T is a reference type, the result is an Ivalue; otherwise, the result is an rvalue. T shall not be an incomplete class type, a pointer to an incomplete class type, or a reference to an incomplete class type. v shall not be a pointer to an incomplete class type, or an Ivalue that has incomplete class type. Types shall not be defined in a static_cast. The static_cast operator shall not cast away constness (5.2.11).

- An expression e can be explicitly converted to a type T using a static_cast of the form static_cast<T>(e) if the declaration "T t(e);" is well-formed, for some invented temporary variable t (8.5). The effect of such an explicit conversion is the same as performing the declaration and initialization and then using the temporary variable as the result of the conversion. The result is an Ivalue if T is a reference type (8.3.2), and an rvalue otherwise. The expression e is used as an Ivalue if and only if the declaration uses it as an Ivalue.
- Otherwise, the static_cast shall perform one of the conversions listed below. No other conversion shall be performed explicitly using a static cast.
- 4 Any expression can be explicitly converted to type "cv void." The expression value is discarded.
- An Ivalue of type "cv1 B", where B is a class type, can be cast to type "reference to cv2 D", where D is a class derived (10) from B, if a valid standard conversion from "pointer to cv2 D" to "pointer to cv2 B" exists (4.10), cv2 is the same cv-qualification as, or greater cv-qualification than, cv1, and B is not a virtual base class of D. The result is an Ivalue of type "cv2 D." If the Ivalue of type "cv1 B" is actually a sub-object of an object of type D, the Ivalue refers to the enclosing object of type D. Otherwise, the result of the cast is undefined. [Example:

```
struct B {};
struct D : public B {};
D d;
B &br = d;
static_cast<D&>(br);  // produces lvalue to the original d object
```

- The inverse of any standard conversion sequence (4), other than the lvalue-to-rvalue (4.1), array-to-pointer (4.2), function-to-pointer (4.3), base-class (_conv.class_), and boolean (4.12) conversions, can be performed explicitly using static_cast subject to the restriction that the explicit conversion does not cast away constness (5.2.11), and the following additional rules for specific cases:
- A value of integral type can be explicitly converted to an enumeration type. The value is unchanged if the integral value is within the range of the enumeration values (7.2). Otherwise, the resulting enumeration value is unspecified.
- An rvalue of type "pointer to cvI B", where B is a class type, can be converted to an rvalue of type "pointer to cv2 D", where D is a class derived (10) from B, if a valid standard conversion from "pointer to cv2 D" to "pointer to cv2 B" exists (4.10), cv2 is the same cv-qualification as, or greater cv-qualification than, cvI, and B is not a virtual base class of D and not a base class of a virtual base class of D. The null pointer value (4.10) is converted to the null pointer value of the destination type. If the rvalue of type "pointer to cvI B" points to a B that is actually a sub-object of an object of type D, the resulting pointer points to the enclosing object of type D. Otherwise, the result of the cast is undefined.
- An rvalue of type "pointer to member of D of type cvI T" can be converted to an rvalue of type "pointer to member of B of type cv2 T", where B is not a virtual base class (10) of D and not a base class of a virtual base class of D, if a valid standard conversion from "pointer to member of B of type cv2 T" to "pointer to member of D of type cv2 T" exists (4.11), and cv2 is the same cv-qualification as, or greater cv-qualification than, cvI. The null member pointer value (4.11) is converted to the null member pointer value of the destination type. If class B contains the original member, or is a base or derived class of the class containing the original member, the resulting pointer to member points to the original member. Otherwise, the result of the cast is undefined. [Note: although class B need not contain the original member, the dynamic type of

the object on which the pointer to member is dereferenced must contain the original member; see 5.5.

5.2.10 Reinterpret cast

[expr.reinterpret.cast]

- The result of the expression reinterpret_cast<T>(v) is the result of converting the expression v to type T. If T is a reference type, the result is an Ivalue; otherwise, the result is an rvalue and, the Ivalue-to-rvalue (4.1), array-to-pointer (4.2), and function-to-pointer (4.3) standard conversions are performed on the the expression v. Types shall not be defined in a reinterpret_cast. Conversions that can be performed explicitly using reinterpret_cast are listed below. No other conversion can be performed explicitly using reinterpret cast.
- The reinterpret_cast operator shall not cast away constness. [Note: see 5.2.11 for the definition of "casting away constness".] Any expression may be cast to its own type using a reinterpret_cast operator.
- The mapping performed by reinterpret_cast is implementation-defined. [*Note:* it might, or might not, produce a representation different from the original value.]
- A pointer can be explicitly converted to any integral type large enough to hold it. The mapping function is implementation-defined [*Note:* it is intended to be unsurprising to those who know the addressing structure of the underlying machine.]
- A value of integral type or enumeration type can be explicitly converted to a pointer. A pointer converted to an integer of sufficient size (if any such exists on the implementation) and back to the same pointer type will have its original value; mappings between pointers and integers are otherwise implementation-defined.
- A pointer to a function can be explicitly converted to a pointer to a function of a different type. The effect of calling a function through a pointer to a function type (8.3.5) that is not the same as the type used in the definition of the function is undefined. Except that converting an rvalue of type "pointer to T1" to the type "pointer to T2" (where T1 and T2 are function types) and back to its original type yields the original pointer value, the result of such a pointer conversion is unspecified. [Note: see also 4.10 for more details of pointer conversions.]
- A pointer to an object can be explicitly converted to a pointer to an object of different type. Except that converting an rvalue of type "pointer to T1" to the type "pointer to T2" (where T1 and T2 are object types and where the alignment requirements of T2 are no stricter than those of T1) and back to its original type yields the original pointer value, the result of such a pointer conversion is unspecified.
- The null pointer value (4.10) is converted to the null pointer value of the destination type.
- An rvalue of type "pointer to member of X of type T1" can be explicitly converted to an rvalue of type "pointer to member of Y of type T2" if T1 and T2 are both function types or both object types. The null member pointer value (4.11) is converted to the null member pointer value of the destination type. The result of this conversion is unspecified, except in the following cases:
 - converting an rvalue of type "pointer to member function" to a different pointer to member function type and back to its original type yields the original pointer to member value.
 - converting an rvalue of type "pointer to data member of X of type T1" to the type "pointer to data member of Y of type T2" (where the alignment requirements of T2 are no stricter than those of T1) and back to its original type yields the original pointer to member value.
- 10 Calling a member function through a pointer to member that represents a function type (8.3.5) that differs from the function type specified on the member function declaration results in undefined behavior, except when calling a virtual function whose function type differs from the function type of the pointer to member

⁵⁹⁾ The types may have different cv-qualifiers, subject to the overall restriction that a reinterpret_cast cannot cast away constness.

ness.

60)
T1 and T2 may have different cv-qualifiers, subject to the overall restriction that a reinterpret_cast cannot cast away constness.

only as permitted by the rules for overriding virtual functions (10.3).

An Ivalue expression of type T1 can be cast to the type "reference to T2" if an expression of type "pointer to T1" can be explicitly converted to the type "pointer to T2" using a reinterpret_cast. That is, a reference cast reinterpret_cast<T&>(x) has the same effect as the conversion *reinterpret_cast<T*>(&x) with the built-in & and * operators. The result is an Ivalue that refers to the same object as the source Ivalue, but with a different type. No temporary is created, no copy is made, and constructors (12.1) or conversion functions (12.3) are not called.

5.2.11 Const cast [expr.const.cast]

1

- The result of the expression const_cast<T>(v) is of type T. If T is a reference type, the result is an Ivalue; otherwise, the result is an rvalue and, the Ivalue-to-rvalue (4.1), array-to-pointer (4.2), and function-to-pointer (4.3) standard conversions are performed on the expression v. Types shall not be defined in a const_cast. Conversions that can be performed explicitly using const_cast are listed below. No other conversion shall be performed explicitly using const_cast.
- 2 Any expression may be cast to its own type using a const cast operator.
- An revalue of type "pointer to cvI T" can be explicitly converted to the type "pointer to cv2 T", where T is any object type or the void type and, where cvI and cv2 are cv-qualifications, using the cast const_cast<cv2 T*>. An Ivalue of type cvI T can be explicitly converted to an Ivalue of type cv2 T, where T is any object type and where cvI and cv2 are cv-qualifications, using the cast const_cast<cv2 T&>. The result of a pointer or reference const_cast refers to the original object.
- An rvalue of type "pointer to member of X of type cv1 T" can be explicitly converted to the type "pointer to member of X of type cv2 T", where T is a data member type and where cv1 and cv2 are cv-qualifiers, using the cast const_cast<cv2 T X::*>. The result of a pointer to member const_cast will refer to the same member as the original (uncast) pointer to data member.
- A null pointer value (4.10) is converted to the null pointer value of the destination type. The null member pointer value (4.11) is converted to the null member pointer value of the destination type.
- [Note: Depending on the type of the object, a write operation through the pointer, Ivalue or pointer to data member resulting from a const_cast that casts away a const-qualifier [61] may produce undefined behavior (7.1.5.1).
- 7 The following rules define the process known as *casting away constness*. In these rules Tn and Xn represent types. For two pointer types:

```
X1 is T1cv_{1,1} * \cdots cv_{1,N} * where T1 is not a pointer type X2 is T2cv_{2,1} * \cdots cv_{2,M} * where T2 is not a pointer type K is min(N,M)
```

casting from X1 to X2 casts away constness if, for a non-pointer type T there does not exist an implicit conversion (4) from:

$$Tcv_{1,(N-K+1)} * cv_{1,(N-K+2)} * \cdots cv_{1,N} *$$

to

$$Tcv_{2,(M-K+1)} * cv_{2,(M-K+2)} * \cdots cv_{2,M} *$$

Casting from an Ivalue of type T1 to an Ivalue of type T2 using a reference cast casts away constness if a cast from an rvalue of type "pointer to T1" to the type "pointer to T2" casts away constness.

⁶¹⁾ const_cast is not limited to conversions that cast away a const-qualifier.

5.2.11 Const cast DRAFT: 28 May 1996 Expressions 5-13

- Ocasting from an rvalue of type "pointer to data member of X of type T1" to the type "pointer to data member of Y of type T2" casts away constness if a cast from an rvalue of type "pointer to T1" to the type "pointer to T2" casts away constness.
- For multi-level pointer to members and multi-level mixed pointers and pointer to members (4.4), the "member" aspect of a pointer to member level is ignored when determining if a const cv-qualifier has been cast away.
- [Note: these rules are not intended to protect constness in all cases. For instance, conversions between pointers to functions are not covered because such conversions lead to values whose use causes undefined behavior. For the same reasons, conversions between pointers to member functions, and in particular, the conversion from a pointer to a const member function to a pointer to a non-const member function, are not covered.]

5.3 Unary expressions [expr.unary]

1 Expressions with unary operators group right-to-left.

```
unary-expression:

postfix-expression
++ cast-expression
-- cast-expression
unary-operator cast-expression
sizeof unary-expression
sizeof ( type-id )
new-expression
delete-expression

unary-operator: one of
* & + - ! ~
```

5.3.1 Unary operators [expr.unary.op]

- The unary * operator performs *indirection*: the expression to which it is applied shall be a pointer to an object type, or a pointer to a function type and the result is an Ivalue referring to the object or function to which the expression points. If the type of the expression is "pointer to T," the type of the result is "T." [*Note:* a pointer to an incomplete type can be dereferenced. The Ivalue thus obtained can be used in limited ways (to initialize a reference, for example); this Ivalue must not be converted to an rvalue, see 4.1.]
- The result of the unary & operator is a pointer to its operand. The operand shall be an Ivalue or a *qualified-id*. In the first case, if the type of the expression is "T," the type of the result is "pointer to T." In particular, the address of an object of type "cv T" is "pointer to cv T," with the same cv-qualifiers. For a *qualified-id*, if the member is a static member of type "T", the type of the result is plain "pointer to T." If the member is a nonstatic member of class C of type T, the type of the result is "pointer to member of class C of type T." [*Example:*

```
struct A { int i; };
struct B : A { };
... &B::i ... // has type "int A::*"
```

—end example] [Note: a pointer to member formed from a mutable nonstatic data member (7.1.1) does not reflect the mutable specifier associated with the nonstatic data member.]

A pointer to member is only formed when an explicit & is used and its operand is a *qualified-id* not enclosed in parentheses. [Note: that is, the expression & (qualified-id), where the *qualified-id* is enclosed in parentheses, does not form an expression of type "pointer to member." Neither does qualified-id, because there is no implicit conversion from a *qualified-id* for a nonstatic member function to the type "pointer to member function" as there is from an Ivalue of function type to the type "pointer to function" (4.3). Nor is &unqualified-id a pointer to member, even within the scope of the *unqualified-id*'s class.]

- The address of an object of incomplete type can be taken, but if the complete type of that object is a class type that declares operator&() as a member function, then the behavior is undefined (and no diagnostic is required). The operand of & shall not be a bit-field.
- The address of an overloaded function (13) can be taken only in a context that uniquely determines which version of the overloaded function is referred to (see 13.4). [*Note:* since the context might determine whether the operand is a static or nonstatic member function, the context can also affect whether the expression has type "pointer to function" or "pointer to member function."]
- The operand of the unary + operator shall have arithmetic, enumeration, or pointer type and the result is the value of the argument. Integral promotion is performed on integral or enumeration operands. The type of the result is the type of the promoted operand.
- The operand of the unary operator shall have arithmetic or enumeration type and the result is the negation of its operand. Integral promotion is performed on integral or enumeration operands. The negative of an unsigned quantity is computed by subtracting its value from 2^n , where n is the number of bits in the promoted operand. The type of the result is the type of the promoted operand.
- The operand of the logical negation operator! is implicitly converted to bool (4); its value is true if the converted operand is false and false otherwise. The type of the result is bool.
- The operand of ~ shall have integral or enumeration type; the result is the one's complement of its operand. Integral promotions are performed. The type of the result is the type of the promoted operand. There is an ambiguity in the *unary-expression* ~X(), where X is a *class-name*. The ambiguity is resolved in favor of treating ~ as a unary complement rather than treating ~T as referring to a destructor.

5.3.2 Increment and decrement

[expr.pre.incr]

- The operand of prefix ++ is modified by adding 1, or set to true if it is bool (this use is deprecated). The operand shall be a modifiable Ivalue. The type of the operand shall be an arithmetic type or a pointer to a completely-defined object type. The value is the new value of the operand; it is an Ivalue. If x is not of type bool, the expression ++x is equivalent to x+=1. [*Note:* see the discussions of addition (5.7) and assignment operators (5.17) for information on conversions.]
- 2 The operand of prefix -- is modified by substracting 1. The operand shall not be of type bool. The requirements on the operand of prefix -- and the properties of its result are otherwise the same as those of prefix ++.

5.3.3 Sizeof [expr.sizeof]

- The sizeof operator yields the number of bytes in the object representation of its operand. The operand is either an expression, which is not evaluated, or a parenthesized *type-id*. The sizeof operator shall not be applied to an expression that has function or incomplete type, or to an enumeration type before all its enumerators have been declared, or to the parenthesized name of such types, or to an Ivalue that designates a bit-field. sizeof(char) is 1; the result of sizeof applied to any other fundamental type (3.9.1) is implementation-defined. [Note: in particular, sizeof(bool) and sizeof(wchar_t) are implementation-defined. 62] [Note: See 1.6 for the definition of byte and 3.9 for the definition of object representation.]
- When applied to a reference, the result is the size of the referenced type. When applied to a class, the result is the number of bytes in an object of that class including any padding required for placing objects of that type in an array. The size of a most derived class shall be greater than zero (1.7). When applied to an array, the result is the total number of bytes in the array. This implies that the size of an array of *n* elements is *n* times the size of an element.

⁶²⁾ sizeof(bool) is not required to be 1.

- The sizeof operator can be applied to a pointer to a function, but shall not be applied directly to a function.
- The Ivalue-to-rvalue (4.1), array-to-pointer (4.2), and function-to-pointer (4.3) standard conversions are not applied to the operand of sizeof.
- 5 Types shall not be defined in a sizeof expression.
- The result is a constant of an implementation-defined type which is the same type as that which is named size_t in the standard header <cstddef>(18.1).

5.3.4 New [expr.new]

The *new-expression* attempts to create an object of the *type-id* (8.1) to which it is applied. This type shall be a complete nonabstract object type or array type (1.7, 3.9, 10.4). [*Note:* because, references are not objects, references cannot be created by *new-expressions*.] [*Note:* the *type-id* may be a cv-qualified type, in which case the object created by the *new-expression* has a cv-qualified type.]

Entities created by a *new-expression* have dynamic storage duration (3.7.3). [*Note:* the lifetime of such an entity is not necessarily restricted to the scope in which it is created.] If the entity is an object, the *new-expression* returns a pointer to the object created. If it is an array, the *new-expression* returns a pointer to the initial element of the array.

The *new-type-id* in a *new-expression* is the longest possible sequence of *new-declarators*. [*Note:* this prevents ambiguities between declarator operators &, *, [], and their expression counterparts.] [*Example:*

The * is the pointer declarator and not the multiplication operator.

- 3 Parentheses shall not appear in the *new-type-id* of a *new-expression*.
- 4 [Example:

2

Instead, the explicitly parenthesized version of the new operator can be used to create objects of compound types (3.9.2):

```
new (int (*[10])());
```

allocates an array of 10 pointers to functions (taking no argument and returning int).]

- 5 The *type-specifier-seq* shall not contain class declarations, or enumeration declarations.
- When the allocated object is an array (that is, the *direct-new-declarator* syntax is used or the *new-type-id* or *type-id* denotes an array type), the *new-expression* yields a pointer to the initial element (if any) of the array. [Note: both new int and new int[10] have type int* and the type of new int[i][10] is int (*)[10].]
- Every *constant-expression* in a *direct-new-declarator* shall be an integral constant expression (5.19) and evaluate to a strictly positive value. The *expression* in a *direct-new-declarator* shall have integral type (3.9.1) with a non-negative value. [*Example:* if n is a variable of type int, then new float[n][5] is well-formed (because n is the *expression* of a *direct-new-declarator*), but new float[5][n] is ill-formed (because n is not a *constant-expression*). If n is negative, the effect of new float[n][5] is undefined.
- When the value of the *expression* in a *direct-new-declarator* is zero, the allocation function is called to allocate an array with no elements. The pointer returned by the *new-expression* is non-null and distinct from the pointer to any other object.
- Storage for the object created by a *new-expression* is obtained from the appropriate *allocation function* (3.7.3.1). When the allocation function is called, the first argument shall be the amount of space requested (which shall be no less than the size of the object being created and which may be greater than the size of the object being created only if the object is an array).
- An implementation shall provide default definitions for the global allocation functions operator new() for non-array types (3.7.3, 18.4.1.1) and operator new[]() for array types (18.4.1.2). [Note: A C++ program can provide alternative definitions of these functions (17.3.3.4), and/or class-specific versions (12.5).] When the keyword new in a new-expression is preceded by the unary: operator, the global allocation function is used to allocate the storage.
- The *new-placement* syntax is used to supply additional arguments to an allocation function. If used, overload resolution is performed on a function call created by assembling an argument list consisting of the amount of space requested (the first argument) and the expressions in the *new-placement* part of the *new-expression* (the second and succeeding arguments). The first of these arguments has type size_t and the remaining arguments have the corresponding types of the expressions in the *new-placement*.
- 12 [*Example*:
 - new T results in a call of operator new(sizeof(T)),
 - new(2,f) T results in a call of operator new(sizeof(T),2,f),
 - new T[5] results in a call of operator new[](sizeof(T)*5+x), and
 - new(2,f) T[5] results in a call of operator new[](sizeof(T)*5+y,2,f).

Here, x and y are non-negative, implementation-defined values representing array allocation overhead. Their value might vary from one invocation of new to another.

- The allocation function shall either return null or a pointer to a block of storage in which space for the object shall have been reserved. [*Note:* the block of storage is assumed to be appropriately aligned and of the requested size. The address of the created object will not necessarily be the same as that of the block if the object is an array.]
- 14 If the type of the object created by the *new-expression* is T:
 - If the *new-initializer* is omitted and T is a non-POD class type (9) (or array thereof), then if the default constructor for T is accessible it is called, otherwise the program is ill-formed;
 - If the new-initializer is omitted and T is a const-qualified type, if T is a class type with an explicitly-

declared default constructor, the default constructor for T is called, otherwise the *new-expression* is ill-formed:

- If the *new-initializer* is omitted and T is a POD type (3.9), then the object thus created has indeterminate value;
- If the *new-initializer* is of the form (), default-initialization shall be performed (8.5);
- If the *new-initializer* is of the form (*expression-list*) and T is a class type, the appropriate constructor is called, using *expression-list* as the arguments (8.5);
- If the *new-initializer* is of the form (*expression-list*) and T is an arithmetic, enumeration, pointer, or pointer-to-member type and *expression-list* comprises exactly one expression, then the object is initialized to the (possibly converted) value of the expression (8.5);
- Otherwise the *new-expression* is ill-formed.
- Access and ambiguity control are done for the allocation function, the deallocation function (12.5) and the constructor (12.1).
- The allocation function can indicate failure by throwing a bad_alloc exception (15, 18.4.2.1). In this case no initialization is done.
- If the constructor exits using an exception and the *new-expression* does not contain a *new-placement*, then the deallocation function (3.7.3.2, 12.5) is called to free the memory in which the object was being constructed, after which the exception continues to propagate in the context of the *new-expression*.
- If the constructor exits using an exception and the *new-expression* contains a *new-placement*, a name lookup is performed on the name of operator delete in the scope of this *new-expression*. If the lookup succeeds and exactly one of the declarations found matches the declaration of that placement operator new, then the matching placement operator delete shall be called (3.7.3.2).
- A declaration of placement operator delete matches the declaration of a placement operator new when it has the same number of parameters and all parameter types except the first are identical disregarding top-level *cv-qualifiers*.
- If placement operator delete is called, it is passed the same arguments as were passed to placement operator new. If the implementation is allowed to make a copy of an argument as part of the placement new call, it is allowed to make a copy (of the same original value) as part of the placement delete call, or to reuse the copy made as part of the placement new call. If the copy is elided in one place, it need not be elided in the other.
- 21 The way the object was allocated determines how it is freed: if it is allocated by ::new, then it is freed by ::delete, and if it is an array, it is freed by delete[] or ::delete[] as appropriate.
- Whether the allocation function is called before evaluating the constructor arguments or after evaluating the constructor arguments but before entering the constructor is unspecified. It is also unspecified whether the arguments to a constructor are evaluated if the allocation function returns the null pointer or exits using an exception.

5.3.5 Delete [expr.delete]

1 The *delete-expression* operator destroys a most derived object (1.7) or array created by a *new-expression*.

The first alternative is for non-array objects, and the second is for arrays. The operand shall have a pointer type, or a class type having a single conversion function (12.3.2) to a pointer type. The result has type void.

- In either alternative, if the value of the operand of delete is the null pointer the operation has no effect. Otherwise, if the operand has a class type, the operand is converted to a pointer type by calling the above-mentioned conversion function, and the converted operand is used in place of the original operand for the remainder of this section. In the first alternative (*delete object*), the value of the operand of delete shall be a pointer to a non-array object created by a *new-expression*, or a pointer to a sub-object (1.7) representing a base class of such an object (10). If not, the behavior is undefined. In the second alternative (*delete array*), the value of the operand of delete shall be a pointer to the first element of an array created by a *new-expression*. If not, the behavior is undefined. [*Note:* this means that the syntax of the *delete-expression* must match the type of the object allocated by new, not the syntax of the *new-expression*.]

 [*Note:* a pointer to a const type can be the operand of a *delete-expression*.]
- In the first alternative (*delete object*), if the static type of the operand is different from its dynamic type, the static type shall be a base class of the operand's dynamic type and the static type shall have a virtual destructor or the behavior is undefined. In the second alternative (*delete array*) if the dynamic type of the object to be deleted differs from its static type, the behavior is undefined. ⁶³
- The *cast-expression* in a *delete-expression* shall be evaluated exactly once. If the *delete-expression* calls the implementation deallocation function (3.7.3.2), and if the operand of the delete expression is not the null pointer constant, the deallocation function will deallocate the storage referenced by the pointer and render the pointer invalid. [*Note:* the value of a pointer that refers to deallocated storage is indeterminate.]
- If the object being deleted has incomplete class type at the point of deletion and the complete class has a non-trivial destructor or a deallocation function, the behavior is undefined.
- The *delete-expression* will invoke the destructor (if any) for the object or the elements of the array being deleted. In the case of an array, the elements will be destroyed in order of decreasing address (that is, in reverse order of construction; see 12.6.2).
- 7 To free the storage pointed to, the *delete-expression* will call a *deallocation function* (3.7.3.2).
- An implementation provides default definitions of the global deallocation functions operator delete() for non-arrays (18.4.1.1) and operator delete[]() for arrays (18.4.1.2). A C++ program can provide alternative definitions of these functions (17.3.3.4), and/or class-specific versions (12.5). When the keyword delete in a *delete-expression* is preceded by the unary: operator, the global deallocation function is used to deallocate the storage.
- 9 Access and ambiguity control are done for both the deallocation function and the destructor (12.4, 12.5).

5.4 Explicit type conversion (cast notation)

[expr.cast]

- The result of the expression (T) *cast-expression* is of type T. The result is an Ivalue if T is a reference type, otherwise the result is an rvalue. [*Note:* if T is a non-class type that is *cv-qualified*, the *cv-qualifiers* are ignored when determining the type of the resulting rvalue; see 3.10.]
- An explicit type conversion can be expressed using functional notation (5.2.3), a type conversion operator (dynamic_cast, static_cast, reinterpret_cast, const_cast), or the *cast* notation.

```
cast-expression:
unary-expression
( type-id ) cast-expression
```

- 3 Types shall not be defined in casts.
- 4 Any type conversion not mentioned below and not explicitly defined by the user (12.3) is ill-formed.
- The conversions performed by static_cast (5.2.9), reinterpret_cast (5.2.10), const_cast (5.2.11), or any sequence thereof, can be performed using the cast notation of explicit type conversion. The same semantic restrictions and behaviors apply. If a given conversion can be interpreted as a

This implies that an object cannot be deleted using a pointer of type void* because there are no objects of type void.

static_cast or reinterpret_cast, the static_cast interpretation is used even if the resulting static_cast is ill-formed. [Example:

```
struct A {};
struct I1 : A {};
struct I2 : A {};
struct D : I1, I2 {};
A *foo( D *p ) {
         return (A*)( p ); // ill-formed static_cast interpretation
}
```

—end example]

- The operand of a cast using the cast notation can be an rvalue of type "pointer to incomplete class type". The destination type of a cast using the cast notation can be "pointer to incomplete class type". In such cases, even if there is a inheritance relationship between the source and destination classes, whether the the static cast or reinterpret cast interpretation is used is unspecified.
- In addition to those conversions, the following static_cast and reinterpret_cast operations may be performed using the cast notation of explicit type conversion, even if the base class type is not accessible:
 - a pointer to an object of derived class type, an Ivalue of derived class type, or a pointer to member of derived class type may be explicitly converted to a pointer to a base class type, a reference to a base class type, or a pointer to member of a base class type, respectively;
 - a pointer to an object of base class type, an Ivalue of base class type, or a pointer to member of base class type may be explicitly converted to a pointer to a derived class type, a reference to a derived class type, or a pointer to member of a derived class type, respectively.

5.5 Pointer-to-member operators

[expr.mptr.oper]

1 The pointer-to-member operators -> * and . * group left-to-right.

- The binary operator .* binds its second operand, which shall be of type "pointer to member of T" to its first operand, which shall be of class T or of a class of which T is an unambiguous and accessible base class. The result is an object or a function of the type specified by the second operand.
- The binary operator ->* binds its second operand, which shall be of type "pointer to member of T" to its first operand, which shall be of type "pointer to T" or "pointer to a class of which T is an unambiguous and accessible base class." The result is an object or a function of the type specified by the second operand.
- If the dynamic type of the object does not contain the member to which the pointer refers, the behavior is undefined.
- The restrictions on *cv*-qualification, and the manner in which the *cv*-qualifiers of the operands are combined to produce the *cv*-qualifiers of the result, are the same as the rules for E1.E2 given in 5.2.5. [*Note:* it is not possible to use a pointer to member that refers to a mutable member to modify a const class object. For example,

```
struct S {
            mutable int i;
};
const S cs;
int S::* pm = &S::i; // pm refers to mutable member S::i
cs.*pm = 88; // ill-formed: cs is a const class
```

If the result of .* or ->* is a function, then that result can be used only as the operand for the function call operator (). [Example:

```
(ptr_to_obj->*ptr_to_mfct)(10);
```

calls the member function denoted by ptr_to_mfct for the object pointed to by ptr_to_obj.] The result of a .* expression is an Ivalue only if its first operand is an Ivalue and its second operand is a pointer to data member. The result of an ->* expression is an Ivalue only if its second operand is a pointer to data member. If the second operand is the null pointer to member value (4.11), the behavior is undefined.

5.6 Multiplicative operators

[expr.mul]

1 The multiplicative operators *, /, and % group left-to-right.

```
multiplicative-expression:

pm-expression

multiplicative-expression * pm-expression

multiplicative-expression / pm-expression

multiplicative-expression % pm-expression
```

- The operands of * and / shall have arithmetic or enumeration type; the operands of % shall have integral or enumeration type. The usual arithmetic conversions are performed on the operands and determine the type of the result.
- 3 The binary * operator indicates multiplication.
- The binary / operator yields the quotient, and the binary % operator yields the remainder from the division of the first expression by the second. If the second operand of / or % is zero the behavior is undefined; otherwise (a/b)*b + a%b is equal to a. If both operands are nonnegative then the remainder is nonnegative; if not, the sign of the remainder is implementation-defined.

5.7 Additive operators [expr.add]

1 The additive operators + and - group left-to-right. The usual arithmetic conversions are performed for operands of arithmetic type.

```
additive-expression:

multiplicative-expression

additive-expression + multiplicative-expression

additive-expression - multiplicative-expression
```

For addition, either both operands shall have arithmetic or enumeration type, or one operand shall be a pointer to a completely defined object type and the other shall have integral or enumeration type.

- 2 For subtraction, one of the following shall hold:
 - both operands have arithmetic or enumeration type;
 - both operands are pointers to cv-qualified or cv-unqualified versions of the same completely defined object type; or
 - the left operand is a pointer to a completely defined object type and the right operand has integral or enumeration type.
- If both operands have arithmetic type, the usual arithmetic conversions are performed on them. The result of the binary + operator is the sum of the operands. The result of the binary operator is the difference resulting from the subtraction of the second operand from the first.
- For the purposes of these operators, a pointer to a nonarray object behaves the same as a pointer to the first element of an array of length one with the type of the object as its element type.

- 5 When an expression that has integral type is added to or subtracted from a pointer, the result has the type of the pointer operand. If the pointer operand points to an element of an array object, and the array is large enough, the result points to an element offset from the original element such that the difference of the subscripts of the resulting and original array elements equals the integral expression. In other words, if the expression P points to the i-th element of an array object, the expressions (P)+N (equivalently, N+(P)) and (P)-N (where N has the value n) point to, respectively, the i+n-th and i-n-th elements of the array object, provided they exist. Moreover, if the expression P points to the last element of an array object, the expression (P)+1 points one past the last element of the array object, and if the expression Q points one past the last element of an array object, the expression (Q) -1 points to the last element of the array object. If both the pointer operand and the result point to elements of the same array object, or one past the last element of the array object, the evaluation shall not produce an overflow; otherwise, the behavior is undefined. If the result is used as an operand of the unary * operator, the behavior is undefined unless both the pointer operand and the result point to elements of the same array object, or the pointer operand points one past the last element of an array object and the result points to an element of the same array object, or the pointer operand points to the element of an array and the result points one past the last element of the same array.
- When two pointers to elements of the same array object are subtracted, the result is the difference of the subscripts of the two array elements. The type of the result is an implementation-defined signed integral type; this type shall be the same type that is defined as ptrdiff_t in the <cstddef> header (18.1). As with any other arithmetic overflow, if the result does not fit in the space provided, the behavior is undefined. In other words, if the expressions P and Q point to, respectively, the *i*-th and *j*-th elements of an array object, the expression (P)-(Q) has the value *i-j* provided the value fits in an object of type ptrdiff_t. Moreover, if the expression P points either to an element of an array object or one past the last element of an array object, and the expression Q points to the last element of the same array object, the expression (Q)+1)-(P) has the same value as ((Q)-(P))+1 and as -((P)-((Q)+1)), and has the value zero if the expression P points one past the last element of the array object, even though the expression (Q)+1 does not point to an element of the array object. Unless both pointers point to elements of the same array object, or one past the last element of the array object, the behavior is undefined. 64)
- If the value 0 is added to or subtracted from a pointer value, the result compares equal to the original pointer value. If two pointers point to the same object or function or both point one past the end of the same array or both are null, and the two pointers are subtracted, the result compares equal to the value 0 converted to the type ptrdiff_t.

5.8 Shift operators [expr.shift]

1 The shift operators << and >> group left-to-right.

2

```
shift-expression:
    additive-expression
    shift-expression << additive-expression
    shift-expression >> additive-expression
```

The operands shall be of integral or enumeration type and integral promotions are performed. The type of the result is that of the promoted left operand. The behavior is undefined if the right operand is negative, or greater than or equal to the length in bits of the promoted left operand.

The value of E1 << E2 is E1 (interpreted as a bit pattern) left-shifted E2 bit positions; vacated bits are zero-filled. If E1 has an unsigned type, the value of the result is E1 multiplied by the quantity 2 raised to the power E2, reduced modulo ULONG_MAX+1 if E1 has type unsigned long, UINT_MAX+1 otherwise. [Note: the constants ULONG_MAX and UINT_MAX are defined in the header <cli>climits>).]

⁶⁴⁾ Another way to approach pointer arithmetic is first to convert the pointer(s) to character pointer(s): In this scheme the integral value of the expression added to or subtracted from the converted pointer is first multiplied by the size of the object originally pointed to, and the resulting pointer is converted back to the original type. For pointer subtraction, the result of the difference between the character pointers is similarly divided by the size of the object originally pointed to.

When viewed in this way, an implementation need only provide one extra byte (which might overlap another object in the program) just after the end of the object in order to satisfy the "one past the last element" requirements.

The value of E1 >> E2 is E1 right-shifted E2 bit positions. If E1 has an unsigned type or if E1 has a signed type and a nonnegative value, the value of the result is the integral part of the quotient of E1 divided by the quantity 2 raised to the power E2. If E1 has a signed type and a negative value, the resulting value is implementation-defined.

5.9 Relational operators

1

[expr.rel]

The relational operators group left-to-right. [Example: a < b < c means (a < b) < c and not (a < b) & & (b < c).]

```
relational-expression:
    shift-expression
    relational-expression < shift-expression
    relational-expression > shift-expression
    relational-expression <= shift-expression
    relational-expression >= shift-expression
```

The operands shall have arithmetic, enumeration or pointer type. The operators < (less than), > (greater than), <= (less than or equal to), and >= (greater than or equal to) all yield false or true. The type of the result is bool.

- The usual arithmetic conversions are performed on operands of arithmetic or enumeration type. Pointer conversions are performed on pointer operands to bring them to the same type, which shall be a cv-qualified or cv-unqualified version of the type of one of the operands. [Note: this implies that any pointer can be compared to a null pointer constant and that any object pointer can be compared to a pointer of cv-qualified or cv-unqualified type void* (in the latter case the pointer is first implicitly converted to void*).] Pointers to objects or functions of the same type (after pointer conversions) can be compared, with a result defined as follows:
 - If two pointers p and q of the same type point to the same object or function, or both point one past the end of the same array, or are both null, then p<=q and p>=q both yield true and p<q and p>q both yield false.
 - If two pointers p and q of the same type point to different objects or functions, or only one of them is null, the results of p<q, p>q, p<=q, and p>=q are unspecified.
 - If two pointers point to nonstatic data members of the same object, the pointer to the later declared member compares greater provided the two members are not separated by an *access-specifier* label (11.1) and provided their class is not a union.
 - If two pointers point to nonstatic data members of the same object separated by an *access-specifier* label (11.1) the result is unspecified.

Box 7

Should it at least be required to be consistent across all objects of the same type within the execution of a single program?

- If two pointers point to data members of the same union object, they compare equal (after conversion to void*, if necessary). If two pointers point to elements of the same array or one beyond the end of the array, the pointer to the object with the higher subscript compares higher.
- Other pointer comparisons are unspecified.

DRAFT: 28 May 1996

5.10 Equality operators

[expr.eq]

```
equality-expression:
    relational-expression
    equality-expression == relational-expression
    equality-expression != relational-expression
```

The == (equal to) and the != (not equal to) operators have the same semantic restrictions, conversions, and result type as the relational operators except for their lower precedence and truth-value result. [Note: a < b == c < d is true whenever a < b and c < d have the same truth-value.]

In addition, pointers to members can be compared. Pointer to member conversions (4.11) are performed to bring them to the same type, which shall be a cv-qualified or cv-unqualified version of the type of one of the operands. [Note: this implies that any pointer to member can be compared to an integral constant expression evaluating to zero.] If both operands are null, they compare equal. Otherwise if only one is null, they compare unequal. Otherwise if either is a pointer to a virtual member function, the result is unspecified. Otherwise they compare equal if and only if they would refer to the same member of the same most derived object (1.7) or the same subobject if they were dereferenced with a hypothetical object of the associated class type. [Example:

5.11 Bitwise AND operator

[expr.bit.and]

```
and-expression:
equality-expression
and-expression & equality-expression
```

The usual arithmetic conversions are performed; the result is the bitwise AND function of the operands. The operator applies only to integral or enumeration operands.

5.12 Bitwise exclusive OR operator

[expr.xor]

The usual arithmetic conversions are performed; the result is the bitwise exclusive OR function of the operands. The operator applies only to integral or enumeration operands.

5.13 Bitwise inclusive OR operator

[expr.or]

The usual arithmetic conversions are performed; the result is the bitwise inclusive OR function of its

1

1

1

1

2

1

1

2

1

DRAFT: 28 May 1996

operands. The operator applies only to integral or enumeration operands.

5.14 Logical AND operator

[expr.log.and]

logical-and-expression:
inclusive-or-expression
logical-and-expression && inclusive-or-expression

The && operator groups left-to-right. The operands are both implicitly converted to type bool (4). The result is true if both operands are true and false otherwise. Unlike &, && guarantees left-to-right evaluation: the second operand is not evaluated if the first operand is false.

The result is a bool. All side effects of the first expression except for destruction of temporaries (12.2) happen before the second expression is evaluated.

5.15 Logical OR operator

[expr.log.or]

logical-or-expression:
 logical-and-expression
 logical-or-expression | logical-and-expression

The | | operator groups left-to-right. The operands are both implicitly converted to bool (4). It returns true if either of its operands is true, and false otherwise. Unlike |, | | guarantees left-to-right evaluation; moreover, the second operand is not evaluated if the first operand evaluates to true.

The result is a bool. All side effects of the first expression except for destruction of temporaries (12.2) happen before the second expression is evaluated.

5.16 Conditional operator

[expr.cond]

conditional-expression:
 logical-or-expression
 logical-or-expression ? expression : assignment-expression

Conditional expressions group right-to-left. The first expression is implicitly converted to bool (4). It is evaluated and if it is true, the result of the conditional expression is the value of the second expression, otherwise that of the third expression. All side effects of the first expression except for destruction of temporaries (12.2) happen before the second or third expression is evaluated. Only one of the second and third expressions is evaluated.

- If either the second or the third operand has type (possibly cv-qualified) void, then the lvalue-to-rvalue (4.1), array-to-pointer (4.2), and function-to-pointer (4.3) standard conversions are performed on the second and third operands, and one of the following shall hold:
 - The second or the third operand (but not both) is a *throw-expression* (15.1); the result is of the type of the other and is an rvalue.
 - Both the second and the third operands have type void; the result is of type void and is an rvalue. [*Note:* this includes the case where both operands are *throw-expressions*.]
- Otherwise, if either the second or the third operand has (possibly cv-qualified) class or enumeration type, overload resolution is used to determine the conversions (if any) to be applied to the operands (13.3.1.2, 13.6). The conversions thus determined are applied, and the converted operands are used in place of the original operands for the remainder of this section.
- If the second and third operands are lvalues and have the same type, the result is of that type and is an lvalue.
- Otherwise, the result is an rvalue. Lvalue-to-rvalue (4.1), array-to-pointer (4.2), and function-to-pointer (4.3) standard conversions are performed on the second and third operands. After those conversions, one of the following shall hold:

- DRAFT: 28 May 1996
- The second and third operands have the same type; the result is of that type.
- The second and third operands have arithmetic or enumeration type; the usual arithmetic conversions are performed to bring them to a common type, and the result is of that type.
- The second and third operands have pointer type, or one has pointer type and the other is a null pointer constant; pointer conversions (4.10) and qualification conversions (4.4) are performed to bring them to a common type, whose cv-qualification shall match the cv-qualification of either the second or the third operand. The result is of the common type.
- The second and third operands have pointer to member type, or one has pointer to member type and the other is a null pointer constant; pointer to member conversions (4.11) and qualification conversions (4.4) are performed to bring them to a common type, whose cv-qualification shall match the cv-qualification of either the second or the third operand. The result is of the common type.

5.17 Assignment operators

[expr.ass]

There are several assignment operators, all of which group right-to-left. All require a modifiable Ivalue as their left operand, and the type of an assignment expression is that of its left operand. The result of the assignment operation is the value stored in the left operand after the assignment has taken place; the result is an Ivalue.

- In simple assignment (=), the value of the expression replaces that of the object referred to by the left operand.
- If the left operand is not of class type, the expression is implicitly converted (4) to the cv-unqualified type of the left operand.
- If the left operand is of class type, the class shall be complete. Assignment to objects of a class (9) X is defined by the function X::operator=() (13.5.3). Unless X::operator=() is explicitly declared in the class *member-specification*, the implicitly-declared default assignment operator is used for assignment (12.8). This implies that an object of a class derived from X (directly or indirectly) by unambiguous public derivation (10) can be assigned to an X.
- 5 For class objects, assignment is not in general the same as initialization (8.5, 12.1, 12.6, 12.8).
- When the left operand of an assignment operator denotes a reference to T, the operation assigns to the object of type T denoted by the reference.
- The behavior of an expression of the form E1 op = E2 is equivalent to E1 = E1 op E2 except that E1 is evaluated only once. In += and -=, E1 shall either have arithmetic or enumeration type or be a pointer to a possibly cv-qualified completely defined object type. In all other cases, E1 shall have arithmetic type.
- 8 See 15.1 for throw expressions.

5.18 Comma operator

[expr.comma]

1 The comma operator groups left-to-right.

A pair of expressions separated by a comma is evaluated left-to-right and the value of the left expression is discarded. All side effects (1.8) of the left expression, except for the destruction of temporaries (12.2), are

performed before the evaluation of the right expression. The type and value of the result are the type and value of the right operand; the result is an Ivalue if its right operand is.

In contexts where comma is given a special meaning, [*Example:* in lists of arguments to functions (5.2.2) and lists of initializers (8.5)] the comma operator as described in this clause can appear only in parentheses. [*Example:*

```
f(a, (t=3, t+2), c);
```

has three arguments, the second of which has the value 5.

5.19 Constant expressions

1

[expr.const]

In several places, C++ requires expressions that evaluate to an integral or enumeration constant: as array bounds (8.3.4, 5.3.4), as case expressions (6.4.2), as bit-field lengths (9.6), as enumerator initializers (7.2), as static member initializers (9.4.2), and as integral non-type template arguments (14.3).

```
constant-expression:
conditional-expression
```

An *integral constant-expression* can involve only literals (2.13), enumerators, const variables or static data members of integral or enumeration types initialized with constant expressions (8.5), and sizeof expressions. Floating literals (2.13.3) can appear only if they are cast to integral or enumeration types. Only type conversions to integral or enumeration types can be used. In particular, except in sizeof expressions, functions, class objects, pointers, or references shall not be used, and assignment, increment, decrement, function-call, or comma operators shall not be used.

- Other expressions are considered *constant-expressions* only for the purpose of non-local static object initialization (3.6.2). Such constant expressions shall evaluate to one of the following:
 - a null pointer value (4.10),
 - a null member pointer value (4.11),
 - an arithmetic constant expression,
 - an address constant expression,
 - a reference constant expression,
 - an address constant expression for an object type plus or minus an integral constant expression, or
 - a pointer to member constant expression.
- An *arithmetic constant expression* shall have arithmetic or enumeration type and shall only have operands that are integer literals (2.13.1), floating literals (2.13.3), enumerators, character literals (2.13.2) and sizeof expressions (5.3.3). Cast operators in an arithmetic constant expression shall only convert arithmetic or enumeration types to arithmetic or enumeration types, except as part of an operand to the sizeof operator.
- An address constant expression is a pointer to an Ivalue designating an object of static storage duration, a string literal (2.13.4), or a function. The pointer shall be created explicitly, using the unary & operator, or implicitly using an expression of array (4.2) or function (4.3) type. The subscripting operator [] and the class member access . and -> operators, the & and * unary operators, and pointer casts (except dynamic_casts, 5.2.7) can be used in the creation of an address constant expression, but the value of an object shall not be accessed by the use of these operators. An expression that designates the address of a member or base class of a non-POD class object (9) is not an address constant expression (12.7). Function calls shall not be used in an address constant expression, even if the function is inline and has a reference return type.
- A reference constant expression is an Ivalue designating an object of static storage duration or a function. The subscripting operator [], the class member access . and -> operators, the & and * unary operators, and reference casts (except those invoking user-defined conversion functions (12.3.2) and except

DRAFT: 28 May 1996

dynamic_casts (5.2.7)) can be used in the creation of a reference constant expression, but the value of an object shall not be accessed by the use of these operators An Ivalue expression that designates a member or base class of a non-POD class object (9) is not a reference constant expression (12.7). Function calls shall not be used in a reference constant expression, even if the function is inline and has a reference return type.

A pointer to member constant expression shall be created using the unary & operator applied to a qualified-id operand (5.3.1).

6 Statements [stmt.stmt]

1 Except as indicated, statements are executed in sequence.

statement:

labeled-statement expression-statement compound-statement selection-statement iteration-statement jump-statement declaration-statement try-block

6.1 Labeled statement [stmt.label]

1 A statement can be labeled.

```
labeled-statement:
    identifier : statement
    case constant-expression : statement
    default : statement
```

An identifier label declares the identifier. The only use of an identifier label is as the target of a goto. The scope of a label is the function in which it appears. Labels shall not be redeclared within a function. A label can be used in a goto statement before its definition. Labels have their own name space and do not interfere with other identifiers.

2 Case labels and default labels shall occur only in switch statements.

6.2 Expression statement

[stmt.expr]

1 Expression statements have the form

```
expression\text{-}statement:\\ expression_{opt} \quad ;
```

All side effects from an expression statement are completed before the next statement is executed. An expression statement with the expression missing is called a null statement. [Note: Most statements are expression statements—usually assignments or function calls. A null statement is useful to carry a label just before the } of a compound statement and to supply a null body to an iteration statement such as a while statement (6.5.1).]

6.3 Compound statement or block

[stmt.block]

So that several statements can be used where one is expected, the compound statement (also, and equivalently, called "block") is provided.

```
compound\text{-}statement: \\ \left\{ \begin{array}{c} statement\text{-}seq_{opt} \end{array} \right\}
```

1

```
statement-seq:
statement
statement-seq statement
```

A compound statement defines a local scope (3.3). [Note: a declaration is a statement (6.7).]

6.4 Selection statements [stmt.select]

Selection statements choose one of several flows of control.

```
selection-statement:
    if ( condition ) statement
    if ( condition ) statement else statement
    switch ( condition ) statement

condition:
    expression
    type-specifier-seq declarator = assignment-expression
```

In this clause, the term *substatement* refers to the contained *statement* or *statements* that appear in the syntax notation. The substatement in a *selection-statement* (both substatements, in the else form of the if statement) implicitly defines a local scope (3.3). [Example: If the substatement in a selection-statement is a single statement and not a *compound-statement*, it is as if it was rewritten to be a compound-statement containing the original substatement.

```
if (x)
    int i;
```

can be equivalently rewritten as

```
if (x) {
    int i;
}
```

Thus after the if statement, i is no longer in scope.]

- The rules for *conditions* apply both to *selection-statements* and to the for and while statements (6.5). The *declarator* shall not specify a function or an array. The *type-specifier* shall not contain typedef and shall not declare a new class or enumeration.
- A name introduced by a declaration in a *condition* is in scope from its point of declaration until the end of the substatements controlled by the condition. If the name is re-declared in the outermost block of a substatement controlled by the condition, the declaration that re-declares the name is ill-formed. [*Example*:

```
if (int x = f()) {
                int x; // ill-formed, redeclaration of 'x'
}
else {
                int x; // ill-formed, redeclaration of 'x'
}
```

—end example]

The value of a *condition* that is an initialized declaration in a statement other than a switch statement is the value of the declared variable implicitly converted to type bool. If that conversion is ill-formed, the program is ill-formed. The value of a *condition* that is an initialized declaration in a switch statement is the value of the declared variable if it has integral or enumeration type, or of that variable implicitly converted to integral or enumeration type otherwise. The value of a *condition* that is an expression is the value of the expression, implicitly converted to bool for statements other than switch; if that conversion is ill-formed, the program is ill-formed. The value of the condition will be referred to as simply "the condition" where the usage is unambiguous.

6.4 Selection statements DRAFT: 28 May 1996 Statements 6-3

5 If a *condition* can be syntactically resolved as either an expression or the declaration of a local name, it is interpreted as a declaration.

6.4.1 The if statement [stmt.if]

If the condition (6.4) yields true the first substatement is executed. If the else part of the selection statement is present and the condition yields false, the second substatement is executed. In the second form of if statement (the one including else), if the first substatement is also an if statement then that inner if statement shall contain an else part. 65)

6.4.2 The switch statement

[stmt.switch]

- 1 The switch statement causes control to be transferred to one of several statements depending on the value of a condition.
- The condition shall be of integral type, enumeration type, or of a class type for which an unambiguous conversion to integral type or enumeration type exists (12.3). Integral promotions are performed. Any statement within the switch statement can be labeled with one or more case labels as follows:

```
case constant-expression :
```

where the *constant-expression* shall be an integral *constant-expression*. The integral constant-expression (5.19) is implicitly converted to the promoted type of the switch condition. No two of the case constants in the same switch shall have the same value after conversion to the promoted type of the switch condition.

3 There shall be at most one label of the form

```
default :
```

within a switch statement.

- 4 Switch statements can be nested; a case or default label is associated with the smallest switch enclosing it.
- When the switch statement is executed, its condition is evaluated and compared with each case constant. If one of the case constants is equal to the value of the condition, control is passed to the statement following the matched case label. If no case constant matches the condition, and if there is a default label, control passes to the statement labeled by the default label. If no case matches and if there is no default then none of the statements in the switch is executed.
- case and default labels in themselves do not alter the flow of control, which continues unimpeded across such labels. To exit from a switch, see break, 6.6.1. [Note: usually, the substatement that is the subject of a switch is compound and case and default labels appear on the top-level statements contained within the (compound) substatement, but this is not required. Declarations can appear in the substatement of a switch-statement.]

6.5 Iteration statements [stmt.iter]

1 Iteration statements specify looping.

```
iteration-statement: \\  while ( condition ) statement \\  do statement while ( expression ) ; \\  for ( for-init-statement condition_{opt} ; expression_{opt} ) statement \\ for-init-statement: \\  expression-statement \\  simple-declaration
```

[Note: a for-init-statement ends with a semicolon.]

⁶⁵⁾ In other words, the else is associated with the nearest un-elsed if.

- The substatement in an *iteration-statement* implicitly defines a local scope (3.3) which is entered and exited each time through the loop.
- If the substatement in an iteration-statement is a single statement and not a *compound-statement*, it is as if it was rewritten to be a compound-statement containing the original statement. [Example:

```
while (--x >= 0)
    int i;
can be equivalently rewritten as
```

```
while (--x >= 0) {
   int i;
}
```

Thus after the while statement, i is no longer in scope.]

4 The requirements on *conditions* are the same as for *if* statements (6.4.1).

6.5.1 The while statement

[stmt.while]

In the while statement the substatement is executed repeatedly until the value of the condition (6.4) becomes false. The test takes place before each execution of the substatement.

6.5.2 The do statement [stmt.do]

- 1 The expression is implicitly converted to bool; if that is not possible, the program is ill-formed.
- In the do statement the substatement is executed repeatedly until the value of the expression becomes false. The test takes place after each execution of the statement.

6.5.3 The for statement [stmt.for]

1 The for statement

```
for ( for\text{-}init\text{-}statement\ condition_{opt}\ ;\ expression_{opt}\ )\ statement is equivalent to  \{ & \\ for\text{-}init\text{-}statement \\ \text{while}\ (\ condition\ )\ \{ \\ statement \\ expression\ ;\ \}
```

except that names declared in the *for-init-statement* are in the same declarative-region as those declared in the *condition*, and except that a continue in *statement* (not enclosed in another iteration statement) will execute *expression* before re-evaluating *condition*. [*Note:* Thus the first statement specifies initialization for the loop; the condition (6.4) specifies a test, made before each iteration, such that the loop is exited when the condition becomes false; the expression often specifies incrementing that is done after each iteration.]

- 2 Either or both of the condition and the expression can be omitted. A missing *condition* makes the implied while clause equivalent to while (true).
- If the *for-init-statement* is a declaration, the scope of the name(s) declared extends to the end of the *for-statement*. [Example:

6.6 Jump statements

[stmt.jump]

1 Jump statements unconditionally transfer control.

On exit from a scope (however accomplished), destructors (12.4) are called for all constructed objects with automatic storage duration (3.7.2) (named objects or temporaries) that are declared in that scope, in the reverse order of their declaration. Transfer out of a loop, out of a block, or back past an initialized variable with automatic storage duration involves the destruction of variables with automatic storage duration that are in scope at the point transferred from but not at the point transferred to. (See 6.7 for transfers into blocks). [Note: However, the program can be terminated (by calling exit() or abort()(18.3), for example) without destroying class objects with automatic storage duration.]

6.6.1 The break statement

[stmt.break]

The break statement shall occur only in an *iteration-statement* or a switch statement and causes termination of the smallest enclosing *iteration-statement* or switch statement; control passes to the statement following the terminated statement, if any.

6.6.2 The continue statement

[stmt.cont]

The continue statement shall occur only in an *iteration-statement* and causes control to pass to the loop-continuation portion of the smallest enclosing *iteration-statement*, that is, to the end of the loop. More precisely, in each of the statements

a continue not contained in an enclosed iteration statement is equivalent to goto contin.

6.6.3 The return statement

[stmt.return]

- 1 A function returns to its caller by the return statement.
- A return statement without an expression can be used only in functions that do not return a value, that is, a function with the return value type void, a constructor (12.1), or a destructor (12.4). A return statement with an expression can be used only in functions returning a value; the value of the expression is returned to the caller of the function. If required, the expression is implicitly converted to the return type of the function in which it appears. A return statement can involve the construction and copy of a temporary object (12.2). Flowing off the end of a function is equivalent to a return with no value; this results in undefined behavior in a value-returning function.

6.6.4 The goto statement

[stmt.goto]

1 The goto statement unconditionally transfers control to the statement labeled by the identifier. The identifier shall be a label (6.1) located in the current function.

6.7 Declaration statement [stmt.dcl]

1 A declaration statement introduces one or more new identifiers into a block; it has the form

```
declaration-statement:
block-declaration
```

If an identifier introduced by a declaration was previously declared in an outer block, the outer declaration is hidden for the remainder of the block, after which it resumes its force.

- Variables with automatic storage duration (3.7.2) are initialized each time their *declaration-statement* is executed. Variables with automatic storage duration declared in the block are destroyed on exit from the block (6.6).
- It is possible to transfer into a block, but not in a way that bypasses declarations with initialization. A program that jumps ⁶⁶⁾ from a point where a local variable with automatic storage duration is not in scope to a point where it is in scope is ill-formed unless the variable has POD type (3.9) and is declared without an *initializer* (8.5). [*Example*:

—end example]

- The zero-initialization (8.5) of all local objects with static storage duration (3.7.1) is performed before any other initialization takes place. A local object with static storage duration (3.7.1) initialized with an integral *constant-expression* is initialized before its block is first entered. A local object with static storage duration not initialized with an integral *constant-expression* is initialized the first time control passes completely through its declaration. If the initialization exits by throwing an exception, the initialization is not complete, so it will be tried again the next time the function is called.
- The destructor for a local object with static storage duration will be executed if and only if the variable was constructed. [*Note*: 3.6.3 describes the order in which local objects with static storage duration are destroyed.]

6.8 Ambiguity resolution

[stmt.ambig]

There is an ambiguity in the grammar involving *expression-statements* and *declarations*: An *expression-statement* with a function-style explicit type conversion (5.2.3) as its leftmost subexpression can be indistinguishable from a *declaration* where the first *declarator* starts with a (. In those cases the *statement* is a *declaration*. [*Note:* To disambiguate, the whole *statement* might have to be examined to determine if it is an *expression-statement* or a *declaration*. This disambiguates many examples. [*Example:* assuming T is a *simple-type-specifier* (7.1.5),

⁶⁶⁾ The transfer from the condition of a switch statement to a case label is considered a jump in this respect.

—end example] In the last example above, g, which is a pointer to T, is initialized to double(3). This is of course ill-formed for semantic reasons, but that does not affect the syntactic analysis.

2 The remaining cases are *declarations*. [*Example*:

```
class T {
        // ...
public:
       T();
       T(int);
       T(int, int);
};
T(a);
             // declaration
T(*b)();
            // declaration
T(c) = 7;
            // declaration
T(d),e,f=3; // declaration
extern int h;
T(g)(h,2);
            // declaration
```

—end example] —end note]

The disambiguation is purely syntactic; that is, the meaning of the names occurring in such a statement, beyond whether they are *type-ids* or not, is not used in or changed by the disambiguation. Disambiguation precedes parsing, and a statement disambiguated as a declaration may be an ill-formed declaration. [*Note:* because the disambiguation is purely syntactic, template instantiation does not take place during the disambiguation step.] [*Example:*

```
struct T1 {
        T1 operator()(int x) { return T1(x); }
        int operator=(int x) { return x; }
        T1(int) { }
};
struct T2 { T2(int){ } };
int a, (*(*b)(T2))(int), c, d;
void f() {
        // dismabiguation requires this to be parsed
        // as a declaration
       T1(a) = 3,
        T2(4),
                                // T2 will be declared as
        (*(*b)(T2(c)))(int(d)); // a variable of type T1
                                // but this will not allow
                                // the last part of the
                                // declaration to parse
                                // properly since it depends
                                // on T2 being a type-name
}
```

—end example]

A slightly different ambiguity between *expression-statements* and *declarations* is resolved by requiring a *type-id* for function declarations within a block (6.3). [*Example*:

7 Declarations [dcl.dcl]

1 Declarations specify how names are to be interpreted. Declarations have the form

```
declaration-seq:
declaration
declaration-seq declaration
```

declaration:

block-declaration function-definition template-declaration linkage-specification namespace-definition

block-declaration:

simple-declaration asm-definition namespace-alias-definition using-declaration using-directive

simple-declaration:

2

decl-specifier- seq_{opt} init-declarator-list_{opt};

[Note: asm-definitions are described in 7.4, and linkage-specifications are described in 7.5. Function-definitions are described in 8.4 and template-declarations are described in 14. Namespace-definitions are described in 7.3.1, using-declarations are described in 7.3.3 and using-directives are described in 7.3.4.] The simple-declaration

```
decl-specifier-seq_{opt} init-declarator-list_{opt};
```

is divided into two parts: *decl-specifiers*, the components of a *decl-specifier-seq*, are described in 7.1 and *declarators*, the components of an *init-declarator-list*, are described in 8.

- A declaration occurs in a scope (3.3); the scope rules are summarized in 3.4. A declaration that declares a function or defines a class, namespace, template, or function also has one or more scopes nested within it. These nested scopes, in turn, can have declarations nested within them. Unless otherwise stated, utterances in this clause about components in, of, or contained by a declaration or subcomponent thereof refer only to those components of the declaration that are *not* nested within scopes nested within the declaration.
- In a *simple-declaration*, the optional *init-declarator-list* can be omitted only when declaring a class (9) or enumeration (7.2), that is, when the *decl-specifier-seq* contains either a *class-specifier*, an *elaborated-type-specifier* with a *class-key* (9.1), or an *enum-specifier*. In these cases and whenever a *class-specifier* or *enum-specifier* is present in the *decl-specifier-seq*, the identifiers in these specifiers are among the names being declared by the declaration (as *class-names*, *enum-names*, or *enumerators*, depending on the syntax). In such cases, and except for the declaration of an unnamed bit-field (9.6), the *decl-specified-seq* shall introduce one or more names into the program, or shall redeclare a name introduced by a previous declaration. [*Example*:

—end example]

- Each *init-declarator* in the *init-declarator-list* contains exactly one *declarator-id*, which is the name declared by that *init-declarator* and hence one of the names declared by the declaration. The *type-specifiers* (7.1.5) in the *decl-specifier-seq* and the recursive *declarator* structure of the *init-declarator* describe a type (8.3), which is then associated with the name being declared by the *init-declarator*.
- If the *decl-specifier-seq* contains the typedef specifier, the declaration is called a *typedef declaration* and the name of each *init-declarator* is declared to be a *typedef-name*, synonymous with its associated type (7.1.3). If the *decl-specifier-seq* contains no typedef specifier, the declaration is called a *function declaration* if the type associated with the name is a function type (8.3.5) and an *object declaration* otherwise.
- Syntactic components beyond those found in the general form of declaration are added to a function declaration to make a *function-definition*. An object declaration, however, is also a definition unless it contains the extern specifier and has no initializer (3.1). A definition causes the appropriate amount of storage to be reserved and any appropriate initialization (8.5) to be done.
- Only in function declarations for constructors, destructors, and type conversions can the *decl-specifier-seq* be omitted. 67)

7.1 Specifiers [dcl.spec]

1 The specifiers that can be used in a declaration are

```
decl-specifier:
    storage-class-specifier
    type-specifier
    function-specifier
    friend
    typedef

decl-specifier-seq:
    decl-specifier-seq<sub>opt</sub> decl-specifier
```

The longest sequence of *decl-specifiers* that could possibly be a type name is taken as the *decl-specifier-seq* of a *declaration*. The sequence shall be self-consistent as described below. [Example:

Here, the declaration static Pc is ill-formed because no name was specified for the static variable of type Pc. To get a variable of type int called Pc, the *type-specifier* int has to be present to indicate that the *typedef-name* Pc is the name being (re)declared, rather than being part of the *decl-specifier* sequence. For another example,

3 [Note: since signed, unsigned, long, and short by default imply int, a type-name appearing after one of those specifiers is treated as the name being (re)declared. [Example:

⁶⁷⁾ The "implicit int" rule of C is no longer supported.

7.1 Specifiers DRAFT: 28 May 1996 Declarations 7–3

```
—end example] —end note]
```

7.1.1 Storage class specifiers

[dcl.stc]

1 The storage class specifiers are

```
storage-class-specifier:
    auto
    register
    static
    extern
    mutable
```

At most one *storage-class-specifier* shall appear in a given *decl-specifier-seq*. If a *storage-class-specifier* appears in a *decl-specifier-seq*, there can be no typedef specifier in the same *decl-specifier-seq* and the *init-declarator-list* of the declaration shall not be empty (except for global anonymous unions, which shall be declared static (9.5). The *storage-class-specifier* applies to the name declared by each *init-declarator* in the list and not to any names declared by other specifiers.

- The auto or register specifiers can be applied only to names of objects declared in a block (6.3) or to function parameters (8.4). They specify that the named object has automatic storage duration (3.7.2). An object declared without a *storage-class-specifier* at block scope or declared as a function parameter has automatic storage duration by default. Hence, the auto specifier is almost always redundant and not often used; one use of auto is to distinguish a *declaration-statement* from an *expression-statement* (6.2) explicitly.
- A register specifier has the same semantics as an auto specifier together with a hint to the implementation that the object so declared will be heavily used. The hint can be ignored and in most implementations it will be ignored if the address of the object is taken.
- The static specifier can be applied only to names of objects and functions and to anonymous unions (9.5). There can be no static function declarations within a block, nor any static function parameters. A static specifier used in the declaration of an object declares the object to have static storage duration (3.7.1). A static specifier can be used in declarations of class members; 9.4 describes its effect. For the linkage of a name declared with a static specifier, see 3.5. For a nonmember function, an inline specifier is equivalent to a static specifier for linkage purposes (3.5) unless the inline declaration explicitly includes extern as part of its *decl-specifier* or matches a previous declaration of the function, in which case the function name retains the linkage of the previous declaration.
- The extern specifier can be applied only to the names of objects and functions. The extern specifier cannot be used in the declaration of class members or function parameters. For the linkage of a name declared with an extern specifier, see 3.5.
- A name declared in a namespace scope without a *storage-class-specifier* has external linkage unless it has internal linkage because of a previous declaration and provided it is not declared const. Objects declared const and not explicitly declared extern have internal linkage.
- The linkages implied by successive declarations for a given entity shall agree. That is, within a given scope, each declaration declaring the same object name or the same overloading of a function name shall imply the same linkage. Each function in a given set of overloaded functions can have a different linkage, however. [Example:

```
void h();
inline void h(); // external linkage
inline void l();
void l();
               // internal linkage
inline void m();
extern void m(); // internal linkage
static void n();
inline void n(); // internal linkage
static int a; // 'a' has internal linkage
int a;
                // error: two definitions
static int b; \hspace{0.5cm} // 'b' has internal linkage
extern int b;
               // 'b' still has internal linkage
               // 'c' has external linkage
int c;
static int c;
               // error: inconsistent linkage
// error: inconsistent linkage
```

—end example]

The name of a declared but undefined class can be used in an extern declaration. Such a declaration, however, cannot be used before the class has been defined. [Example:

```
struct S;
extern S a;
extern S f();
extern void g(S);

void h()
{
    g(a);    // error: S undefined
    f();    // error: S undefined
}
```

—end example] The mutable specifier can be applied only to names of class data members (9.2) and can not be applied to names declared const or static. [Example:

```
class X {
          mutable const int* p; // ok
          mutable int* const q; // ill-formed
};
```

—end example]

The mutable specifier on a class data member nullifies a const specifier applied to the containing class object and permits modification of the mutable class member even though the rest of the object is *const* (7.1.5.1).

7.1.2 Function specifiers

[dcl.fct.spec]

1 Function-specifiers can be used only in function declarations.

```
function-specifier:
    inline
    virtual
    explicit
```

- A function declaration (8.3.5, 9.3, 11.4) with an inline specifier declares an *inline function*. The inline specifier indicates to the implementation that inline substitution of the function body at the point of call is to be preferred to the usual function call mechanism. An implementation is not required to perform this inline substitution at the point of call; however, even if this inline substitution is omitted, the other rules for inline functions defined by this subclause shall still be respected.
- A function defined within a class definition is an inline function. The inline specifier shall not appear on a block scope function declaration. For the linkage of inline functions, see 3.5 and 7.1.1.
- An inline function shall be defined in every translation unit in which it is used (3.2), and shall have exactly the same definition in every case (see one definition rule, 3.2). If a function with external linkage is declared inline in one translation unit, it shall be declared inline in all translation units in which it appears.

 [Note: a static local variable in an extern inline function always refers to the same object.]
- The virtual specifier shall be used only in declarations of nonstatic class member functions within a class declaration; see 10.3.
- The explicit specifier shall be used only in declarations of constructors within a class declaration; see 12.3.1.

7.1.3 The typedef specifier

[dcl.typedef]

Declarations containing the *decl-specifier* typedef declare identifiers that can be used later for naming fundamental (3.9.1) or compound (3.9.2) types. The typedef specifier shall not be used in a *function-definition* (8.4), and it shall not be combined in a *decl-specifier-seq* with any other kind of specifier except a *type-specifier*.

```
typedef-name: identifier
```

A name declared with the typedef specifier becomes a *typedef-name*. Within the scope of its declaration, a *typedef-name* is syntactically equivalent to a keyword and names the type associated with the identifier in the way described in 8. A *typedef-name* is thus a synonym for another type. A *typedef-name* does not introduce a new type the way a class declaration (9.1) or enum declaration does. [*Example:* after

```
typedef int MILES, *KLICKSP;
```

the constructions

```
MILES distance; extern KLICKSP metricp;
```

are all correct declarations; the type of distance is int; that of metricp is "pointer to int."]

In a given scope, a typedef specifier can be used to redefine the name of any type declared in that scope to refer to the type to which it already refers. [Example:

```
typedef struct s { /* ... */ } s;
typedef int I;
typedef int I;
```

—end example_.

In a given scope, a typedef specifier shall not be used to redefine the name of any type declared in that scope to refer to a different type. [Example:

```
class complex { /* ... */ };
typedef int complex; // error: redefinition
```

—end example] Similarly, in a given scope, a class or enumeration shall not be declared with the same name as a typedef-name that is declared in that scope and refers to a type other than the class or enumeration itself. [Example:

```
typedef int complex;
  class complex { /* ... */ }; // error: redefinition
—end example]
```

A *typedef-name* that names a class is a *class-name* (9.1). The *typedef-name* shall not be used after a class, struct, or union prefix and not in the names for constructors and destructors within the class declaration itself. [Example:

—end example]

If the typedef declaration defines an unnamed class (or enum), the first *typedef-name* declared by the declaration to be that class type (or enum type) is used to denote the class type (or enum type) for linkage purposes only (3.5). [Example:

```
typedef struct { } *ps, S; // 'S' is the class name for linkage purposes
```

—end example] If the typedef-name is used where a class-name (or enum-name) is required, the program is ill-formed. [Example:

—end example]

7.1.4 The friend specifier

[dcl.friend]

1 The friend specifier is used to specify access to class members; see 11.4.

7.1.5 Type specifiers [dcl.type]

1 The type-specifiers are

```
type-specifier:
    simple-type-specifier
    class-specifier
    enum-specifier
    elaborated-type-specifier
    cv-qualifier
```

As a general rule, at most one *type-specifier* is allowed in the complete *decl-specifier-seq* of a *declaration*. The only exceptions to this rule are the following:

- const or volatile can be combined with any other *type-specifier*. However, redundant cv-qualifiers are prohibited except when introduced through the use of typedefs (7.1.3) or template type arguments (14.3), in which case the redundant cv-qualifiers are ignored.
- signed or unsigned can be combined with char, long, short, or int.
- short or long can be combined with int.
- long can be combined with double.

2

- At least one *type-specifier* that is not a *cv-qualifier* is required in a typedef declaration. At least one *type-specifier* that is not a *cv-qualifier* is required in a function declaration unless it declares a constructor, destructor or type conversion operator. ⁶⁸⁾
- 4 [*Note: class-specifiers* and *enum-specifiers* are discussed in 9 and 7.2, respectively. The remaining *type-specifiers* are discussed in the rest of this section.]

7.1.5.1 The *cv-qualifiers*

[dcl.type.cv]

- There are two *cv-qualifiers*, const and volatile. If a *cv-qualifier* appears in a *decl-specifier-seq*, the *init-declarator-list* of the declaration shall not be empty. [*Note:* 3.9.3 describes how cv-qualifiers affect object and function types.]
- Unless explicitly declared extern, an object declared with a const-qualified type has internal linkage and shall be initialized (8.5, 12.1). For an object of const-qualified type T, if no explicit *initializer* is specified to initialize the object, and T is a class with an explicitly declared default constructor, the constructor for T is called; otherwise, the program is ill-formed. An integral or enumeration object of const-qualified type initialized by an integral constant expression can be used in integral constant expressions (5.19).
- A pointer or reference to a cv-qualified type need not actually point or refer to a cv-qualified object, but it is treated as if it does; a const-qualified access path cannot be used to modify an object even if the object referenced is a non-const object and can be modified through some other access path. [*Note:* cv-qualifiers are supported by the type system so that they cannot be subverted without casting (5.2.11).]
- Except that any class member declared mutable (7.1.1) can be modified, any attempt to modify a const object during its lifetime (3.8) results in undefined behavior.
- 5 [Example:

```
const int ci = 3; // cv-qualified (initialized as required)
                 // ill-formed: attempt to modify const
ci = 4;
int i = 2;
                // not cv-qualified
const int* cip;
                // pointer to const int
                // okay: cv-qualified access path to unqualified
cip = &i;
*cip = 4;
                // ill-formed: attempt to modify through ptr to const
int* ip;
ip = const_cast<int*>(cip); // cast needed to convert const int* to int* |
                 // defined: *ip points to i, a non-const object
const int* ciq = new const int (3); // initialized as required
                                                                  // undefined: modifies a const object
*iq = 4;
```

6 For another example

```
class X {
    public:
        mutable int i;
    int j;
};
class Y {
    public:
        X x;
        Y();
};
```

⁶⁸⁾ There is no special provision for a *decl-specifier-seq* that lacks a *type-specifier* or that has a *type-specifier* that only specifies *cv-qualifiers*. The "implicit int" rule of C is no longer supported.

7 [Note: volatile is a hint to the implementation to avoid aggressive optimization involving the object because the value of the object might be changed by means undetectable by an implementation. See 1.8 for detailed semantics. In general, the semantics of volatile are intended to be the same in C++ as they are

7.1.5.2 Simple type specifiers

[dcl.type.simple]

1 The simple type specifiers are

—end example]

in C.]

```
simple-type-specifier:
             ::_{\texttt{opt}} \ \textit{nested-name-specifier}_{\textit{opt}} \ \textit{type-name}
            char
            wchar_t
            bool
            short
            int
            long
            signed
            unsigned
            float
            double
            void
type-name:
            class-name
            enum-name
            typedef-name
```

The *simple-type-specifier*s specify either a previously-declared user-defined type or one of the fundamental types (3.9.1). Table 7 summarizes the valid combinations of *simple-type-specifier*s and the types they specify.

Table 7—simple-type-specifiers and the types they specify

Specifier(s)	Туре		
type-name	the type named		
char	"char"		
unsigned char	"unsigned char"		
signed char	"signed char"		
bool	"bool"		
unsigned	"unsigned int"		
unsigned int	"unsigned int"		
signed	"int"		
signed int	"int"		
int	"int"		
unsigned short int	"unsigned short int"		
unsigned short	"unsigned short int"		
unsigned long int	"unsigned long int"		
unsigned long	"unsigned long int"		
signed long int	"long int"		
signed long	"long int"		
long int	"long int"		
long	"long int"		
signed short int	"short int"		
signed short	"short int"		
short int	"short int"		
short	"short int"		
wchar_t	"wchar_t"		
float	"float"		
double	"double"		
long double	"long double"		
void	"void"		

When multiple *simple-type-specifiers* are allowed, they can be freely intermixed with other *decl-specifiers* in any order. It is implementation-defined whether bit-fields and objects of char type are represented as signed or unsigned quantities. The signed specifier forces char objects and bit-fields to be signed; it is redundant with other integral types.

7.1.5.3 Elaborated type specifiers

[dcl.type.elab]

```
1 elaborated-type-specifier:  \begin{array}{c} \textit{class-key} & ::_{\texttt{opt}} & \textit{nested-name-specifier}_{\textit{opt}} & \textit{identifier} \\ & \texttt{enum} & ::_{\textit{opt}} & \textit{nested-name-specifier}_{\textit{opt}} & \textit{identifier} \end{array}
```

If an *elaborated-type-specifier* is the sole constituent of a declaration, the declaration is ill-formed unless it is an explicit specialization (14.7.3), an explicit instantiation (14.7.2) or it has one of the following forms:

```
— class-key identifier ;
```

```
4 — friend class-key ::identifier ; friend class-key nested-name-specifier identifier ;
```

- 3.4.3 describes how name look up proceeds for the *identifier* in an *elaborated-type-specifier*. If the *identifier* resolves to a *class-name* or *enum-name*, the *elaborated-type-specifier* introduces it into the declaration the same way a *simple-type-specifier* introduces its *type-name*. If the *identifier* resolves to a *typedef-name* or a template *type-parameter*, the *elaborated-type-specifier* is ill-formed. If name look up does not find a declaration for the name, the *elaborated-type-specifier* is ill-formed unless it is of the simple form *class-key identifier* in which case the *identifier* is declared as described in 3.3.1.
- The class-key or enum keyword present in the elaborated-type-specifier shall agree in kind with the declaration to which the name in the elaborated-type-specifier refers. This rule also applies to the form of elaborated-type-specifier that declares a class-name or friend class since it can be construed as referring to the definition of the class. Thus, in any elaborated-type-specifier, the enum keyword shall be used to refer to an enumeration (7.2), the union class-key shall be used to refer to a union (9), and either the class or struct class-key shall be used to refer to a class (9) declared using the class or struct class-key.

7.2 Enumeration declarations

[dcl.enum]

An enumeration is a distinct type (3.9.1) with named constants. Its name becomes an *enum-name*, within its scope.

The identifiers in an *enumerator-list* are declared as constants, and can appear wherever constants are required. If no *enumerator-definitions* with = appear, then the values of the corresponding constants begin at zero and increase by one as the *enumerator-list* is read from left to right. An *enumerator-definition* with = gives the associated *enumerator* the value indicated by the *constant-expression*; subsequent *enumerators* without initializers continue the progression from the assigned value. The *constant-expression* shall be of integral or enumeration type.

2 [Example:

```
enum { a, b, c=0 };
enum { d, e, f=e+2 };
```

defines a, c, and d to be zero, b and e to be 1, and f to be 3.]

3 The point of declaration for an enumerator is immediately after its *enumerator-definition*. [Example:

```
const int x = 12; { enum { x = x }; }
```

Here, the enumerator x is initialized with the value of the constant x, namely 12.

Each enumeration defines a type that is different from all other types. The type of an enumerator is its enumeration.

- The *underlying type* of an enumeration is an integral type that can represent all the enumerator values defined in the enumeration. It is implementation-defined which integral type is used as the underlying type for an enumeration except that the underlying type shall not be larger than int unless the value of an enumerator cannot fit in an int or unsigned int. If the *enumerator-list* is empty, the underlying type is as if the enumeration had a single enumerator with value 0. The value of sizeof() applied to an enumeration type, an object of enumeration type, or an enumerator, is the value of sizeof() applied to the underlying type.
- For an enumeration where e_{\min} is the smallest enumerator and e_{\max} is the largest, the values of the enumeration are the values of the underlying type in the range b_{\min} to b_{\max} , where b_{\min} and b_{\max} are, respectively, the smallest and largest values of the smallest bit-field that can store e_{\min} and e_{\max} . It is possible to define an enumeration that has values not defined by any of its enumerators.
- 7 Two enumeration types are layout-compatible if they have the same *underlying type*.
- The value of an enumerator or an object of an enumeration type is converted to an integer by integral promotion (4.5). [Example:

```
enum color { red, yellow, green=20, blue };
color col = red;
color* cp = &col;
if (*cp == blue) // ...
```

makes color a type describing various colors, and then declares col as an object of that type, and cp as a pointer to an object of that type. The possible values of an object of type color are red, yellow, green, blue; these values can be converted to the integral values 0, 1, 20, and 21. Since enumerations are distinct types, objects of type color can be assigned only values of type color.

See also C.3.

- An expression of arithmetic or enumeration type can be converted to an enumeration type explicitly. The value is unchanged if it is in the range of enumeration values of the enumeration type; otherwise the resulting enumeration value is unspecified.
- The enum-name and each enumerator declared by an enum-specifier is declared in the scope that immediately contains the enum-specifier. These names obey the scope rules defined for all names in (3.3) and (3.4). An enumerator declared in class scope can be referred to using the class member access operators (::, . (dot) and -> (arrow)), see 5.2.5. [Example:

⁶⁹⁾ On a two's-complement machine, b_{max} is the smallest value greater than or equal to $\max(abs(e_{\min}) - 1, abs(e_{\max}))$ of the form $2^{M} - 1$; b_{\min} is zero if e_{\min} is non-negative and $-(b_{\max} + 1)$ otherwise.

7.3 Namespaces [basic.namespace]

DRAFT: 28 May 1996

A namespace is an optionally-named declarative region. The name of a namespace can be used to access entities declared in that namespace; that is, the members of the namespace. Unlike other declarative regions, the definition of a namespace can be split over several parts of one or more translation units.

A name declared outside all named namespaces, blocks (6.3) and classes (9) has global namespace scope (3.3.5).

7.3.1 Namespace definition

[namespace.def]

1 The grammar for a *namespace-definition* is

```
namespace-name:
          original-namespace-name
          namespace-alias
original-namespace-name:
          identifier
namespace-definition:
          named-namespace-definition
          unnamed-namespace-definition
named-namespace-definition:
          original-namespace-definition
          extension-namespace-definition
original-namespace-definition:
          namespace identifier { namespace-body }
extension-namespace-definition:
          namespace original-namespace-name { namespace-body }
unnamed-namespace-definition:
          namespace { namespace-body }
namespace-body:
          declaration-seq_{opt}
```

- The *identifier* in an *original-namespace-definition* shall not have been previously defined in the declarative region in which the *original-namespace-definition* appears. The *identifier* in an *original-namespace-definition* is the name of the namespace. Subsequently in that declarative region, it is treated as an *original-namespace-name*.
- The *original-namespace-name* in an *extension-namespace-definition* shall have previously been defined in an *original-namespace-definition* in the same declarative region.
- 4 Every *namespace-definition* shall appear in the global scope or in a namespace scope (3.3.5).

Because a *namespace-definition* contains *declarations* in its *namespace-body* and a *namespace-definition* is itself a *declaration*, it follows that *namespace-definitions* can be nested. [Example:

```
namespace Outer {
        int i;
        namespace Inner {
            void f() { i++; } // Outer::i
            int i;
            void g() { i++; } // Inner::i
        }
}
—end example]
```

7.3.1.1 Unnamed namespaces

[namespace.unnamed]

1 An unnamed-namespace-definition behaves as if it were replaced by

```
namespace unique { /* empty body */ }
using namespace unique;
namespace unique { namespace-body }
```

where, for each translation unit, all occurrences of *unique* in that translation unit are replaced by an identifier that differs from all other identifiers in the entire program. ⁷⁰⁾ [*Example*:

```
namespace { int i; }
                         // unique::i
void f() { i++; }
                         // unique::i++
namespace A {
       namespace {
               void g() { i++; } // A::unique::i++
}
using namespace A;
void h() {
                         // error: unique::i or A::unique::i
       i++;
       A::i++;
                         // A::unique::i
                         // A::unique::j
       j++;
}
```

—end example]

The use of the static keyword is deprecated when declaring objects in a namespace scope (see Annex D); the *unnamed-namespace* provides a superior alternative.

7.3.1.2 Namespace member definitions

[namespace.memdef]

1 Members of a namespace can be defined within that namespace. [Example:

```
namespace X {
      void f() { /* ... */ }
}
```

—end example]

Members of a named namespace can also be defined outside that namespace by explicit qualification (3.4.2.2) of the name being defined, provided that the entity being defined was already declared in the namespace and the definition appears after the point of declaration in a namespace that encloses the

⁷⁰⁾ Although entities in an unnamed namespace might have external linkage, they are effectively qualified by a name unique to their translation unit and therefore can never be seen from any other translation unit.

declaration's namespace. [Example:

—end example]

Every name first declared in a namespace is a member of that namespace. A friend function first declared within a class is a member of the innermost enclosing namespace. When looking for a prior declaration of a class or a function declared as a friend, scopes outside the innermost enclosing namespace scope are not considered. [Example:

```
// Assume f and g have not yet been defined.
friend void h(int);
namespace A {
       class X {
                friend void f(X); // declaration of f
                class Y {
                        friend void q();
                                           // A::q is a friend
                        friend void h(int); // A::h is a friend
                                           // ::h not considered
                };
       };
       void f(X) \{ /* ... */ \} // definition of f declared above
       X x;
       void g() { f(x); }
                                 // f and g are members of A
       void h(int) { /* ... */ } // h is a member of A
}
using A::x;
void h()
{
       A::f(x);
                      // error: f is not a member of A::X
       A::X::f(x);
       A::X::Y::g(); // error: g is not a member of A::X::Y
```

—end example] The scope of class names first introduced in elaborated-type-specifiers is described in (3.3.1).

When an entity declared with a block scope extern declaration is not found to refer to some other declaration, then that entity is a member of the innermost enclosing namespace. However such a declaration does not introduce the member name in its namespace scope. [Example:

7.3.2 Namespace alias

[namespace.alias]

A namespace-alias-definition declares an alternate name for a namespace according to the following grammar:

- The *identifier* in a *namespace-alias-definition* is a synonym for the name of the namespace denoted by the *qualified-namespace-specifier* and becomes a *namespace-alias*. [Note: when looking up a *namespace-name* in a *namespace-alias-definition*, only namespace names are considered, see 3.4.5.]
- In a declarative region, a *namespace-alias-definition* can be used to redefine a *namespace-alias* declared in that declarative region to refer to the namespace to which it already refers. [Example: the following declarations are well-formed:

```
namespace Company_with_very_long_name { /* ... */ }
namespace CWVLN = Company_with_very_long_name;
namespace CWVLN = Company_with_very_long_name; // ok: duplicate
namespace CWVLN = CWVLN;
```

—end example]

A *namespace-name* or *namespace-alias* shall not be declared as the name of any other entity in the same declarative region. A *namespace-name* defined at global scope shall not be declared as the name of any other entity in any global scope of the program. No diagnostic is required for a violation of this rule by declarations in different translation units.

7.3.3 The using declaration

[namespace.udecl]

A *using-declaration* introduces a name into the declarative region in which the *using-declaration* appears. That name is a synonym for the name of some entity declared elsewhere. A name specified in a *using-declaration* in a class or namespace scope shall not already be a member of that scope.

1

```
using-declaration:
    using typename<sub>opt</sub> ::<sub>opt</sub> nested-name-specifier unqualified-id;
using :: unqualified-id;
```

- The member names specified in a *using-declaration* are declared in the declarative region in which the * *using-declaration* appears.
- Every *using-declaration* is a *declaration* and a *member-declaration* and so can be used in a class definition. [*Example*:

```
struct B {
          void f(char);
          void g(char);
};

struct D : B {
          using B::f;
          void f(int) { f('c'); } // calls B::f(char)
          void g(int) { g('c'); } // recursively calls D::g(int)
};
```

—end example]

A *using-declaration* used as a *member-declaration* shall refer to a member of a base class of the class being defined. [*Example*:

```
class C {
        int g();
};

class D2 : public B {
        using B::f; // ok: B is a base of D2
        using C::g; // error: C isn't a base of D2
};
```

—end example] [Note: since constructors and destructors do not have names, a using-declaration cannot refer to a constructor or a destructor for a base class.]

5 A using-declaration for a member shall be a member-declaration. [Example:

—end example]

Members declared by a *using-declaration* can be referred to by explicit qualification just like other member names (3.4.2.2). In a *using-declaration*, a prefix :: refers to the global namespace. [*Example*:

```
void f();
namespace A {
     void g();
}
```

A *using-declaration* is a *declaration* and can therefore be used repeatedly where (and only where) multiple declarations are allowed. [*Example*:

```
namespace A {
                int i;
       }
       namespace A1 {
               using A::i;
                using A::i; // ok: double declaration
       }
       void f()
                using A::i;
                using A::i; // error: double declaration
       }
       class B {
       public:
                int i;
       };
       class X : public B {
               using B::i;
                using B::i; // error: double member declaration
       };
—end example]
```

The entity declared by a *using-declaration* shall be known in the context using it according to its definition at the point of the *using-declaration*. Definitions added to the namespace after the *using-declaration* are

not considered when a use of the name is made. [Example:

- A name defined by a *using-declaration* is an alias for its original declarations so that the *using-declaration* does not affect the type, linkage or other attributes of the members referred to.
- 10 If the set of declarations and *using-declarations* for a single name are given in a declarative region,
 - they shall all refer to the same entity, or all refer to functions; or
 - exactly one declaration shall declare a class name or enumeration name and the other declarations shall all refer to the same entity or all refer to functions; in this case the class name or enumeration name is hidden (3.3.7).
- 11 [*Example*:

```
namespace A {
        int x;
}
namespace B {
        int i;
        struct g { };
        struct x { };
        void f(int);
        void f(double);
        void g(char);
                      // OK: hides struct g
}
void func()
        int i;
        using B::i;
                        // error: i declared twice
        void f(char);
        using B::f;
                        // fine: each f is a function
        f(3.5);
                        // calls B::f(double)
        using B::g;
        g('a');
                        // calls B::g(char)
        struct g g1;
                        // g1 has class type B::g
        using B::x;
        using A::x;
                        // fine: hides struct B::x
        x = 99;
                        // assigns to A::x
        struct x x1;
                        // x1 has class type B::x
```

—end example]

If a function declaration in namespace scope or block scope has the same name and the same parameter types as a function introduced by a *using-declaration*, the program is ill-formed. [*Note:* two *using-declarations* may introduce functions with the same name and the same parameter types. A call to such a function is ill-formed unless name look up can unambiguously select the function to be called (because the function name is qualified by its namespace name, for example).] [*Example:*

When a *using-declaration* brings names from a base class into a derived class scope, member functions in the derived class override and/or hide virtual member functions with the same name and parameter types in a base class (rather than conflicting). [*Example*:

```
struct B {
        virtual void f(int);
        virtual void f(char);
        void g(int);
        void h(int);
};
struct D : B {
        using B::f;
        void f(int);
                       // ok: D::f(int) overrides B::f(int);
        using B::q;
        void g(char); // ok
        using B::h;
        void h(int);
                     // ok: D::h(int) hides B::h(int)
};
void k(D* p)
{
                   // calls D::f(int)
        p->f(1);
       p->f('a');  // calls B::f(char)
       p->g(1); // calls B::g(int)
        p->g('a'); // calls D::g(char)
}
```

—end example] [Note: two using-declarations may introduce functions with the same name and the same parameter types. A call to such a function is ill-formed unless name look up can unambiguously select the function to be called (because the function name is qualified by its class name, for example).

- For the purpose of overload resolution, the functions which are introduced by a *using-declaration* into a derived class will be treated as though they were members of the derived class. In particular, the implicit this parameter shall be treated as if it were a pointer to the derived class rather than to the base class. This has no effect on the type of the function, and in all other respects the function remains a member of the base class.
- All instances of the name mentioned in a *using-declaration* shall be accessible. In particular, if a derived class uses a *using-declaration* to access a member of a base class, the member name shall be accessible. If the name is that of an overloaded member function, then all functions named shall be accessible.

The alias created by the *using-declaration* has the usual accessibility for a *member-declaration*. [Example:

—end example]

17 [*Note:* use of *access-declarations* (11.3) is deprecated; member *using-declarations* provide a better alternative.

7.3.4 Using directive

[namespace.udir]

1

```
using-directive: using namespace ::_{opt} nested-name-specifier _{opt} namespace-name;
```

A using-directive shall not appear in class scope, but may appear in namespace scope or in block scope. [Note: when looking up a namespace-name in a using-directive, only namespace names are considered, see 3.4.5.]

A using-directive specifies that the names in the nominated namespace can be used in the scope in which the using-directive appears after the using-directive. During unqualified name look up (3.4.1), the names appear as if they were declared in the nearest enclosing namespace which contains both the using-directive and the nominated namespace. [Note: in this context, "contains" means "contains directly or indirectly".] A using-directive does not add any members to the declarative region in which it appears. [Example:

```
namespace A {
        int i;
        namespace B {
                namespace C {
                        int i;
                using namespace A::B::C;
                void f1() {
                        i = 5; // ok, C::i visible in B and hides A::i
        namespace D {
                using namespace B;
                using namespace C;
                void f2() {
                        i = 5; // ambiguous , B::C::i or A::i ?
        void f3() {
                i = 5; // uses A::i
void f4() {
        i = 5; // ill-formed; neither "i" is visible
}
```

]

3

The *using-directive* is transitive: if a scope contains a *using-directive* that nominates a second namespace that itself contains *using-directives*, the effect is as if the *using-directives* from the second namespace also appeared in the first. [Example:

```
namespace M {
                int i;
        }
        namespace N {
                int i;
                using namespace M;
        }
        void f()
        {
                using namespace N;
                i = 7; // error: both M::i and N::i are visible
        }
For another example,
        namespace A {
                int i;
        namespace B {
                int i;
                int j;
                namespace C {
                        namespace D {
                                 using namespace A;
                                 int j;
                                 int k;
                                 int a = i; // B::i hides A::i
                         }
                        using namespace D;
                         int k = 89; // no problem yet
                         int l = k; // ambiguous: C::k or D::k;
                         int m = i; // B::i hides A::i
                         int n = j; // D::j hides B::j
                }
```

—end example]

- If a namespace is extended by an *extended-namespace-definition* after a *using-directive* is given, the additional members of the extended namespace can be used after the *extended-namespace-definition*.
- If name look up finds a declaration for a name in two different namespaces, and the declarations do not declare the same entity and do not declare functions, the use of the name is ill-formed. [*Note:* in particular, the name of an object, function or enumerator does not hide the name of a class or enumeration declared in a different namespace. For example,

During overload resolution, all functions from the transitive search are considered for argument matching. The set of declarations found by the transitive search is unordered. [*Note:* in particular, the order in which namespaces were considered and the relationships among the namespaces implied by the *using-directives* do not cause preference to be given to any of the declarations found by the search.] An ambiguity exists if the best match finds two functions with the same signature, even if one is in a namespace reachable through *using-directives* in the namespace of the other. ⁷¹⁾ [*Example:*

```
namespace D {
        int d1;
        void f(char);
using namespace D;
int d1;
                   // ok: no conflict with D::d1
namespace E {
        int e;
        void f(int);
}
                    // namespace extension
namespace D {
        int d2;
        using namespace E;
        void f(int);
}
void f()
        d1++;
                   // error: ambiguous ::dl or D::dl?
        ::d1++;
                   // ok
        D::d1++;
                  // ok
        d2++;
                   // ok: D::d2
                   // ok: E::e
        e++;
                   // error: ambiguous: D::f(int) or E::f(int)?
        f(1);
        f('a');
                   // ok: D::f(char)
```

—end example]

6

7.4 The asm declaration [dcl.asm]

1 An asm declaration has the form

```
asm-definition:

asm ( string-literal ) ;
```

The meaning of an asm declaration is implementation-defined. [*Note:* Typically it is used to pass information through the implementation to an assembler.]

7.5 Linkage specifications

[dcl.link]

1 Linkage (3.5) between C++ and non-C++ code fragments can be achieved using a *linkage-specification*:

```
\begin{array}{ll} \textit{linkage-specification:} \\ & \texttt{extern} \;\; \textit{string-literal} \;\; \{ \;\; \textit{declaration-seq}_{\textit{opt}} \;\; \} \\ & \texttt{extern} \;\; \textit{string-literal} \;\; \textit{declaration} \end{array}
```

The string-literal indicates the required linkage. The meaning of the string-literal is implementation-

⁷¹⁾ During name lookup in a class hierarchy, some ambiguities may be resolved by considering whether one member hides the other along some paths (10.2). There is no such disambiguation when considering the set of names found as a result of following using-directives.

defined. Every implementation shall provide for linkage to functions written in the C programming language, "C", and linkage to C++ functions, "C++". Default linkage is "C++". [Example:

—end example]

Box 8

This example might need to be revisited depending on what the rules ultimately are concerning C++ linkage to standard library functions from the C library.

- Linkage specifications nest. When linkage spefications nest, the innermost one determines the linkage. A linkage specification does not establish a scope. A *linkage-specification* can occur only in namespace scope (3.3). A *linkage-specification* for a class applies to nonmember functions and objects declared within it. A *linkage-specification* for a function also applies to functions and objects declared within it. A linkage declaration with a string that is unknown to the implementation is ill-formed.
- If two declarations of the same function or object specify different *linkage-specifications* (that is, the *linkage-specifications* of these declarations specify different *string-literals*), the program is ill-formed if the declarations appear in the same translation unit, and the one definition rule (3.2) applies if the declarations appear in different translation units. Except for functions with C++ linkage, a function declaration without a linkage specification shall not precede the first linkage specification for that function. A function can be declared without a linkage specification after an explicit linkage specification has been seen; the linkage explicitly specified in the earlier declaration is not affected by such a function declaration.
- 4 At most one of a set of overloaded functions (13) with a particular name can have C linkage.
- 5 Linkage can be specified for objects. [Example:

—end example] Functions and objects can be declared static or inline within the {} of a linkage specification. The linkage directive is ignored for a function or object with internal linkage (3.5). A function first declared in a linkage specification behaves as a function with external linkage. [Example:

```
extern "C" double f();
static double f();  // error
```

is ill-formed (7.1.1).] An object defined within an

```
extern "C" { /* ... */ }
```

construct is still defined (and not just declared).

The linkage of a pointer to function affects only the pointer. When the pointer is dereferenced, the function to which it refers is considered to be a C++ function. There is no way to specify that the function to which a function pointer refers is written in another language.

Box 9

This is not a wholly satisfactory state of affairs

- Linkage from C++ to objects defined in other languages and to objects defined in C++ from other languages is implementation-defined and language-dependent. Only where the object layout strategies of two language implementations are similar enough can such linkage be achieved. Taking the address of a function whose linkage is other than C++ or C produces undefined behavior.
- When the name of a programming language is used to name a style of linkage in the *string-literal* in a *linkage-specification*, it is recommended that the spelling be taken from the document defining that language, [Example: Ada (not ADA) and Fortran or FORTRAN (depending on the vintage).]

8 Declarators [dcl.decl]

A declarator declares a single object, function, or type, within a declaration. The *init-declarator-list* appearing in a declaration is a comma-separated sequence of declarators, each of which can have an initializer.

- The two components of a *declaration* are the specifiers (*decl-specifier-seq*; 7.1) and the declarators (*init-declarator-list*). The specifiers indicate the type, storage class or other properties of the objects, functions or typedefs being declared. The declarators specify the names of these objects, functions or typedefs, and (optionally) modify the type of the specifiers with operators such as * (pointer to) and () (function returning). Initial values can also be specified in a declarator; initializers are discussed in 8.5 and 12.6.
- Each *init-declarator* in a declaration is analyzed separately as if it was in a declaration by itself.⁷²⁾
- 4 Declarators have the syntax

```
declarator:
    direct-declarator
    ptr-operator declarator

direct-declarator:

    declarator-id
    direct-declarator ( parameter-declaration-clause ) cv-qualifier-seq<sub>opt</sub> exception-specification<sub>opt</sub>
    direct-declarator [ constant-expression<sub>opt</sub> ]
    ( declarator )
```

⁷²⁾ A declaration with several declarators is usually equivalent to the corresponding sequence of declarations each with a single declarator. That is

```
T D1, D2, ... Dn;
is usually equvalent to

T D1; T D2; ... T Dn;
```

where T is a *decl-specifier-seq* and each Di is a *init-declarator*. The exception occurs when a name introduced by one of the *declarators* hides a type name used by the *dcl-specifiers*, so that when the same *dcl-specifiers* are used in a subsequent declaration, they do not have the same meaning, as in

```
struct S \{ \ldots \}; S S, T; // declare two instances of struct S
```

which is not equivalent to

```
struct S { ... };
S S;
S T; // error
```

A *class-name* has special meaning in a declaration of the class of that name and when qualified by that name using the scope resolution operator :: (5.1, 12.1, 12.4).

8.1 Type names [dcl.name]

To specify type conversions explicitly, and as an argument of sizeof, new, or typeid, the name of a type shall be specified. This can be done with a *type-id*, which is syntactically a declaration for an object or function of that type that omits the name of the object or function.

```
type-specifier-seq abstract-declarator<sub>opt</sub>

type-specifier-seq:
    type-specifier type-specifier-seq<sub>opt</sub>

abstract-declarator:
    ptr-operator abstract-declarator<sub>opt</sub>
    direct-abstract-declarator:

direct-abstract-declarator:
    direct-abstract-declaratoropt ( parameter-declaration-clause ) cv-qualifier-seq<sub>opt</sub> exception-specification<sub>opt</sub>
    direct-abstract-declarator )
```

It is possible to identify uniquely the location in the *abstract-declarator* where the identifier would appear if the construction were a declarator in a declaration. The named type is then the same as the type of the hypothetical identifier. [*Example*:

name respectively the types "int," "pointer to int," "array of 3 pointers to int," "pointer to array of 3 int," "function of (no parameters) returning pointer to int," and "pointer to a function of (double) returning int."]

A type can also be named (often more easily) by using a *typedef* (7.1.3).

8.2 Ambiguity resolution

[dcl.ambig.res]

The ambiguity arising from the similarity between a function-style cast and a declaration mentioned in 6.8 can also occur in the context of a declaration. In that context, the choice is between a function declaration with a redundant set of parentheses around a parameter name and an object declaration with a function-style cast as the initializer. Just as for the ambiguities mentioned in 6.8, the resolution is to consider any construct that could possibly be a declaration a declaration. [*Note:* a declaration can be explicitly disambiguated by a nonfunction-style cast, by a = to indicate initialization or by removing the redundant parentheses around the parameter name.] [*Example:*

DRAFT: 28 May 1996

—end example]

- The ambiguity arising from the similarity between a function-style cast and a *type-id* can occur in different contexts. The ambiguity appears as a choice between a function-style cast expression and a declaration of a type. The resolution is that any construct that could possibly be a *type-id* in its syntactic context shall be considered a *type-id*.
- 3 [Example:

4 For another example,

5 For another example,

```
void foo()
{
          sizeof(int(1)); // expression
          sizeof(int()); // type-id (ill-formed)
}
```

6 For another example,

```
void foo()
                         // expression
        (int(1));
                         // type-id (ill-formed)
        (int())1;
}
```

simple-type-specifier rather than a declarator-id. [Example:

7 Another ambiguity arises in a parameter-declaration-clause of a function declaration, or in a type-id that is the operand of a sizeof or typeid operator, when a type-name is nested in parentheses. In this case, the choice is between the declaration of a parameter of type pointer to function and the declaration of a parameter with redundant parentheses around the declarator-id. The resolution is to consider the type-name as a

```
class C { };
void f(int(C)) { } // void f(int (*fp)(C c)) { }
                   // not: void f(int C);
int g(C);
void foo() {
        f(1);
                 // error: cannot convert 1 to function ptr
        f(q);
                 // OK
```

For another example,

```
class C { };
void h(int *(C[10])); // void h(int *(*_fp)(C _parm[10]));
                       // not: void h(int *C[10]);
```

—end example]

1

8.3 Meaning of declarators

[dcl.meaning]

A list of declarators appears after an optional (7) decl-specifier-seq (7.1). Each declarator contains exactly one declarator-id; it names the identifier that is declared. The id-expression of a declarator-id shall be a simple identifier except for the declaration of some special functions (12.3, 12.4, 13.5) and for the declaration of template specializations or partial specializations (14.7). A declarator-id shall not be qualified except for the definition of a member function (9.3) or static data member (9.4) or nested class (9.7) outside of its class, the definition or explicit instantiation of a function, variable or class member of a namespace outside of its namespace, or the definition of a previously declared explicit specialization outside of its namespace, or the declaration of a friend function that is a member of another class or namespace (11.4). When the declarator-id is qualified, the declaration shall refer to a previously declared member of the class or namespace to which the qualifier refers. [Note: if the qualifier is the global :: scope resolution operator, the declarator-id refers to a name declared in the global namespace scope.] In the qualified declarator-id for a class or namespace member definition that appears outside of the member's class or namespace, the nested-name-specifier shall not name any of the namespaces that enclose the member's definition. [Example:

```
namespace A {
        struct B {
                void f();
        void A::B::f() { } // ill-formed: the declarator must not be
                           // qualified with A::
}
```

—end example]

- An auto, static, extern, register, mutable, friend, inline, virtual, or typedef specifier applies directly to each *declarator-id* in a *init-declarator-list*; the type specified for each *declarator-id* depends on both the *decl-specifier-seq* and its *declarator*.
- 3 Thus, a declaration of a particular identifier has the form

```
T D
```

where T is a *decl-specifier-seq* and D is a declarator. The following subclauses give a recursive procedure for determining the type specified for the contained *declarator-id* by such a declaration.

4 First, the *decl-specifier-seq* determines a type. In a declaration

```
T D
```

the decl-specifier-seq T determines the type "T." [Example: in the declaration

```
int unsigned i;
```

the type specifiers int unsigned determine the type "unsigned int" (7.1.5.2).]

- 5 In a declaration T D where D is an unadorned identifier the type of this identifier is "T."
- 6 In a declaration T D where D has the form

```
( D1 )
```

the type of the contained declarator-id is the same as that of the contained declarator-id in the declaration

```
T D1
```

Parentheses do not alter the type of the embedded *declarator-id*, but they can alter the binding of complex declarators.

8.3.1 Pointers [dcl.ptr]

In a declaration T D where D has the form

```
* cv-qualifier-seq_{opt} D1
```

and the type of the identifier in the declaration T D1 is "derived-declarator-type-list T," then the type of the identifier of D is "derived-declarator-type-list cv-qualifier-seq pointer to T." The cv-qualifiers apply to the pointer and not to the object pointed to.

2 [Example: the declarations

1

```
const int ci = 10, *pc = &ci, *const cpc = pc, **ppc;
int i, *p, *const cp = &i;
```

declare ci, a constant integer; pc, a pointer to a constant integer; cpc, a constant pointer to a constant integer, ppc, a pointer to a pointer to a constant integer; i, an integer; p, a pointer to integer; and cp, a constant pointer to integer. The value of ci, cpc, and cp cannot be changed after initialization. The value of pc can be changed, and so can the object pointed to by cp. Examples of some correct operations are

```
i = ci;
*cp = ci;
pc++;
pc = cpc;
pc = p;
ppc = &pc;
```

Examples of ill-formed operations are

*

Each is unacceptable because it would either change the value of an object declared const or allow it to be changed through a cv-unqualified pointer later, for example:

—end example]

- 3 See also 5.17 and 8.5.
- [*Note:* there are no pointers to references; see 8.3.2. Since the address of a bit-field (9.6) cannot be taken, a pointer can never point to a bit-field.]

8.3.2 References [dcl.ref]

1 In a declaration T D where D has the form

```
& D1
```

and the type of the identifier in the declaration \mathtt{T} D1 is "derived-declarator-type-list \mathtt{T} ," then the type of the identifier of D is "derived-declarator-type-list reference to \mathtt{T} ." Cv-qualified references are ill-formed except when the cv-qualifiers are introduced through the use of a typedef (7.1.3) or of a template type argument (14.3), in which case the cv-qualifiers are ignored. [Example: in

the type of aref is "reference to int", not "const reference to int".] [*Note:* a reference can be thought of as a name of an object.] A declarator that specifies the type "reference to *cv* void" is ill-formed.

2 [Example:

```
void f(double& a) { a += 3.14; }
// ...
double d = 0;
f(d);
```

declares a to be a reference parameter of f so the call f(d) will add 3.14 to d.

```
int v[20];
// ...
int& g(int i) { return v[i]; }
// ...
g(3) = 7;
```

declares the function g() to return a reference to an integer so g(3) = 7 will assign 7 to the fourth element of the array v. For another example,

```
struct link {
    link* next;
};
link* first;
```

8.3.2 References DRAFT: 28 May 1996 Declarators 8-7

declares p to be a reference to a pointer to link so h(q) will leave q with the value zero. See also 8.5.3.

- 3 It is unspecified whether or not a reference requires storage (3.7).
- There shall be no references to references, no arrays of references, and no pointers to references. The declaration of a reference shall contain an *initializer* (8.5.3) except when the declaration contains an explicit extern specifier (7.1.1), is a class member (9.2) declaration within a class declaration, or is the declaration of a parameter or a return type (8.3.5); see 3.1. A reference shall be initialized to refer to a valid object or function. [*Note:* in particular, a null reference cannot exist in a well-defined program, because the only way to create such a reference would be to bind it to the "object" obtained by dereferencing a null pointer, which causes undefined behavior. As described in 9.6, a reference cannot be bound directly to a bit-field.

8.3.3 Pointers to members [dcl.mptr]

1 In a declaration T D where D has the form

```
::_{opt} nested-name-specifier * cv-qualifier-seq_{opt} D1
```

and the *nested-name-specifier* names a class, and the type of the identifier in the declaration T D1 is "derived-declarator-type-list T," then the type of the identifier of D is "derived-declarator-type-list cv-qualifier-seq pointer to member of class nested-name-specifier of type T."

2 [Example:

```
class X {
public:
    void f(int);
    int a;
};
class Y;

int X::* pmi = &X::a;
void (X::* pmf)(int) = &X::f;
double X::* pmd;
char Y::* pmc;
```

declares pmi, pmf, pmd and pmc to be a pointer to a member of X of type int, a pointer to a member of X of type void(int), a pointer to a member of X of type double and a pointer to a member of Y of type char respectively. The declaration of pmd is well-formed even though X has no members of type double. Similarly, the declaration of pmc is well-formed even though Y is an incomplete type. pmi and pmf can be used like this:

A pointer to member shall not point to a static member of a class (9.4), a member with reference type, or "cv void." [Note: see also 5.3 and 5.5. The type "pointer to member" is distinct from the type "pointer", that is, a pointer to member is declared only by the pointer to member declarator syntax, and never by the pointer declarator syntax. There is no "reference-to-member" type in C++.]

8.3.4 Arrays [dcl.array]

1 In a declaration T D where D has the form

```
D1 [constant-expression<sub>opt</sub>]
```

and the type of the identifier in the declaration T D1 is "derived-declarator-type-list T," then the type of the identifier of D is an array type. T is called the array element type; this type shall not be a reference type, the type void, a function type or an abstract class type. If the constant-expression (5.19) is present, it shall be an integral constant expression and its value shall be greater than zero. The constant expression specifies the bound of (number of elements in) the array. If the value of the constant expression is N, the array has N elements numbered 0 to N-1, and the type of the identifier of D is "derived-declarator-type-list array of N T." If the constant expression is omitted, the type of the identifier of D is "derived-declarator-type-list array of unknown bound of T," an incomplete object type. The type "derived-declarator-type-list array of N T" is a different type from the type "derived-declarator-type-list array of unknown bound of T," see 3.9. Any type of the form "cv-qualifier-seq array of N T" is adjusted to "array of N cv-qualifier-seq T," and similarly for "array of unknown bound of T." An object of array type contains a contiguously allocated non-empty set of N sub-objects of type T. [Example:

—end example]

- An array can be constructed from one of the fundamental types (except void), from a pointer, from a pointer to member, from a class, from an enumeration type, or from another array.
- When several "array of" specifications are adjacent, a multidimensional array is created; the constant expressions that specify the bounds of the arrays can be omitted only for the first member of the sequence. [Note: this elision is useful for function parameters of array types, and when the array is external and the definition, which allocates storage, is given elsewhere.] The first constant-expression can also be omitted when the declarator is followed by an initializer (8.5). In this case the bound is calculated from the number of initial elements (say, N) supplied (8.5.1), and the type of the identifier of D is "array of N T."
- 4 [Example:

```
float fa[17], *afp[17];
```

declares an array of float numbers and an array of pointers to float numbers. For another example,

```
static int x3d[3][5][7];
```

declares a static three-dimensional array of integers, with rank $3\times5\times7$. In complete detail, x3d is an array of three items; each item is an array of five arrays; each of the latter arrays is an array of seven integers. Any of the expressions x3d, x3d[i], x

- 5 [*Note:* conversions affecting Ivalues of array type are described in 4.2. Objects of array types cannot be modified, see 3.10.]
- Except where it has been declared for a class (13.5.5), the subscript operator [] is interpreted in such a way that E1[E2] is identical to *((E1)+(E2)). Because of the conversion rules that apply to +, if E1 is an array and E2 an integer, then E1[E2] refers to the E2-th member of E1. Therefore, despite its asymmetric appearance, subscripting is a commutative operation.

- A consistent rule is followed for multidimensional arrays. If E is an n-dimensional array of rank $i \times j \times \cdots \times k$, then E appearing in an expression is converted to a pointer to an (n-1)-dimensional array with rank $j \times \cdots \times k$. If the * operator, either explicitly or implicitly as a result of subscripting, is applied to this pointer, the result is the pointed-to (n-1)-dimensional array, which itself is immediately converted into a pointer.
- 8 [Example: consider

```
int x[3][5];
```

Here x is a 3×5 array of integers. When x appears in an expression, it is converted to a pointer to (the first of three) five-membered arrays of integers. In the expression x[i], which is equivalent to (x+i), x is first converted to a pointer as described; then x+i is converted to the type of x, which involves multiplying i by the length of the object to which the pointer points, namely five integer objects. The results are added and indirection applied to yield an array (of five integers), which in turn is converted to a pointer to the first of the integers. If there is another subscript the same argument applies again; this time the result is an integer.

9 [*Note:* it follows from all this that arrays in C++ are stored row-wise (last subscript varies fastest) and that the first subscript in the declaration helps determine the amount of storage consumed by an array but plays no other part in subscript calculations.]

8.3.5 Functions [dcl.fct]

1 In a declaration T D where D has the form

```
D1 ( parameter-declaration-clause ) cv-qualifier-seq_{opt} exception-specification_{opt}
```

and the type of the contained *declarator-id* in the declaration T D1 is "*derived-declarator-type-list* T," the type of the *declarator-id* in D is "*derived-declarator-type-list* function of (*parameter-declaration-clause*) cv-qualifier-seq $_{opt}$ returning T"; a type of this form is a *function type*⁷³).

The parameter-declaration-clause determines the arguments that can be specified, and their processing, when the function is called. [Note: the parameter-declaration-clause is used to convert the arguments specified on the function call; see 5.2.2.] If the parameter-declaration-clause is empty, the function takes no arguments. The parameter list (void) is equivalent to the empty parameter list. Except for this special case, void shall not be a parameter type (though types derived from void, such as void*, can). If the parameter-declaration-clause terminates with an ellipsis, the number of arguments shall be equal to or greater than the number of parameters specified. Where syntactically correct, ", ..." is synonymous with "..." [Example: the declaration

```
int printf(const char*, ...);
```

declares a function that can be called with varying numbers and types of arguments.

As indicated by the syntax, cv-qualifiers are a significant component in function return types.

```
printf("hello world");
printf("a=%d b=%d", a, b);
```

However, the first argument must be of a type that can be converted to a const char*.] [Note: the standard header <cstdarg> contains a mechanism for accessing arguments passed using the ellipsis (see 5.2.2 and 18.7).]

A single name can be used for several different functions in a single scope; this is function overloading (13). All declarations for a function with a given parameter list shall agree exactly both in the type of the value returned and in the number and type of parameters; the presence or absence of the ellipsis is considered part of the function type. The type of a function is determined using the following rules. The type of each parameter is determined from its own decl-specifier-seq and declarator. After determining the type of each parameter, any parameter of type "array of T" or "function returning T" is adjusted to be "pointer to T" or "pointer to function returning T," respectively. After producing the list of parameter types, several transformations take place upon these types to determine the function type. Any cv-qualifier modifying a parameter type is deleted; e.g., the type void(const int) becomes void(int). Such cv-qualifiers only affect the definition of the parameter within the body of the function; they do not affect the function type. If a storage-class-specifier modifies a parameter type, the specifier is deleted; e.g., register char* becomes char*. Such storage-class-qualifiers affect only the definition of the parameter within the body of the function; they do not affect the function type. The resulting list of transformed parameter types is the function's parameter type list. A cv-qualifier-seq shall only be part of the function type for a nonstatic member function, the function type to which a pointer to member refers, or the top-level function type of a function typedef declaration. The effect of a cv-qualifier-seq in a function declarator is not the same as adding cy-qualification on top of the function type, i.e., it does not create a cy-qualified function type. In fact, if at any time in the determination of a type a cv-qualified function type is formed, the program is ill-formed. [Example:

—end example] The return type, the parameter type list and the cv-qualifier-seq, but not the default arguments (8.3.6) or the exception specification (15.4), are part of the function type. [Note: function types are checked during the assignments and initializations of pointer-to-functions, reference-to-functions, and pointer-to-member-functions.]

4 [Example: the declaration

3

```
int fseek(FILE*, long, int);
```

declares a function taking three arguments of the specified types, and returning int (7.1.5).

- If the type of a parameter includes a type of the form "pointer to array of unknown bound of T" or "reference to array of unknown bound of T," the program is ill-formed. Functions shall not have a return type of type array or function, although they may have a return type of type pointer or reference to such things. There shall be no arrays of functions, although there can be arrays of pointers to functions. Types shall not be defined in return or parameter types.
- A typedef of function type may be used to declare a function but shall not be used to define a function. [Example:

⁷⁴⁾ This excludes parameters of type "ptr-arr-seq T2" where T2 is "pointer to array of unknown bound of T" and where ptr-arr-seq means any sequence of "pointer to" and "array of" derived declarator types. This exclusion applies to the parameters of the function, and if a parameter is a pointer to function or pointer to member function then to its parameters also, etc.

```
typedef void F();
F fv;    // ok: equivalent to void fv();
F fv { } // ill-formed
void fv() { } // ok: definition of fv
```

—end example] A typedef of a function type whose declarator includes a *cv-qualifier-seq* shall be used only to declare the function type for a nonstatic member function, to declare the function type to which a pointer to member refers, or to declare the top-level function type of another function typedef declaration. [Example:

—end example]

7

An identifier can optionally be provided as a parameter name; if present in a function definition (8.4), it names a parameter (sometimes called "formal argument"). [Note: in particular, parameter names are also optional in function definitions and names used for a parameter in different declarations and the definition of a function need not be the same. If a parameter name is present in a function declaration that is not a definition, it cannot be used outside of the parameter-declaration-clause since it goes out of scope at the end of the function declarator (3.3).]

8 [Example: the declaration

```
int i,
    *pi,
    f(),
    *fpi(int),
    (*pif)(const char*, const char*);
    (*fpif(int))(int);
```

declares an integer i, a pointer pi to an integer, a function f taking no arguments and returning an integer, a function fpi taking an integer argument and returning a pointer to an integer, a pointer pif to a function which takes two pointers to constant characters and returns an integer, a function fpif taking an integer argument and returning a pointer to a function that takes an integer argument and returns an integer. It is especially useful to compare fpi and pif. The binding of *fpi(int) is *(fpi(int)), so the declaration suggests, and the same construction in an expression requires, the calling of a function fpi, and then using indirection through the (pointer) result to yield an integer. In the declarator (*pif)(const char*, const char*), the extra parentheses are necessary to indicate that indirection through a pointer to a function yields a function, which is then called.] [Note: typedefs are sometimes convenient when the return type of a function is complex. For example, the function fpif above could have been declared

```
typedef int IFUNC(int);
IFUNC* fpif(int);
—end note]
```

8.3.6 Default arguments

[dcl.fct.default]

- If an expression is specified in a parameter declaration this expression is used as a default argument. Default arguments will be used in calls where trailing arguments are missing.
- 2 [Example: the declaration

```
void point(int = 3, int = 4);
```

declares a function that can be called with zero, one, or two arguments of type int. It can be called in any of these ways:

```
point(1,2); point(1); point();
```

The last two calls are equivalent to point (1,4) and point (3,4), respectively.

- A default argument expression shall be specified only in the *parameter-declaration-clause* of a function declaration or in a *template-parameter* (14.1). If it is specified in a *parameter-declaration-clause*, it shall not occur within a *declarator* or *abstract-declarator* of a *parameter-declaration*. ⁷⁵⁾
- For non-template functions, default arguments can be added in later declarations of a function in the same scope. Declarations in different scopes have completely distinct sets of default arguments. That is, declarations in inner scopes do not acquire default arguments from declarations in outer scopes, and vice versa. In a given function declaration, all parameters subsequent to a parameter with a default argument shall have default arguments supplied in this or previous declarations. A default argument shall not be redefined by a later declaration (not even to the same value). [Example:

```
void f(int, int);
void f(int, int = 7);
void h()
{
    f(3);
                               // ok, calls f(3, 7)
   void f(int = 1, int);
                                // error: does not use default
                                // from surrounding scope
}
void m()
   void f(int, int);
                                // has no defaults
                                // error: wrong number of arguments
   f(4);
   void f(int, int = 5);
                                // ok
   f(4);
                                // ok, calls f(4, 5);
   void f(int, int = 5);
                                // error: cannot redefine, even to
                                // same value
}
void n()
{
                                // ok, calls f(6, 7)
    f(6);
```

—end example] For a given inline function defined in different translation units, the accumulated sets of default arguments at the end of the translation units shall be the same; see 3.2.

Default argument expressions have their names bound and their types checked at the point of declaration. [*Example*: in the following code, g will be called with the value f(1):

```
int a = 1;
int f(int);
int g(int x = f(a)); // default argument: f(::a)

void h() {
    a = 2;
    {
        int a = 3;
        g(); // g(f(::a))
    }
}
```

—end example] [Note: in member function declarations, names in default argument expressions are looked up as described in 3.4.1. Access checking applies to names in default argument expressions as described in 11.]

⁷⁵⁾ This means that default arguments cannot appear, for example, in declarations of pointers to functions, references to functions, or typedef declarations.

The default arguments in a member function definition that appears outside of the class definition are added to the set of default arguments provided by the member function declaration in the class definition. [Example:

—end example]

7 Local variables shall not be used in default argument expressions. [Example:

```
void f()
{
    int i;
    extern void g(int x = i);  // error
    // ...
}
```

—end example]

8 The keyword this shall not be used in a default argument of a member function. [Example:

```
class A {
    void f(A* p = this) { } // error
};
```

—end example]

Default arguments are evaluated at each point of call before entry into a function. The order of evaluation of function arguments is unspecified. Consequently, parameters of a function shall not be used in default argument expressions, even if they are not evaluated. Parameters of a function declared before a default argument expression are in scope and can hide namespace and class member names. [Example:

—end example] Similarly, a nonstatic member shall not be used in a default argument expression, even if it is not evaluated, unless it appears as the id-expression of a class member access expression (5.2.5) or unless it is used to form a pointer to member (5.3.1). [Example: the declaration of X::mem1() in the following example is ill-formed because no object is supplied for the nonstatic member X::a used as an initializer.

The declaration of X::mem2() is meaningful, however, since no object is needed to access the static member X::b. Classes, objects, and members are described in 9.] A default argument is not part of the type of a function. [Example:

—end example] When a declaration of a function is introduced by way of a using declaration (7.3.3), any default argument information associated with the declaration is imported as well.

Box 10

Can additional default arguments be added to the function thereafter by way of redeclarations of the function? Can the function be redeclared in the namespace with added default arguments, and if so, are those added arguments visible to those who have imported the function via using?

A virtual function call (10.3) uses the default arguments in the declaration of the virtual function determined by the static type of the pointer or reference denoting the object. An overriding function in a derived class does not acquire default arguments from the function it overrides. [Example:

8.4 Function definitions [dcl.fct.def]

1 Function definitions have the form

—end example]

```
\begin{tabular}{ll} function-definition: \\ decl-specifier-seq_{opt} & declarator & ctor-initializer_{opt} & function-body \\ decl-specifier-seq_{opt} & declarator & function-try-block \\ \end{tabular} \begin{tabular}{ll} function-body: \\ compound-statement \end{tabular}
```

The declarator in a function-definition shall have the form

```
D1 ( parameter-declaration-clause ) cv-qualifier-seq_{opt} exception-specification_{opt}
```

as described in 8.3.5. A function shall be defined only in namespace or class scope.

- 2 The parameters are in the scope of the outermost block of the *function-body*.
- 3 [Example: a simple example of a complete function definition is

8.4 Function definitions DRAFT: 28 May 1996 Declarators 8–15

```
int max(int a, int b, int c)
{
    int m = (a > b) ? a : b;
    return (m > c) ? m : c;
}
```

Here int is the *decl-specifier-seq*; $\max(\text{int a, int b, int c})$ is the *declarator*; $\{\ /* \ldots */\ \}$ is the *function-body*.

- 4 A *ctor-initializer* is used only in a constructor; see 12.1 and 12.6.
- A *cv-qualifier-seq* can be part of a non-static member function declaration, non-static member function definition, or pointer to member function only; see 9.3.2. It is part of the function type.
- 6 [Note: unused parameters need not be named. For example,

```
void print(int a, int)
{
          printf("a = %d\n",a);
}
—end note]
```

A = - 1.1 -1

8.5 Initializers [dcl.init]

A declarator can specify an initial value for the identifier being declared. The identifier designates an object or reference being initialized. The process of initialization described in the remainder of this subclause (8.5) applies also to initializations specified by other syntactic contexts, such as the initialization of function parameters with argument expressions (5.2.2) or the initialization of return values (6.6.3).

Automatic, register, static, and external variables of namespace scope can be initialized by arbitrary expressions involving literals and previously declared variables and functions. [Example:

```
int f(int);
int a = 2;
int b = f(a);
int c(b);
```

- —end example]
- 3 [*Note:* default argument expressions are more restricted; see 8.3.6.
- 4 The order of initialization of static objects is described in 3.6 and 6.7.
- 5 To zero-initialize storage for an object of type T means:
 - if T is a scalar type (3.9), the storage is set to the value of 0 (zero) converted to T;
 - if T is a non-union class type, the storage for each nonstatic data member and each base-class subobject is zero-initialized;
 - if T is a union type, the storage for its first data member ⁷⁶ is zero-initialized;

⁷⁶⁾ This member must not be static, by virtue of the requirements in 9.5.

- if T is an array type, the storage for each element is zero-initialized;
- if T is a reference type, no initialization is performed.

To *default-initialize* an object of type T means:

- if T is a non-POD class type (9), the default constructor for T is called (and the initialization is ill-formed if T has no accessible default constructor);
- if T is an array type, each element is default-initialized;
- otherwise, the storage for the object is zero-initialized.

Default-initialization uses the direct-initialization semantics described below.

- The memory occupied by any object of static storage duration shall be zero-initialized. Furthermore, if no *initializer* is explicitly specified in the declaration of the object and the object is of non-POD class type (or array thereof), then default initialization shall be performed. If no *initializer* is specified for an object with automatic or dynamic storage duration, the object and its subobjects, if any, have an indeterminate initial value.⁷⁷⁾
- 7 An initializer for a static member is in the scope of the member's class. [Example:

```
int a;
struct X {
    static int a;
    static int b;
};
int X::a = 1;
int X::b = a;  // X::b = X::a
```

—end example]

- The form of initialization (using parentheses or =) is generally insignificant, but does matter when the entity being initialized has a class type; see below. A parenthesized initializer can be a list of expressions only when the entity being initialized has a class type.
- 9 [Note: since () is not permitted by the syntax for initializer,

```
X a();
```

is not the declaration of an object of class X, but the declaration of a function taking no argument and returning an X. The form () is permitted in certain other initialization contexts (5.3.4, 5.2.3, 12.6.2).

The initialization that occurs in argument passing, function return, throwing an exception (15.1), handling an exception (15.3), and brace-enclosed initializer lists (8.5.1) is called *copy-initialization* and is equivalent to the form

```
T x = a;
```

The initialization that occurs in new expressions (5.3.4), static_cast expressions (5.2.9), functional notation type conversions (5.2.3), and base and member initializers (12.6.2) is called *direct-initialization* and is equivalent to the form

```
T x(a);
```

11 If T is a scalar type, then a declaration of the form

⁷⁷⁾ This does not apply to aggregate objects with automatic storage duration initialized with an incomplete brace-enclosed *initializer-list*; see 8.5.1.

8.5 Initializers DRAFT: 28 May 1996 Declarators 8–17

```
T x = \{ a \}; is equivalent to T x = a;
```

The semantics of initializers are as follows. The *destination type* is the type of the object or reference being initialized and the *source type* is the type of the initializer expression. The source type is not defined when the initializer is brace-enclosed or when it is a parenthesized list of expressions.

- If the destination type is a reference type, see 8.5.3.
- If the destination type is an array of characters or an array of wchar_t, and the initializer is a string literal, see 8.5.2.
- Otherwise, if the destination type is an array, see 8.5.1.
- If the destination type is a (possibly cv-qualified) class type:
 - If the class is an aggregate (8.5.1), and the initializer is a brace-enclosed list, see 8.5.1.
 - If the initialization is direct-initialization, or if it is copy-initialization where the cv-unqualified version of the source type is the same class as, or a derived class of, the class of the destination, constructors are considered. The applicable constructors are enumerated (13.3.1.3), and the best one is chosen through overload resolution (13.3). The constructor so selected is called to initialize the object, with the initializer expression(s) as its argument(s). If no constructor applies, or the overload resolution is ambiguous, the initialization is ill-formed.
 - Otherwise (i.e., for the remaining copy-initialization cases), a temporary is created. User-defined conversion sequences that can convert from the source type to the destination type or a derived class thereof are enumerated (13.3.1.4), and the best one is chosen through overload resolution (13.3). The user-defined conversion so selected is called to convert the initializer expression into a temporary, whose type is the type returned by the call of the user-defined conversion function, with the *cv-qualifiers* of the destination type. If the conversion cannot be done or is ambiguous, the initialization is ill-formed. The object being initialized is then direct-initialized from the temporary according to the rules above. The object directly; see 12.2.
- Otherwise, if the source type is a (possibly cv-qualified) class type, conversion functions are considered. The applicable conversion functions are enumerated (13.3.1.5), and the best one is chosen through overload resolution (13.3). The user-defined conversion so selected is called to convert the initializer expression into the object being initialized. If the conversion cannot be done or is ambiguous, the initialization is ill-formed.
- Otherwise, the initial value of the object being initialized is the (possibly converted) value of the initializer expression. Standard conversions (clause 4) will be used, if necessary, to convert the initializer expression to the cv-unqualified version of the destination type; no user-defined conversions are considered. If the conversion cannot be done, the initialization is ill-formed. [*Note:* an expression of type "cv1 T" can initialize an object of type "cv2 T" independently of the cv-qualifiers cv1 and cv2.

```
int a;
const int b = a;
int c = b;
```

—end note]

⁷⁸⁾ Because the type of the temporary is the same as the type of the object being initialized, or is a derived class thereof, this direct-initialization, if well-formed, will use a copy constructor (12.8) to copy the temporary.

8.5.1 Aggregates [dcl.init.aggr]

An *aggregate* is an array or a class (9) with no user-declared constructors (12.1), no private or protected non-static data members (11), no base classes (10), and no virtual functions (10.3).

When an aggregate is initialized the *initializer* can be an *initializer-clause* consisting of a brace-enclosed, comma-separated list of *initializers* for the members of the aggregate, written in increasing subscript or member order. If the aggregate contains subaggregates, this rule applies recursively to the members of the subaggregate. [Example:

```
struct A {
        int x;
        struct B {
             int i;
             int j;
        } b;
} a = { 1, { 2, 3 } };
```

initializes a.x with 1, a.b.i with 2, a.b.j with 3.]

- An aggregate that is a class can also be initialized with a single expression not enclosed in braces, as described in 8.5.
- An array of unknown size initialized with a brace-enclosed *initializer-list* containing n *initializers*, where n shall be greater than zero, is defined as having n elements (8.3.4). [Example:

```
int x[] = { 1, 3, 5 };
```

declares and initializes x as a one-dimensional array that has three elements since no size was specified and there are three initializers.] An empty initializer list $\{\}$ shall not be used as the initializer for an array of unknown bound. ⁷⁹⁾

Static data members are not considered members of the class for purposes of aggregate initialization. [Example:

```
struct A {
        int i;
        static int s;
        int j;
} a = { 1, 2 };
```

Here, the second initializer 2 initializes a. j and not the static data member A::s.]

An *initializer-list* is ill-formed if the number of *initializers* exceeds the number of members or elements to initialize. [*Example*:

```
char cv[4] = { 'a', 's', 'd', 'f', 0 }; // error
```

is ill-formed.]

If there are fewer *initializers* in the list than there are members in the aggregate, then each member not explicitly initialized shall be initialized with a value of the form T() (5.2.3), where T represents the type of the uninitialized member. [Example:

```
struct S { int a; char* b; int c; };
S ss = { 1, "asdf" };
```

initializes ss.a with 1, ss.b with "asdf", and ss.c with the value of an expression of the form int(), that is, 0.]

An *initializer* for an aggregate member that is an empty class shall have the form of an empty *initializer-list* { } . [Example:

⁷⁹⁾ The syntax provides for empty *initializer-lists*, but nonetheless C++ does not have zero length arrays.

—end example] An empty initializer-list can be used to initialize any aggregate. If the aggregate is not an empty class, then each member of the aggregate shall be initialized with a value of the form T() (5.2.3), where T represents the type of the uninitialized member.

- 9 If an incomplete or empty *initializer-list* leaves a member of reference type uninitialized, the program is ill-formed.
- When initializing a multi-dimensional array, the *initializers* initialize the elements with the last (rightmost) index of the array varying the fastest (8.3.4). [*Example*:

```
float y[4][3] = \{ \{ 1 \}, \{ 2 \}, \{ 3 \}, \{ 4 \} \};
```

initializes the first column of y (regarded as a two-dimensional array) and leaves the rest zero.

Braces can be elided in an *initializer-list* as follows. If the *initializer-list* begins with a left brace, then the succeeding comma-separated list of *initializers* initializes the members of a subaggregate; it is erroneous for there to be more initializers than members. If, however, the *initializer-list* for a subaggregate does not begin with a left brace, then only enough *initializers* from the list are taken to initialize the members of the subaggregate; any remaining *initializers* are left to initialize the next member of the aggregate of which the current subaggregate is a member. [*Example:*

is a completely-braced initialization: 1, 3, and 5 initialize the first row of the array y[0], namely y[0][0], y[0][1], and y[0][2]. Likewise the next two lines initialize y[1] and y[2]. The initializer ends early and therefore y[3]'s elements are initialized as if explicitly initialized with an expression of the form float(), that is, are initialized with 0.0. In the following example, braces in the *initializer-list* are elided; however the *initializer-list* has the same effect as the completely-braced *initializer-list* of the above example,

```
float y[4][3] = {
    1, 3, 5, 2, 4, 6, 3, 5, 7
};
```

The initializer for y begins with a left brace, but the one for y[0] does not, therefore three elements from the list are used. Likewise the next three are taken successively for y[1] and y[2]. —end example]

All implicit type conversions (4) are considered when initializing the aggregate member with an initializer from an *initializer-list*. If the *initializer* can initialize a member, the member is initialized. Otherwise, if the member is itself a non-empty subaggregate, brace elision is assumed and the *initializer* is considered for the initialization of the first member of the subaggregate. [*Example*:

8-20 Declarators DRAFT: 28 May 1996 8.5.1 Aggregates

```
struct A {
    int i;
    operator int();
};
struct B {
        A a1, a2;
        int z;
};
A a;
B b = { 4, a, a };
```

Braces are elided around the *initializer* for b.al.i. b.al.i is initialized with 4, b.a2 is initialized with a, b.z is initialized with whatever a.operator int() returns.

- 13 [*Note:* An aggregate array or an aggregate class may contain members of a class type with a user-declared constructor (12.1). Initialization of these aggregate objects is described in 12.6.1.
- When an aggregate is initialized with a brace-enclosed *initializer-list*, if all the member initializer expressions are constant expressions, and the aggregate is a POD type, the initialization shall be done during the static phase of initialization (3.6.2); otherwise, it is unspecified whether the initialization of members with constant expressions takes place during the static phase or during the dynamic phase of initialization.
- When a union is initialized with a brace-enclosed initializer, the braces shall only contain an initializer for the first member of the union. [*Example:*

—end example] [Note: as described above, the braces around the initializer for a union member can be omitted if the union is a member of another aggregate.]

8.5.2 Character arrays

[dcl.init.string]

A char array (whether plain char, signed, or unsigned) can be initialized by a string; a wchar_t array can be initialized by a wide string literal; successive characters of the string initialize the members of the array. [Example:

```
char msg[] = "Syntax error on line %s\n";
```

shows a character array whose members are initialized with a string. Note that because $'\n'$ is a single character and because a trailing $'\0'$ is appended, sizeof(msq) is 25.

2 There shall not be more initializers than there are array elements. [Example:

```
char cv[4] = "asdf"; // error
```

is ill-formed since there is no space for the implied trailing $' \setminus 0'$.

8.5.3 References [dcl.init.ref]

A variable declared to be a T&, that is "reference to type T" (8.3.2), shall be initialized by an object, or function, of type T or by an object that can be converted into a T. [Example:

8.5.3 References DRAFT: 28 May 1996 Declarators 8–21

```
int g(int);
void f()
   int i;
   int& r = i; // 'r' refers to 'i'
   r = 1; // the value of 'i' becomes 1
   int* p = &r; // `p' points to `i'
   int& rr = r; // `rr' refers to what `r' refers to,
               // that is, to 'i'
   int (\&rg)(int) = g; // rg' refers to the function g'
   rg(i);
                      // calls function 'g'
   int a[3];
   int (\&ra)[3] = a; // 'ra' refers to the array 'a'
   ra[1] = i;
                      // modifies `a[1]'
}
```

—end example]

- A reference cannot be changed to refer to another object after initialization. Note that initialization of a reference is treated very differently from assignment to it. Argument passing (5.2.2) and function value return (6.6.3) are initializations.
- The initializer can be omitted for a reference only in a parameter declaration (8.3.5), in the declaration of a function return type, in the declaration of a class member within its class declaration (9.2), and where the extern specifier is explicitly used. [Example:

—end example]

6

7

- Given types "cv1 T1" and "cv2 T2," "cv1 T1" is reference-related to "cv2 T2" if T1 is the same type as T2, or T1 is a base class of T2. "cv1 T1" is reference-compatible with "cv2 T2" if T1 is reference-related to T2 and cv1 is the same cv-qualification as, or greater cv-qualification than, cv2. For purposes of overload resolution, cases for which cv1 is greater cv-qualification than cv2 are identified as reference-compatible with added qualification (see 13.3.3.2). In all cases where the reference-related or reference-compatible relationship of two types is used to establish the validity of a reference binding, and T1 is a base class of T2, a program that necessitates such a binding is ill-formed if T1 is an inaccessible (11) or ambiguous (10.2) base class of T2.
- A reference to type "cv1 T1" is initialized by an expression of type "cv2 T2" as follows:
 - If the initializer expression is an Ivalue (but not an Ivalue for a bit-field), and
 - "cv1 T1" is reference-compatible with "cv2 T2," or
 - T2 is a class type, and the initializer expression can be implicitly converted to an Ivalue of type "*cv3* T3," where T3 is the same type as T2, or is a derived class thereof, and *cv3* is the same cv-qualification as, or lesser cv-qualification than, *cv1* 80) (this conversion is selected by enumerating the applicable conversion functions (13.3.1.6) and choosing the best one through overload resolution (13.3)), then
 - the reference is bound directly to the initializer expression Ivalue in the first case, and the reference is bound to the Ivalue result of the conversion in the second case. [*Note:* the usual Ivalue-to-rvalue (4.1), array-to-pointer (4.2), and function-to-pointer (4.3) standard conversions are not needed, and therefore are suppressed, when such direct bindings to Ivalues are done.] [*Example:*

⁸⁰⁾ This requires a conversion function (12.3.2) returning a reference type.

8

— Otherwise, the reference shall be to a non-volatile const type (i.e., cv1 shall be const). [Example:

—end example]

- If the initializer expression is an rvalue, with T2 a class type, and "cv1 T1" is reference-compatible with "cv2 T2," the reference is bound in one of the following ways (the choice is implementation-defined):
 - The reference is bound directly to the object represented by the rvalue (see 3.10) or to a sub-object within that object.
 - A temporary of type "cvl T2" [sic] is created, and a copy constructor is called to copy the entire rvalue object into the temporary. The reference is bound to the temporary or to a sub-object within the temporary. ⁸¹⁾

The appropriate copy constructor must be callable whether or not the copy is actually done. [Example:

—end example]

10

— Otherwise, a temporary of type "cvl T1" is created and initialized from the initializer expression using the rules for a non-reference copy initialization (8.5). The reference is then bound to the temporary. If T1 is reference-related to T2, cvl must be the same cv-qualification as, or greater cv-qualification than, cv2; otherwise, the program is ill-formed. [Example:

—end example]

11

[*Note:* 12.2 describes the lifetime of temporaries bound to references.]

⁸¹⁾ Clearly, if the reference initialization being processed is one for the first argument of a copy constructor call, an implementation must eventually choose the direct-binding alternative to avoid infinite recursion.

9 Classes [class]

1 A class is a type. Its name becomes a *class-name* (9.1) within its scope.

```
class-name:
identifier
template-id
```

Class-specifiers and *elaborated-type-specifiers* (7.1.5.3) are used to make *class-names*. An object of a class consists of a (possibly empty) sequence of members and base class objects.

- A *class-name* is inserted into the scope in which it is declared immediately after the *class-name* is seen. The *class-name* is also inserted into the scope of the class itself. For purposes of access checking, the inserted class name is treated as if it were a public member name. A *class-specifier* is commonly referred to as a class definition. A class is considered defined after the closing brace of its *class-specifier* has been seen even though its member functions are in general not yet defined.
- A class with an empty sequence of members and base class objects is an *empty* class. Complete objects and member subobjects of an empty class type shall have nonzero size. [Note: class objects can be assigned, passed as arguments to functions, and returned by functions (except objects of classes for which copying has been restricted; see 12.8). Other plausible operators, such as equality comparison, can be defined by the user; see 13.5.]
- A *structure* is a class defined with the *class-key* struct; its members and base classes (10) are public by default (11). A *union* is a class defined with the *class-key* union; its members are public by default and it holds only one data member at a time (9.5). [*Note:* aggregates of class type are described in 8.5.1.] A *POD-struct*⁸³⁾ is an aggregate class that has no non-static data members of type pointer to member, non-POD-struct, non-POD-union (or array of such types) or reference, and has no user-defined copy assignment operator and no user-defined destructor. Similarly, a *POD-union* is an aggregate union that has no non-static data members of type pointer to member, non-POD-struct, non-POD-union (or array of such types) or reference, and has no user-defined copy assignment operator and no user-defined destructor.

⁸²⁾ That is, a base class subobject of an empty class type may have zero size.

⁸³⁾ The acronym POD stands for "plain ol' data."

9.1 Class names [class.name]

1 A class definition introduces a new type. [Example:

```
struct X { int a; };
struct Y { int a; };
X a1;
Y a2;
int a3;
```

declares three variables of three different types. This implies that

```
a1 = a2;  // error: Y assigned to X
a1 = a3;  // error: int assigned to X
```

are type mismatches, and that

```
int f(X);
int f(Y);
```

declare an overloaded (13) function f () and not simply a single function f () twice. For the same reason,

```
struct S { int a; };
struct S { int a; }; // error, double definition
```

is ill-formed because it defines S twice.]

A class definition introduces the class name into the scope where it is defined and hides any class, object, function, or other declaration of that name in an enclosing scope (3.3). If a class name is declared in a scope where an object, function, or enumerator of the same name is also declared, then when both declarations are in scope, the class can be referred to only using an *elaborated-type-specifier* (3.4.3). [Example:

```
struct stat {
   // ...
};
stat gstat;
                        // use plain 'stat' to
                        // define variable
int stat(struct stat*); // redeclare 'stat' as function
void f()
{
   struct stat* ps;
                     // 'struct' prefix needed
                        // to name struct stat
   // ...
   stat(ps);
                       // call stat()
   // ...
}
```

—end example] A declaration consisting solely of class-key identifier; is either a redeclaration of the name in the current scope or a forward declaration of the identifier as a class name. It introduces the class name into the current scope. [Example:

—end example] [Note: Such declarations allow definition of classes that refer to each other. [Example:

Declaration of friends is described in 11.4, operator functions in 13.5.

An *elaborated-type-specifier* (7.1.5.3) can also be used in the declarations of objects and functions. It differs from a class declaration in that if a class of the elaborated name is in scope the elaborated name will refer to it. [*Example*:

—end example]

4 [*Note:* The declaration of a class name takes effect immediately after the *identifier* is seen in the class definition or *elaborated-type-specifier*. For example,

```
class A * A;
```

first specifies A to be the name of a class and then redefines it as the name of a pointer to an object of that class. This means that the elaborated form class A must be used to refer to the class. Such artistry with names can be confusing and is best avoided.

A typedef-name (7.1.3) that names a class is a *class-name*, but shall not be used in an *elaborated-type-specifier*; see also 7.1.3.

9.2 Class members [class.mem]

```
member-specification:
    member-declaration member-specification<sub>opt</sub>
    access-specifier: member-specification<sub>opt</sub>

member-declaration:
    decl-specifier-seq<sub>opt</sub> member-declarator-list<sub>opt</sub>;
    function-definition;
    qualified-id;
    using-declaration

member-declarator-list:
    member-declarator
    member-declarator
    member-declarator
    declarator:
    declarator pure-specifier<sub>opt</sub>
    declarator constant-initializer<sub>opt</sub>
    identifier<sub>opt</sub>: constant-expression
```

```
pure-specifier:
= 0

constant-initializer:
= constant-expression
```

- The *member-specification* in a class definition declares the full set of members of the class; no member can be added elsewhere. Members of a class are data members, member functions (9.3), nested types, and enumerators. Data members and member functions are static or nonstatic; see 9.4. Nested types are classes (9.1, 9.7) and enumerations (7.2) defined in the class, and arbitrary types declared as members by use of a typedef declaration (7.1.3). The enumerators of an enumeration (7.2) defined in the class are member of the class. Except when used to declare friends (11.4) or to adjust the access to a member of a base class (11.3), *member-declarations* declare members of the class, and each such *member-declaration* shall declare at least one member name of the class. A member shall not be declared twice in the *member-specification*, except that a nested class can be declared and then later defined.
- A class is considered a completely-defined object type (3.9) (or complete type) at the closing } of the class-specifier. Within the class member-specification, the class is regarded as complete within function bodies, default arguments and constructor ctor-initializers (including such things in nested classes). Otherwise it is regarded as incomplete within its own class member-specification.
- 3 [*Note:* a single name can denote several function members provided their types are sufficiently different (13).]
- A *member-declarator* can contain a *constant-initializer* only if it declares a static member (9.4) of integral or enumeration type, see 9.4.2.
- A member can be initialized using a constructor; see 12.1. [*Note:* see clause 12 for a description of constructors and other special member functions.]
- 6 A member shall not be auto, extern, or register.
- The *decl-specifier-seq* can be omitted in constructor, destructor, and conversion function declarations only. The *member-declarator-list* can be omitted only after a *class-specifier*, an *enum-specifier*, or a *decl-specifier-seq* of the form friend *elaborated-type-specifier*. A *pure-specifier* shall be used only in the declaration of a virtual function (10.3).
- Non-static (9.4) members that are class objects shall be objects of previously defined classes. In particular, a class cl shall not contain an object of class cl, but it can contain a pointer or reference to an object of class cl. When an array is used as the type of a nonstatic member all dimensions shall be specified.
- Except when used to form a pointer to member (5.3.1), when used in the body of a nonstatic member function of its class or of a class derived from its class (9.3.1), or when used in a *mem-initializer* for a constructor for its class or for a class derived from its class (12.6.2), a nonstatic data or function member of a class shall only be referred to with the class member access syntax (5.2.5).
- 10 [*Note*: the type of a nonstatic member function is an ordinary function type, and the type of a nonstatic data member is an ordinary object type. There are no special member function types or data member types.]
- 11 [Example: A simple example of a class definition is

```
struct tnode {
    char tword[20];
    int count;
    tnode *left;
    tnode *right;
};
```

which contains an array of twenty characters, an integer, and two pointers to similar structures. Once this definition has been given, the declaration

9.2 Class members DRAFT: 28 May 1996 Classes 9–5

tnode s, *sp;

declares s to be a tnode and sp to be a pointer to a tnode. With these declarations, sp->count refers to the count member of the structure to which sp points; s.left refers to the left subtree pointer of the structure s; and s.right->tword[0] refers to the initial character of the tword member of the right subtree of s.]

- Nonstatic data members of a (non-union) class declared without an intervening *access-specifier* are allocated so that later members have higher addresses within a class object. The order of allocation of nonstatic data members separated by an *access-specifier* is unspecified (11.1). Implementation alignment requirements might cause two adjacent members not to be allocated immediately after each other; so might requirements for space for managing virtual functions (10.3) and virtual base classes (10.1).
- 13 If T is the name of a class, then each of the following shall have a name different from T:
 - every static data member of class T;
 - every member of class T that is itself a type;
 - every enumerator of every member of class T that is an enumerated type; and
 - every member of every anonymous union that is a member of class T.
- Two POD-struct (9) types are layout-compatible if they have the same number of members, and corresponding members (in order) have layout-compatible types (3.9).
- Two POD-union (9) types are layout-compatible if they have the same number of members, and corresponding members (in any order) have layout-compatible types (3.9).

Box 11

Shouldn't this be the same *set* of types?

- If a POD-union contains two or more POD-structs that share a common initial sequence, and if the POD-union object currently contains one of these POD-structs, it is permitted to inspect the common initial part of any of them. Two POD-structs share a common initial sequence if corresponding members have layout-compatible types (and, for bit-fields, the same widths) for a sequence of one or more initial members.
- A pointer to a POD-struct object, suitably converted, points to its initial member (or if that member is a bit-field, then to the unit in which it resides) and vice versa. [*Note*: There might therefore be unnamed padding within a POD-struct object, but not at its beginning, as necessary to achieve appropriate alignment.]

9.3 Member functions [class.mfct]

- Functions declared in the definition of a class, excluding those declared with a friend specifier (11.4), are called member functions of that class. A member function may be declared static in which case it is a *static* member function of its class (9.4); otherwise it is a *nonstatic* member function of its class (9.3.1, 9.3.2).
- A member function may be defined (8.4) in its class definition, in which case it is an *inline* member function (7.1.2), or it may be defined outside of its class definition if it has already been declared but not defined in its class definition. A member function definition that appears outside of the class definition shall appear in a namespace scope enclosing the class definition. Except for member function definitions that appear outside of a class definition, and except for explicit specializations of template member functions (14.7) appearing outside of the class definition, a member function shall not be redeclared.
- An inline member function (whether static or nonstatic) may also be defined outside of its class definition provided either its declaration in the class definition or its definition outside of the class definition declares the function as inline. [Note: member functions of a class in namespace scope have external linkage. Member functions of a local class (9.8) have no linkage. See 3.5.]

- There shall be at most one definition of a non-inline member function in a program; no diagnostic is required. There may be more than one inline member function definition in a program. See 3.2 and 7.1.2.
- If the definition of a member function is lexically outside its class definition, the member function name shall be qualified by its class name using the : operator. [Note: a name used in a member function definition (that is, in the parameter-declaration-clause including the default arguments (8.3.6), or in the member function body, or, for a constructor function (12.1), in a mem-initializer expression (12.6.2)) is looked up as described in 3.4.] [Example:

The member function f of class X is defined in global scope; the notation X::f specifies that the function f is a member of class X and in the scope of class X. In the function definition, the parameter type T refers to the typedef member T declared in class X and the default argument count refers to the static data member count declared in class X.

- A static local variable in a member function always refers to the same object, whether or not the member function is inline.
- 7 Member functions may be mentioned in friend declarations after their class has been defined.
- 8 Member functions of a local class shall be defined inline in their class definition, if they are defined at all.
- 9 [*Note:* a member function can be declared (but not defined) using a typedef for a function type. The resulting member function has exactly the same type as it would have if the function declarator were provided explicitly, see 8.3.5. For example,

Also see 14.3.]

9.3.1 Nonstatic member functions

[class.mfct.nonstatic]

- A *nonstatic* member function may be called for an object of its class type, or for an object of a class derived (10) from its class type, using the class member access syntax (5.2.5, 13.3.1.1). A nonstatic member function may also be called directly using the function call syntax (5.2.2, 13.3.1.1)
 - from within the body of a member function of its class or of a class derived from its class, or
 - from a *mem-initializer* (12.6.2) for a constructor for its class or for a class derived from its class.

If a nonstatic member function of a class X is called for an object that is not of type X, or of a type derived from X, the behavior is undefined.

When an *id-expression* (5.1) that is not part of a class member access syntax (5.2.5) and not used to form a pointer to member (5.3.1) is used in the body of a nonstatic member function of class X or used in the *mem-initializer* for a constructor of class X, if name lookup (3.4.1) resolves the name in the *id-expression* to a nonstatic nontype member of class X or of a base class of X, the *id-expression* is transformed into a class

member access expression (5.2.5) using (*this) (9.3.2) as the *postfix-expression* to the left of the . operator. The member name then refers to the member of the object for which the function is called. Similarly during name lookup, when an *unqualified-id* (5.1) used in the definition of a member function for class X resolves to a static member, an enumerator or a nested type of class X or of a base class of X, the *unqualified-id* is transformed into a *qualified-id* (5.1) in which the *nested-name-specifier* names the class of the member function. [*Example:*

```
struct tnode {
        char tword[20];
        int count;
        tnode *left;
        tnode *right;
        void set(char*, tnode* 1, tnode* r);
};
void tnode::set(char* w, tnode* l, tnode* r)
        count = strlen(w)+1;
        if (sizeof(tword)<=count)</pre>
                perror("tnode string too long");
        strcpy(tword,w);
        left = 1;
        right = r;
}
void f(tnode n1, tnode n2)
{
        n1.set("abc",&n2,0);
        n2.set("def",0,0);
}
```

In the body of the member function tnode::set, the member names tword, count, left, and right refer to members of the object for which the function is called. Thus, in the call n1.set("abc",&n2,0), tword refers to n1.tword, and in the call n2.set("def",0,0), it refers to n2.tword. The functions strlen, error, and strcpy are not members of the class tnode and should be declared elsewhere. [84]

A nonstatic member function may be declared const, volatile, or const volatile. These *cv-qualifiers* affect the type of the this pointer (9.3.2). They also affect the function type (8.3.5) of the member function; a member function declared const is a *const* member function, a member function declared volatile is a *volatile* member function and a member function declared const volatile is a *const volatile* member function. [Example:

```
struct X {
            void g() const;
            void h() const volatile;
};
```

X::g is a const member function and X::h is a const volatile member function.]

4 A nonstatic member function may be declared *virtual* (10.3) or *pure virtual* (10.4).

9.3.2 The this pointer

[class.this]

In the body of a nonstatic (9.3) member function, the keyword this is a non-lvalue expression whose value is the address of the object for which the function is called. The type of this in a member function of a class X is X*. If the member function is declared const, the type of this is const X*, if the member function is declared volatile, the type of this is volatile X*, and if the member function is

⁸⁴⁾ See, for example, <cstring> (21.3).

declared const volatile, the type of this is const volatile X*.

In a const member function, the object for which the function is called is accessed through a const access path; therefore, a const member function shall not modify the object and its non-static data members. [Example:

```
struct s {
    int a;
    int f() const;
    int g() { return a++; }
    int h() const { return a++; } // error
};
int s::f() const { return a; }
```

The a++ in the body of s::h is ill-formed because it tries to modify (a part of) the object for which s::h() is called. This is not allowed in a const member function because this is a pointer to const; that is, *this has const type.]

- 3 Similarly, volatile semantics (7.1.5.1) apply in volatile member functions when accessing the object and its non-static data members.
- A *cv-qualified* member function can be called on an object-expression (5.2.5) only if the object-expression is as cv-qualified or less-cv-qualified than the member function. [*Example:*

The call y.g() is ill-formed because y is const and s::g() is a non-const member function, that is, s::g() is less-qualified than the object-expression y.]

Constructors (12.1) and destructors (12.4) shall not be declared const, volatile or const volatile. [*Note:* However, these functions can be invoked to create and destroy objects with cv-qualified types, see (12.1) and (12.4).]

9.4 Static members [class.static]

- A data or function member of a class may be declared static in a class definition, in which case it is a *static member* of the class.
- A static member s of class X may be referred to using the *qualified-id* expression X::s; it is not necessary to use the class member access syntax (5.2.5) to refer to a static member. A static member may be referred to using the class member access syntax, in which case the *object-expression* is always evaluated. [Example:

—end example] A static member may be referred to directly in the scope of its class or in the scope of a class derived (10) from its class; in this case, the static member is referred to as if a qualified-id

expression was used, with the nested-name-specifier of the qualified-id naming the class scope from which the static member is referenced. [Example:

```
int g();
struct X {
        static int g();
};
struct Y : X {
        static int i;
};
int Y::i = g(); // equivalent to <math>Y::g();
```

—end example]

- 3 If an unqualified-id (5.1) is used in the definition of a static member following the member's declarator-id, and name lookup (3.4.1) finds that the unqualified-id refers to a static member, enumerator, or nested type of the member's class (or of a base class of the member's class), the unqualified-id is transformed into a *qualified-id* expression in which the *nested-name-specifier* names the class scope from which the member is referenced. The definition of a static member shall not use directly the names of the nonstatic members of its class or of a base class of its class (including as operands of the sizeof operator). The definition of a static member may only refer to these members to form pointer to members (5.3.1) or with the class member access syntax (5.2.5).
- Static members obey the usual class member access rules (11). 4

9.4.1 Static member functions

[class.static.mfct]

- 1 [Note: the rules described in 9.3 apply to static member functions.]
- 2 [Note: a static member function does not have a this pointer (9.3.2).] A static member function shall not be virtual. There shall not be a static and a nonstatic member function with the same name and the same parameter types (13.1). A static member function shall not be declared const, volatile, or const volatile.

9.4.2 Static data members

[class.static.data]

- 1 A static data member is not part of the subobjects of a class. There is only one copy of a static data member shared by all the objects of the class.
- 2 The declaration of a static data member in its class definition is not a definition and may be of an incomplete type other than cv-qualified void. A definition shall be provided for the static data member in a namespace scope enclosing the member's class definition. In the definition at namespace scope, the name of the static data member shall be qualified by its class name using the :: operator. The initializer expression in the definition of a static data member is in the scope of its class (3.3.6). [Example:

```
class process {
        static process* run_chain;
        static process* running;
};
process* process::running = get_main();
process* process::run_chain = running;
```

The static data member run_chain of class process is defined in global scope; the notation process::run_chain specifies that the member run_chain is a member of class process and in the scope of class process. In the static data member definition, the initializer expression refers to the static data member running of class process.]

3 [Note: once the static data member has been defined, it exists even if no objects of its class have been created. [Example: in the example above, run_chain and running exist even if no objects of class process are created by the program.]]

- If a static data member is of const integral or const enumeration type, its declaration in the class definition can specify a *constant-initializer* which shall be an integral constant expression (5.19). In that case, the member can appear in integral constant expressions within its scope. The member shall still be defined in a namespace scope and the definition of the member in namespace scope shall not contain an *initializer*.
- There shall be exactly one definition of a static data member in a program; no diagnostic is required; see 3.2. Unnamed classes and classes contained directly or indirectly within unnamed classes shall not contain static data members. [*Note:* this is because there is no mechanism to provide the definitions for such static data members.]
- 6 Static data members of a class in namespace scope have external linkage (3.5). A local class shall not have static data members.
- 7 Static data members are initialized and destroyed exactly like non-local objects (3.6.2, 3.6.3).
- 8 A static data member shall not be mutable (7.1.1).

9.5 Unions [class.union]

- In a union, at most one of the data members can be active at any time, that is, the value of at most one of the data members can be stored in a union at any time. The size of a union is sufficient to contain the largest of its data members. Each data member is allocated as if it were the sole member of a struct. A union can have member functions (including constructors and destructors), but not virtual (10.3) functions. A union shall not have base classes. A union shall not be used as a base class. An object of a class with a non-trivial default constructor (12.1), a non-trivial copy constructor (12.8), a non-trivial destructor (12.4), or a non-trivial copy assignment operator (13.5.3, 12.8) cannot be a member of a union, nor can an array of such objects. If a union contains a static data member, or a member of reference type, the program is ill-formed.
- 2 A union of the form

```
union { member-specification } ;
```

is called an anonymous union; it defines an unnamed object of unnamed type. The *member-specification* of an anonymous union shall only define non-static data members. The names of the members of an anonymous union shall be distinct from the names of any other entity in the scope in which the anonymous union is declared. For the purpose of name look up, after the anonymous union definition, the members of the anonymous union are considered to have been defined in the scope in which the anonymous union is declared. [*Example:*

```
void f()
{
    union { int a; char* p; };
    a = 1;
    // ...
    p = "Jennifer";
    // ...
}
```

Here a and p are used like ordinary (nonmember) variables, but since they are union members they have the same address.]

- Anonymous unions declared at namespace scope shall be declared static. Anonymous unions declared at block scope shall be declared with any storage class allowed for a block-scope variable, or with no storage class. A storage class is not allowed in a declaration of an anonymous union in a class scope. An anonymous union shall not have private or protected members (11). An anonymous union shall not have function members.
- 4 A union for which objects or pointers are declared is not an anonymous union. [Example:

The assignment to plain aa is ill formed since the member name is not visible outside the union, and even if it were visible, it is not associated with any particular object.] [Note: Initialization of unions with no user-declared constructors is described in (8.5.1).]

9.6 Bit-fields [class.bit]

1 A *member-declarator* of the form

```
identifier_{opt}: constant-expression
```

specifies a bit-field; its length is set off from the bit-field name by a colon. The bit-field attribute is not part of the type of the class member. The *constant-expression* shall be an integral constant-expression with a value greater than or equal to zero. Allocation of bit-fields within a class object is implementation-defined. Alignment of bit-fields is implementation-defined. Bit-fields are packed into some addressable allocation unit. [*Note:* bit-fields straddle allocation units on some machines and not on others. Bit-fields are assigned right-to-left on some machines, left-to-right on others.]

- A declaration for a bit-field that omits the *identifier* declares an *unnamed* bit-field. Unnamed bit-fields are not members and cannot be initialized. [*Note:* an unnamed bit-field is useful for padding to conform to externally-imposed layouts.] As a special case, an unnamed bit-field with a width of zero specifies alignment of the next bit-field at an allocation unit boundary. Only when declaring an unnamed bit-field may the *constant-expression* be a value equal to zero.
- A bit-field shall not be a static member. A bit-field shall have integral or enumeration type (3.9.1). It is implementation-defined whether a plain (neither explicitly signed nor unsigned) char, wchar_t, short, int or long bit-field is signed or unsigned. A bool value can successfully be stored in a bit-field of any nonzero size. The address-of operator & shall not be applied to a bit-field, so there are no pointers to bit-fields. A non-const reference shall not be bound to a bit-field (8.5.3). [Note: if the initializer for a reference of type const T& is an Ivalue that refers to a bit-field, the reference is bound to a temporary initialized to hold the value of the bit-field; the reference is not bound to the bit-field directly. See 8.5.3.]
- If the value true or false is stored into a bit-field of type bool of any size (including a one bit bit-field), the original bool value and the value of the bit-field shall compare equal. If the value of an enumerator is stored into a bit-field of the same enumeration type and the number of bits in the bit-field is large enough to hold all the values of that enumeration type, the original enumerator value and the value of the bit-field shall compare equal. [Example:

```
enum BOOL { f=0, t=1 };
struct A {
         BOOL b:1;
};
A a;
void f() {
         a.b = t;
         if (a.b == t) // shall yield true
         { /* ... */ }
}
```

—end example]

9.7 Nested class declarations

[class.nest]

A class can be defined within another class. A class defined within another is called a *nested* class. The name of a nested class is local to its enclosing class. The nested class is in the scope of its enclosing class. Except by using explicit pointers, references, and object names, declarations in a nested class can use only type names, static members, and enumerators from the enclosing class. [*Example*:

```
int x;
       int y;
       class enclose {
       public:
           int x;
           static int s;
           class inner {
               void f(int i)
                   int a = sizeof(x); // error: refers to enclose::x
                   x = i; // error: assign to enclose::x
                   s = i; // ok: assign to enclose::s
                   ::x = i; // ok: assign to global x
                   y = i;
                               // ok: assign to global y
               void g(enclose* p, int i)
                   p->x = i; // ok: assign to enclose::x
           };
       inner* p = 0;  // error 'inner' not in scope
—end example]
```

2 Member functions and static data members of a nested class can be defined in a namespace scope enclosing * the definition of their class. [Example:

```
class enclose {
public:
    class inner {
        static int x;
        void f(int i);
    };
};
int enclose::inner::x = 1;
void enclose::inner::f(int i) { /* ... */ }
```

—end example]

If class X is defined in a namespace scope, a nested class Y may be declared in class X and later defined in the definition of class X or be later defined in a namespace scope enclosing the definition of class X. [Example:

4 Like a member function, a friend function (11.4) defined within a nested class is in the lexical scope of that class; it obeys the same rules for name binding as a static member function of that class (9.4) and has no special access rights to members of an enclosing class.

9.8 Local class declarations

[class.local]

A class can be defined within a function definition; such a class is called a *local* class. The name of a local class is local to its enclosing scope. The local class is in the scope of the enclosing scope. Declarations in a local class can use only type names, static variables, extern variables and functions, and enumerators from the enclosing scope. [Example:

```
int x;
void f()
    static int s ;
    int x;
    extern int g();
    struct local {
                                 // error: 'x' is auto
        int g() { return x; }
        int h() { return s; }
                                 // ok
        int k() { return ::x; }
                                 // ok
        int 1() { return g(); } // ok
    // ...
}
local* p = 0;
                // error: 'local' not in scope
```

—end example]

- An enclosing function has no special access to members of the local class; it obeys the usual access rules (11). Member functions of a local class shall be defined within their class definition, if they are defined at all.
- If class X is a local class a nested class Y may be declared in class X and later defined in the definition of class X or be later defined in the same scope as the definition of class X. A class nested within a local class is a local class.
- 4 A local class shall not have static data members.

9.9 Nested type names

[class.nested.type]

Type names obey exactly the same scope rules as other names. In particular, type names defined within a class definition cannot be used outside their class without qualification. [*Example:*

—end example]

1 A list of base classes can be specified in a class definition using the notation:

```
base-specifier-list:

base-specifier

base-specifier

base-specifier

base-specifier:

::_opt nested-name-specifier_opt class-name

virtual access-specifier virtual_opt ::_opt nested-name-specifier_opt class-name

access-specifier virtual_opt ::_opt nested-name-specifier_opt class-name

access-specifier:

private

protected

public
```

The *class-name* in a *base-specifier* shall not be an incompletely defined class (9); this class is called a *direct base class* for the class being declared. During the look up for a base class name, object, function, and enumerator names are ignored (3.3.7). If the name found is not a *class-name*, the program is ill-formed. A class B is a base class of a class D if it is a direct base class of D or a direct base class of one of D's base classes. A class is an *indirect* base class of another if it is a base class but not a direct base class. A class is said to be (directly or indirectly) *derived* from its (direct or indirect) base classes. [*Note:* for the meaning of *access-specifier* see 11.] Unless redefined in the derived class, members of a base class are also considered to be members of the derived class. The base class members are said to be *inherited* by the derived class. Inherited members can be referred to in expressions in the same manner as other members of the derived class, unless their names are hidden or ambiguous (10.2). [*Note:* the scope resolution operator :: (5.1) can be used to refer to a direct or indirect base member explicitly. This allows access to a name that has been redefined in the derived class. A derived class can itself serve as a base class subject to access control; see 11.2. A pointer to a derived class can be implicitly converted to a pointer to an accessible unambiguous base class (4.10). An Ivalue of a derived class type can be bound to a reference to an accessible unambiguous base class (8.5.3).]

The *base-specifier-list* specifies the type of the *base class subobjects* contained in an object of the derived class type. [*Example*:

```
class Base {
public:
    int a, b, c;
};

class Derived : public Base {
public:
    int b;
};
```

10-2 Derived classes DRAFT: 28 May 1996 10 Derived classes

```
class Derived2 : public Derived {
public:
    int c;
};
```

Here, an object of class Derived2 will have a sub-object of class Derived which in turn will have a sub-object of class Base.]

The order in which the base class subobjects are allocated in the most derived object (1.7) is unspecified. [Note: a derived class and its base class sub-objects can be represented by a directed acyclic graph (DAG) where an arrow means "directly derived from." A DAG of sub-objects is often referred to as a "sub-object lattice."



The arrows need not have a physical representation in memory.]

- 4 [Note: initialization of objects representing base classes can be specified in constructors; see 12.6.2.]
- [Note: A base class subobject might have a layout (3.7) different from the layout of a most derived object of the same type. A base class subobject might have a polymorphic behavior (12.7) different from the polymorphic behavior of a most derived object of the same type. A base class subobject may be of zero size (9); however, two subobjects that have the same class type and that belong to the same most derived object must not be allocated at the same address (5.10).

10.1 Multiple base classes

[class.mi]

A class can be derived from any number of base classes. [*Note:* the use of more than one direct base class is often called multiple inheritance.] [*Example:*

```
class A { /* ... */ };
class B { /* ... */ };
class C { /* ... */ };
class D : public A, public B, public C { /* ... */ };
```

—end example

- 2 [*Note*: the order of derivation is not significant except as specified by the semantics of initialization by constructor (12.6.2), cleanup (12.4), and storage layout (9.2, 11.1).]
- A class shall not be specified as a direct base class of a derived class more than once. [*Note:* a class can be an indirect base class more than once and can be a direct and an indirect base class.] [*Example:*

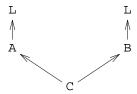
```
class B { /* ... */ };
class D : public B, public B { /* ... */ };  // ill-formed

class L { public: int next;  /* ... */ };
class A : public L { /* ... */ };
class B : public L { /* ... */ };
class C : public A, public B { void f(); /* ... */ };  // well-formed
class D : public A, public L { void f(); /* ... */ };  // well-formed
```

—end example]

A base class specifier that does not contain the keyword virtual, specifies a *nonvirtual* base class. A base class specifier that contains the keyword virtual, specifies a *virtual* base class. For each distinct occurrence of a nonvirtual base class in the class lattice of the most derived class, the most derived object (1.7) shall contain a corresponding distinct base class subobject of that type. For each distinct base class

that is specified virtual, the most derived object shall contain a single base class subobject of that type. [Example: for an object of class type C, each distinct occurrence of a (non-virtual) base class L in the class lattice of C corresponds one-to-one with a distinct L subobject within the object of type C. Given the class C defined above, an object of class C will have two sub-objects of class L as shown below.



In such lattices, explicit qualification can be used to specify which subobject is meant. The body of function C::f could refer to the member next of each L subobject:

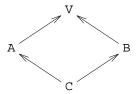
```
void C::f() { A::next = B::next; } // well-formed
```

Without the A:: or B:: qualifiers, the definition of C:: f above would be ill-formed because of ambiguity (10.2).

5 For another example,

```
class V { /* ... */ };
class A : virtual public V { /* ... */ };
class B : virtual public V { /* ... */ };
class C : public A, public B { /* ... */ };
```

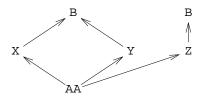
for an object c of class type C, a single subobject of type V is shared by every base subobject of c that is declared to have a virtual base class of type V. Given the class C defined above, an object of class C will have one subobject of class V, as shown below.



6 A class can have both virtual and nonvirtual base classes of a given type.

```
class B { /* ... */ };
class X : virtual public B { /* ... */ };
class Y : virtual public B { /* ... */ };
class Z : public B { /* ... */ };
class AA : public X, public Y, public Z { /* ... */ };
```

For an object of class AA, all virtual occurrences of base class B in the class lattice of AA correspond to a single B subobject within the object of type AA, and every other occurrence of a (non-virtual) base class B in the class lattice of AA corresponds one-to-one with a distinct B subobject within the object of type AA. Given the class AA defined above, class AA has two sub-objects of class B: Z's B and the virtual B shared by X and Y, as shown below.



—end example]

10.2 Member name lookup

[class.member.lookup]

- Member name lookup determines the meaning of a name (*id-expression*) in a class scope (3.3.6). Name lookup can result in an *ambiguity*, in which case the program is ill-formed. For an *id-expression*, name lookup begins in the class scope of this; for a *qualified-id*, name lookup begins in the scope of the *nested-name-specifier*. Name lookup takes place before access control (3.4, 11).
- The following steps define the result of name lookup in a class scope. First, every declaration for the name in the class and in each of its base class sub-objects is considered. A member name f in one sub-object B hides a member name f in a sub-object A if A is a base class sub-object of B. Any declarations that are so hidden are eliminated from consideration. If the resulting set of declarations are not all from sub-objects of the same type, or the set has a nonstatic member and includes members from distinct sub-objects, there is an ambiguity and the program is ill-formed. Otherwise that set is the result of the lookup.
- 3 [Example:

```
class A {
public:
    int a;
    int (*b)();
    int f();
    int f(int);
    int g();
};
class B {
    int a;
    int b();
public:
    int f();
    int g;
    int h();
    int h(int);
};
class C : public A, public B {};
void g(C* pc)
   pc->a = 1; // error: ambiguous: A::a or B::a
   pc->b();
                // error: ambiguous: A::b or B::b
   pc->f();
                // error: ambiguous: A::f or B::f
               // error: ambiguous: A::f or B::f
    pc->f(1);
                // error: ambiguous: A::q or B::q
    pc->q();
    pc->g = 1;
               // error: ambiguous: A::q or B::q
    pc->h();
                // ok
    pc->h(1);
                // ok
}
```

—end example]

If the name of an overloaded function is unambiguously found, overloading resolution (13.3) also takes place before access control. Ambiguities can often be resolved by qualifying a name with its class name. [Example:

```
class A {
public:
    int f();
};
```

```
class B {
public:
    int f();
};

class C : public A, public B {
    int f() { return A::f() + B::f(); }
};
```

—end example]

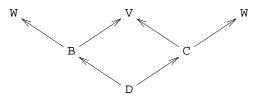
A static member, a nested type or an enumerator defined in a base class T can unambiguously be found even if an object has more than one base class subobject of type T. Two base class subobjects share the nonstatic member subobjects of their common virtual base classes. [Example:

```
class V { public: int v; };
class A {
public:
    int a;
    static int
    enum { e };
};
class B : public A, public virtual V {};
class C : public A, public virtual V {};
class D : public B, public C { };
void f(D* pd)
                   // ok: only one `v' (virtual)
   pd->v++;
                    // ok: only one `s' (static)
   pd->s++;
   int i = pd->e;  // ok: only one 'e' (enumerator)
                    // error, ambiguous: two 'a's in 'D'
   pd->a++;
```

—end example]

When virtual base classes are used, a hidden declaration can be reached along a path through the sub-object lattice that does not pass through the hiding declaration. This is not an ambiguity. The identical use with nonvirtual base classes is an ambiguity; in that case there is no unique instance of the name that hides all the others. [Example:

```
class V { public: int f(); int x; };
class W { public: int g(); int y; };
class B : public virtual V, public W
{
public:
   int f(); int x;
   int g(); int y;
};
class C : public virtual V, public W { };
class D : public B, public C { void glorp(); };
```



The names defined in V and the left hand instance of W are hidden by those in B, but the names defined in

the right hand instance of W are not hidden at all.

—end example]

An explicit or implicit conversion from a pointer to or an Ivalue of a derived class to a pointer or reference to one of its base classes shall unambiguously refer to a unique object representing the base class. [Example:

```
class V { };
class A { };
class B : public A, public virtual V { };
class C : public A, public virtual V { };
class D : public B, public C { };

void g()
{
    D d;
    B* pb = &d;
    A* pa = &d; // error, ambiguous: C's A or B's A ?
    V* pv = &d; // fine: only one V sub-object
}
```

—end example]

10.3 Virtual functions [class.virtual]

1 Virtual functions support dynamic binding and object-oriented programming. A class that declares or inherits a virtual function is called a *polymorphic class*.

- If a virtual member function vf is declared in a class Base and in a class Derived, derived directly or indirectly from Base, a member function vf with the same name and same parameter list as Base::vf is declared, then Derived::vf is also virtual (whether or not it is so declared) and it overrides⁸⁵⁾
 Base::vf. For convenience we say that any virtual function overrides itself. Then in any well-formed class, for each virtual function declared in that class or any of its direct or indirect base classes there is a unique final overrider that overrides that function and every other overrider of that function. The rules for member lookup (10.2) are used to determine the final overrider for a virtual function in the scope of a derived class.
- 3 [Note: a virtual member function does not have to be visible to be overridden, for example,

the function f(int) in class D hides the virtual function f() in its base class B; D::f(int) is not a

⁸⁵⁾ A function with the same name but a different parameter list (13) as a virtual function is not necessarily virtual and does not override. The use of the virtual specifier in the declaration of an overriding function is legal but redundant (has empty semantics). Access control (11) is not considered in determining overriding.

virtual function. However, f() declared in class D2 has the same name and the same parameter list as B::f(), and therefore is a virtual function that overrides the function B::f() even though B::f() is not visible in class D2.

- 4 Even though destructors are not inherited, a destructor in a derived class overrides a base class destructor declared virtual; see 12.4 and 12.5.
- A program is ill-formed if the return type of any overriding function differs from the return type of the overridden function unless the return type of the latter is pointer or reference (possibly cv-qualified) to a class B, and the return type of the former is pointer or reference (respectively) to a class D such that B is an unambiguous direct or indirect base class of D, accessible in the class of the overriding function, and the cv-qualification in the return type of the overriding function is less than or equal to the cv-qualification in the return type of the overridden function. In that case when the overriding function is called as the final overrider of the overridden function, its result is converted to the type returned by the (statically chosen) overridden function (5.2.2). The return type of the overriding virtual function shall not be a pointer or reference to an incomplete class type if it differs from the return type of the overridden function. [Example:

```
class B {};
       class D : private B { friend class Derived; };
       struct Base {
          virtual void vf1();
          virtual void vf2();
          virtual void vf3();
          virtual B* vf4();
          virtual B* vf5();
          void f();
       };
       struct No_good : public Base {
          D* vf4(); // error: B (base class of D) inaccessible
       };
       class A;
       struct Derived : public Base {
          // not virtual, hides Base::vf2()
          void vf2(int);
          char vf3();
                          // error: invalid difference in return type only
                          // okay: returns pointer to derived class
          D* vf4();
                          // error: returns pointer to incomplete class
          A* vf5();
          void f();
       };
       void g()
          Derived d;
          Base* bp = \&d;
                            // standard conversion:
                            // Derived* to Base*
          bp->vf1();
                            // calls Derived::vf1()
                            // calls Base::vf2()
          bp->vf2();
          bp->f();
                            // calls Base::f() (not virtual)
          B^* p = bp->vf4(); // calls Derived::pf() and converts the
                            // result to B*
          Derived* dp = &d;
          D^* = dp - vf4(); // calls Derived::pf() and does not
                            // convert the result to B*
          dp->vf2();
                           // ill-formed: argument mismatch
       }
—end example]
```

- [Note: the interpretation of the call of a virtual function depends on the type of the object for which it is 6 called (the dynamic type), whereas the interpretation of a call of a nonvirtual member function depends only on the type of the pointer or reference denoting that object (the static type) (5.2.2).
- 7 [Note: the virtual specifier implies membership, so a virtual function cannot be a nonmember (7.1.2) function. Nor can a virtual function be a static member, since a virtual function call relies on a specific object for determining which function to invoke. A virtual function declared in one class can be declared a friend in another class.
- 8 A virtual function declared in a class shall be defined, or declared pure (10.4) in that class, or both; but no diagnostic is required (3.2).
- 9 [Example: here are some uses of virtual functions with multiple base classes:

```
struct A {
   virtual void f();
};
struct B1 : A {
                 // note non-virtual derivation
   void f();
};
struct B2 : A {
   void f();
};
struct D : B1, B2 { // D has two separate A sub-objects
void foo()
      d;
    // A* ap = &d; // would be ill-formed: ambiguous
   B1* b1p = &d;
   A* ap = blp;
   D* dp = &d;
   ap->f(); // calls D::B1::f
   dp->f(); // ill-formed: ambiguous
}
```

In class D above there are two occurrences of class A and hence two occurrences of the virtual member function A::f. The final overrider of B1::A::f is B1::f and the final overrider of B2::A::f is B2::f.

10 The following example shows a function that does not have a unique final overrider:

```
struct A {
   virtual void f();
struct VB1 : virtual A { // note virtual derivation
   void f();
struct VB2 : virtual A {
   void f();
};
struct Error : VB1, VB2 { // ill-formed
};
```

```
struct Okay : VB1, VB2 {
    void f();
};
```

Both VB1::f and VB2::f override A::f but there is no overrider of both of them in class Error. This example is therefore ill-formed. Class Okay is well formed, however, because Okay::f is a final overrider.

11 The following example uses the well-formed classes from above.

```
struct VBla : virtual A { // does not declare f
};

struct Da : VBla, VB2 {
};

void foe()
{
    VBla* vblap = new Da;
    vblap->f(); // calls VB2:f
}
```

—end example]

12 Explicit qualification with the scope operator (5.1) suppresses the virtual call mechanism. [Example:

```
class B { public: virtual void f(); };
class D : public B { public: void f(); };
void D::f() { /* ... */ B::f(); }
```

Here, the function call in D::f really does call B::f and not D::f.

10.4 Abstract classes [class.abstract]

1 The abstract class mechanism supports the notion of a general concept, such as a shape, of which only more concrete variants, such as circle and square, can actually be used. An abstract class can also be used to define an interface for which derived classes provide a variety of implementations.

An *abstract class* is a class that can be used only as a base class of some other class; no objects of an abstract class can be created except as sub-objects of a class derived from it. A class is abstract if it has at least one *pure virtual function*. [Note: such a function might be inherited: see below.] A virtual function is specified *pure* by using a *pure-specifier* (9.2) in the function declaration in the class declaration. A pure virtual function need be defined only if explicitly called with the *qualified-id* syntax (5.1). [Example:

—end example] [Note: a function declaration cannot provide both a pure-specifier and a definition. For example,

```
struct C {
            void f() { }=0; // ill-formed
};
```

—end note]

An abstract class shall not be used as a parameter type, as a function return type, or as the type of an explicit conversion. Pointers and references to an abstract class can be declared. [Example:

—end example]

A class is abstract if it contains or inherits at least one pure virtual function for which the final overrider is pure virtual. [Example:

```
class ab_circle : public shape {
   int radius;
public:
   void rotate(int) {}
   // ab_circle::draw() is a pure virtual
};
```

Since shape::draw() is a pure virtual function ab_circle::draw() is a pure virtual by default. The alternative declaration,

```
class circle : public shape {
    int radius;
public:
    void rotate(int) {}
    void draw(); // a definition is required somewhere
};
```

would make class circle nonabstract and a definition of circle::draw() must be provided.

- [*Note:* an abstract class can be derived from a class that is not abstract, and a pure virtual function may override a virtual function which is not pure.]
- Member functions can be called from a constructor (or destructor) of an abstract class; the effect of making a virtual call (10.3) to a pure virtual function directly or indirectly for the object being created (or destroyed) from such a constructor (or destructor) is undefined.

- 1 A member of a class can be
 - private; that is, its name can be used only by member functions, static data members, and friends of the class in which it is declared.
 - protected; that is, its name can be used only by member functions, static data members, and friends of the class in which it is declared and by member functions, static data members, and friends of classes derived from this class (see 11.5).
 - public; that is, its name can be used anywhere without access restriction.
- Members of a class defined with the keyword class are private by default. Members of a class defined with the keywords struct or union are public by default. [Example:

```
class X {
    int a; // X::a is private by default
};

struct S {
    int a; // S::a is public by default
};
```

—end example]

Access control is applied uniformly to all names. In the case of overloaded function names, access control is applied to the function selected by overload resolution. [Note: because access control applies to names, if access control is applied to a typedef name, only the accessibility of the typedef name itself is considered. The accessibility of the entity referred to by the typedef is not considered. For example,

```
class A
{
          class B { };
public:
          typedef B BB;
};

void f()
{
          A::BB x; // ok, typedef name A::BB is public
          A::B y; // access error, A::B is private
}

—end note]
```

It should be noted that it is *access* to members and base classes that is controlled, not their *visibility*. Names of members are still visible, and implicit conversions to base classes are still considered, when those members and base classes are inaccessible. The interpretation of a given construct is established without regard to access control. If the interpretation established makes use of inaccessible member names or base classes, the construct is ill-formed.

١

All access controls in this clause affect the ability to access a class member name from a particular scope. In particular, access controls apply as usual to member names accessed as part of a function return type, even though it is not possible to determine the access privileges of that use without first parsing the rest of the function. [Example:

Here, all the uses of A::I are well-formed because A::f and A::x are members of class A and g is a friend of class A. This implies, for example, that access checking on the first use of A::I must be deferred until it is determined that this use of A::I is as the return type of a member of class A. —end example]

In the definition of a member of a nested class that appears outside of its class definition, the name of the member may be qualified by the names of enclosing classes of the member's class even if these names are private members of their enclosing classes. [Example:

```
class D {
    class E {
        static int m;
    };
};
int D::E::m = 1; // Okay, no access error on private `E'

—end example]
```

The names in a default argument expression (8.3.6) are bound at the point of declaration, and access is checked at that point rather than at any points of use of the default argument expression.

11.1 Access specifiers

7

[class.access.spec]

1 Member declarations can be labeled by an *access-specifier* (10):

```
access-specifier: member-specification<sub>ont</sub>
```

An *access-specifier* specifies the access rules for members following it until the end of the class or until another *access-specifier* is encountered. [Example:

```
class X {
    int a; // X::a is private by default: 'class' used
public:
    int b; // X::b is public
    int c; // X::c is public
};
```

—end example] Any number of access specifiers is allowed and no particular order is required. [Example:

```
struct S {
    int a; // S::a is public by default: 'struct' used
protected:
    int b; // S::b is protected
private:
    int c; // S::c is private
public:
    int d; // S::d is public
};
```

```
—end example]
```

1

- 2 The order of allocation of data members with separate access-specifier labels is unspecified (9.2).
- When a member is redeclared within its class definition, the access specified at its redeclaration shall be the same as at its initial declaration. [Example:

```
struct S {
      class A;
private:
      class A { };  // error: cannot change access
};
—end example]
```

11.2 Accessibility of base classes and base class members

[class.access.base]

١

- If a class is declared to be a base class (10) for another class using the public access specifier, the public members of the base class are accessible as public members of the derived class and protected members of the base class are accessible as protected members of the derived class. If a class is declared to be a base class for another class using the protected access specifier, the public and protected members of the base class are accessible as protected members of the derived class. If a class is declared to be a base class for another class using the private access specifier, the public and protected members of the base class are accessible as private members of the derived class.
- In the absence of an *access-specifier* for a base class, public is assumed when the derived class is declared struct and private is assumed when the class is declared class. [Example:

Here B is a public base of D2, D4, and D6, a private base of D1, D3, and D5, and a protected base of D7 and D8. —end example]

[Note: A member of a private base class might be inaccessible as an inherited member name, but accessible directly. Because of the rules on pointer conversions (4.10) and explicit casts (5.4), a conversion from a pointer to a derived class to a pointer to an inaccessible base class might be ill-formed if an implicit conversion is used, but well-formed if an explicit cast is used. For example,

⁸⁶⁾ As specified previously in 11, private members of a base class remain inaccessible even to derived classes unless friend declarations within the base class declaration are used to grant access explicitly.

```
void DD::f() {
       mi = 3;
                       // error: mi is private in D
        si = 3;
                       // error: si is private in D
        B b;
        b.mi = 3;
                       // okay (b.mi is different from this->mi)
        b.si = 3;
                       // okay (b.si is different from this->si)
        B::si = 3;
                       // okay
        B* bp1 = this; // error: B is a private base class
        B* bp2 = (B*)this; // okay with cast
                     // okay: access through a pointer to B.
        bp2->mi = 3;
}
```

—end note]

- A base class is said to be accessible if an invented public member of the base class is accessible. If a base class is accessible, one can implicitly convert a pointer to a derived class to a pointer to that base class (4.10, 4.11). [Note: it follows that members and friends of a class X can implicitly convert an X* to a pointer to a private or protected immediate base class of X.] The access to a member is affected by the class in which the member is named. This naming class is the class in which the member name was looked up and found. [Note: this class can be explicit, e.g., when a qualified-id is used, or implicit, e.g., when a class member access operator (5.2.5) is used (including cases where an implicit "this->" is added. If both a class member access operator and a qualified-id are used to name the member (as in p->T::m), the class naming the member is the class named by the nested-name-specifier of the qualified-id (that is, T).] A member m is accessible when named in class N if
 - m as a member of N is public, or
 - m as a member of N is private or protected, and the reference occurs in a member or friend of class N, or
 - there exists a base class B of N that is accessible at the point of reference, and m is accessible when named in class B. [Example:

—end example]

11.3 Access declarations

[class.access.dcl]

- The access of a member of a base class can be changed in the derived class by mentioning its *qualified-id* in the derived class declaration. Such mention is called an *access declaration*. The effect of an access declaration *qualified-id*; is defined to be equivalent to the declaration using *qualified-id*; ⁸⁷
- 2 [Example:

Access declarations are deprecated; member *using-declarations* (7.3.3) provide a better means of doing the same things. In earlier versions of the C++ language, access declarations were more limited; they were generalized and made equivalent to using-declarations in the interest of simplicity. Programmers are encouraged to use using declarations, rather than the new capabilities of access declarations, in new code.

```
class A {
public:
   int z;
    int z1;
};
class B : public A {
    int a;
public:
    int b, c;
    int bf();
protected:
    int x;
    int y;
};
class D : private B {
   int d;
public:
    B::c; // adjust access to 'B::c'
    B::z; // adjust access to 'A::z'
    A::z1; // adjust access to 'A::z1'
    int e;
    int df();
protected:
    B::x; // adjust access to 'B::x'
    int q;
};
class X : public D {
    int xf();
};
int ef(D&);
int ff(X&);
```

11.4 Friends [class.friend]

A friend of a class is a function or class that is not a member of the class but is permitted to use the private and protected member names from the class. The name of a friend is not in the scope of the class, and the friend is not called with the member access operators (5.2.5) unless it is a member of another class. [Example: the following example illustrates the differences between members and friends:

```
class X {
    int a;
    friend void friend_set(X*, int);
public:
    void member_set(int);
};

void friend_set(X* p, int i) { p->a = i; }
void X::member_set(int i) { a = i; }
```

```
void f()
{
    X obj;
    friend_set(&obj,10);
    obj.member_set(10);
}
```

—end example]

- 2 [*Note:* 3.3.1 describes the point of declaration of a class name or a function name first introduced by a friend declaration.]
- Declaring a class to be a friend implies that the names of private and protected members from the class granting friendship can be accessed in declarations of members of the befriended class. [Note: this means that access to private and protected names is also granted to member functions of the friend class (as if the functions were each friends) and to the static data member definitions of the friend class. This also means that private and protected type names from the class granting friendship can be used in the base-clause of a nested class of the friend class. However, the declarations of members of nested classes cannot access the names of private and protected members from the class granting friendship. Also, because the base-clause of the friend class is not part of its member declarations, the base-clause of the friend class cannot access the names of the private and protected members from the class granting friendship. For example,

] An *elaborated-type-specifier* shall be used in a friend declaration for a class.⁸⁸⁾ A class shall not be defined in a friend declaration. [*Example*:

—end example]

A function first declared in a friend declaration has external linkage (3.5). [*Note:* this is true even if the friend declaration declares the function to be inline.] Otherwise, the function retains its previous linkage (7.1.1).

⁸⁸⁾ The *class-key* of the *elaborated-type-specifier* is required.

When a friend declaration refers to an overloaded name or operator, only the function specified by the parameter types becomes a friend. A member function of a class X can be a friend of a class Y. [Example:

```
class Y {
    friend char* X::foo(int);
    // ...
};
```

—end example]

A function can be defined in a friend declaration of a class if and only if the class is a non-local class (9.8), the function name is unqualified, and the function has namespace scope. [Example:

```
class M \{ friend void f() \{ \} // definition of global f, a friend of M, // not the definition of a member function \};
```

—end example] Such a function is implicitly inline. A friend function defined in a class is in the (lexical) scope of the class in which it is defined. A friend function defined outside the class is not (3.4.1).

- 7 No storage-class-specifier shall appear in the decl-specifier-seq of a friend declaration.
- 8 Friend declarations are not affected by *access-specifiers* (9.2).
- 9 Friendship is neither inherited nor transitive. [Example:

```
class A {
    friend class B;
    int a;
};
class B {
    friend class C;
};
class C {
   void f(A* p)
        p->a++; // error: C is not a friend of A
                 // despite being a friend of a friend
};
class D : public B {
   void f(A* p)
        p->a++; // error: D is not a friend of A
                 // despite being derived from a friend
};
```

—end example]

11.5 Protected member access

[class.protected]

When a friend or a member function of a derived class references a protected nonstatic member of a base class, an access check applies in addition to those described earlier in this clause. ⁸⁹⁾ Except when forming a pointer to member (5.3.1), the access must be through a pointer to, reference to, or object of the derived class itself (or any class derived from that class) (5.2.5). If the access is to form a pointer to member, the *nested-name-specifier* shall name the derived class (or any class derived from that class). [*Example:*

⁸⁹⁾ This additional check does not apply to other members, *e.g.* static data members.

```
class B {
protected:
   int i;
   static int j;
};
class D1 : public B {
class D2 : public B {
   friend void fr(B*,D1*,D2*);
   void mem(B*,D1*);
};
void fr(B* pb, D1* p1, D2* p2)
   pb->i = 1; // ill-formed
   p1->i = 2; // ill-formed
   p2 \rightarrow i = 3; // ok (access through a D2)
   p2->B::i = 4; // ok (access through a D2, qualification ignored)
   int B::* pmi_B = &B::i;  // ill-formed
   int B::* pmi_B2 = &D2::i; // ok (type of &D2::i is "int B::*")
   B::j = 5;  // ok (because refers to static member)
   D2::j =6; // ok (because refers to static member)
}
void D2::mem(B* pb, D1* p1)
   pb->i = 1; // ill-formed
   p1->i = 2; // ill-formed
   i = 3;
              // ok (access through 'this')
   B::i = 4; // ok (access through 'this', qualification ignored)
   j = 5;
              // ok (because refers to static member)
   B::j = 6; // ok (because refers to static member)
}
void g(B* pb, D1* p1, D2* p2)
   pb->i = 1; // ill-formed
   p1->i = 2; // ill-formed
   p2 \rightarrow i = 3; // ill-formed
```

—end example]

11.6 Access to virtual functions

[class.access.virt]

The access rules (11) for a virtual function are determined by its declaration and are not affected by the rules for a function that later overrides it. [Example:

```
class B {
public:
    virtual int f();
};

class D : public B {
private:
    int f();
};
```

—end example] Access is checked at the call point using the type of the expression used to denote the object for which the member function is called (B* in the example above). The access of the member function in the class in which it was defined (D in the example above) is in general not known.

11.7 Multiple access

[class.paths]

If a name can be reached by several paths through a multiple inheritance graph, the access is that of the path that gives most access. [*Example*:

```
class W { public: void f(); };
class A : private virtual W { };
class B : public virtual W { };
class C : public A, public B {
   void f() { W::f(); } // ok
};
```

11.8 Nested classes

[class.access.nest]

The members of a nested class have no special access to members of an enclosing class, nor to classes or functions that have granted friendship to an enclosing class; the usual access rules (11) shall be obeyed. The members of an enclosing class have no special access to members of a nested class; the usual access rules (11) shall be obeyed. [*Example*:

Since W::f() is available to C::f() along the public path through B, access is allowed.

—end example]

2

[Note: because a base-clause for a nested class is part of the declaration of the nested class itself (and not part of the declarations of the members of the nested class), the base-clause may refer to the private members of the enclosing class. For example,

—end note]

The default constructor (12.1), copy constructor and copy assignment operator (12.8), and destructor (12.4) are *special member functions*. The implementation will implicitly declare these member functions for a class type when the program does not explicitly declare them, except as noted in 12.1. The implementation will implicitly define them if they are used, as specified in 12.1, 12.4 and 12.8. Programs shall not define implicitly-declared special member functions. Programs may explicitly refer to implicitly declared special member functions. [*Example:*

—end example] [Note: the special member functions affect the way objects of class type are created, copied, and destroyed, and how values can be converted to values of other types. Often such special member functions are called implicitly.]

2 Special member functions obey the usual access rules (11). [Example: declaring a constructor protected ensures that only derived classes and friends can create objects using it.]

12.1 Constructors [class.ctor]

1 Constructors do not have names. A special declarator syntax using the constructor's class name followed by a parameter list is used to declare or define the constructor. [Example:

—end example]

- A constructor is used to initialize objects of its class type. Because constructors do not have names, they are never found during name lookup; however an explicit type conversion using the functional notation (5.2.3) will cause a constructor to be called to initialize an object. [*Note:* for initialization of objects of class type see 12.6.]
- A *typedef-name* that names a class is a *class-name* (7.1.3); however, a *typedef-name* that names a class shall not be used as the *identifier* in the declarator for a constructor declaration.
- A constructor shall not be virtual (10.3) or static (9.4). A constructor can be invoked for a const, volatile or const volatile object. A constructor shall not be declared const, volatile, or const volatile (9.3.2). const and volatile semantics (7.1.5.1) are not applied on an object under construction. Such semantics only come into effect once the constructor for the most derived object (1.7) ends.

П

A *default* constructor for a class X is a constructor of class X that can be called without an argument. If there is no *user-declared* constructor for class X, a default constructor is implicitly declared. An *implicitly-declared* default constructor is an inline public member of its class.

Box 12 Change: The line above clarifies that an implicitly-declared constructor is an inline function.

A constructor is *trivial* if it is an implicitly-declared default constructor and if:

- its class has no virtual functions (10.3) and no virtual base classes (10.1), and
- all the direct base classes of its class have trivial constructors, and
- for all the nonstatic data members of its class that are of class type (or array thereof), each such class has a trivial constructor.
- 6 Otherwise, the constructor is *non-trivial*.
- An implicitly-declared default constructor for a class is *implicitly defined* when it is used to create an object of its class type (1.7). A program is ill-formed if the class for which a default constructor is implicitly defined has:
 - a nonstatic data member of const type, or
 - a nonstatic data member of reference type, or
 - a nonstatic data member of class type (or array thereof) with an inaccessible default constructor, or
 - a base class with an inaccessible default constructor.

Before the implicitly-declared default constructor for a class is implicitly defined, all the implicitly-declared default constructors for its base classes and its nonstatic data members shall have been implicitly defined.

- Default constructors are called implicitly to create class objects of static or automatic storage duration (3.7.1, 3.7.2) defined without an initializer (8.5), are called to create class objects of dynamic storage duration (3.7.3) created by a *new-expression* in which the *new-initializer* is omitted (5.3.4), or are called when the explicit type conversion syntax (5.2.3) is used. A program is ill-formed if the default constructor for an object is implicitly used and the constructor is not accessible (11).
- 9 [*Note:* 12.6.2 describes the order in which constructors for base classes and non-static data members are called and describes how arguments can be specified for the calls to these constructors.]
- A *copy constructor* for a class X is a constructor with a first parameter of type X& or of type const X&. [*Note:* see 12.8 for more information on copy constructors.]
- A union member shall not be of a class type (or array thereof) that has a non-trivial constructor.
- No return type (not even void) shall be specified for a constructor. A return statement in the body of a constructor shall not specify a return value. The address of a constructor shall not be taken.
- 13 A constructor can be used explicitly to create new objects of its type, using the syntax

—end example] An object created in this way is unnamed. [Note: 12.2 describes the lifetime of temporary objects.] [Note: explicit constructor calls do not yield lvalues, see 3.10.]

14 [*Note:* some language constructs have special semantics when used during construction; see 12.6.2 and 12.7.]

12.2 Temporary objects

[class.temporary]

- While evaluating an expression, it might be necessary or convenient for an implementation to generate temporary objects to hold values resulting from the evaluation of the expression's subexpressions. During this evaluation, precisely when such temporaries are introduced is unspecified. Even when the creation of the temporary object is avoided, all the semantic restrictions must be respected as if the temporary object was created. [*Example:* even if the copy constructor is not called, all the semantic restrictions, such as accessibility (11), shall be satisfied.]
- 2 [Example:

```
class X {
    // ...
public:
    // ...
    X(int);
    X(const X&);
    ~X();
};

X f(X);

void g()
{
    X a(1);
    X b = f(X(2));
    a = f(a);
}
```

Here, an implementation might use a temporary in which to construct X(2) before passing it to f() using X's copy-constructor; alternatively, X(2) might be constructed in the space used to hold the argument. Also, a temporary might be used to hold the result of f(X(2)) before copying it to b using X's copy-constructor; alternatively, f()'s result might be constructed in b. On the other hand, the expression a=f(a) requires a temporary for either the argument a or the result of f(a) to avoid undesired aliasing of a. 1

- When an implementation introduces a temporary object of a class that has a non-trivial constructor (12.1), it shall ensure that a constructor is called for the temporary object. Similarly, the destructor shall be called for a temporary with a non-trivial destructor (12.4). Temporary objects are destroyed as the last step in evaluating the full-expression (1.8) that (lexically) contains the point where they were created. This is true even if that evaluation ends in throwing an exception.
- There are two contexts in which temporaries are destroyed at a different point than the end of the full-expression. The first context is when an expression appears as an initializer for a declarator defining an object. In that context, the temporary that holds the result of the expression shall persist until the object's initialization is complete. The object is initialized from a copy of the temporary; during this copying, an implementation can call the copy constructor many times; the temporary is destroyed after it has been copied, before or when the initialization completes. If many temporaries are created by the evaluation of the initializer, the temporaries are destroyed in reverse order of construction.
- The second context is when a reference is bound to a temporary. The temporary to which the reference is bound or the temporary that is the complete object to a subobject of which the temporary is bound persists for the lifetime of the reference or until the end of the scope in which the temporary is created, whichever comes first. A temporary holding the result of an initializer expression for a declarator that declares a reference persists until the end of the scope in which the reference declaration occurs. A temporary bound to a reference in a constructor's ctor-initializer (12.6.2) persists until the constructor exits. A temporary bound to a reference parameter in a function call (5.2.2) persists until the completion of the full expression

containing the call. A temporary bound in a function return statement (6.6.3) persists until the function exits. In all these cases, the temporaries are destroyed in reverse order of construction. In addition, the destruction of temporaries bound to references shall take into account the ordering of destruction of objects with static or automatic storage duration (3.7.1, 3.7.2); that is, if obj1 is an object with static or automatic storage duration created before the temporary is created, the temporary shall be destroyed before obj1 is destroyed; if obj2 is an object with static or automatic storage duration created after the temporary is created, the temporary shall be destroyed after obj2 is destroyed. [Example:

the expression C(16)+C(23) creates three temporaries. A first temporary T1 to hold the result of the expression C(16), a second temporary T2 to hold the result of the expression C(23), and a third temporary T3 to hold the result of the addition of these two expressions. The temporary T3 is then bound to the reference cr. Because addition is commutative, it is unspecified whether T1 or T2 is created first. On an implementation where T1 is created before T2, it is guaranteed that T2 is destroyed before T1. The temporaries T1 and T2 are bound to the reference parameters of operator+; these temporaries are destroyed at the end of the full expression containing the call to operator+. The temporary T3 bound to the reference cr is destroyed at the end of cr's lifetime, that is, at the end of the program. In addition, the order in which T3 is destroyed takes into account the destruction order of other objects with static storage duration. That is, because obj1 is constructed before T3, and T3 is constructed before obj2, it is guaranteed that obj2 is destroyed before T3, and that T3 is destroyed before obj1.

12.3 Conversions [class.conv]

- Type conversions of class objects can be specified by constructors and by conversion functions. These conversions are called *user-defined conversions* and are used for implicit type conversions (4), for initialization (8.5), and for explicit type conversions (5.4, 5.2.9).
- User-defined conversions are applied only where they are unambiguous (10.2, 12.3.2). Conversions obey the access control rules (11). Access control is applied after ambiguity resolution (3.4).
- 3 [Note: See 13.3 for a discussion of the use of conversions in function calls as well as examples below.]

12.3.1 Conversion by constructor

[class.conv.ctor]

A constructor declared without the *function-specifier* explicit that can be called with a single parameter specifies a conversion from the type of its first parameter to the type of its class. Such a constructor is called a converting constructor. [*Example:*

2

An explicit constructor constructs objects just like non-explicit constructors, but does so only where the direct-initialization syntax (8.5) or where casts (5.2.9, 5.4) are explicitly used. A default constructor may be an explicit constructor; such a constructor will be used to perform default-initialization (8.5). [Example:

```
class Z {
public:
                                                                         explicit Z();
        explicit Z(int);
        // ...
};
                                                                         ı
                // ok: default-initialization performed
Z a;
Z a1 = 1;
                // error: no implicit conversion
Z = Z(1);
                // ok: direct initialization syntax used
                // ok: direct initialization syntax used
Z a2(1);
Z*p = new Z(1); // ok: direct initialization syntax used
Z a4 = (Z)1;
                         // ok: explicit cast used
Z a5 = static_cast<Z>(1); // ok: explicit cast used
```

—end example]

A copy-constructor (12.8) is a conversion function. An implicitly-declared copy constructor is not an explicit constructor; it may be called for implicit type conversions.

12.3.2 Conversion functions

[class.conv.fct]

1 A member function of a class X with a name of the form

specifies a conversion from X to the type specified by the *conversion-type-id*. Such member functions are called conversion functions. Classes, enumerations, and *typedef-names* shall not be declared in the *type-specifier-seq*. Neither parameter types nor return type can be specified. The type of a conversion function (8.3.5) is "function taking no parameter returning *conversion-type-id*." A conversion operator is never used to convert a (possibly cv-qualified) object to the (possibly cv-qualified) same object type (or a reference to it), to a (possibly cv-qualified) base class of that type (or a reference to it), or to (possibly cv-qualified) void. ⁹⁰⁾

2 [Example:

⁹⁰⁾ Even though never directly called to perform a conversion, such conversion operators can be declared and can potentially be reached through a call to a virtual conversion operator in a base class

In all three cases the value assigned will be converted by X::operator int(). —end example]

3 User-defined conversions are not restricted to use in assignments and initializations. [Example:

```
void g(X a, X b)
{
    int i = (a) ? 1+a : 0;
    int j = (a&&b) ? a+b : i;
    if (a) { // ...
    }
}
```

—end example]

The *conversion-type-id* shall not represent a function type nor an array type. The *conversion-type-id* in a *conversion-function-id* is the longest possible sequence of *conversion-declarators*. [Note: this prevents ambiguities between the declarator operator * and its expression counterparts. [Example:

The * is the pointer declarator and not the multiplication operator.]]

- 5 Conversion operators are inherited.
- 6 Conversion functions can be virtual.

—end example]

At most one user-defined conversion (constructor or conversion function) is implicitly applied to a single value. [*Example*:

Ш

User-defined conversions are used implicitly only if they are unambiguous. A conversion function in a derived class does not hide a conversion function in a base class unless the two functions convert to the same type. Function overload resolution (13.3.3) selects the best conversion function to perform the conversion. [*Example*:

```
class X {
public:
    // ...
    operator int();
};
class Y : public X {
public:
    // ...
    operator void*();
};
void f(Y& a)
    if (a) {
                // ill-formed:
                 // X::operator int()
                 // or Y::operator void*()
        // ...
```

—end example]

12.4 Destructors [class.dtor]

A special declarator syntax using a ~ followed by the destructor's class name followed by an empty parameter list is used to declare the destructor in a class definition. A *typedef-name* that names a class is a *class-name* (7.1.3); however, a *typedef-name* that names a class shall not be used as the *identifier* in the declarator for a destructor declaration.

- A destructor is used to destroy objects of its class type. A destructor takes no parameters, and no return type can be specified for it (not even void). The address of a destructor shall not be taken. A destructor shall not be static. A destructor can be invoked for a const, volatile or const volatile object. A destructor shall not be declared const, volatile or const volatile (9.3.2). const and volatile semantics (7.1.5.1) are not applied on an object under destruction. Such semantics stop being into effect once the destructor for the most derived object (1.7) starts.
- If a class has no *user-declared* destructor, a destructor is declared implicitly. An *implicitly-declared* destructor is an inline public member of its class.

```
Box 13
Change: The line above clarifies that an implicitly-declared destructor is an inline function.
```

A destructor is *trivial* if it is an implicitly-declared destructor and if:

- all of the direct base classes of its class have trivial destructors and
- for all of the non-static data members of its class that are of class type (or array thereof), each such class has a trivial destructor.
- 4 Otherwise, the destructor is *non-trivial*.
- An implicitly-declared destructor is *implicitly defined* when it is used to destroy an object of its class type (3.7). A program is ill-formed if the class for which a destructor is implicitly defined has:
 - a non-static data member of class type (or array thereof) with an inaccessible destructor, or

a base class with an inaccessible destructor.

Before the implicitly-declared destructor for a class is implicitly defined, all the implicitly-declared destructors for its base classes and its nonstatic data members shall have been implicitly defined.

- A destructor for class X calls the destructors for X's direct members, the destructors for X's direct base classes and, if X is the type of the most derived class (12.6.2), its destructor calls the destructors for X's virtual base classes. Bases and members are destroyed in the reverse order of the completion of their constructor (see 12.6.2). A return statement (6.6.3) in a destructor might not directly return to the caller; before transferring control to the caller, the destructors for the members and bases are called. Destructors for elements of an array are called in reverse order of their construction (see 12.6).
- A destructor can be declared virtual (10.3) or pure virtual (10.4); if any objects of that class or any derived class are created in the program, the destructor shall be defined. If a class has a base class with a virtual destructor, its destructor (whether user- or implicitly- declared) is virtual.
- 8 [Note: some language constructs have special semantics when used during destruction; see 12.7.]
- 9 A union member shall not be of a class type (or array thereof) that has a non-trivial destructor.
- Destructors are invoked implicitly (1) for a constructed object with static storage duration (3.7.1) at program termination (3.6.3), (2) for a constructed object with automatic storage duration (3.7.2) when the block in which the object is created exits (6.7), (3) for a constructed temporary object when the lifetime of the temporary object ends (12.2), (4) for a constructed object allocated by a *new-expression* (5.3.4), through use of a *delete-expression* (5.3.5), (5) in several situations due to the handling of exceptions (15.3). A program is ill-formed if the destructor for an object is implicitly used and it is not accessible (11). Destructors can also be invoked explicitly.
- A *delete-expression* invokes the destructor for the referenced object; the object's memory location is then passed to a deallocation function (5.3.5, 12.5). [*Example*:

—end example]

In an explicit destructor call, the destructor name appears as a ~ followed by a *type-name* that names the destructor's class type. The invocation of a destructor is subject to the usual rules for member functions (9.3), that is, if the object is not of the destructor's class type and not of class derived from the destructor's class type, the program has undefined behavior (except that invoking delete on a null pointer has no effect). [Example:

```
struct B {
       virtual ~B() { }
};
struct D : B {
        ~D() { }
};
D D_object;
typedef B B_alias;
B* B_ptr = &D_object;
D_object.B::~B();
                     // calls B's destructor
B_ptr->~B();
                     // calls D's destructor
B_ptr->~B_alias();
                    // calls D's destructor
B_ptr->B_alias::~B(); // calls B's destructor
B_ptr->B_alias::~B_alias(); // error, no B_alias in class B
```

[Note: explicit calls of destructors are rarely needed. One use of such calls is for objects placed at specific addresses using a *new-expression* with the placement option. Such use of explicit placement and destruction of objects can be necessary to cope with dedicated hardware resources and for writing memory management facilities. For example,

—end note]

- Once a destructor is invoked for an object, the object no longer exists; the behavior is undefined if the destructor is invoked for an object whose lifetime has ended (3.8). [Example: if the destructor for an automatic object is explicitly invoked, and the block is subsequently left in a manner that would ordinarily invoke implicit destruction of the object, the behavior is undefined.]
- [Note: the notation for explicit call of a destructor can be used for any scalar type name (5.2.4). Allowing this makes it possible to write code without having to know if a destructor exists for a given type. For example,

```
typedef int I;
    I* p;
    // ...
    p->I::~I();
--end note]
```

12.5 Fron stor

16

12.5 Free store [class.free]

When an object is created with a *new-expression* (5.3.4), an *allocation function* (operator new() for non-array objects or operator new[]() for arrays) is (implicitly) called to get the required storage (3.7.3.1).

- When a *new-expression* is used to create an object of class T (or array thereof), the allocation function is looked up in the scope of class T; if no allocation function is found, the global allocation function is used (3.7.3.1).
- When a *new-expression* is executed, the selected allocation function shall be called with the amount of space requested (possibly zero) as its first argument.
- 4 Any allocation function for a class T is a static member (even if not explicitly declared static).
- 5 [Example:

```
class Arena; class Array_arena;
struct B {
    void* operator new(size_t, Arena*);
};
struct D1 : B {
};

Arena* ap; Array_arena* aap;
void foo(int i)
{
    new (ap) D1; // calls B::operator new(size_t, Arena*)
    new D1[i]; // calls ::operator new[](size_t)
    new D1; // ill-formed: ::operator new(size_t) hidden
}
```

- When an object is deleted with a *delete-expression* (5.3.5), a *deallocation function* (operator delete() for non-array objects or operator delete[]() for arrays) is (implicitly) called to reclaim the storage occupied by the object (3.7.3.2).
- When a *delete-expression* is used to deallocate an array of objects of class T, the deallocation function to be called is determined by looking up the name of operator delete[] in the scope of class T. If the result of this lookup is ambiguous or inaccessible, the program is ill-formed. If no deallocation function is found in that scope, the global deallocation function (3.7.3.2) is used; see 5.3.5.
- When a *delete-expression* is used to deallocate an object of class type, the deallocation function to be called is determined by looking up the name of operator delete in the context of the outermost block of the destructor definition (ignoring any names defined in that block). If the result of the lookup is ambiguous or inaccessible, the program is ill-formed. If no deallocation function is found in that scope, the global deallocation function (3.7.3.2) is used; see 5.3.5.
- When a *delete-expression* is executed, the selected deallocation function shall be called with the address of the block of storage to be reclaimed as its first argument and (if the two-parameter style is used) the size of the block as its second argument. ⁹²⁾
- Any deallocation function for a class X is a static member (even if not explicitly declared static). [Example:

```
class X {
    // ...
    void operator delete(void*);
    void operator delete[](void*, size_t);
};
```

⁹¹⁾ This applies to destructor definitions, not mere declarations. A similar look up is not needed for the array version of the delete operator because 5.3.5 requires that in this situation, the static type of the *delete-expression*'s operand be the same as its dynamic type.

type. 92) If the static type in the *delete-expression* is different from the dynamic type and the destructor is not virtual the size might be incorrect, but that case is already undefined; see 5.3.5.

Since member allocation and deallocation functions are static they cannot be virtual. [*Note:* however, when the *cast-expression* of a *delete-expression* refers to an object of class type, because the deallocation function actually called is looked up in the scope of the destructor, if the destructor is virtual, the effect is the same. For example,

```
struct B {
    virtual ~B();
    void operator delete(void*, size_t);
};

struct D : B {
    void operator delete(void*);
};

void f()
{
    B* bp = new D;
    delete bp;    //1: uses D::operator delete(void*)
}
```

Here, storage for the non-array object of class D is deallocated by D::operator delete(), due to the virtual destructor.] [Note: virtual destructors have no effect on the deallocation function actually called when the cast-expression of a delete-expression refers to an array of objects of class type. For example,

```
struct B {
    virtual ~B();
    void operator delete[](void*, size_t);
};

struct D : B {
    void operator delete[](void*, size_t);
};

void f(int i) {
    D* dp = new D[i];
    delete [] dp; // uses D::operator delete[](void*, size_t)
    B* bp = new D[i];
    delete[] bp; // undefined behavior
}

-end note]
```

Access to the deallocation function is checked statically. Hence, even though a different one might actually be executed, the statically visible deallocation function is required to be accessible. [Example: for the call on line //1 above, if B::operator delete() had been private, the delete expression would have been ill-formed.]

[class.init]

12.6 Initialization

- 1 If T is either a class type or an array of class type, an object of type T is default-initialized (8.5) if:
 - the object has static storage duration and no *initializer* is specified in its declaration (see 8.5), or
 - the object is created with a new-expression of the form new T() (see 5.3.4), or
 - the object is a temporary object created using the functional notation for type conversions T() (see 5.2.3), or

DRAFT: 28 May 1996

- the object is a subobject, either a base of type T or a member m of type T, of a class object being created by a constructor that specifies a *mem-initializer* of the form T() or m(), respectively (see 12.6.2).
- 2 Furthermore, if an object of class type T (or array thereof)
 - has automatic storage duration and no *initializer* is specified in its declaration, or
 - is created with a *new-expression* with an omitted *new-initializer* (see 5.3.4), or
 - is a subobject, either a base of type T or a member m of type T (or array thereof), of a class object created by a constructor that does not specify a *mem-initializer* for T or m, respectively (see 12.6.2),

then that object (or, for an array, each element of the array) shall be initialized by the default constructor for T (and the initialization is ill-formed if T has no accessible default constructor).

- An object of class type (or array thereof) can be explicitly initialized; see 12.6.1 and 12.6.2.
- When an array of class objects is initialized (either explicitly or implicitly), the constructor shall be called for each element of the array, following the subscript order; see 8.3.4. [*Note:* destructors for the array elements are called in reverse order of their construction.]

12.6.1 Explicit initialization

[class.expl.init]

An object of class type can be initialized with a parenthesized *expression-list*, where the *expression-list* is construed as an argument list for a constructor that is called to initialize the object. Alternatively, a single *assignment-expression* can be specified as an *initializer* using the = form of initialization. Either direct-initialization semantics or copy-initialization semantics apply; see 8.5. [*Example*:

```
class complex {
    // ...
public:
    complex();
    complex(double);
    complex(double,double);
    // ...
};
complex sqrt(complex,complex);
```

2

```
// initialize by a call of
complex a(1);
                        // complex(double)
complex b = a;
                        // initialize by a copy of `a'
complex c = complex(1,2); // construct complex(1,2)
                        // using complex(double,double)
                         // copy it into 'c'
complex d = sqrt(b,c);
                        // call sqrt(complex,complex)
                         // and copy the result into 'd'
                         // initialize by a call of
complex e;
                         // complex()
complex f = 3;
                         // construct complex(3) using
                         // complex(double)
                         // copy it into `f'
complex g = \{ 1, 2 \};
                         // error; constructor is required
```

—end example] [Note: overloading of the assignment operator (13.5.3) = has no effect on initialization.

When an aggregate (whether class or array) contains members of class type and is initialized by a brace-enclosed *initializer-list* (8.5.1), each such member is copy-initialized (see 8.5) by the corresponding *assignment-expression*. If there are fewer *initializers* in the *initializer-list* than members of the aggregate, each member not explicitly initialized shall be copy-initialized (8.5) with an *initializer* of the form T() (5.2.3), where T represents the type of the uninitialized member. [Note: 8.5.1 describes how *assignment-expressions* in an *initializer-list* are paired with the aggregate members they initialize.] [Example:

```
complex v[6] = \{ 1, complex(1,2), complex(), 2 \};
```

Here, complex::complex(double) is called for the initialization of v[0] and v[3], complex::complex(double,double) is called for the initialization of v[1], complex::complex() is called for the initialization v[2], v[4], and v[5]. For another example,

Here, x.i is initialized with 99, x.f is initialized with 88.8, and complex::complex(double) is called for the initialization of x.c.] [Note: braces can be elided in the initializer-list for any aggregate, even if the aggregate has members of a class type with user-defined type conversions; see 8.5.1.]

- [Note: if T is a class type with no default constructor, any declaration of an object of type T (or array thereof) is ill-formed if no *initializer* is explicitly specified (see 12.6 and 8.5).
- 4 [*Note:* the order in which objects with static storage duration are initialized is described in 3.6.2 and 6.7.]

12.6.2 Initializing bases and members

[class.base.init]

In the definition of a constructor for a class, initializers for direct and virtual base subobjects and nonstatic data members can be specified by a *ctor-initializer*, which has the form

```
mem-initializer-id:
::<sub>opt</sub> nested-name-specifier<sub>opt</sub> class-name
identifier
```

Names in a *mem-initializer-id* are looked up in the scope of the constructor's class and, if not found in that scope, are looked up in the scope containing the constructor's definition. Unless the *mem-initializer-id* names a nonstatic data member of the constructor's class or a direct or virtual base of that class, the *mem-initializer* is ill-formed. A *mem-initializer-list* can initialize a base class using any name that denotes that base class type. [*Example:*

```
struct A { A(); };
typedef A global_A;
struct B { };
struct C: public A, public B { C(); };
C::C(): global_A() { } // mem-initializer for base A
```

—end example] If a mem-initializer-id is ambiguous because it designates both a direct non-virtual base class and an inherited virtual base class, the mem-initializer is ill-formed. [Example:

—end example] A ctor-initializer may initialize the member of an anonymous union that is a member of the constructor's class. If a ctor-initializer specifies more than one mem-initializer for the same member, for the same base class or for multiple members of the same union (including members of anonymous unions), the ctor-initializer is ill-formed.

- The *expression-list* in a *mem-initializer* is used to initialize the base class or nonstatic data member subobject denoted by the *mem-initializer-id*. The semantics of a *mem-initializer* are as follows:
 - if the *expression-list* of the *mem-initializer* is omitted, the base class or member subobject is default-initialized (see 8.5);
 - otherwise, the subobject indicated by *mem-initializer-id* is direct-initialized using *expression-list* as the *initializer* (see 8.5).

[Example:

```
struct B1 { B1(int); /* ... */ };
struct B2 { B2(int); /* ... */ };
struct D : B1, B2 {
    D(int);
    B1 b;
    const c;
};

D::D(int a) : B2(a+1), B1(a+2), c(a+3), b(a+4)
{ /* ... */ }
D d(10);
```

—end example] There is a sequence point (1.8) after the initialization of each base and member. The expression-list of a mem-initializer is evaluated as part of the initialization of the corresponding base or member.

If class X has a member m of class type M and M has no default constructor, then a definition of a constructor for class X is ill-formed if it does not specify a *mem-initializer* for m. After the call to a constructor for class X has completed, if a member of X is neither specified in the constructor's *mem-initializers*, nor initialized in the body of the constructor, nor eligible for default-initialization, the member has indeterminate value. If a class X has a nonstatic data member that is of a const type that is not eligible for default-initialization (8.5) or that is of reference type, and a constructor for class X does not provide a *mem-initialization* (8.5)

initializer for that member, the program is ill-formed.

- 5 Initialization shall proceed in the following order:
 - First, and only for the constructor of the most derived class as described below, virtual base classes shall be initialized in the order they appear on a depth-first left-to-right traversal of the directed acyclic graph of base classes, where "left-to-right" is the order of appearance of the base class names in the derived class base-specifier-list.
 - Then, direct base classes shall be initialized in declaration order as they appear in the *base-specifier-list* (regardless of the order of the *mem-initializers*).
 - Then, nonstatic data members shall be initialized in the order they were declared in the class definition (again regardless of the order of the *mem-initializers*).
 - Finally, the body of the constructor is executed.

[Note: the declaration order is mandated to ensure that base and member subobjects are destroyed in the reverse order of initialization.]

All sub-objects representing virtual base classes are initialized by the constructor of the most derived class (1.7). If the constructor of the most derived class does not specify a *mem-initializer* for a virtual base class V, then V's default constructor is called to initialize the virtual base class subobject. If V does not have an accessible default constructor, the initialization is ill-formed. A *mem-initializer* naming a virtual base class shall be ignored during execution of the constructor of any class that is not the most derived class. [Example:

```
class V {
public:
    V();
    V(int);
    // ...
};
class A : public virtual V {
public:
    A();
    A(int);
    // ...
};
class B : public virtual V {
public:
    B();
    B(int);
    // ...
};
class C : public A, public B, private virtual V {
public:
    C();
    C(int);
    // ...
};
A::A(int i) : V(i) { /* ... */ }
B::B(int i) { /* ... */
C::C(int i) { /* ... */ }
```

```
V v(1); // use V(int)
A a(2); // use V(int)
B b(3); // use V()
C c(4); // use V()
```

Names in the *expression-list* of a *mem-initializer* are evaluated in the scope of the constructor for which the *mem-initializer* is specified. [*Example*:

```
class X {
    int a;
    int b;
    int i;
    int j;
public:
        const int& r;
        X(int i): r(a), b(i), i(i), j(this->i) {};
```

initializes X::r to refer to X::a, initializes X::b with the value of the constructor parameter i, initializes X::i with the value of the constructor parameter i, and initializes X::j with the value of X::i; this takes place each time an object of class X is created.] [Note: because the mem-initializer are evaluated in the scope of the constructor, the this pointer can be used in the expression-list of a mem-initializer to refer to the object being initialized.]

Member functions (including virtual member functions, 10.3) can be called for an object under construction. Similarly, an object under construction can be the operand of the typeid operator (5.2.8) or of a dynamic_cast (5.2.7). However, if these operations are performed in a *ctor-initializer* (or in a function called directly or indirectly from a *ctor-initializer*) before all the *mem-initializers* for base classes have completed, the result of the operation is undefined. [*Example:*

```
class A {
public:
        A(int);
};
class B : public A {
        int j;
public:
        int f();
                        // undefined: calls member function
        B() : A(f()),
                        // but base A not yet initialized
        j(f()) { }
                        // well-defined: bases are all initialized
};
class C {
public:
        C(int);
};
class D : public B, C {
        int i;
public:
        D() : C(f()),
                        // undefined: calls member function
                         // but base C not yet initialized
        i(f()) {}
                        // well-defined: bases are all initialized
};
```

—end example]

9 [Note: 12.7 describes the result of virtual function calls, typeid and dynamic_casts during construction for the well-defined cases; that is, describes the polymorphic behavior of an object under construction.

12.7 Construction and destruction

[class.cdtor]

For an object of non-POD class type (9), before the constructor begins execution and after the destructor finishes execution, referring to any nonstatic member or base class of the object results in undefined behavior. [Example:

```
struct X { int i; };
        struct Y : X { };
        struct A { int a; };
        struct B : public A { int j; Y y; };
       extern B bobj;
       B* pb = \&bobj;
                                // ok
        int* pl = &bobj.a;
                               // undefined, refers to base class member
        int* p2 = &bobj.y.i;
                               // undefined, refers to member's member
        A* pa = &bobj;
                                // undefined, upcast to a base class type
        B bobj;
                                // definition of bobj
        extern X xobj;
        int* p3 = &xobj.i;
                               // Ok, X is a POD class
       X xobj;
For another example,
        struct W { int j; };
        struct X : public virtual W { };
        struct Y {
               int *p;
               X x;
               Y(): p(&x.j) // undefined, x is not yet constructed
                { }
        };
```

—end example]

To explicitly or implicitly convert a pointer (an Ivalue) referring to an object of class X to a pointer (reference) to a direct or indirect base class B of X, the construction of X and the construction of all of its direct or indirect bases that directly or indirectly derive from B shall have started and the destruction of these classes shall not have completed, otherwise the conversion results in undefined behavior. To form a pointer to (or access the value of) a direct nonstatic member of an object obj, the construction of obj shall have started and its destruction shall not have completed, otherwise the computation of the pointer value (or accessing the member value) results in undefined behavior. [Example:

```
struct A { };
struct B : virtual A { };
struct C : B { };
struct D : virtual A { D(A*); };
struct X { X(A*); };
```

Member functions, including virtual functions (10.3), can be called during construction or destruction (12.6.2). When a virtual function is called directly or indirectly from a constructor (including from the *mem-initializer* for a data member) or from a destructor, and the object to which the call applies is the object under construction or destruction, the function called is the one defined in the constructor or destructor's own class or in one of its bases, but not a function overriding it in a class derived from the constructor or destructor's class, or overriding it in one of the other base classes of the most derived object (1.7). If the virtual function call uses an explicit class member access (5.2.5) and the object-expression refers to the object under construction or destruction but its type is neither the constructor or destructor's own class or one of its bases, the result of the call is undefined. [*Example*:

```
class V {
public:
        virtual void f();
        virtual void g();
};
class A : public virtual V {
public:
        virtual void f();
};
class B : public virtual V {
public:
        virtual void g();
        B(V*, A*);
};
class D : public A, B {
public:
        virtual void f();
        virtual void g();
        D(): B((A^*)this, this) \{ \}
};
B::B(V* v, A* a) {
        f();
                // calls V::f, not A::f
        g();
                // calls B::q, not D::q
        v->g(); // v is base of B, the call is well-defined, calls B::g
        a->f(); // undefined behavior, a's type not a base of B
}
```

—end example]

The typeid operator (5.2.8) can be used during construction or destruction (12.6.2). When typeid is used in a constructor (including from the *mem-initializer* for a data member) or in a destructor, or used in a function called (directly or indirectly) from a constructor or destructor, if the operand of typeid refers to

the object under construction or destruction, typeid yields the type_info representing the constructor or destructor's class. If the operand of typeid refers to the object under construction or destruction and the static type of the operand is neither the constructor or destructor's class nor one of its bases, the result of typeid is undefined.

Dynamic_casts (5.2.7) can be used during construction or destruction (12.6.2). When a dynamic_cast is used in a constructor (including from the *mem-initializer* for a data member) or in a destructor, or used in a function called (directly or indirectly) from a constructor or destructor, if the operand of the dynamic_cast refers to the object under construction or destruction, this object is considered to be a most derived object that has the type of the constructor or destructor's class. If the operand of the dynamic_cast refers to the object under construction or destruction and the static type of the operand is not a pointer to or object of the constructor or destructor's own class or one of its bases, the dynamic_cast results in undefined behavior.

6 [Example:

```
class V {
       public:
                virtual void f();
       };
       class A : public virtual V { };
       class B : public virtual V {
       public:
                B(V*, A*);
       };
       class D : public A, B {
       public:
               D() : B((A*)this, this) { }
       };
       B::B(V* v, A* a) {
                typeid(*this); // type_info for B
                                // well-defined: *v has type V, a base of B
                typeid(*v);
                                // yields type_info for B
                typeid(*a);
                                // undefined behavior: type A not a base of B
                dynamic_cast<B*>(v); // well-defined: v of type V*, V base of B
                                // results in B*
                dynamic_cast<B*>(a); // undefined behavior,
                                // a has type A*, A not a base of B
        }
—end example]
```

12.8 Copying class objects

[class.copy]

- A class object can be copied in two ways, by initialization (12.1, 8.5), including for function argument passing (5.2.2) and for function value return (6.6.3), and by assignment (5.17). Conceptually, these two operations are implemented by a copy constructor (12.1) and copy assignment operator (13.5.3).
- A constructor for class X is a *copy* constructor if its first parameter is of type X&, const X&, volatile X& or const volatile X&, and either there are no other parameters or else all other parameters have default arguments (8.3.6). [Example: X::X(const X&) and X::X(X&, int=1) are copy constructors.

```
class X {
    // ...
public:
    X(int);
    X(const X&, int = 1);
};

X a(1);    // calls X(int);
X b(a, 0);    // calls X(const X&, int);
X c = b;    // calls X(const X&, int);
```

—end example] [Note: all forms of copy constructor may be declared for a class. [Example:

—end example] —end note] [Note: if a class X only has a copy constructor with a parameter of type X&, an initializer of type const X or volatile X cannot initialize an object of type (possibily cv-qualified) X. [Example:

—end example] —end note]

- A declaration of a constructor for a class X is ill-formed if its first parameter is of type (optionally cv-qualified) X and either there are no other parameters or else all other parameters have default arguments.
- 4 If the class definition does not explicitly declare a copy constructor, one is declared *implicitly*. Thus, for the class definition

a copy constructor is implicitly-declared. If the user-declared constructor is later defined as

```
X::X(const X& x, int i =0) { /* ... */ }
```

then any use of X's copy constructor is ill-formed because of the ambiguity; no diagnostic is required.

5 The implicitly-declared copy constructor for a class X will have the form

```
X::X(const X&)
```

if

- each direct or virtual base class B of X has a copy constructor whose first parameter is of type const B& or const volatile B&, and
- for all the nonstatic data members of X that are of a class type M (or array thereof), each such class type has a copy constructor whose first parameter is of type const M& or const volatile M&. ⁹³⁾

Otherwise, the implicitly declared copy constructor will have the form

This implies that the reference parameter of the implicitly-declared copy constructor cannot bind to a volatile lvalue; see C.2.8.

An implicitly-declared copy constructor is an inline public member of its class.

Rox 14

Change: The line above clarifies that an implicitly-declared copy constructor is an inline function.

DRAFT: 28 May 1996

- 6 A copy constructor for class X is *trivial* if it is implicitly declared and if
 - class X has no virtual functions (10.3) and no virtual base classes (10.1), and
 - each direct base class of X has a trivial copy constructor, and
 - for all the nonstatic data members of X that are of class type (or array thereof), each such class type has a trivial copy constructor;

otherwise the copy constructor is non-trivial.

- An implicitly-declared copy constructor is *implicitly defined* if it is used to initialize an object of its class type from a copy of an object of its class type or of a class type derived from its class type ⁹⁴. [*Note:* the copy constructor is implicitly defined even if the implementation elided its use (12.2).] A program is ill-formed if the class for which a copy constructor is implicitly defined has:
 - a nonstatic data member of class type (or array thereof) with an inaccessible or ambiguous copy constructor, or
 - a base class with an inaccessible or ambiguous copy constructor.

Before the implicitly-declared copy constructor for a class is implicitly defined, all implicitly-declared copy constructors for its direct and virtual base classes and its nonstatic data members shall have been implicitly defined.

- The implicitly-defined copy constructor for class X performs a memberwise copy of its subobjects. The order of copying is the same as the order of initialization of bases and members in a user-defined constructor (see 12.6.2). Each subobject is copied in the manner appropriate to its type:
 - if the subobject is of class type, the copy constructor for the class is used;
 - if the subobject is an array, each element is copied, in the manner appropriate to the element type;
 - if the subobject is of scalar type, the built-in assignment operator is used.

Virtual base class subobjects shall be copied only once by the implicitly-defined copy constructor (see 12.6.2).

A user-declared *copy* assignment operator X::operator= is a non-static member function of class X with exactly one parameter of type X, X&, const X&, volatile X& or const volatile X&. [Note: an overloaded assignment operator must be declared to have only one parameter; see 13.5.3.] [Note: more than one form of copy assignment operator may be declared for a class.] [Note: if a class X only has a copy assignment operator with a parameter of type X&, an expression of type const X cannot be assigned to an object of type X. [Example:

⁹⁴⁾ See 8.5 for more details on direct and copy initialization.

—end example] —end note]

If the class definition does not explicitly declare a copy assignment operator, one is declared *implicitly*. The implicitly-declared copy assignment operator for a class X will have the form

```
X& X::operator=(const X&)
```

if

- each direct base class B of X has a copy assignment operator whose parameter is of type const B&, const volatile B& or B, and
- for all the nonstatic data members of X that are of a class type M (or array thereof), each such class type has a copy assignment operator whose parameter is of type const M&, const volatile M& or M. 95)

Otherwise, the implicitly declared copy constructor will have the form

```
X& X::operator=(X&)
```

The implicitly-declared copy assignment operator for class X has the return type X&; it returns the object for which the assignment operator is invoked, that is, the object assigned to. An implicitly-declared copy assignment operator is an inline public member of its class. Because a copy assignment operator is implicitly declared for a class if not declared by the user, a base class copy assignment operator is always hidden by the copy assignment operator of a derived class (13.5.3).

Box 15

Change: The line above clarifies that an implicitly-declared copy assignment operator is an inline function.

- 11 A copy assignment operator for class X is *trivial* if it is implicitly declared and if
 - each direct base class of X has a trivial copy assignment operator, and
 - for all the nonstatic data members of X that are of class type (or array thereof), each such class type has a trivial copy assignment operator;

otherwise the copy assignment operator is non-trivial.

- An implicitly-declared copy assignment operator is *implicitly defined* when an object of its class type is assigned a value of its class type or a value of a class type derived from its class type. A program is ill-formed if the class for which a copy assignment operator is implicitly defined has:
 - a nonstatic data member of const type, or
 - a nonstatic data member of reference type, or
 - a nonstatic data member of class type (or array thereof) with an inaccessible copy assignment operator,

⁹⁵⁾ This implies that the reference parameter of the implicitly-declared copy assignment operator cannot bind to a volatile lvalue; see C.2.8.

DRAFT: 28 May 1996

or

— a base class with an inaccessible copy assignment operator.

Before the implicitly-declared copy assignment operator for a class is implicitly defined, all implicitly-declared copy assignment operators for its direct base classes and its nonstatic data members shall have been implicitly defined.

- The implicitly-defined copy assignment operator for class X performs memberwise assignment of its subobjects. The direct base classes of X are assigned first, in the order of their declaration in the *base-specifier-list*, and then the immediate nonstatic data members of X are assigned, in the order in which they were declared in the class definition. Each subobject is assigned in the manner appropriate to its type:
 - if the subobject is of class type, the copy assignment operator for the class is used;
 - if the subobject is an array, each element is assigned, in the manner appropriate to the element type;
 - if the subobject is of scalar type, the built-in assignment operator is used.

It is unspecified whether subobjects representing virtual base classes are assigned more than once by the implicitly-defined copy assignment operator. [Example:

```
struct V { };
struct A : virtual V { };
struct B : virtual V { };
struct C : B, A { };
```

it is unspecified whether the virtual base class subobject V is assigned twice by the implicitly-defined copy assignment operator for C. —end example]

- A program is ill-formed if the copy constructor or the copy assignment operator for an object is implicitly used and the special member function is not accessible (11). [*Note:* Copying one object into another using the copy constructor or the copy assignment operator does not change the layout or size of either object.]
- Whenever a class object is copied and the original object and the copy have the same type, if the implementation can prove that either the original object or the copy will never again be used except as the result of an implicit destructor call (12.4), an implementation is permitted to treat the original and the copy as two different ways of referring to the same object and not perform a copy at all. In that case, the object is destroyed at the later of times when the original and the copy would have been destroyed without the optimization. (12.4) [Example:

```
class Thing {
public:
          Thing();
          ~Thing();
          Thing(const Thing&);
          Thing operator=(const Thing&);
          void fun();
};
```

⁹⁶⁾ Because only one object is destroyed instead of two, and one copy constructor is not executed, there is still one object destroyed for each one constructed.

```
void f(Thing t) { }
void g(Thing t) { t.fun(); }
int main()
{
          Thing t1, t2, t3;
          f(t1);
          g(t2);
          g(t3);
          t3.fun();
}
```

Here t1 does not need to be copied when calling f because f does not use its formal parameter again after copying it. Although g uses its parameter, the call to g(t2) does not need to copy t2 because t2 is not used again after it is passed to g. On the other hand, t3 is used after passing it to g so calling g(t3) is required to copy t3.

- When two or more different declarations are specified for a single name in the same scope, that name is said to be *overloaded*. By extension, two declarations in the same scope that declare the same name but with different types are called *overloaded declarations*. Only function declarations can be overloaded; object and type declarations cannot be overloaded.
- When an overloaded function name is used in a call, which overloaded function declaration is being referenced is determined by comparing the types of the arguments at the point of use with the types of the parameters in the overloaded declarations that are visible at the point of use. This function selection process is called *overload resolution* and is defined in 13.3. [Example:

```
double abs(double);
int abs(int);

abs(1);    // call abs(int);
abs(1.0);    // call abs(double);

—end example]
```

13.1 Overloadable declarations

[over.load]

- Not all function declarations can be overloaded. Those that cannot be overloaded are specified here. A program is ill-formed if it contains two such non-overloadable declarations in the same scope. [*Note:* this restriction applies to explicit declarations in a scope, and between such declarations and declarations made through a using-declaration (7.3.3). It does not apply to sets of functions fabricated as a result of name lookup (e.g., because of using-directives) or overload resolution (e.g., for operator functions).
- 2 Certain function declarations cannot be overloaded:
 - Function declarations that differ only in the return type cannot be overloaded.
 - Member function declarations with the same name and the same parameter types cannot be overloaded if any of them is a static member function declaration (9.4). The types of the implicit object parameters constructed for the member functions for the purpose of overload resolution (13.3.1) are not considered when comparing parameter types for enforcement of this rule. In contrast, if there is no static member function declaration among a set of member function declarations with the same name and the same parameter types, then these member function declarations can be overloaded if they differ in the type of their implicit object parameter. [Example: the following illustrates this distinction:

—end example]

- 3 [*Note:* as specified in 8.3.5, function declarations that have equivalent parameter declarations declare the same function and therefore cannot be overloaded:
 - Parameter declarations that differ only in the use of equivalent typedef "types" are equivalent. A typedef is not a separate type, but only a synonym for another type (7.1.3). [Example:

Enumerations, on the other hand, are distinct types and can be used to distinguish overloaded function declarations. [Example:

```
enum E { a };

void f(int i) { /* ... */ }

void f(E i) { /* ... */ }
```

- —end example]
- Parameter declarations that differ only in a pointer * versus an array [] are equivalent. That is, the array declaration is adjusted to become a pointer declaration (8.3.5). Only the second and subsequent array dimensions are significant in parameter types (8.3.4). [Example:

```
f(char*);
f(char[]);    // same as f(char*);
f(char[7]);    // same as f(char*);
f(char[9]);    // same as f(char*);

g(char(*)[10]);
g(char[5][10]);    // same as g(char(*)[10]);
g(char[7][10]);    // same as g(char(*)[10]);
g(char(*)[20]);    // different from g(char(*)[10]);
```

—end example]

— Parameter declarations that differ only in the presence or absence of const and/or volatile are equivalent. That is, the const and volatile type-specifiers for each parameter type are ignored when determining which function is being declared, defined, or called. [Example:

```
int f (int);
int f (const int);  // redeclaration of f (int);
int f (int) { ... }  // definition of f (int)
int f (cInt) { ... }  // error: redefinition of f (int)
```

—end example]

Only the const and volatile type-specifiers at the outermost level of the parameter type specification are ignored in this fashion; const and volatile type-specifiers buried within a parameter type specification are significant and can be used to distinguish overloaded function declarations. ⁹⁷⁾ In particular, for any type T, "pointer to T," "pointer to const T," and "pointer to volatile T" are considered distinct parameter types, as are "reference to T," "reference to const T," and "reference to volatile T."

⁹⁷⁾ When a parameter type includes a function type, such as in the case of a parameter type that is a pointer to function, the const and volatile type-specifiers at the outermost level of the parameter type specifications for the inner function type are also ignored.

— Two parameter declarations that differ only in their default arguments are equivalent. [Example: consider the following:

—end example] —end note]

13.2 Declaration matching

[over.dcl]

1 Two function declarations of the same name refer to the same function if they are in the same scope and have equivalent parameter declarations (13.1). A function member of a derived class is *not* in the same scope as a function member of the same name in a base class. [Example:

```
class B {
public:
    int f(int);
};

class D : public B {
public:
    int f(char*);
};
```

Here D::f(char*) hides B::f(int) rather than overloading it.

—end example]

2 A locally declared function is not in the same scope as a function in a containing scope. [Example:

—end example]

[over.match]

3 Different versions of an overloaded member function can be given different access rules. [Example:

```
class buffer {
private:
    char* p;
    int size;

protected:
    buffer(int s, char* store) { size = s; p = store; }
    // ...

public:
    buffer(int s) { p = new char[size = s]; }
    // ...
};
```

—end example]

13.3 Overload resolution

Overload resolution is a mechanism for selecting the best function to call given a list of expressions that are to be the arguments of the call and a set of *candidate functions* that can be called based on the context of the call. The selection criteria for the best function are the number of arguments, how well the arguments match the types of the parameters of the candidate function, how well (for nonstatic member functions) the object matches the implied object parameter, and certain other properties of the candidate function. [*Note:* the function selected by overload resolution is not guaranteed to be appropriate for the context. Other restrictions, such as the accessibility of the function, can make its use in the calling context ill-formed.]

- 2 Overload resolution selects the function to call in seven distinct contexts within the language:
 - invocation of a function named in the function call syntax (13.3.1.1.1);
 - invocation of a function call operator, a pointer-to-function conversion function, or a reference-to-function conversion function of a class object named in the function call syntax (13.3.1.1.2);
 - invocation of the operator referenced in an expression (13.3.1.2);
 - invocation of a constructor for direct-initialization (8.5) of a class object (13.3.1.3);
 - invocation of a user-defined conversion for copy-initialization (8.5) of a class object (13.3.1.4);
 - invocation of a conversion function for initialization of an object of a nonclass type from an expression of class type (13.3.1.5); and
 - invocation of a conversion function for initialization of a temporary to which a reference (8.5.3) will be directly bound (13.3.1.6).
- Each of these contexts defines the set of candidate functions and the list of arguments in its own unique way. But, once the candidate functions and argument lists have been identified, the selection of the best function is the same in all cases:
 - First, a subset of the candidate functions—those that have the proper number of arguments and meet certain other conditions—is selected to form a set of viable functions (13.3.2).
 - Then the best viable function is selected based on the implicit conversion sequences (13.3.3.1) needed to match each argument to the corresponding parameter of each viable function.
- If a best viable function exists and is unique, overload resolution succeeds and produces it as the result. Otherwise overload resolution fails and the invocation is ill-formed. When overload resolution succeeds, and the best viable function is not accessible (11) in the context in which it is used, the program is ill-formed.

13.3.1 Candidate functions and argument lists

[over.match.funcs]

- The following subclauses describe the set of candidate functions and the argument list submitted to overload resolution in each of the five contexts in which overload resolution is used. The source transformations and constructions defined in these subclauses are only for the purpose of describing the overload resolution process. An implementation is not required to use such transformations and constructions.
- The set of candidate functions can contain both member and non-member functions to be resolved against the same argument list. So that argument and parameter lists are comparable within this heterogeneous set, a member function is considered to have an extra parameter, called the *implicit object parameter*, which represents the object for which the member function has been called. For the purposes of overload resolution, both static and non-static member functions have an implicit object parameter, but constructors do not.
- Similarly, when appropriate, the context can construct an argument list that contains an *implied object* argument to denote the object to be operated on. Since arguments and parameters are associated by position within their respective lists, the convention is that the implicit object parameter, if present, is always the first parameter and the implied object argument, if present, is always the first argument.
- For non-static member functions, the type of the implicit object parameter is "reference to cv X" where X is the class of which the function is a member and cv is the cv-qualification on the member function declaration. [Example: for a const member function of class X, the extra parameter is assumed to have type "reference to const X".] For conversion functions, the function is considered to be a member of the class of the implicit object argument for the purpose of defining the type of the implicit object parameter. For non-conversion functions introduced by a using-declaration into a derived class, the function is considered to be a member of the derived class for the purpose of defining the type of the implicit object parameter. For static member functions, the implicit object parameter is considered to match any object (since if the function is selected, the object is discarded).
- During overload resolution, the implied object argument is indistinguishable from other arguments. The implicit object parameter, however, retains its identity since conversions on the corresponding argument shall obey these additional rules:
 - no temporary object can be introduced to hold the argument for the implicit object parameter;
 - no user-defined conversions can be applied to achieve a type match with it; and
 - even if the implicit object parameter is not const-qualified, an rvalue temporary can be bound to the parameter as long as in all other respects the temporary can be converted to the type of the implicit object parameter.
- Because only one user-defined conversion is allowed in an implicit conversion sequence, special rules apply when selecting the best user-defined conversion (13.3.3, 13.3.3.1). [Example:

—end example]

7

In each case where a candidate is a function template, candidate template functions are generated using template argument deduction (14.8.3, 14.8.2). Those candidates are then handled as candidate functions in the usual way. A given name can refer to one or more function templates and also to a set of overloaded

⁹⁸⁾ The process of argument deduction fully determines the parameter types of the template functions, i.e., the parameters of template functions contain no template parameter types. Therefore the template functions can be treated as normal (non-template) functions for

non-template functions. In such a case, the candidate functions generated from each function template are combined with the set of non-template candidate functions.

13.3.1.1 Function call syntax

1

[over.match.call]

Recall from 5.2.2, that a function call is a postfix-expression, possibly nested arbitrarily deep in parentheses, followed by an optional expression-list enclosed in parentheses:

```
(...(_{opt}\ postfix-expression\ )...)_{opt}\ (expression-list_{opt})
```

Overload resolution is required if the postfix-expression is the name of a function, a function template (14.5.5), an object of class type, or a set of pointers-to-function.

- 2 13.3.1.1.1 and 13.3.1.1.2, respectively, describe how overload resolution is used in the first three cases to determine the function to call.
- The fourth case arises from a postfix-expression of the form &F, where F names a set of overloaded func-3 tions. In the context of a function call, the set of functions named by F shall contain only non-member functions and static member functions ⁹⁹⁾. And in this context using &F behaves the same as using the name F by itself. Thus, (&F) (expression-list_opt) is simply (F) (expression-list_opt), which is discussed in 13.3.1.1.1. (The resolution of &F in other contexts is described in 13.4.)

13.3.1.1.1 Call to named function

[over.call.func]

Of interest in this subclause are only those function calls in which the postfix-expression ultimately con-1 tains a name that denotes one or more functions that might be called. Such a postfix-expression, perhaps nested arbitrarily deep in parentheses, has one of the following forms:

```
postfix-expression:
           postfix-expression . id-expression
           postfix-expression -> id-expression
           primary-expression
```

These represent two syntactic subcategories of function calls: qualified function calls and unqualified function calls.

- 2 In qualified function calls, the name to be resolved is an id-expression and is preceded by an -> or . operator. Since the construct A->B is generally equivalent to (*A). B, the rest of this clause assumes, without loss of generality, that all member function calls have been normalized to the form that uses an object and the . operator. Furthermore, this clause assumes that the *postfix-expression* that is the left operand of the . operator has type "cv T" where T denotes a class $^{100)}$. Under this assumption, the id-expression in the call is looked up as a member function of T following the rules for looking up names in classes (10.2). If a member function is found, that function and its overloaded declarations constitute the set of candidate functions 101). The argument list is the expression-list in the call augmented by the addition of the left operand of the . operator in the normalized member function call as the implied object argument (13.3.1).
- 3 In unqualified function calls, the name is not qualified by an -> or . operator and has the more general form of a primary-expression. The name is looked up in the context of the function call following the normal rules for name lookup (3.4.1). If the name resolves to a non-member function declaration, that function and its overloaded declarations constitute the set of candidate functions ¹⁰²). The argument list is the same as the expression-list in the call. If the name resolves to a nonstatic member function, then the function call is actually a member function call. If the keyword this (9.3.2) is in scope and refers to the class of that

the remainder of overload resolution.

If F names a non-static member function, &F is a pointer-to-member, which cannot be used with the function call syntax.

¹⁰⁰⁾ Note that cv-qualifiers on the type of objects are significant in overload resolution for both Ivalue and class rvalue objects.

Because of the usual name hiding rules, these will all be declared in T or they will all be declared in the same base class of T; see

^{102).} 102) Because of the usual name hiding rules, these will be introduced by declarations or by using directives all found in the same block or all found at namespace scope.

member function, or a derived class thereof, then the function call is transformed into a normalized qualified function call using (*this) as the *postfix-expression* to the left of the . operator. The candidate functions and argument list are as described for qualified function calls above. If the keyword this is not in scope or refers to another class, then name resolution found a static member of some class T. In this case, all overloaded declarations of the function name in T become candidate functions and a contrived object of type T becomes the implied object argument ¹⁰³⁾. The call is ill-formed, however, if overload resolution selects one of the non-static member functions of T in this case.

13.3.1.1.2 Call to object of class type

[over.call.object]

- If the *primary-expression* \mathbb{E} in the function call syntax evaluates to a class object of type "cv T", then the set of candidate functions includes at least the function call operators of \mathbb{T} . The function call operators of \mathbb{T} are obtained by ordinary lookup of the name operator() in the context of (\mathbb{E}). operator()
- 2 In addition, for each conversion function declared in T of the form

```
operator conversion-type-id () cv-qualifier;
```

where *conversion-type-id* denotes the type "pointer to function of (P1,...,Pn) returning R" or type "reference to function of (P1,...,Pn) returning R", a *surrogate call function* with the unique name *call-function* and having the form

```
R call-function (conversion-type-id F, P1 a1,...,Pn an) { return F (a1,...,an); }
```

is also considered as a candidate function. Similarly, surrogate call functions are added to the set of candidate functions for each conversion function declared in an accessible base class provided the function is not hidden within T by another intervening declaration ¹⁰⁵⁾.

- If such a surrogate call function is selected by overload resolution, its body, as defined above, will be executed to convert E to the appropriate function and then to invoke that function with the arguments of the call.
- The argument list submitted to overload resolution consists of the argument expressions present in the function call syntax preceded by the implied object argument (E). [Note: when comparing the call against the function call operators, the implied object argument is compared against the implicit object parameter of the function call operator. When comparing the call against a surrogate call function, the implied object argument is compared against the first parameter of the surrogate call function. The conversion function from which the surrogate call function was derived will be used in the conversion sequence for that parameter since it converts the implied object argument to the appropriate function pointer or reference required by that first parameter.] [Example:

—end example]

An implied object argument must be contrived to correspond to the implicit object parameter attributed to member functions during overload resolution. It is not used in the call to the selected function. Since the member functions all have the same implicit object parameter, the contrived object will not be the cause to select or reject a function.

¹⁰⁴⁾ Because of the usual name hiding rules, these will all be declared in T or they will all be declared in the same base class of T.

105) Note that this construction can yield candidate call functions that cannot be differentiated one from the other by overload resolution because they have identical declarations or differ only in their return type. The call will be ambiguous if overload resolution cannot select a match to the call that is uniquely better than such undifferentiable functions.

13.3.1.2 Operators in expressions

[over.match.oper]

If no operand of an operator in an expression has a type that is a class or an enumeration, the operator is assumed to be a built-in operator and interpreted according to clause 5. [Note: because ., .*, and :: cannot be overloaded, these operators are always built-in operators interpreted according to clause 5. ?: cannot be overloaded, but the rules in this section are used to determine the conversions to be applied to the second and third operands when they have class or enumeration type (5.16).] [Example:

```
class String {
public:
  String (const String&);
  String (char*);
        operator char* ();
};
String operator + (const String&, const String&);
void f(void)
{
  char* p= "one" + "two"; // ill-formed because neither
                           // operand has user defined type
  int I = 1 + 1;
                           // Always evaluates to 2 even if
                          // user defined types exist which
                           // would perform the operation.
}
```

—end example]

2

If either operand has a type that is a class or an enumeration, a user-defined operator function might be declared that implements this operator or a user-defined conversion can be necessary to convert the operand to a type that is appropriate for a built-in operator. In this case, overload resolution is used to determine which operator function or built-in operator is to be invoked to implement the operator. Therefore, the operator notation is first transformed to the equivalent function-call notation as summarized in Table 8 (where @ denotes one of the operators covered in the specified subclause).

Table 8—relationship	between operator an	d function call notation
	between operator and	u iuncuon can notation

Subclause	Expression	As member function	As non-member function		
13.5.1	@a	(a).operator@ ()	operator@ (a)		
13.5.2	a@b	(a).operator@ (b)	operator@ (a, b)		
13.5.3	a=b	(a).operator= (b)			
13.5.5	a[b]	(a).operator[](b)			
13.5.6	a->	(a).operator-> ()			
13.5.7	a@	(a).operator@ (0)	operator@ (a, 0)		

- For a type T whose fully-qualified name is ::N1::...::Nn::C1::...::Cm::T where each Ni is a namespace name and each Ci is a class name, the fully-qualified namespace name ::N1::...::Nn is called the "namespace of the type T." To look up X in the "context of the namespace of the type T" means to perform the qualified name lookup of ::N1::...::Nn::X (13.3.1.1.1), except that only names actually declared in the namespace are visible. Names made visible by using-directives (7.3.4) in the namespace are not considered.
- For a type T whose fully-qualified name is ::C1::...: Cm::T where each Ci is a class name, to look up X in the "context of the namespace of the type T" means to perform the qualified name lookup of ::X, except that only names actually declared in global scope are visible. Names made visible by using-directives (7.3.4) in global scope are not considered.

- For a unary operator @ with an operand of type T1 or reference to cv T1, and for a binary operator @ with a left operand of type T1 or reference to cv T1 and a right operand of type T2 or reference to cv T2, three sets of candidate functions, designated *member candidates*, *non-member candidates* and *built-in candidates*, are constructed as follows:
 - If T1 is a class type, the set of member candidates is the result of the qualified lookup of T1::operator@(13.3.1.1.1); otherwise, the set of member candidates is empty.
 - The set of non-member candidates is the union of the functions found in the following name lookups:
 - The unqualified operator@ is looked up in the context of the expression according to the usual rules for name lookup except that all member functions are ignored.
 - For each type Z, where Z is a class type representing either T1 or T2, or a direct or indirect base class of one of these types, operator@ is looked up in the context of the namespace of type Z according to the usual rules for name lookup.
 - For each type Z, where Z is an enumeration type representing T1 or T2, operator@ is looked up in the context of the namespace of that type according to the usual rules for name lookup.
 - For the operator ,, the unary operator &, or the operator ->, the built-in candidates set is empty. For all other operators, the built-in candidates include all of the candidate operator functions defined in 13.6 that, compared to the given operator,
 - have the same operator name, and
 - accept the same number of operands, and
 - accept operand types to which the given operand or operands can be converted according to 13.3.3.1.
- 6 For the built-in assignment operators, conversions of the left operand are restricted as follows:
 - no temporaries are introduced to hold the left operand, and
 - no user-defined conversions are applied to the left operand to achieve a type match with the left-most parameter of a built-in candidate.
- 7 For all other operators, no such restrictions apply.
- The set of candidate functions for overload resolution is the union of the member candidates, the non-member candidates, and the built-in candidates. The argument list contains all of the operands of the operator. The best function from the set of candidate functions is selected according to 13.3.2 and 13.3.3. [Example:

9 If a built-in candidate is selected by overload resolution, any class operands are first converted to the appropriate type for the operator. Then the operator is treated as the corresponding built-in operator and interpreted according to clause 5.

¹⁰⁶⁾ If the set of candidate functions is empty, overload resolution is unsuccessful.

- The second operand of operator -> is ignored in selecting an operator-> function, and is not an argument when the operator-> function is called. When operator-> returns, the operator -> is applied to the value returned, with the original second operand. 107)
- If the operator is the operator ,, the unary operator &, or the operator ->, and overload resolution is unsuccessful, then the operator is assumed to be the built-in operator and interpreted according to clause 5.
- 12 [*Note:* the look up rules for operators in expressions are different than the lookup rules for operator function names in a function call, as shown in the following example:

13.3.1.3 Initialization by constructor

[over.match.ctor]

When objects of class type are direct-initialized (8.5), overload resolution selects the constructor. The candidate functions are all the constructors of the class of the object being initialized. The argument list is the *expression-list* within the parentheses of the initializer.

13.3.1.4 Copy-initialization of class by user-defined conversion

[over.match.copy]

- Under the conditions specified in 8.5, as part of a copy-initialization of an object of class type, a user-defined conversion can be invoked to convert an initializer expression to the type of the object being initialized. Overload resolution is used to select the user-defined conversion to be invoked. Assuming that "cv1 T" is the type of the object being initialized, with T a class type, the candidate functions are selected as follows:
 - The converting constructors (12.3.1) of T are candidate functions.
 - When the type of the initializer expression is a class type "cv S", the conversion functions of S and its base classes are considered. Those that are not hidden within S and yield type "cv2 T2", where T2 is the same type as T or is a derived class thereof, and where cv2 is the same cv-qualification as, or lesser cv-qualification than, cv1, are candidate functions. Conversions functions that return "reference to T" return lvalues of type T and are therefore considered to yield T for this process of selecting candidate functions.
- In both cases, the argument list has one argument, which is the initializer expression. [*Note:* this argument will be compared against the first parameter of the constructors and against the implicit object parameter of the conversion functions.]

¹⁰⁷⁾ If the value returned by the operator-> function has class type, this may result in selecting and calling another operator-> function. The process repeats until an operator-> function returns a value of non-class type.

Initialization by conversion function

13.3.1.5 Initialization by conversion function

[over.match.conv]

- Under the conditions specified in 8.5, as part of an initialization of an object of nonclass type, a conversion function can be invoked to convert an initializer expression of class type to the type of the object being initialized. Overload resolution is used to select the conversion function to be invoked. Assuming that "*cv1* T" is the type of the object being initialized, and "*cv* S" is the type of the initializer expression, with S a class type, the candidate functions are selected as follows:
 - The conversion functions of S and its base classes are considered. Those that are not hidden within S and yield type "cv2 T" or a type that can be converted to type "cv2 T" via a standard conversion sequence (13.3.3.1.1), for any cv2 that is the same cv-qualification as, or lesser cv-qualification than, cv1, are candidate functions. Conversion functions that return a nonclass type "cv2 T" are considered to yield cv-unqualified T for this process of selecting candidate functions. Conversions functions that return "reference to T" return lvalues of type T and are therefore considered to yield T for this process of selecting candidate functions.
- The argument list has one argument, which is the initializer expression. [*Note*: this argument will be compared against the implicit object parameter of the conversion functions.]

13.3.1.6 Initialization by conversion function for direct reference binding [over.match.ref]

- Under the conditions specified in 8.5.3, a reference can be bound directly to an Ivalue that is the result of applying a conversion function to an initializer expression. Overload resolution is used to select the conversion function to be invoked. Assuming that "cv1 T" is the underlying type of the reference being initialized, and "cv S" is the type of the initializer expression, with S a class type, the candidate functions are selected as follows:
 - The conversion functions of S and its base classes are considered. Those that are not hidden within S and yield type "reference to cv2 T2", where T2 is the same type as T or is a derived class thereof, and where cv2 is the same cv-qualification as, or lesser cv-qualification than, cv1, are candidate functions.
- The argument list has one argument, which is the initializer expression. [*Note:* this argument will be compared against the implicit object parameter of the conversion functions.]

13.3.2 Viable functions [over.match.viable]

- From the set of candidate functions constructed for a given context (13.3.1), a set of viable functions is chosen, from which the best function will be selected by comparing argument conversion sequences for the best fit (13.3.3). The selection of viable functions considers relationships between arguments and function parameters other than the ranking of conversion sequences.
- 2 First, to be a viable function, a candidate function shall have enough parameters to agree in number with the arguments in the list.
 - If there are *m* arguments in the list, all candidate functions having exactly *m* parameters are viable.
 - A candidate function having fewer than *m* parameters is viable only if it has an ellipsis in its parameter list (8.3.5). For the purposes of overload resolution, any argument for which there is no corresponding parameter is considered to "match the ellipsis" (13.3.3.1.3).
 - A candidate function having more than m parameters is viable only if the (m+1)-st parameter has a default argument (8.3.6). For the purposes of overload resolution, the parameter list is truncated on the right, so that there are exactly m parameters.
- Second, for F to be a viable function, there shall exist for each argument an *implicit conversion sequence* (13.3.3.1) that converts that argument to the corresponding parameter of F. If the parameter has reference type, the implicit conversion sequence includes the operation of binding the reference, and the fact that a reference to non-const cannot be bound to an rvalue can affect the viability of the function (see

 $[\]overline{108}$ According to 8.3.6, parameters following the (m+1)-st parameter must also have default arguments.

13-12 Overloading DRAFT: 28 May 1996 13.3.2 Viable functions

13.3.3.1.4).

13.3.3 Best Viable Function

[over.match.best]

- Let ICS*i*(F) denote the implicit conversion sequence that converts the *i*-th argument in the list to the type of the *i*-th parameter of viable function F. 13.3.3.1 defines the implicit conversion sequences and 13.3.3.2 defines what it means for one implicit conversion sequence to be a better conversion sequence or worse conversion sequence than another. Given these definitions, a viable function F1 is defined to be a *better* function than another viable function F2 if for all arguments *i*, ICS*i*(F1) is not a worse conversion sequence than ICS*i*(F2), and then
 - for some argument j, $ICS_j(F1)$ is a better conversion sequence than $ICS_j(F2)$, or, if not that,
 - F1 is a non-template function and F2 is a template function, or, if not that,
 - F1 and F2 are template functions with the same signature, and the function template for F1 is more specialized than the template for F2 according to the partial ordering rules described in 14.5.5.2, or, if not that,
 - the context is an initialization by user-defined conversion (see 8.5, 13.3.1.5, and 13.3.1.6) and the standard conversion sequence from the return type of F1 to the destination type (i.e., the type of the entity being initialized) is a better conversion sequence than the standard conversion sequence from the return type of F2 to the destination type. [*Example*:

—end example]

- If there is exactly one viable function that is a better function than all other viable functions, then it is the one selected by overload resolution; otherwise the call is ill-formed ¹⁰⁹.
- 3 [Example:

The algorithm for selecting the best viable function is linear in the number of viable functions. Run a simple tournament to find a function W that is not worse than any opponent it faced. Although another function F that W did not face might be at least as good as W, F cannot be the best function because at some point in the tournament F encountered another function G such that F was not better than G. Hence, W is either the best function or there is no best function. So, make a second pass over the viable functions to verify that W is better than all other functions.

```
void Fcn(const int*, short);
void Fcn(int*, int);
int i;
short s = 0;
void f() {
               // is ambiguous because
 Fcn(&i, s);
                // &i -> int* is better than &i -> const int*
                // but s -> short is also better than s -> int
 Fcn(&i, 1L); // calls Fcn(int*, int), because
                // &i -> int* is better than &i -> const int*
                // and 1L -> short and 1L -> int are indistinguishable
 Fcn(&i,'c'); // calls Fcn(int*, int), because
                                                                          // &i -> int* is better than &i -> const int*
                // and 'c' -> int is better than 'c' -> short
                                                                          }
```

13.3.3.1 Implicit conversion sequences

[over.best.ics]

- An *implicit conversion sequence* is a sequence of conversions used to convert an argument in a function call to the type of the corresponding parameter of the function being called. The sequence of conversions is an implicit conversion as defined in 4, which means it is governed by the rules for initialization of an object or reference by a single expression (8.5, 8.5.3).
- Implicit conversion sequences are concerned only with the type, cv-qualification, and lvalue-ness of the argument and how these are converted to match the corresponding properties of the parameter. Other properties, such as the lifetime, storage class, alignment, or accessibility of the argument and whether or not the argument is a bit-field are ignored. So, although an implicit conversion sequence can be defined for a given argument-parameter pair, the conversion from the argument to the parameter might still be ill-formed in the final analysis.
- Except in the context of an initialization by user-defined conversion (13.3.1.5), a well-formed implicit conversion sequence is one of the following forms:
 - a standard conversion sequence (13.3.3.1.1),
 - a user-defined conversion sequence (13.3.3.1.2), or
 - an ellipsis conversion sequence (13.3.3.1.3).
- In the context of an initialization by user-defined conversion (i.e., when considering the argument of a user-defined conversion function; see 13.3.1.5), only standard conversion sequences and ellipsis conversion sequences are allowed.
- When initializing a reference, the operation of binding the reference to an object or temporary occurs after any conversion. The binding operation is not a conversion, but it is considered to be part of a standard conversion sequence, and it can affect the rank of the conversion sequence. See 13.3.3.1.4.
- In all contexts, when converting to the implicit object parameter or when converting to the left operand of an assignment operation only standard conversion sequences that create no temporary object for the result are allowed.
- If no conversions are required to match an argument to a parameter type, the implicit conversion sequence is the standard conversion sequence consisting of the identity conversion (13.3.3.1.1).

- 8 If no sequence of conversions can be found to convert an argument to a parameter type or the conversion is otherwise ill-formed, an implicit conversion sequence cannot be formed.
- If several different sequences of conversions exist that each convert the argument to the parameter type, the implicit conversion sequence is a sequence among these that is not worse than all the rest according to 13.3.3.2¹¹⁰. If that conversion sequence is not better than all the rest and a function that uses such an implicit conversion sequence is selected as the best viable function, then the call will be ill-formed because the conversion of one of the arguments in the call is ambiguous.
- The three forms of implicit conversion sequences mentioned above are defined in the following subclauses.

13.3.3.1.1 Standard conversion sequences

[over.ics.scs]

- Table 9 summarizes the conversions defined in clause 4 and partitions them into four disjoint categories: Lvalue Transformation, Qualification Adjustment, Promotion, and Conversion. [*Note:* these categories are orthogonal with respect to lvalue-ness, cv-qualification, and data representation: the Lvalue Transformations do not change the cv-qualification or data representation of the type; the Qualification Adjustments do not change the lvalue-ness or data representation of the type; and the Promotions and Conversions do not change the lvalue-ness or cv-qualification of the type.]
- [Note: As described in 4, a standard conversion sequence is either the Identity conversion by itself (that is, no conversion) or consists of one to three conversions from the other four categories. At most one conversion from each category is allowed in a single standard conversion sequence. If there are two or more conversions in the sequence, the conversions are applied in the canonical order: **Lvalue Transformation**, **Promotion** or **Conversion**, **Qualification Adjustment**. —*end note*]
- Each conversion in Table 9 also has an associated rank (Exact Match, Promotion, or Conversion). These are used to rank standard conversion sequences (13.3.3.2). The rank of a conversion sequence is determined by considering the rank of each conversion in the sequence and the rank of any reference binding (13.3.3.1.4). If any of those has Conversion rank, the sequence has Conversion rank; otherwise, if any of those has Promotion rank, the sequence has Promotion rank; otherwise, the sequence has Exact Match rank.

If it were not for this rule, f(A) would be eliminated as a viable function for the call f(B) causing overload resolution to select f(C) as the function to call even though it is not clearly the best choice. On the other hand, if an f(B) were to be declared then f(B) would resolve to that f(B) because the exact match with f(B) is better than any of the sequences required to match f(A).

This rule prevents a function from becoming non-viable because of an ambiguous conversion sequence for one of its parameters. Consider this example,

Table 9—conversions

Conversion	Category	Rank	Subclause
No conversions required	Identity	Exact Match	
Lvalue-to-rvalue conversion	Lvalue Transformation		4.1
Array-to-pointer conversion			4.2
Function-to-pointer conversion			4.3
Qualification conversions	Qualification Adjustment		4.4
Integral promotions	Promotion	Promotion	4.5
Floating point promotion			4.6
Integral conversions	Conversion	Conversion	4.7
Floating point conversions			4.8
Floating-integral conversions			4.9
Pointer conversions			4.10
Pointer to member conversions			4.11
Boolean conversions			4.12

13.3.3.1.2 User-defined conversion sequences

[over.ics.user]

- A user-defined conversion sequence consists of an initial standard conversion sequence followed by a user-defined conversion (12.3) followed by a second standard conversion sequence. If the user-defined conversion is specified by a constructor (12.3.1), the initial standard conversion sequence converts the source type to the type required by the argument of the constructor. If the user-defined conversion is specified by a conversion function (12.3.2), the initial standard conversion sequence converts the source type to the implicit object parameter of the conversion function.
- The second standard conversion sequence converts the result of the user-defined conversion to the target type for the sequence. Since an implicit conversion sequence is an initialization, the special rules for initialization by user-defined conversion apply when selecting the best user-defined conversion for a user-defined conversion sequence (see 13.3.3 and 13.3.3.1).
- If the user-defined conversion is specified by a template conversion function, the second standard conversion sequence must have exact match rank.
- 4 A conversion of an expression of class type to the same class type is given Exact Match rank, and a conversion of an expression of class type to a base class of that type is given Conversion rank, in spite of the fact that a copy constructor (i.e., a user-defined conversion function) is called for those cases.

13.3.3.1.3 Ellipsis conversion sequences

[over.ics.ellipsis]

An ellipsis conversion sequence occurs when an argument in a function call is matched with the ellipsis parameter specification of the function called.

13.3.3.1.4 Reference binding

[over.ics.ref]

- 1 The operation of binding a reference is not a conversion, but for the purposes of overload resolution it is considered to be part of a standard conversion sequence (specifically, it is the last step in such a sequence).
- A standard conversion sequence cannot be formed if it requires binding a reference to non-const to an rvalue (except when binding an implicit object parameter; see the special rules for that case in 13.3.1). [Note: this means, for example, that a candidate function cannot be a viable function if it has a non-const reference parameter (other than the implicit object parameter) and the corresponding argument is a temporary or would require one to be created to initialize the reference (see 8.5.3).]

*

- Other restrictions on binding a reference to a particular argument do not affect the formation of a standard conversion sequence, however. [Example: a function with a "reference to int" parameter can be a viable candidate even if the corresponding argument is an int bit-field. The formation of implicit conversion sequences treats the int bit-field as an int lvalue and finds an exact match with the parameter. If the function is selected by overload resolution, the call will nonetheless be ill-formed because of the prohibition on binding a non-const reference to a bit-field (8.5.3).
- A reference binding in general has no effect on the rank of a standard conversion sequence, but there are two exceptions:
 - the binding of a reference to a (possibly cv-qualified) class to an expression of a (possibly cv-qualified) class derived from that class gives the overall standard conversion sequence Conversion rank. [Example:

- —end example]
 - the binding of a reference to an expression that is *reference-compatible with added qualification* influences the rank of a standard conversion; see 13.3.3.2 and 8.5.3.

13.3.3.2 Ranking implicit conversion sequences

[over.ics.rank]

*

- This clause defines a partial ordering of implicit conversion sequences based on the relationships better conversion sequence and better conversion. If an implicit conversion sequence S1 is defined by these rules to be a better conversion sequence than S2, then it is also the case that S2 is a worse conversion sequence than S1. If conversion sequence S1 is neither better than nor worse than conversion sequence S2, S1 and S2 are said to be indistinguishable conversion sequences.
- When comparing the basic forms of implicit conversion sequences (as defined in 13.3.3.1)
 - a standard conversion sequence (13.3.3.1.1) is a better conversion sequence than a user-defined conversion sequence or an ellipsis conversion sequence, and
 - a user-defined conversion sequence (13.3.3.1.2) is a better conversion sequence than an ellipsis conversion sequence (13.3.3.1.3).
- Two implicit conversion sequences of the same form are indistinguishable conversion sequences unless one of the following rules apply:
 - Standard conversion sequence S1 is a better conversion sequence than standard conversion sequence
 S2 if
 - S1 is a proper subsequence of S2, or, if not that,
 - the rank of S1 is better than the rank of S2 (by the rules defined below), or, if not that,
 - S1 and S2 differ only in their qualification conversion and they yield types identical except for cv-qualifiers and S2 adds all the cv-qualifiers that S1 adds (and in the same places) and S2 adds yet more cv-qualifiers than S1, [Example:

```
int f(const int *);
int f(int *);
int i;
int j = f(&i);    // Calls f(int *)
```

- —end example] or if not that,
 - S1 and S2 are reference bindings (8.5.3) and the references initialized have the same type except for

Ranking implicit conversion sequences

cv-qualifiers and S2 adds all the cv-qualifiers that S1 adds (and in the same places) and S2 adds yet more cv-qualifiers than S1. [Example:

```
int f(const int &);
int f(int &);
int g(const int &);
int g(int);
int i;
int j = f(i);
                // Calls f(int &)
int k = q(i);
                // ambiguous
class X {
public:
   void f() const;
   void f();
};
void g(const X& a, X b)
    a.f();
                 // Calls X::f() const
   b.f();
                 // Calls X::f()
```

- —end example]
- User-defined conversion sequence U1 is a better conversion sequence than another user-defined conversion sequence U2 if they contain the same user-defined conversion operator or constructor and if the second standard conversion sequence of U1 is better than the second standard conversion sequence of U2. [Example:

- —end example]
- 4 Standard conversions are ordered by their ranks: an Exact Match is a better conversion than a Promotion, which is a better conversion than a Conversion. Two conversions with the same rank are indistinguishable unless one of the following rules applies:
 - A conversion that is not a conversion of a pointer, or pointer to member, to bool is better than another conversion that is such a conversion.
 - If class B is derived directly or indirectly from class A, conversion of B* to A* is better than conversion of B* to void*, and conversion of A* to void* is better than conversion of B* to void*.
 - If class B is derived directly or indirectly from class A and class C is derived directly or indirectly from B.
 - conversion of C* to B* is better than conversion of C* to A*, [Example:

```
struct A {};
struct B : public A {};
struct C : public B {};
C *pc;
int f(A *);
int f(B *);
int i = f(pc); // Calls f(B *)
```

—end example]

- binding of an expression of type C to a reference of type B& is better than binding an expression of type C to a reference of type A&,
- conversion of A::* to B::* is better than conversion of A::* to C::*,
- conversion of C to B is better than conversion of C to A,
- conversion of B* to A* is better than conversion of C* to A*,
- binding of an expression of type B to a reference of type A& is better than binding an expression of type C to a reference of type A&,
- conversion of B::* to C::* is better than conversion of A::* to C::*, and
- conversion of B to A is better than conversion of C to A.

[*Note:* it is necessary to compare conversions with different target types in the context of an initialization by user-defined conversions; see 13.3.3.]

13.4 Address of overloaded function

[over.over]

- A use of an overloaded function name without arguments is resolved in certain contexts to a function, a pointer to function or a pointer to member function for a specific function from the overload set. The function selected is the one whose type matches the target type required in the context. It is required that exactly one function matches the target type. The target can be
 - an object or reference being initialized (8.5, 8.5.3),
 - the left side of an assignment (5.17),
 - a parameter of a function (5.2.2),
 - a parameter of a user-defined operator (13.5),
 - the return value of a function, operator function, or conversion (6.6.3), or
 - an explicit type conversion (5.2.3, 5.2.9, 5.4).

The overloaded function name can be preceded by the & operator. An overloaded function name shall not be used without arguments in contexts other than those listed.

- If the name is a function template, template argument deduction is done (14.8.2), and if the argument deduction succeeds, the deduced template arguments are used to generate a single template function, which is added to the set of overloaded functions considered.
- Non-member functions and static member functions match targets of type "pointer-to-function" or "reference-to-function." Nonstatic member functions match targets of type "pointer-to-member-function;" the function type of the pointer to member is used to select the member function from the set of overloaded member functions. If a nonstatic member function is selected, the reference to the overloaded function name is required to have the form of a pointer to member as described in 5.3.1. [Example:

```
int f(double);
int f(int);
int (*pfd)(double) = &f;
                         // selects f(double)
int (*pfi)(int) = &f;
                         // selects f(int)
int (*pfe)(...) = &f;
                         // error: type mismatch
int (\&rfi)(int) = f;
                         // selects f(int)
int (&rfd)(double) = f;
                         // selects f(double)
void q() {
  (int (*)(int))&f;
                            // cast expression as selector
}
```

The initialization of pfe is ill-formed because no f() with type int(...) has been defined, and not because of any ambiguity. For another example,

—end example]

- 4 [*Note*: if f() and g() are both overloaded functions, the cross product of possibilities must be considered to resolve f(&g), or the equivalent expression f(g).]
- 5 [*Note:* there are no standard conversions (4) of one pointer-to-function type into another. In particular, even if B is a public base of D, we have

```
D* f();
B* (*p1)() = &f;  // error

void g(D*);
void (*p2)(B*) = &g;  // error

—end note]
```

13.5 Overloaded operators

[over.oper]

A function declaration having one of the following *operator-function-ids* as its name declares an *operator function*. An operator function is said to *implement* the operator named in its *operator-function-id*.

[Note: the last two operators are function call (5.2.2) and subscripting (5.2.1). The operators new[], delete[], (), and [] are formed from more than one token.]

2 Both the unary and binary forms of

+ - * &

can be overloaded.

3 The following operators cannot be overloaded:

. .* :: ?:

nor can the preprocessing symbols # and ## (16).

4 Operator functions are usually not called directly; instead they are invoked to evaluate the operators they implement (13.5.1 - 13.5.7). They can be explicitly called, however, using the *operator-function-id* as the name of the function in the function call syntax (5.2.2). [Example:

```
complex z = a.operator+(b); // complex z = a+b;
void* p = operator new(sizeof(int)*n);
```

—end example]

- The allocation and deallocation functions, operator new, operator new[], operator delete and operator delete[], are described completely in 3.7.3. The attributes and restrictions found in the rest of this section do not apply to them unless explicitly stated in 3.7.3.
- An operator function shall either be a non-static member function or be a non-member function and have at least one parameter whose type is a class, a reference to a class, an enumeration, or a reference to an enumeration. It is not possible to change the precedence, grouping, or number of operands of operators. The meaning of the operators =, (unary) &, and , (comma), predefined for each type, can be changed for specific class and enumeration types by defining operator functions that implement these operators. Operator functions are inherited in the same manner as other base class functions, but because an instance of operator= is automatically constructed for each class (12.8, 13.5.3), operator= is never inherited by a class from its bases.
- The identities among certain predefined operators applied to basic types (for example, $++a \equiv a+=1$) need not hold for operator functions. Some predefined operators, such as +=, require an operand to be an Ivalue when applied to basic types; this is not required by operator functions.
- An operator function cannot have default arguments (8.3.6), except where explicitly stated below. Operator functions cannot have more or fewer parameters than the number required for the corresponding operator, as described in the rest of this subclause.
- 9 Operators not mentioned explicitly below in 13.5.3 to 13.5.7 act as ordinary unary and binary operators obeying the rules of section 13.5.1 or 13.5.2.

13.5.1 Unary operators [over.unary]

- A prefix unary operator shall be implemented by a non-static member function (9.3) with no parameters or a non-member function with one parameter. Thus, for any prefix unary operator @, @x can be interpreted as either x.operator@() or operator@(x). If both forms of the operator function have been declared, the rules in 13.3.1.2 determine which, if any, interpretation is used. See 13.5.7 for an explanation of the postfix unary operators ++ and --.
- The unary and binary forms of the same operator are considered to have the same name. [*Note:* consequently, a unary operator can hide a binary operator from an enclosing scope, and vice versa.]

13.5.2 Binary operators [over.binary]

A binary operator shall be implemented either by a non-static member function (9.3) with one parameter or by a non-member function with two parameters. Thus, for any binary operator @, x@y can be interpreted as either x.operator@(y) or operator@(x,y). If both forms of the operator function have been declared, the rules in 13.3.1.2 determines which, if any, interpretation is used.

13.5.3 Assignment [over.ass]

- An assignment operator shall be implemented by a non-static member function with exactly one parameter. Because a copy assignment operator operator is implicitly declared for a class if not declared by the user (12.8), a base class assignment operator is always hidden by the copy assignment operator of the derived class.
- Any assignment operator, even the copy assignment operator, can be virtual. [*Note:* for a derived class D with a base class B for which a virtual copy assignment has been declared, the copy assignment operator in D does not override B's virtual copy assignment operator. [*Example:*

13.5.3 Assignment DRAFT: 28 May 1996 Overloading 13–21

```
struct B {
       virtual int operator= (int);
       virtual B& operator= (const B&);
};
struct D : B {
       virtual int operator= (int);
       virtual D& operator= (const B&);
};
D dobj1;
D dobj2;
B* bptr = &dobj1;
void f() {
       bptr->operator=(99);    // calls D::operator(int)
       *bptr = 99;
                              // ditto
       bptr->operator=(dobj2); // calls D::operator(const B&)
       *bptr = dobj2; // ditto
                             // calls implicitly-declared
       dobj1 = dobj2;
                              // D::operator(const D&)
}
```

—end example] —end note]

1

1

13.5.4 Function call [over.call]

operator() shall be a non-static member function with an arbitrary number of parameters. It can have default arguments. It implements the function call syntax

```
postfix-expression ( expression-list_{opt} )
```

where the *postfix-expression* evaluates to a class object and the possibly empty *expression-list* matches the parameter list of an operator() member function of the class. Thus, a call x(arg1,...) is interpreted as x.operator()(arg1,...) for a class object x of type T if T::operator()(T1, T2, T3) exists and if the operator is selected as the best match function by the overload resolution mechanism (13.3.3).

13.5.5 Subscripting [over.sub]

operator[] shall be a non-static member function with exactly one parameter. It implements the subscripting syntax

```
postfix-expression [ expression ]
```

Thus, a subscripting expression x[y] is interpreted as x.operator[](y) for a class object x of type T if T::operator[](T1) exists and if the operator is selected as the best match function by the overload resolution mechanism (13.3.3).

13.5.6 Class member access

[over.ref]

1 operator-> shall be a non-static member function taking no parameters. It implements class member access using ->

```
postfix-expression -> id-expression
```

An expression $x\rightarrow m$ is interpreted as $(x.operator\rightarrow ())\rightarrow m$ for a class object x of type T if $T::operator\rightarrow ()$ exists and if the operator is selected as the best match function by the overload resolution mechanism (13.3).

1

13.5.7 Increment and decrement

[over.inc]

The user-defined function called operator++ implements the prefix and postfix ++ operator. If this function is a member function with no parameters, or a non-member function with one parameter of class or enumeration type, it defines the prefix increment operator ++ for objects of that type. If the function is a member function with one parameter (which shall be of type int) or a non-member function with two parameters (the second of which shall be of type int), it defines the postfix increment operator ++ for objects of that type. When the postfix increment is called as a result of using the ++ operator, the int argument will have value zero. [11] [Example:

```
class X {
public:
   const X& operator++(); // prefix ++a
   const X& operator++(int); // postfix a++
};
class Y {
public:
};
const Y&
          operator++(Y&);
                              // prefix ++b
         operator++(Y&, int); // postfix b++
const Y&
void f(X a, Y b)
               // a.operator++();
    ++a;
               // a.operator++(0);
   a++;
    ++b;
               // operator++(b);
   b++;
               // operator++(b, 0);
   a.operator++();  // explicit call: like ++a;
   a.operator++(0);  // explicit call: like a++;
                     // explicit call: like ++b;
   operator++(b);
    operator++(b, 0); // explicit call: like b++;
}
```

—end example]

2 The prefix and postfix decrement operators -- are handled analogously.

13.6 Built-in operators

[over.built]

- 1 The candidate operator functions that represent the built-in operators defined in clause 5 are specified in this subclause. These candidate functions participate in the operator overload resolution process as described in 13.3.1.2 and are used for no other purpose.
- [Note: since built-in operators take only operands with non-class type, and operator overload resolution occurs only when an operand expression originally has class or enumeration type, operator overload resolution can resolve to a built-in operator only when an operand has a class type that has a user-defined conversion to a non-class type appropriate for the operator, or when an operand has an enumeration type that can be converted to a type appropriate for the operator. Also note that the candidate operator functions given in this section are in some cases more permissive than the built-in operators themselves. As described in 13.3.1.2, after a built-in operator is selected by overload resolution the expression is subject to the requirements for the built-in operator given in clause 5, and therefore to any additional semantic constraints given there.

Calling operator++ explicitly, as in expressions like a operator++(1,2), has no special properties: the arguments to operator++ are 1 and 2.

- In this section, the term *promoted integral type* is used to refer to those integral types which are preserved by integral promotion (including e.g. int and long but excluding e.g. char). Similarly, the term *promoted arithmetic type* refers to promoted integral types plus floating types. [*Note:* in all cases where a promoted integral type or promoted arithmetic type is required, an operand of enumeration type will be acceptable by way of the integral promotions.]
- For every pair (T, VQ), where T is an arithmetic or enumeration type, and VQ is either volatile or empty, there exist candidate operator functions of the form

```
VQ T\& operator++(VQ T\&);

T operator++(VQ T\&, int);
```

For every pair (T, VQ), where T is an enumeration type or an arithmetic type other than bool, and VQ is either volatile or empty, there exist candidate operator functions of the form

```
VQ T \& 	ext{operator--}(VQ T \&);
T 	ext{operator--}(VQ T \&, int);
```

For every pair (T, VQ), where T is a cv-qualified or cv-unqualified complete object type, and VQ is either volatile or empty, there exist candidate operator functions of the form

```
T^*VQ& operator++(T^*VQ&);

T^*VQ& operator--(T^*VQ&);

T^* operator++(T^*VQ&, int);

T^* operator--(T^*VQ&, int);
```

For every cv-qualified or cv-unqualified complete object type *T*, there exist candidate operator functions of the form

```
T& operator*(T*);
```

8 For every function type T, there exist candidate operator functions of the form

```
T& operator*(T*);
```

9 For every type *T*, there exist candidate operator functions of the form

```
T^* operator+(T^*);
```

For every promoted arithmetic type T, there exist candidate operator functions of the form

```
T operator+(T); T operator-(T);
```

11 For every promoted integral type T, there exist candidate operator functions of the form

```
T operator~(T);
```

For every quintuple (C1, C2, T, CV1, CV2), where C2 is a class type, C1 is the same type as C2 or is a derived class of C2, T is a complete object type or a function type, and CV1 and CV2 are cv-qualifier-seqs, there exist candidate operator functions of the form

```
CV12 T& operator->*(CV1 C1*, CV2 T C2::*);
```

where CV12 is the union of CV1 and CV2.

For every pair of promoted arithmetic types L and R, there exist candidate operator functions of the form

*

```
operator*(L, R);
LR
LR
        operator/(L, R);
        operator+(L, R);
LR
        operator-(L, R);
LR
        operator<(L, R);
bool
bool
        operator>(L, R);
        operator<=(L, R);
bool
        operator>=(L, R);
bool
        operator==(L, R);
bool
bool
        operator!=(L, R);
```

where LR is the result of the usual arithmetic conversions between types L and R.

For every pair of types *T* and *I*, where *T* is a cv-qualified or cv-unqualified complete object type and *I* is a promoted integral type, there exist candidate operator functions of the form

```
T^* operator+(T^*, I);

T_{\&} operator[](T^*, I);

T^* operator-(T^*, I);

T^* operator+(I, T^*);

T_{\&} operator[](I, T^*);
```

For every T, where T is a pointer to complete object type, there exist candidate operator functions of the form T^{112}

```
ptrdiff_t operator-(T, T);
```

For every pointer type *T*, there exist candidate operator functions of the form

```
bool operator<(T, T);
bool operator>(T, T);
bool operator>=(T, T);
bool operator>=(T, T);
bool operator==(T, T);
bool operator!=(T, T);
```

For every pointer to member type T, there exist candidate operator functions of the form

```
bool operator==(T, T);
bool operator!=(T, T);
```

18 For every pair of promoted integral types L and R, there exist candidate operator functions of the form

```
LR operator% (L, R); LR operator& (L, R); LR operator^ (L, R); LR operator (L, R); L operator< (L, R); L operator>>(L, R);
```

where LR is the result of the usual arithmetic conversions between types L and R.

For every triple (L, VQ, R), where L is an arithmetic or enumeration type, VQ is either volatile or empty, and R is a promoted arithmetic type, there exist candidate operator functions of the form

```
VQ L\& operator=(VQ L\&, R);

VQ L\& operator*=(VQ L\&, R);

VQ L\& operator/=(VQ L\&, R);

VQ L\& operator+=(VQ L\&, R);

VQ L\& operator-=(VQ L\&, R);
```

For every pair (T, VQ), where T is any type and VQ is either volatile or empty, there exist candidate operator functions of the form

```
T*VQ\& operator=(T*VQ\&, T*);
```

For every pair (T, VQ), where T is a pointer to member type and VQ is either volatile or empty, there exist candidate operator functions of the form

```
VQ T\& operator=(VQ T\&, T);
```

For every triple (T, VQ, I), where T is a cv-qualified or cv-unqualified complete object type, VQ is either volatile or empty, and I is a promoted integral type, there exist candidate operator functions of the form

```
T*VQ\& operator+=(T*VQ\&, I);

T*VQ\& operator-=(T*VQ\&, I);
```

For every triple (L, VQ, R), where L is an integral or enumeration type, VQ is either volatile or empty, and R is a promoted integral type, there exist candidate operator functions of the form

```
\begin{array}{lll} VQ\,L\& & \text{operator}\$=(\,VQ\,L\&\,,\,\,R\,)\,; \\ VQ\,L\& & \text{operator}<<=(\,VQ\,L\&\,,\,\,R\,)\,; \\ VQ\,L\& & \text{operator}>=(\,VQ\,L\&\,,\,\,R\,)\,; \\ VQ\,L\& & \text{operator}\$=(\,VQ\,L\&\,,\,\,R\,)\,; \\ VQ\,L\& & \text{operator}^*=(\,VQ\,L\&\,,\,\,R\,)\,; \\ VQ\,L\& & \text{operator}\,|=(\,VQ\,L\&\,,\,\,R\,)\,; \\ \end{array}
```

There also exist candidate operator functions of the form

```
bool operator!(bool);
bool operator&&(bool, bool);
bool operator||(bool, bool);
```

For every pair (T, CVQ), where T is a scalar, array, function, or class type, and CVQ is const, volatile, const volatile, or empty, there exist candidate operator functions of the form

```
\mathit{CVQT} operator?(bool, \mathit{CVQT}%, \mathit{CVQT}%);
```

[*Note:* as with all these descriptions of candidate functions, this declaration serves only to describe the built-in operator for purposes of overload resolution. The operator "?" cannot be overloaded.]

For every pair of promoted arithmetic types L and R, there exist candidate operator functions of the form

```
LR operator?(bool, L, R);
```

1

1

ı

1

where LR is the result of the usual arithmetic conversions between types L and R.

For every type *T*, where *T* is a pointer or pointer-to-member type, there exist candidate operator functions of the form

```
T operator?(bool, T, T);
```

For every pair (T, CVQ), where T is a class type and CVQ is const, volatile, const volatile, or empty, there exist candidate operator functions of the form

```
CVOT operator?(bool, CVOT, CVOT);
```

14 Templates

[temp]

1

3

Box 16

Template Compilation Model

In Santa Cruz, X3J16 were in favour of specifying the model for compilation of templates by removing support from the WP for "separate compilation" of function templates. However, no consensus could be reached within WG21 on this issue. It was agreed to add the proposed working paper wording from N0875 = 96-0057 into the WP as editorial boxes pending a definite vote in Stockholm based on further technical evaluation of both models.

Two subsequent editorial boxes appear (in 14.7.2 and 14.6.4) detailing the changes that would be required if the vote in Stockholm formally adopts N0875 = 96-0057. Each box is clearly labeled "Template Compilation Model" (like this introductory box).

A template defines a family of types or functions.

template-declaration: template < template-parameter-list > declaration

template-parameter-list: template-parameter template-parameter-list , template-parameter

The *declaration* in a *template-declaration* shall declare or define a function or a class, define a static data member of a class template, define a member function or a member class of a class template, or define a member template of a class. A *template-declaration* is a *declaration*. A *template-declaration* is also a definition if its *declaration* defines a function, a class, or a static data member.

- A *template-declaration* can appear only as a namespace scope or class scope declaration. In a function template declaration, the *declarator-id* shall be a *template-name* (i.e., not a *template-id*). [*Note:* in a class template declaration, if the *declarator-id* is a *template-id*, the declaration declares a class template partial specialization (14.5.4).]
- A template name may have linkage (3.5). A template, a template explicit specialization (14.7.3), a class template partial specialization, or a guiding declaration (14.8.4) shall not have C linkage. If the linkage of one of these is something other than C or C++, the behavior is implementation-defined. Template definitions shall obey the one definition rule (3.2).
- The name of a class template shall not be declared to refer to any other template, class, function, object, enumeration, enumerator, namespace, or type in the same scope (3.3). Except that a function template can be overloaded either by (non-template) functions with the same name or by other function templates with the same name (14.8.3), a template name declared in namespace scope to have external linkage shall be unique in that namespace.

14.1 Template parameters

[temp.param]

1 The syntax for *template-parameters* is:

template-parameter:

```
type-parameter\\ parameter-declaration type-parameter:\\ class\ identifier_{opt}\\ class\ identifier_{opt}=\ type-id\\ typename\ identifier_{opt}\\ typename\ identifier_{opt}=\ type-id\\ template\ < template-parameter-list\ >\ class\ identifier_{opt}\\ template\ < template-parameter-list\ >\ class\ identifier_{opt}=\ template-name
```

There is no semantic difference between class and typename in a *template-parameter*. typename followed by an *unqualified-id* names a template type parameter. typename followed by a *qualified-name* denotes the type in a non-type *parameter-declaration*. A storage class shall not be specified in a *template-parameter* declaration. [*Note:* a template parameter may be a class template. For example,

—end note]

A type-parameter defines its identifier to be a type-name (if declared with class or typename) or template-name (if declared with template) in the scope of the template declaration. [Note: because of the name look up rules, a template-parameter that could be interpreted as either a non-type template-parameter or a type-parameter (because its identifier is the name of an already existing class) is taken as a type-parameter. For example,

Here, the template f has a *type-parameter* called T, rather than an unnamed non-type *template-parameter* of class T.

- 3 A non-type *template-parameter* shall have one of the following (optionally *cv-qualified*) types:
 - integral type, accepting an integral constant expression as an argument,
 - enumeration type, accepting an integral constant expression as an argument,
 - pointer to object, accepting an address constant expression designating a named object with external linkage,
 - reference to object, accepting an Ivalue expression designating a named object with external linkage,
 - pointer to function, accepting an expression of type pointer to function designating a function with external linkage,
 - reference to function, accepting an Ivalue expression designating a function with external linkage,

- pointer to member, accepting an address constant expression designating a named member of a class.
- 4 [*Note:* other types are disallowed either explicitly below or implicitly by the rules governing the form of *template-arguments* (14.3).] The top-level *cv-qualifiers* on the *template-parameter* are ignored when determining its type.
- A non-type non-reference *template-parameter* is not an Ivalue. It shall not be assigned to or in any other way have its value changed. A non-type non-reference *template-parameter* cannot have its address taken. When a non-type non-reference *template-parameter* is used as an initializer for a reference, a temporary is always used. [*Example*:

```
template<const X& x, int i> void f()
{
    i++; // error: change of template-parameter value
    &x; // ok
    &i; // error: address of non-reference template-parameter
    int& ri = i; // error: non-const reference bound to temporary
    const int& cri = i; // ok: const reference bound to temporary
}
—end example]
```

A non-type *template-parameter* shall not be of type void. A non-type *template-parameter* shall not be of floating type. [*Example*:

—end example]

7 The notion of "array type decay" does not apply to template-parameters. [Example:

```
template<int a[5]> struct S { /* ... */ };
int v[5];
int* p = v;
S<v> x; // fine
S y; // error
```

—end example]

- A default template-argument is a type, value, or template specified after = in a template-parameter. A default template-argument may be specified for both a type and non-type template-parameter. A default template-argument may be specified in a class template declaration or a class template definition. A default template-argument shall not be specified in a function template declaration or a function template definition. The set of default template-arguments available for use with a template in a translation unit shall be provided by the first declaration of the template in that translation unit.
- 9 If a *template-parameter* has a default *template-argument*, all subsequent *template-parameters* shall have a default *template-argument* supplied. [*Example*:

```
template<class T1 = int, class T2> class B; // error
—end example]
```

14.2 Names of template specializations

[temp.names]

1 A template specialization (14.7) can be referred to by a *template-id*:

```
template-id:
template-name < template-argument-list >
```

```
template-name:
          identifier
template-argument-list:
           template-argument
           template-argument-list, template-argument
template-argument:
           assignment-expression
           type-id
           template-name
```

[Note: the name look up rules (3.4) are used to associate the use of a name with a template declaration; that is, to identify a name as a template-name.]

- 2 For a template-name to be explicitly qualified by the template arguments, the name must be known to refer to a template.
- After name look up (3.4) finds that a name is a template-name, if this name is followed by a <, the < is 3 always taken as the beginning of a template-argument-list and never as a name followed by the less-than operator. When parsing a template-id, the first non-nested > is taken as the end of the template-argumentlist rather than a greater-than operator. [Example:

```
template<int i> class X { /* ... */ };
               x1; // syntax error
X < 1 > 2 >
X<(1>2)>
               x2; // ok
template<class T> class Y { /* ... */ };
Y < X < 1 > x3; // ok
Y<X<6>> 1> >
             x4; // ok: Y < X < (6>>1) > >
```

—end example]

14-4 Templates

When the name of a member template specialization appears after . or -> in a postfix-expression, or after 4 :: in a qualified-id that explicitly depends on a template-argument (14.6.2), the member template name must be prefixed by the keyword template. Otherwise the name is assumed to name a non-template. [Example:

```
class X {
public:
        template<size_t> X* alloc();
};
void f(X* p)
        X* p1 = p->alloc<200>();
                // ill-formed: < means less than</pre>
        X* p2 = p->template alloc<200>();
                 // fine: < starts explicit qualification
}
```

—end example]

- 5 If a name prefixed by the keyword template in this way is not the name of a member function template, the program is ill-formed.
- 6 A template-id that names a class template specialization is a class-name (9).

14.3 Template arguments

[temp.arg]

1 The types of the *template-arguments* specified in a *template-id* shall match the types specified for the template in its *template-parameter-list*. [Example:

```
template<class T> class Array {
        T* v;
        int sz;
public:
        explicit Array(int);
        T& operator[](int);
        T& elem(int i) { return v[i]; }
        // ...
};
Array<int> v1(20);
typedef complex<double> dcomplex; // complex is a standard
                                   // library template
Array<dcomplex> v2(30);
Array<dcomplex> v3(40);
v1[3] = 7;
v2[3] = v3.elem(4) = dcomplex(7,8);
```

—end example] If the use of a template-argument gives rise to an ill-formed construct in the implicit instantiation of a template specialization, the instantiation is ill-formed.

In a *template-argument*, an ambiguity between a *type-id* and an expression is resolved to a *type-id*. [Example:

```
template<class T> void f();
template<int I> void f();

void g()
{
     f<int()>(); // ``int()'' is a type-id: call the first f()
}
```

—end example]

A template-argument for a non-type non-reference template-parameter shall be an integral constant-expression of integral type, the address of an object or a function with external linkage, or a non-overloaded pointer to member. The address of an object or function shall be expressed as &f, plain f (for function only), or &X::f where f is the function or object name. In the case of &X::f, X shall be a (possibly qualified) name of a class and f the name of a static member of X. A pointer to member shall be expressed as &X::m where X is a (possibly qualified) name of a class and m is the name of a non-static member of X. In particular, a string literal (2.13.4) is not an acceptable template-argument because a string literal is an object with internal linkage. [Example:

—end example]

Addresses of array elements and of non-static class members shall not be used as *template-arguments*. [*Example:*

```
template<int* p> class X { };
int a[10];
struct S { int m; static int s; } s;

X<&a[2]> x3; // error: address of array element
X<&s.m> x4; // error: address of non-static member
X<&s.s> x5; // error: &S::s must be used
X<&S::s> x6; // ok: address of static member

--end example]
```

A non-type *template-parameter* that is a reference shall not be bound to a temporary, an unnamed lvalue, or a named lvalue that does not have external linkage. [*Example*:

```
template<const int& CRI> struct B { /* ... */ };

B<1> b2; // error: temporary required for template argument
  int c = 1;
  B<c> b1; // ok

—end example]
```

Standard conversions (4) are applied to an expression used as a *template-argument* for a non-type *template-parameter* to bring it to the type of its corresponding *template-parameter*. [Example:

```
template<const int* pci> struct X { /* ... */ };
int ai[10];
X<ai> xi; // array to pointer and qualification conversions

struct Base { /* ... */ };
struct Derived : Base { /* ... */ };
template<Base& b> struct Y { /* ... */ };
Derived d;
Y<d> yd; // derived to base conversion
—end example]
```

An argument to a non-type *template-parameter* of pointer to function type shall have exactly the type specified by the *template-parameter*. [*Note:* this allows selection from a set of overloaded functions.] [*Example:*

```
void f(char);
void f(int);

template<void (*pf)(int)> struct A { /* ... */ };

A<&f> a; // selects f(int)

—end example]
```

If a declaration acquires a function type through a *template-argument* of function type and this causes a declaration that does not use the syntactic form of a function declarator to have function type, the program is ill-formed. [*Example:*

—end example]

8

A local type, a type with no linkage or an unnamed type shall not be used as a *template-argument* for a template *type-parameter*. [Example:

```
void f()
{
          struct S { /* ... */ };

          X<S> x3; // error: local type used as template-argument
}
—end example]
```

For a *template-argument* of class type, the template definition has no special access rights to the inaccessible members of the template argument type. The name of a *template-argument* shall be accessible at the point where it is used as a *template-argument*. [Example:

—end example]

When default *template-arguments* are used, a *template-argument* list can be empty. In that case the empty <> brackets shall still be used as the *template-argument-list*. [Example:

```
template<class T = char> class String;
String<>* p; // ok: String<char>
String* q; // syntax error
```

—end example]

An explicit destructor call (12.4) for an object that has a type that is a class template specialization may explicitly specify the *template-arguments*. [Example:

—end example]

14.4 Type equivalence

[temp.type]

Two *template-ids* refer to the same class or function if their template names are identical, they refer to the same template, their type *template-arguments* are the same type and, their non-type *template-arguments* have identical values. [*Example:*

```
template<class E, int size> class buffer { /* ... */ };
buffer<char,2*512> x;
buffer<char,1024> y;
```

declares x and y to be of the same type, and

14-8 Templates DRAFT: 28 May 1996 14.4 Type equivalence

```
template<class T, void(*err_fct)()> class list { /* ... */ };
list<int,&error_handler1> x1;
list<int,&error_handler2> x2;
list<int,&error_handler2> x3;
list<char,&error_handler2> x4;
```

declares x = 2 and x = 3 to be of the same type. Their type differs from the types of x = 1 and x = 4.

14.5 Template declarations

[temp.decls]

A *template-id*, that is, the *template-name* followed by a *template-argument-list* shall not be specified in the declaration of a primary template declaration. [*Example*:

```
template<class T1, class T2, int I> class A<T1, T2, I> { }; // error
template<class T1, int I> void sort<T1, I>(T1 data[I]); // error
```

—end example] [Note: however, this syntax is allowed in class template partial specializations (14.5.4).]

14.5.1 Class templates

[temp.class]

- A class *template* defines the layout and operations for an unbounded set of related types. [*Example:* a single class template List might provide a common definition for list of int, list of float, and list of pointers to Shapes.]
- 2 [Example: An array class template might be declared like this:

```
template<class T> class Array {
    T* v;
    int sz;
public:
    explicit Array(int);
    T& operator[](int);
    T& elem(int i) { return v[i]; }
    // ...
};
```

The prefix template <class T> specifies that a template is being declared and that a *type-name* T will be used in the declaration. In other words, Array is a parameterized type with T as its parameter.

When a member function, a member class, a static data member or a member template of a class template is defined outside of the class template definition, the names of template parameters used in the definition of the member may be different from the template parameter names used in the class template definition. The template argument list following the class template name in the member definition shall name the parameters in the same order as the one used in the member template parameter list. [Example:

```
template<class T1, class T2> struct A {
     void f1();
     void f2();
};

template<class T2, class T1> void A<T2,T1>::f1() { } //ok
    template<class T2, class T1> void A<T1,T2>::f2() { } //error

--end example]
```

Box 17

Gibbons feels that the above sentence and example are no longer applicable after resolution 6.31 from N0890 = 96-0059, that is the following should now be legal:

```
template<class T2, class T1> void A::f1() { } //ok
```

Corfield is not convinced that was the intent of Core III and that we should make an explicit decision on this (it seems the right thing to do).

14.5.1.1 Member functions of class templates

[temp.mem.func]

- A member function of a class template is implicitly a member function template with the *template-parameters* of its class template as its *template-parameters*.
- A member function template may be defined outside of the class template definition in which it is declared. [*Example*:

```
template<class T> class Array {
    T* v;
    int sz;
public:
    explicit Array(int);
    T& operator[](int);
    T& elem(int i) { return v[i]; }
    // ...
};
```

declares three function templates. The subscript function might be defined like this:

```
template<class T> T& Array<T>::operator[](int i)
{
    if (i<0 || sz<=i) error("Array: range error");
    return v[i];
}</pre>
```

The *template-argument* for Array<T>::operator[]() will be determined by the Array to which the subscripting operation is applied.

14.5.1.2 Member classes of class templates

—end note]

[temp.mem.class]

- A member class of a class template is implicitly a class template with the *template-parameters* of its class template as its *template-parameters*.
- A member class template may be defined outside the class template definition in which it is declared. [*Note:* the member class template must be defined before the first use of the member which requires an instantiation (14.7.1). For example,

```
template<class T> struct A {
        class B;
};
A<int>::B* b1; // ok: requires A to be defined but not A::B
template<class T> class A<T>::B { };
A<int>::B b2; // ok: requires A::B to be defined
```

14.5.1.3 Static data members of class templates

[temp.static]

A static data member of a class template is implicitly a static data member template with the *template-parameters* of its class template as its *template-parameters*. A template definition for such a static data member may be provided in a namespace scope enclosing the definition of the static member's class template. [*Example*:

```
template<class T> class X {
        static T s;
};
template<class T> T X<T>::s = 0;
```

—end example]

14.5.2 Member templates

[temp.mem]

A template can be declared within a class or class template; such a template is called a member template. A member template can be defined within or outside its class definition or class template definition. A member template of a class template that is defined outside of its class template definition shall be specified with the *template-parameters* of the class template followed by the *template-parameters* of the member template. [*Example:*

—end example]

A local class shall not have member templates. A member function template shall not be virtual. A destructor shall not be a member template.

3 Access control rules apply to member template names (11).

14.5.3 Friends [temp.friend]

A friend function of a class template can be a function template or an ordinary (non-template) function. [Example:

Here, next_time() and task<int> become friends of all task classes, and each task has appropriately typed functions preempt() and prmt() as friends. The preempt functions might be defined as a template as follows

```
template<class T> task<T>* preempt(task<T>* t) { /* ... */ }
—end example]
```

A friend template may be declared within a non-template class. A friend function template may be defined within a non-template class. In these cases, all specializations of the class or function template are friends of the class granting friendship. [Example:

A member of a class template may be declared to be a friend of a non-template class. In this case, the corresponding member function of every specialization of the class template is a friend of the class granting friendship. [Example:

4 [*Note:* a friend declaration can add a name to an enclosing scope (14.6.5).]

14.5.4 Class template partial specializations

[temp.class.spec]

A *primary* class template declaration is one in which the class template name is an identifier. A template declaration in which the class template name is a *template-id*, is a *partial specialization* of the class template named in the *template-id*. A partial specialization of a class template provides an alternative definition of the template that is used instead of the primary definition when the arguments in a specialization match those given in the partial specialization (14.5.4.1). The primary template shall be declared before any specializations of that template. If a template is partially specialized then that partial specialization shall be declared before the first use of that partial specialization that would cause an implicit instantiation to take place, in every translation unit in which such a use occurs. Each class template partial specialization is a distinct template and definitions shall be provided for the members of a template partial specialization (14.5.4.3).

2 [Example:

2

The first declaration declares the primary (unspecialized) class template. The second and subsequent declarations declare partial specializations of the primary template.]

The template parameters are specified in the angle bracket enclosed list that immediately follows the keyword template. For partial specializations, the template argument list is explicitly written immediately following the class template name. For primary templates, this list is implicitly described by the template parameter list. Specifically, the order of the template arguments is the sequence in which they appear in the template parameter list. [Example: the template argument list for the primary template in the example above is <T1, T2, I>.] [Note: the template argument list shall not be specified in the primary template declaration. For example,

```
template<class T1, class T2, int I> class A<T1, T2, I> { }; // error
```

—end note]

- A non-type argument is non-specialized if it is the name of a non-type parameter. All other non-type arguments are specialized.
- Within the argument list of a class template partial specialization, the following restrictions apply:
 - A partially specialized non-type argument expression shall not involve a template parameter of the specialization. [Example:

```
template <int I, int J> struct B {};
template <int I> struct B<I, I*2> {}; // error
```

- —end example]
- The type of a specialized non-type argument shall not depend on another type parameter of the specialization. [Example:

```
template <class T, T t> struct C {};
template <class T> struct C<T, 1>; // error
```

- —end example]
- The argument list of the specialization shall not be identical to the implicit argument list of the primary template.

6

Box 18

Unruh: it seems that the following partial specialization should be ill-formed but the above restrictions do not seem to apply:

```
template<int I> struct A<int(*)[I+5], int, 5> {};
```

Corfield: Perhaps the fix is to change the second bullet to say: "The type of a specialized argument shall not...". I am uncomfortable with "depend on" being used here anyway, given that we have such a poor definition of that phrase.

The template parameter list of a specialization shall not contain default template argument values. 112)

14.5.4.1 Matching of class template partial specializations

[temp.class.spec.match]

- When a class template is used in a context that requires an instantiation of the class, it is necessary to determine whether the instantiation is to be generated using the primary template or one of the partial specializations. This is done by matching the template arguments of the class template specialization with the template argument lists of the partial specializations.
 - If exactly one matching specialization is found, the instantiation is generated from that specialization.
 - If more than one matching specialization is found, the partial order rules (14.5.4.2) are used to determine whether one of the specializations is more specialized than the others. If none of the specializations is more specialized than all of the other matching specializations, then the use of the class template is ambiguous and the program is ill-formed.
 - If no matches are found, the instantiation is generated from the primary template.
- A partial specialization matches a given actual template argument list if the template arguments of the partial specialization can be deduced from the actual template argument list (14.8.2). [Example:

There is no way in which they could be used.

Matching of class template partial specializations

```
A<int, int, 1> a1; // uses #1
A<int, int*, 1> a2; // uses #2, T is int, I is 1
A<int, char*, 5> a3; // uses #4, T is char
A<int, char*, 1> a4; // uses #5, T1 is int, T2 is char, I is 1
A<int*, int*, 2> a5; // ambiguous: matches #3 and #5
```

—end example]

- A non-type template argument can also be deduced from the value of an actual template argument of a non-type parameter of the primary template. [Example: the declaration of a 2 above.]
- In a type name that refers to a class template specialization, (e.g., A<int, int, 1>) the argument list must match the template parameter list of the primary template. The template arguments of a specialization are deduced from the arguments of the primary template.

14.5.4.2 Partial ordering of class template specializations

[temp.class.order]

- 1 For two class template partial specializations, the first is at least as specialized as the second if:
 - the type arguments of the first template's argument list are at least as specialized as those of the second template's argument list using the ordering rules for function templates (14.5.5.2), and
 - each non-type argument of the first template's argument list is at least as specialized as that of the second template's argument list.
- A non-type argument is at least as specialized as another non-type argument if:
 - both are formal arguments, or
 - the first is a value and the second is a formal argument, or
 - both are the same value.
- A class template partial specialization is more specialized than another if, and only if, it is at least as specialized as the other class template partial specialization and that class template partial specialization is not at least as specialized as the first. Otherwise the two class template partial specializations are unordered.

Box 19

Unruh: the following example seems to represent an ordered set of partial specializations but does not appear to be covered by the above rules:

It seems "obvious" that #3 is more specialized than #2.

14.5.4.3 Members of class template specializations

[temp.class.spec.mfunc]

The template parameter list of a member of a class template partial specialization shall match the template parameter list of the class template partial specialization. The template argument list of a member of a class template partial specialization shall match the template argument list of the class template partial specialization. A class template specialization is a distinct template. The members of the class template partial specialization are unrelated to the members of the primary template. Class template partial specialization members that are used in a way that requires a definition shall be defined; the definitions of members of the primary template are never used as definitions for members of a class template partial specialization. An explicit specialization of a member of a class template partial specialization is declared in the same way as an explicit specialization of the primary template. [Example:

```
// primary template
       template<class T, int I> struct A {
               void f();
       };
       template<class T, int I> void A<T,I>::f() { }
       // class template partial specialization
       template<class T> struct A<T,2> {
               void f();
               void g();
               void h();
       };
       // member of class template partial specialization
       template<class T> void A<T,2>::g() { }
       // explicit specialization
       template<> void A<char,2>::h() { }
       int main()
               A<char, 0> a0;
                A<char, 2> a2;
                a0.f(); // ok, uses definition of primary template's member
                a2.g(); // ok, uses definition of
                        // partial specialization's member
                a2.h(); // ok, uses definition of
                        // explicit specialization's member
                a2.f(); // ill-formed, no definition of f for A<T,2>
                        // the primary template is not used here
—end example]
```

14.5.5 Function templates

[temp.fct]

A function template defines an unbounded set of related functions. [*Example*: a family of sort functions might be declared like this:

```
template<class T> class Array { };
template<class T> void sort(Array<T>&);
—end example]
```

14.5.5.1 Function template overloading

[temp.over.link]

1 It is possible to overload function templates so that two different function template specializations have the same type. [*Example*:

—end example]

2

Such specializations are distinct functions and do not violate the one definition rule (3.2).

- The signature of a function template specialization consists of the signature of the function template and of the actual template arguments (whether explicitly specified or deduced).
- 4 The signature of a function template consists of its function signature, its return type and its template parameter list. The names of the template parameters are significant only for establishing the relationship between the template parameters and the rest of the signature.

14.5.5.2 Partial ordering of function templates

[temp.func.order]

- Given two function templates, whether one is more specialized than another can be determined by transforming each template in turn and using argument deduction (14.8.2) to compare it to the other.
- 2 The transformation used is:
 - For each type template parameter, synthesize a unique type and substitute that for each occurrence of that parameter in the function parameter list.
 - For each non-type template parameter, synthesize a unique value of the appropriate type and substitute that for each occurrence of that parameter in the function parameter list.
- Using the transformed function parameter list, perform argument deduction against the other function template. The transformed template is at least as specialized as the other if, and only if, the deduction succeeds and the deduced parameter types are an exact match (so the deduction does not rely on implicit conversions).
- A template is more specialized than another if, and only if, it is at least as specialized as the other template and that template is not at least as specialized as the first. [Example:

```
template<class T> struct A { A(); };
template<class T> void f(T);
template<class T> void f(T*);
template<class T> void f(const T*);
template<class T> void q(T);
template<class T> void g(T&);
template<class T> void h(const T&);
template<class T> void h(A<T>&);
void m() {
        const int *p;
        f(p); // f(const T^*) is more specialized than f(T) or f(T^*)
        float x;
        g(x); // Ambiguous: g(T) or g(T_{\&})
        A<int> z;
        h(z); // h(A<T>\&) is more specialized than h(const T\&)
        const A<int> z2;
        h(z2); // h(const T\&) is called because h(A<T>\&) is not callable
```

—end example]

14.6 Name resolution [temp.res]

A name used in a template is assumed not to name a type unless the applicable name lookup finds a type name or the name is qualified by the keyword typename. [Example:

```
// no B declared here
class X;
template<class T> class Y {
       class Z; // forward declaration of member class
       void f() {
                        // declare pointer to X
               X* a1;
               T* a2;
                        // declare pointer to T
                        // declare pointer to Y
               Y* a3;
                Z* a4;
                        // declare pointer to Z
                typedef typename T::A TA;
               TA* a5; // declare pointer to T's A
               typename T:: A* a6;
                                   // declare pointer to T's A
               T::A* a7; // T::A is not a type name:
                // multiply T:: A by a7
                       // B is not a type name:
               B* a8;
                // multiply B by a8
       }
};
```

—end example]

In a template declaration, a *qualified-id* depends on a *template-parameter* if at least one of the *class-names* in the *qualified-id* is the *template-parameter* or, is a *template-id* in which either the *template-name* or one of the *template-arguments* is the *template-parameter*. A *qualified-name* that refers to a type and that depends on a *template-parameter* shall be prefixed by the keyword typename to indicate that the *qualified-name* denotes a type.

```
elaborated-type-specifier:

. . .

typename :: opt nested-name-specifier identifier full-template-argument-list opt

. . .

full-template-argument-list:

< template-argument-list >
```

```
Box 20
```

3

Unruh: the following example appears to be disallowed:

```
Y<T^*>::B // T is a template-parameter
```

This clearly "depends on" a template-parameter and therefore requires typename.

Corfield/Gibbons: there are other problems with the definition of "depends on" and we need to reformulate | this in purely syntactic terms in order to be able to establish (non-)dependency for phase one name binding without requiring the compiler to perform symbolic manipulation of expressions!

```
template<int I> struct What {
          typedef int C;
};
template<int I> struct How {
          What< false ? I : 0 >::C c;
};
```

If a specialization of a template is instantiated for a set of *template-arguments* such that the *qualified-name* prefixed by typename does not denote a type, the specialization is ill-formed. The usual qualified name lookup (3.4.2) is used to find the *qualified-name* even in the presence of typename. [Example:

*

—end example]

Knowing which names are type names allows the syntax of every template definition to be checked. A diagnostic shall be issued for a syntactically ill-formed template definition. [Note: that means that a diagnostic must be issued even if the template is never instantiated.] No diagnostic shall be issued for a template definition for which a valid specialization can be generated. If no valid specialization can be generated for a syntactically well-formed template definition, and that template is not instantiated, it is unspecified whether or not an implementation is required to issue a diagnostic. [Note: if a template is instantiated, non-syntax errors will be diagnosed according to the other rules in this Standard. Exactly when these errors are diagnosed is a quality of implementation issue.] [Example:

—end example]

6 Three kinds of names can be used within a template definition:

- The name of the template itself, the names of the *template-parameters* (14.1), and names declared within the template itself.
- Names dependent on a *template-argument* (14.6.2) from scopes which are visible at the point of a template instantiation.
- Names from scopes which are visible within the template definition.
- When looking for the declaration of a name used in a template definition, the usual lookup rules (3.4.1) are applied, except that the lookup of names dependent on the template arguments shall be postponed until the actual template argument is known (14.6.2). [Example:

in the example, i is the local variable i declared in printall, cnt is the member cnt declared in Set, * and cout is the standard output stream declared in iostream. However, not every declaration can be found this way; the resolution of some names must be postponed until the actual template-arguments are known. For example, even though the name operator<< is known within the definition of printall() and a declaration of it can be found in <iostream>, the actual declaration of operator<< needed to printp[i] cannot be known until it is known what type T is (14.6.2).

8 If a name can be bound at the point of the template definition and it is not a name that depends on a *template-argument* (as defined in 14.6.2), it will be bound at the template definition point and the binding is not affected by later declarations. [Example:

```
void f(char);
                                                                            template < class T > void g(T t)
        f(1);
                  // f(char)
        f(T(1)); // dependent
        f(t);
                  // dependent
}
void f(int);
void h()
{
                // will cause one call of f(char) followed
                                                                            // by two calls of f(int)
        g('a'); // will cause three calls of f(char)
```

—end example]

14.6.1 Locally declared names

[temp.local]

Within the scope of a class template, the unqualified name of the template, when not followed by <, is equivalent to the name of the template followed by the *template-parameters* enclosed in <>. [*Example:* the constructor for Set can be referred to as Set() or Set<T>().] Other specializations (14.7.3) of the class can be referred to by explicitly qualifying the template name with the appropriate *template-arguments*. [*Example:*

```
—end example]
```

Within the scope of a class template specialization, the name of the specialization is equivalent to the name of the specialization followed by the *template-arguments* enclosed in <>. [Example:

—end example]

2

The scope of a *template-parameter* extends from its point of declaration until the end of its template. A *template-parameter* hides any entity with the same name in the enclosing scope. [*Note:* this implies that a *template-parameter* can be used in the declaration of subsequent *template-parameters* and their default arguments but cannot be used in preceding *template-parameters* or their default arguments. For example,

```
template<class T, T* p, class U = T> class X \{ /* ... */ \}; template<class T> void f(T* p = new T);
```

This also implies that a template-parameter can be used in the specification of base classes. For example,

```
template<class T> class X : public Array<T> \{\ /*\ \dots\ */\ \}; template<class T> class Y : public T \{\ /*\ \dots\ */\ \};
```

The use of a *template-parameter* as a base class implies that a class used as a *template-argument* must be defined and not just declared when the class template is instantiated.]

A *template-parameter* shall not be redeclared within its scope (including nested scopes). A *template-parameter* shall not have the same name as the template name. [*Example:*

```
template<class T, int i> class Y {
    int T; // error: template-parameter redeclared
    void f() {
        char T; // error: template-parameter redeclared
    }
};
template<class X> class X; // error: template-parameter redeclared
```

template-class x> class xi // error: template-parameter redectar

—end example]

In the definition of a member of a class template that appears outside of the class template definition, the name of a member of this template hides the name of a *template-parameter*. [Example:

```
template<class T> struct A {
        struct B { /* ... */ };
        void f();
};

template<class B> void A<B>::f()
{
        B b; // A's B, not the template parameter
}
```

—end example]

Box 21

Gibbons suggests that we make this ill-formed instead of allowing the hiding, in line with the status of redeclaring a function parameter in the outermost block of a function. Similarly, for the hiding with base class members below.

In the definition of a class template or in the definition of a member of such a template that appears outside of the template definition, the name of a base class and, if the base class does not depend on a *template-argument*, the name of a base class member hides the name of a *template-parameter* with the same name. [Example:

14.6.2 Dependent names

[temp.dep]

П

Some names used in a template definition depend on a *template-argument*. Such names are unbound and are looked up at the point of the template instantiation (14.6.4) in both the context of the template definition and the context of the point of instantiation.

Box 22

Corfield: this is a much weaker statement than the previous wording, however this area needs much more work. In particular, we need a complete definition of "depend" based on syntactic form only.

- A dependent name may depend on a *template-argument* either explicitly or implicitly. A name *explicitly depends* on a *template-argument* if
 - the name is a *template-id* in which either the *template-name* or one of the *template-arguments* is a *template-parameter*, or
 - the name is a *qualified-id*, and the name of a qualifier is a *template-parameter* or is a *template-id* which depends on a *template-argument*, or
 - the name is referred to using a class member access (5.2.5) and the type of the object-expression is not known until the *template-argument* is known.

[Example:

```
template<class T> struct X : B<T> {
    typename T::A* pa;
    void f(B<T>* pb) {
        static int i = B<T>::i;
        pb->j++;
    }
};
```

the base class name B<T>, the type name T::A, the names B<T>::i and pb->j explicitly depend on the l template-argument.

A name *implicitly depends* on a *template-argument* if it is a function name used in a function call and the function call would have a different resolution or no resolution if a type, template, or enumerator mentioned in the *template-argument* were missing from the program.

Box 23

Corfield: what is "mentioned"? This needs more work in Core III.

I

4 [Example: this shows a typical dependent operator call:

```
class Horse { /* ... */ };
ostream& operator<<(ostream&,const Horse&);

void hh(Set<Horse>& h)
{
     h.printall();
}
```

In the call of Set<Horse>::printall(), the meaning of the << operator used to print p[i] in the definition of Set<T>::printall() (14.6), is

```
operator<<(ostream&,const Horse&);
```

This function takes an argument of type Horse and is called from a template with a *template-parameter* T for which the *template-argument* is Horse. Because this function depends on a *template-argument*, the call is well-formed.

- 5 [Example: some calls that depend on a template-argument type T are:
 - 1) The function called has a parameter that depends on T according to the type deduction rules (14.8.2). For example, f(T), f(Array<T>), and f(const T*).
 - 2) The type of the actual argument depends on T. For example, f(T(1)), f(t), f(g(t)), and f(&t) assuming that t has the type T.
 - 3) A call is resolved by the use of a conversion to T without either an argument or a parameter of the called function being of a type that depends on T as specified in (1) and (2). For example,

This ill-formed template instantiation uses a function that does not depend on a template-argument:

The call $x \cdot f()$ gives rise to the specialization:

```
void Z<Horse>::f() { g(1); }
```

The call g(1) would call g(int), but since that call does not depend on the template-argument Horse

and because g(int) wasn't in scope at the point of the definition of the template, the call x.f() is ill-formed.

6 On the other hand:

Here, the call y.f() gives rise to the specialization:

```
void Z<int>::f() { g(1); }
```

The call g(1) calls g(int), and since that call depends on the *template-argument* int, the call y.f() is acceptable even though g(int) wasn't in scope at the point of the template definition.

In the definition of a class template or in the definition of a member of such template that appears outside of the template definition, if a base class of this template depends on a *template-argument*, the base class scope is not examined during name look up until the class template is instantiated.

Box 24

Unruh: it appears that names from dependent base classes can only be referenced with qualified names (otherwise they are considered non-dependent names) - we should state this explicitly. Corfield: is this true? I recall the discussions where this was clearly the intent of Core III but it makes some code very unwieldy.

[Example:

```
typedef double A;
template<class T> B {
          typedef int A;
};
template<class T> struct X : B<T> {
          A a;
};
```

X<T>:: a has type double. The type name A binds to the typedef name defined in the global namespace | scope, not to the typedef name defined in the base class B<T>.]

If a *template-argument* is a used as a base class, a member of that class cannot hide a name declared within a template, or a name from the template's enclosing scopes. [*Example:*

The members A::B, A::a, and A::Y of the template argument A do not affect the binding of names in Y<A>.

14.6.3 Non-dependent names

[temp.nondep]

Non-dependent names used in a template definition are found using the usual name lookup and bound at the point they are used. [*Example*:

—end example]

14.6.4 Point of instantiation

[temp.point]

The *point of instantiation* of a template specialization is the point where names dependent on the *template-argument* are bound. That point is in the nearest enclosing namespace scope containing the first use of the template requiring its definition. All names declared in namespace scope that are visible at the point of the first use are visible at the point of instantiation. In particular the name of the class or function that encloses that use is visible at the point of instantiation. [*Note:* this implies that names used in a template definition cannot be bound to local names or class member names from the scope of the template use. They can, however, be bound to names of namespace members. [*Example:*

```
template<class T> class Y {
public:
        void f1() const { g1(1); }
        void f2() const { g2(2); }
        void f3() const { g3(3); }
        void f4() const \{ g4(4); \}
};
void k(const Y<int>& h)
        void g1(int);
        h.fl(); // error: gl(int) called by gl(1) not found
                          local g1() not considered
}
class C {
        void g2(int);
        void m(const Y<int>& h)
                h.f2(); // error: g2(int) called by g2(2) not found
                                  C::g2() not considered
                        //
};
```

- The names of functions declared before the point of instantiation, either from the namespace of the template itself or from the namespace containing the point of instantiation, are used to resolve function names that implicitly depend on the *template-arguments*. Overload resolution is used to choose between functions with the same name in these two namespaces. If a name is found in both namespaces and overload resolution cannot resolve a use, the program is ill-formed.
- 3 [Example:

```
namespace NN {
        void g(int);
        void h(int);
        template<class T> void f(T t)
                g(t);
                h(t);
                k(t);
}
namespace MM {
        void q(double);
        void k(double);
        void m()
        {
                NN::f(1);
                              // indirectly calls NN::g(int),
                              //
                                                   NN::h, and MM::k.
                NN::f(1.0); // indirectly calls MM::g(double),
                              11
                                                   NN::h, and MM::k.
        }
```

—end example]

Each translation unit in which the definition of a template is used in a way that requires an implicit instantiation of a specialization has a point of instantiation for the template. If this causes names used in the template definition to bind to different names in different translation units, the one definition rule (3.2) has been violated and any use of the template is ill-formed. Such violation does not require a diagnostic.

Friend names declared within a class template

14.6.5 Friend names declared within a class template

[temp.inject]

Friend classes or functions can be declared within a class template. When a template is instantiated, the names of its friends are declared as if the specialization had been explicitly declared at its point of instantiation. The names of friend classes or functions of a class template specialization that are first introduced by the friend declarations shall only be used after the template use that caused the instantiation. [Example:

```
// Assume that Y is not yet declared
template<class T> class X {
        friend class Y;
};
Y* py1;
               // ill-formed: Y is not in scope
void g()
        X<C>* pc; // does not cause instantiation
        Y* py2;
                   // ill-formed: Y is not in scope
        X<C> c;
                   // causes instantiation of X<C>, so
                   // names from X<C> can be used
                   // here on
        Y* py3;
                   // ok
Y* py4;
               // ok
```

—end example]

Box 25

Name injection from an implicitly generated template specialization is under debate. That is, it might be banned or restricted.

14.7 Template specialization

[temp.spec]

A class instantiated from a class template is called an instantiated class. A function instantiated from a function template is called an instantiated function. A static data member instantiated from a static data member template is called an instantiated static data member. The act of instantiating a class, function, or static data member from a template is referred to as template instantiation. A class declaration introduced by template<> is called an explicitly specialized class. The name of the class in such a definition shall be a template-id. A function declaration introduced by template<> is called an explicitly specialized function. The name of the function in such a declaration may be a template-id. A static data member declaration introduced by template<> is called an explicitly specialized static data member. The name of the class in such a declaration shall be a template-id.

Box 26

Corfield: I don't think the above wording is quite right for either class member templates or class members of class templates.

[Example:

```
template < class T = int > struct A
        static int x;
};
template<class U> void g(U) { }
template<> struct A<double> { }; // specialize for T == double
template<> struct A<> { };
                                  // specialize for T == int
template<> void g(char) { }
                                  // specialize for U == char
                                  // U is deduced from the parameter type
template<> void g<int>(int) { }
                                 // specialize for U == int
template<> int A<char>::x = 0;
                                  // specialize for T == char
template<> int A <> :: x = 1;
                                  // specialize for T == int
```

—end example]

- An instantiated template specialization can be either implicitly instantiated (14.7.1) for a given argument list or be explicitly instantiated (14.7.2). A specialization is a class, function, or static data member that is either instantiated or explicitly specialized (14.7.3). A template that has been used in a way that requires a specialization of its definition causes the specialization to be implicitly instantiated unless it has been either explicitly instantiated or explicitly specialized.
- No program shall explicitly instantiate any template more than once, both explicitly instantiate and explicitly specialize a template, or specialize a template more than once for a given set of *template-arguments*. An implementation is not required to diagnose a violation of this rule.

Box 27

4

Template Compilation Model

If the definition of a function template or static data member template that is neither explicitly instantiated nor explicitly specialized is not present in every translation unit in which it is used, the results are undefined. [Note: it is expected that violation of this rule will result in a failure to link the program on certain implementations. —end note]

Each class template specialization instantiated from a template has its own copy of any static members. | [Example:

```
template<class T> class X {
         static T s;
         // ...
};
template<class T> T X<T>::s = 0;
X<int> aa;
X<char*> bb;
```

X<int> has a static member s of type int and X<char*> has a static member s of type char*.]

14.7.1 Implicit instantiation

[temp.inst]

Unless a class template specialization has been explicitly instantiated (14.7.2) or explicitly specialized (14.7.3), the class template specialization is implicitly instantiated when the specialization is referenced in a context that requires a completely-defined object type. Unless a function template specialization has been explicitly instantiated or explicitly specialized, the function template specialization is implicitly instantiated when the specialization is referenced in a context that requires a function definition to exist. Unless a static data member template has been explicitly instantiated or explicitly specialized, the static data member template specialization is implicitly instantiated when the specialization is used in a way that requires a definition for the static data member.

ı

2 [Example:

```
template<class T> class Z {
public:
       void f();
        void q();
};
void h()
        Z<int> a;
                      // instantiation of class Z<int> required
                      // instantiation of class Z<char> not
        Z<char>* p;
                      // required
        Z<double>* q; // instantiation of class Z<double>
                      // not required
        a.f(); // instantiation of Z<int>::f() required
        p->g(); // instantiation of class Z<char> required, and
                // instantiation of Z<char>::g() required
}
```

Nothing in this example requires class Z<double>, Z<int>::g(), or Z<char>::f() to be | implicitly instantiated.]

If a class template for which a definition is in scope is used in a way that involves overload resolution, conversion to a base class, or pointer to member conversion, the class template specialization is implicitly instantiated. [Example:

Box 28

—end example]

Unruh believes the above paragraph does not precisely enumerate all the situations in which templates are required to be instantiated.

4 If an implicit instantiation of a class template specialization is required and the template is declared but not defined, the program is ill-formed. [Example:

```
template<class T> class X;

X<char> ch; // error: definition of X required

—end example]
```

If a function template for which a declaration is in scope is used in a way that involves overload resolution, a declaration of a function template specialization is implicitly instantiated (14.8.3).

- An implementation shall not implicitly instantiate a function, non-virtual member function, class or member template that does not require instantiation. It is unspecified whether or not an implementation implicitly instantiates a virtual member function that does not require specialization.
- 7 Implicitly instantiated class template, function, and static data member specializations are placed in the namespace where the template was defined. [Example:

a call of lt.get() from Map<char*,int>::get() would place List<int>::get() in the namespace N rather than in the global namespace.]

- 8 [*Note*: 14.6.4 defines the point of instantiation of a template specialization.]
- 9 If a virtual function is implicitly instantiated, its point of instantiation is immediately following the point of instantiation for its class.
- The point of instantiation for a template used inside another template and not instantiated previous to an instantiation of the enclosing template is immediately before the point of instantiation of the enclosing template.
- There shall be an implementation-defined quantity that specifies the limit on the depth of recursive instantiations. The result of an infinite recursion in instantiation is undefined. [Example:

14.7.2 Explicit instantiation

[temp.explicit]

- 1 A class, function or static data member specialization can be explicitly instantiated from its template.
- 2 The syntax for explicit instantiation is:

```
explicit-instantiation: template declaration
```

where the *unqualified-id* in the *declaration* shall be either a *template-id* or, where all template arguments can be deduced, a *template-name*. [Note: the declaration may declare a *qualified-id*, in which case the *unqualified-id* of the *qualified-id* must be a *template-id*.] [Example:

```
template<class T> class Array { /* ... */ };
template class Array<char>;

template<class T> void sort(Array<T>& v) { /* ... */ }
template void sort(Array<char>&); // argument is deduced here

namespace N {
        template<class T> void f(T&) { }
}
template void N::f<int>(int&);
```

—end example]

A declaration of a function template shall be in scope at the point of an explicit instantiation of the function template. A definition of the class template shall be in scope at the point of the explicit instantiation of the class template. A definition of the static data member template shall be in scope at the point of the explicit instantiation of the static data member template. If the *declaration* names a compiler-generated function, the program is ill-formed.

Box 29

3

4

Template Compilation Model

The definition of a function template or static data member template shall be present in every translation unit in which it is explicitly instantiated.

Box 30

Unruh: should explicit instantiation define exactly one instantiation point? Corfield: this depends on the specification chosen for the template compilation model - in particular, if explicit instantiation defines exactly one instantiation point, what impact would be the impact of removing separate compilation of templates (i.e., how would an implementation know where the single instantiation point was?).

An explicit instantiation of a template specialization is in the scope of the namespace in which the template was defined. [*Example*:

A trailing *template-argument* can be left unspecified in an explicit instantiation of a function template specialization provided it can be deduced from the function argument type (14.8.2). [Example:

```
template<class T> class Array { /* ... */ };
template<class T> void sort(Array<T>& v);

// instantiate sort(Array<int>&) - template-argument deduced
template void sort<>(Array<int>&);
```

—end example]

- 7 The explicit instantiation of a class template specialization implies the instantiation of all of its members not previously explicitly specialized in the translation unit containing the explicit instantiation. A member class of a class template may be explicitly instantiated.
- The usual access checking rules do not apply to explicit instantiations. [*Note:* In particular, the template arguments and names used in the function declarator (including parameter types, return types and exception specifications) may be private types or objects which would normally not be accessible and the template may be a member template or member function which would not normally be accessible.]

14.7.3 Explicit specialization

[temp.expl.spec]

ı

- 1 An explicit specialization of any of the following:
 - function template
 - class template
 - member function of a class template
 - static data member of a class template
 - member class of a class template
 - member class template of a class template
 - member function template of a class template

can be declared by a declaration introduced by template<>; that is:

```
specialization:
    template < > declaration
```

[Example:

```
template<class T> class stream;

template<> class stream<char> { /* ... */ };

template<class T> class Array { /* ... */ };

template<class T> void sort(Array<T>& v) { /* ... */ }

template<> void sort<char*>(Array<char*>&);
```

Given these declarations, stream<char> will be used as the definition of streams of chars; other streams will be handled by class template specializations instantiated from the class template. Similarly, sort<char*> will be used as the sort function for arguments of type Array<char*>; other Array types will be sorted by functions generated from the template.

- 2 Default function arguments shall not be specified in a declaration or a definition of an explicit specialization.
- A declaration of the template being explicitly specialized shall be in scope at the point of declaration of an explicit specialization. If the declaration names a implicitly-declared special member function (12), the program is ill-formed. [*Note:* a declaration, but not a definition of the template is required.] [*Example:*

```
template<> class X<int> { /* ... */ }; // error: X not a template
template<class T> class X;
template<> class X<char*> { /* ... */ }; // fine: X is a template
—end example]
```

4 If a template is explicitly specialized then that specialization shall be declared before the first use of that specialization that would cause an implicit instantiation to take place, in every translation unit in which such a use occurs. [Example:

—end example] If a function, class or static data member template has been explicitly specialized for a *template-argument-list*, no specialization shall be implicitly instantiated for that *template-argument-list*.

A template explicit specialization is in the scope of the namespace in which the template was defined. | [Example:

—end example]

A *template-id* that names a class template explicit specialization that has been declared but not defined can be used exactly like the names of other incompletely-defined classes (3.9). [*Example*:

```
template<class T> class X; // X is a class template
template<> class X<int>;

X<int>* p; // ok: pointer to declared class X<int>
X<int> x; // error: object of incomplete class X<int>
```

—end example]

7

A trailing *template-argument* can be left unspecified in an explicit function template specialization provided it can be deduced from the function argument type. [Example:

```
template<class T> class Array { /* ... */ };
template<class T> void sort(Array<T>& v);

// explicit specialization for sort(Array<int>&)
// with deduces template-argument of type int
template<> void sort(Array<int>&);
```

—end example]

It is possible for a specialization with a given function signature to be instantiated from more than one function template. In such cases, explicit specification of the template arguments must be used to uniquely identify the function template specialization being specialized. [Example:

```
template <class T> void f(T);
template <class T> void f(T*);
template <> void f(int*);  // Ambiguous
template <> void f<int>(int*);  // OK
template <> void f(int);  // OK
```

—end example]

- A function with the same name as a template and a type that exactly matches that of a template specialization is not an explicit specialization (14.8.4).
- An explicit specialization of a function template is inline or static only if it is explicitly declared to be, and independently of whether its function template is. [Example:

```
template<class T> void f(T) { /* ... */ } template<class T> inline T g(T) { /* ... */ } template<> inline void f<>(int) { /* ... */ } // ok: inline template<> int g<>(int) { /* ... */ } // ok: not inline
```

—end example]

- Member function templates, member class templates of non-template classes and class template specializations may be specialized in the same manner as function templates and class templates.
- A specialization of a member function template or member class template of a non-specialized class template is itself a template.
- An explicit specialization of a static data member of a template is a definition if the declaration includes an initializer; otherwise, it is a declaration. [*Note:* there is no syntax for the definition of a static data member of a template that requires default initialization.

```
template<> X Q<int>::x;
```

This is a declaration regardless of whether X can be default initialized (8.5).]

A member template of a class template may be explicitly specialized for a given implicit instantiation of the class template, even if the member template is defined in the class template definition. An explicit specialization of a member template is specified using the template specialization syntax. Default function arguments shall not be supplied in such declarations. [Example:

```
template<class T> struct A {
         void f(T);
         template<class X> void g(T,X);
         void h(T) { }
};

// specialization
template<> void A<int>::f(int);

// out of class member template definition
template<class T> template<class X> void A<T>::g(T,X) { }
```

—end example]

A member template of an explicitly specialized class shall not be implicitly instantiated from the general template. Instead, the member template shall itself be explicitly specialized. [*Example*:

```
template<class T> struct A {
          void f(T) { /* ... */ }
};

template<> struct A<int> {
          void f(int);
};

void h() {
          A<int> a;
          a.f(16); // A<int>::f must be defined somewhere
}

template<> void A<int>::f() { /* ... */ }
```

—end example] Thus, an explicit specialization of a class template implies the declaration of specializations of all of its members. The definition of each such specialized member which is used shall be provided in some translation unit.

14.8 Function template specializations

[temp.fct.spec]

- A function instantiated from a function template is called a function template specialization; so is an explicit specialization of a function template. Template arguments can either be explicitly specified in a call or be deduced (14.8.2) from the function arguments.
- 2 Each function template instantiated from a template has its own copy of any static variable. [Example:

Here f<int>(int*) has a static variable s of type int and f<char*>(char**) has a static variable s of type char*.]

14.8.1 Explicit template argument specification

[temp.arg.explicit]

Template arguments can be specified in a call by qualifying the function template specialization name by the list of *template-arguments* exactly as *template-arguments* are specified in uses of a class template specialization. [Example:

```
template<class T> void sort(Array<T>& v);
    void f(Array<dcomplex>& cv, Array<int>& ci)
{
        sort<dcomplex>(cv); // sort(Array<dcomplex>&)
        sort<int>(ci); // sort(Array<int>&)
}

and

template<class U, class V> U convert(V v);

void g(double d)
{
        int i = convert<int,double>(d); // int convert(double)
        char c = convert<char,double>(d); // char convert(double)
}

—end example]
```

Trailing arguments that can be deduced (14.8.2) may be omitted from the list of explicit *template-arguments*. [Example:

```
template<class X, class Y> X f(Y);
void g()
{
    int i = f<int>(5.6); // Y is deduced to be double
    int j = f(5.6); // ill-formed: X cannot be deduced
}
```

—end example]

Implicit conversions (4) will be performed on a function argument to bring it to the type of the corresponding function parameter if the parameter type is fixed by an explicit specification of a *template-argument*. [Example:

—end example]

14.8.2 Template argument deduction

[temp.deduct]

1 Template arguments that can be deduced from the function arguments of a call need not be explicitly specified. [*Example*:

—end example] [Note: if a template-parameter is only used to represent a function template return type, its corresponding template-argument cannot be deduced and the template-argument must be explicitly specified.]

- Type deduction is done for each function template argument that is not explicitly specified. The type of the parameter of the function template (call it P) is compared to the type of the corresponding argument of the call (call it A), and an attempt is made to find a type for the template type argument, a template for the template template argument or a value for the template non-type argument, that will make P after substitution of the deduced type or value (call that the deduced A) compatible with the call argument. Type deduction is done independently for each parameter/argument pair, and the deduced template argument types, templates and values are then combined. If type deduction cannot be done for any parameter/argument pair, or if for any parameter/argument pair the deduction leads to more than one possible set of deduced types, templates or values, or if different parameter/argument pairs yield different deduced types, templates or values for a given template argument, or if any template argument remains neither deduced nor explicitly specified, template argument deduction fails.
- 3 If P is not a reference type:
 - if A is an array type, the pointer type produced by the array-to-pointer standard conversion (4.2) is used in place of A for type deduction; otherwise,
 - if A is a function type, the pointer type produced by the function-to-pointer standard conversion (4.3) is used in place of A for type deduction; otherwise,
 - if A is a cy-qualified type, the top level cy-qualifiers of A's type are ignored for type deduction.

If P is a cv-qualified type, the top level cv-qualifiers of P's type are ignored for type deduction. If P is a reference type, the type referred to by P is used in place of P for type deduction.

- In general, the deduction process attempts to find template argument values that will make the deduced A identical to A (after the type A is transformed as described above). However, there are three cases that allow a difference:
 - If the original P is a reference type, the deduced A (i.e., the type referred to by the reference) can be more cv-qualified than A.
 - If P is a pointer or pointer to member type, A can be another pointer or pointer to member type that can be converted to the deduced A via a qualification conversion (4.4).
 - If P is a class, and P has the form *class-template-name*<arguments>, A can be a derived class of the deduced A. Likewise, if P is a pointer to a class of the form *class-template-name*<arguments>, A can be a pointer to a derived class pointed to by the deduced A.

These alternatives are considered only if type deduction cannot be done otherwise. If they yield more than one possible deduced A, the type deduction fails. When deducing arguments in the context of taking the address of an overloaded function (13.4), these inexact deductions are not considered.

5 [*Example:* here is an example in which different parameter/argument pairs produce inconsistent template argument deductions:

```
template<class T> void f(T x, T y) { /* ... */ }
struct A { /* ... */ };
struct B : A { /* ... */ };
int g(A a, B b)
{
    f(a,b); // error: T could be A or B
    f(b,a); // error: T could be A or B
    f(a,a); // ok: T is A
    f(b,b); // ok: T is B
}
```

Here is an example where a qualification conversion applies between the argument type on the function call and the deduced template argument type:

```
template<class T> void f(const T*) {}
int *p;
void s()
{
     f(p); // f(const int *)
}
```

Here is an example where the template argument is used to instantiate a derived class type of the corresponding function parameter type:

```
template <class T> struct B { };
template <class T> struct D : public B<T> {};
struct D2 : public B<int> {};
template <class T> void f(B<T>&){}
void main()
{
        D< int> d;
        D2 d2;
        f(d); // calls f(B<int>&)
        f(d2); // calls f(B<int>&)
}
```

—end example]

A template type argument T, a template template argument TT or a template non-type argument i can be deduced if P and A have one of the following forms:

```
Т
cv-list T
Т*
T&
T[integer-constant]
class-template-name<T>
type(*)(T)
T(*)()
T(*)(T)
type T::*
\texttt{T} \ \textit{type} :: *
T (type::*)()
type (T::*)()
type (type::*)(T)
type[i]
class-template-name<i>>
TT<T>
TT<i>
TT<>
```

where (T) represents argument lists where at least one argument type contains a T, and () represents argument lists where no parameter contains a T. Similarly, <T> represents template argument lists where at least one argument contains a T, <i> represents template argument lists where at least one argument contains an i and <> represents template argument lists where no argument contains a T or an i.

Box 31

Corfield: the permissible forms need to be reviewed - the list is not complete and is not a particularly useful way to decide whether a given form is allowed, despite the following text about composition of types.

These forms can be used in the same way as T is for further composition of types. [Example:

```
X<int> (*)(char[6])
```

is of the form

```
class-template-name<T> (*)(type[i])
```

which is a variant of

```
type (*)(T)
```

where type is X<int> and T is char[6].]

- 9 Template arguments cannot be deduced from function arguments involving constructs other than the ones specified above.
- 10 A template type argument cannot be deduced from the type of a non-type *template-argument*. [Example:

```
template<class T, T i> void f(double\ a[10][i]); int v[10][20]; f(v); // error: argument for template-parameter T cannot be deduced
```

—end example]

11 [*Note:* except for reference and pointer types, a major array bound is not part of a function parameter type and cannot be deduced from an argument:

```
template<int i> void f1(int a[10][i]);
template<int i> void f2(int a[i][20]);
template<int i> void f3(int (&a)[i][20]);
```

If, in the declaration of a function template with a non-type *template-parameter*, the non-type *template-parameter* is used in an expression in the function parameter-list, the corresponding *template-argument* shall always be explicitly specified because type deduction would otherwise always fail for such a *template-argument*. [Example:

```
template<int i> class A { /* ... */ }; template<short s> void g(A < s+1>); void k() { A<1> a; g(a); // error: deduction fails for expression s+1 g < 0 > (a); // ok }
```

—end example]

If, in the declaration of a function template with a non-type *template-parameter*, the non-type *template-parameter* is used in an expression in the function parameter-list and, if the corresponding *template-argument* is deduced, the *template-argument* type shall match the type of the *template-parameter* exactly, except that a *template-argument* deduced from an array bound may be of any integral type. [113]

—end example]

A *template-argument* can be deduced from a pointer to function or pointer to member function argument if the set of overloaded functions does not contain function templates and at most one of a set of overloaded functions provides a unique match. [Example:

```
template<class T> void f(void(*)(T,int));
template<class T> void foo(T,int);
void g(int,int);
void g(char,int);
```

¹¹³⁾ Although the *template-argument* corresponding to a *template-parameter* of type bool may be deduced from an array bound, the resulting value will always be true because the array bound will be non-zero.

—end example]

If function *template-arguments* are explicitly specified in a call, they shall be specified in declaration order of their corresponding *template-parameters*. Trailing arguments can be left out of a list of explicit *template-arguments*. [Example:

—end example]

A template *type-parameter* cannot be deduced from the type of a function default argument. [Example:

—end example]

The *template-argument* corresponding to a template *template-parameter* is deduced from the type of the *template-argument* of a class template specialization used in the argument list of a function call. [Example:

```
template <template X<class T> > struct A { };
template <template X<class T> > void f(A<X>) { }
template<class T> struct B { };
A<B> ab;
f(ab); // calls f(A<B>)
```

—end example]

18

If trailing *template-arguments* are left unspecified in a function template explicit instantiation or explicit specialization (14.7.2, 14.7.3), the template arguments can be deduced from the function parameters according to the rules specified in this subclause. [*Note:* a default *template-argument* cannot be specified in a function template declaration or definition; therefore default *template-arguments* cannot be used to influence template argument deduction.]

14.8.3 Overload resolution

[temp.over]

A function template can be overloaded either by (non-template) functions of its name or by (other) function templates of that same name. When a call to that name is written (explicitly, or implicitly using the operator notation), template argument deduction (14.8.2) is performed for each function template to find the template argument values (if any) that can be used with that function template to instantiate a function template specialization that can be invoked with the call arguments. For each function template, if the argument deduction succeeds, the deduced *template-arguments* are used to instantiate a single function template

specialization which is added to the candidate functions set to be used in overload resolution. If, for a given function template, argument deduction fails, no such function is added to the set of candidate functions for that template. The complete set of candidate functions includes all the function templates instantiated in this way and all of the non-template overloaded functions of the same name. The function template specializations are treated like any other functions in the remainder of overload resolution, except as explicitly noted. [114]

2 [Example:

```
template < class T > T max(T a, T b) { return a > b?a:b; };

void f(int a, int b, char c, char d)
{
    int m1 = max(a,b); // max(int a, int b)
        char m2 = max(c,d); // max(char a, char b)
        int m3 = max(a,c); // error: cannot generate max(int,char)
}
```

3 Adding

```
int max(int,int);
```

to the example above would resolve the third call, by providing a function that could be called for $\max(a,c)$ after using the standard conversion of char to int for c.

4 Here is an example involving conversions on a function argument involved in *template-argument* deduction:

```
template<class T> struct B { /* ... */ };
template<class T> struct D : public B<T> { /* ... */ };
template<class T> void f(B<T>&);

void g(B<int>& bi, D<int>& di)
{
    f(bi); // f(bi)
    f(di); // f( (B<int>&)di )
}
```

Here is an example involving conversions on a function argument not involved in *template-parameter* deduction:

—end example]

The parameters of function template specializations contain no template parameter types. The set of conversions allowed on deduced arguments is limited, because the argument deduction process produces function templates with parameters that either match the call arguments exactly or differ only in ways that can be bridged by the allowed limited conversions. Non-deduced arguments allow the full range of conversions.

DRAFT: 28 May 1996

Only the signature of a function template specialization is needed to enter the specialization in a set of candidate functions. Therefore only the function template declaration is needed to resolve a call for which a template specialization is a candidate. [Example:

```
template<class T> void f(T);  // declaration

void g()
{
     f("Annemarie"); // call of f<char*>
}
```

The call of f is well-formed even if the template f is only declared and not defined at the point of the call. The program will be ill-formed unless a specialization for f<char*>, either implicitly or explicitly generated, is present in some translation unit.

Box 32

Unruh: the exact wording may be affected by the choice of template compilation model.

14.8.4 Overloading and template specializations

[temp.over.spec]

П

A function template can be overloaded by a function with the same type as a potentially instantiated function template specialization. [Example:

```
template<class T> T max(T a, T b) { return a>b?a:b; }
int max(int a, int b);
int min(int a, int b);
template<class T> T min(T a, T b) { return a<b?a:b; }</pre>
```

—end example] Such an overloaded function is a specialization but not an explicit specialization. The declaration simply guides the overload resolution.

Box 33

Unruh: it is not clear whether the template declaration must be in scope prior to the declaration of the guiding function.

[*Note*: this implies that a definition of max(int,int) and min(int,int) will be implicitly instantiated from the templates.]

Defining a function with the same name and in the same scope as a template specialization that is used is ill-formed; no diagnostic is required if the template specialization and the function are declared in different translation units. [Example:

```
template<class T> T max(T a, T b) { return a>b?a:b; }
int max(int a, int b) { return a>b?a:b; }

void f(int x, int y)
{
         max(x,y); // error: duplicate definition of max()
}
```

—end example] [Note: if the conversions enabled by an ordinary function declaration are needed, and function max(int,int) needs to be explicitly specialized, both the overloaded function declaration and the declaration for the explicit template specialization can be provided. For example,

Overloading and template specializations

```
template<class T> T max(T a, T b) { return a>b?a:b; }
template<> int max<>(int a, int b) { /* ... */ }

void g(char x, int y)
{
         max(x,y); // error: no exact match, and no conversions allowed
}

int max(int,int);

void f(char x, int y)
{
         max(x,y); // max<int>(int(x),y)
}

-end note]
```

Exception handling provides a way of transferring control and information from a point in the execution of a program to an *exception handler* associated with a point previously passed by the execution. A handler will be invoked only by a *throw-expression* invoked in code executed in the handler's *try-block* or in functions called from the handler's *try-block*.

A try-block is a statement (6). A throw-expression is of type void. A throw-expression is sometimes referred to as a "throw-point." Code that executes a throw-expression is said to "throw an exception;" code that subsequently gets control is called a "handler." [Note: within this clause "try block" is taken to mean both try-block and function-try-block.]

A goto, break, return, or continue statement can be used to transfer control out of a try block or handler, but not into one. When this happens, each variable declared in the try block will be destroyed in the context that directly contains its declaration. [Example:

Here, executing goto lab; will destroy first t2, then t1, assuming the *condition* does not declare a variable. Any exception raised while destroying t2 will result in executing *handler 2*; any exception raised while destroying t1 will result in executing *handler 1*.]

A *function-try-block* associates a *handler-seq* with the *ctor-initializer*, if present, and the *function-body*. An exception thrown during the execution of the initializer expressions in the *ctor-initializer* or during the execution of the *function-body* transfers control to a handler in a *function-try-block* in the same way as an exception thrown during the execution of a *try-block* transfers control to other handlers. [*Example:*

```
int f(int);
class C {
        int i;
        double d;
public:
        C(int, double);
};
C::C(int ii, double id)
try
        i(f(ii)), d(id)
{
        // constructor function body
}
catch (...)
{
        // handles exceptions thrown from the ctor-initializer
        // and from the constructor function body
}
```

—end example]

15.1 Throwing an exception

throw "Help!";

[except.throw]

1 Throwing an exception transfers control to a handler. An object is passed and the type of that object determines which handlers can catch it. [Example:

can be caught by a handler for exceptions of type Overflow

```
try {
    // ...
    f(1.2);
    // ...
}
catch(Overflow& oo) {
    // handle exceptions of type Overflow here
}
```

—end example]

- When an exception is thrown, control is transferred to the nearest handler with an appropriate type; "nearest" means the handler whose try block was most recently entered by the thread of control and not yet exited; "appropriate type" is defined in 15.3.
- A *throw-expression* initializes a temporary object of the static type of the operand of throw, ignoring the top-level *cv-qualifiers* of the operand's type, and uses that temporary to initialize the appropriately-typed variable named in the handler. Except for the restrictions on type matching mentioned in 15.3 and the use of a temporary object, the operand of throw is treated exactly as a function argument in a call (5.2.2) or the operand of a return statement.
- The memory for the temporary copy of the exception being thrown is allocated in an implementation-defined way. The temporary persists as long as there is a handler being executed for that exception. In particular, if a handler exits by executing a throw; statement, that passes control to another handler for the same exception, so the temporary remains. If the use of the temporary object can be eliminated without changing the meaning of the program except for the execution of constructors and destructors associated with the use of the temporary object (12.2), then the exception in the handler can be initialized directly with the argument of the throw expression. When the thrown object is a class object, and the copy constructor used to initialize the temporary copy is not accessible, the program is ill-formed (even when the temporary object could otherwise be eliminated). Similarly, if the destructor for that object is not accessible, the program is ill-formed (even when the temporary object could otherwise be eliminated).
- A *throw-expression* with no operand rethrows the exception being handled without copying it. [*Example:* code that must be executed because of an exception yet cannot completely handle the exception can be written like this:

—end example]

- The exception thrown is the one most recently caught and not finished. An exception is considered caught when initialization is complete for the formal parameter of the corresponding catch clause, or when terminate() or unexpected() is entered due to a throw. An exception is considered finished when the corresponding catch clause exits.
- If no exception is presently being handled, executing a *throw-expression* with no operand calls terminate()(15.5.1).

15.2 Constructors and destructors

[except.ctor]

- As control passes from a throw-point to a handler, destructors are invoked for all automatic objects constructed since the try block was entered. The automatic objects are destroyed in the reverse order of the completion of their construction.
- An object that is partially constructed will have destructors executed only for its fully constructed subobjects. Should a constructor for an element of an automatic array throw an exception, only the constructed
 elements of that array will be destroyed. If the object or array was allocated in a *new-expression* and the *new-expression* does not contain a *new-placement*, the deallocation function
 (_basic.stc.dynamic.deallcoation_, 12.5) is called to free the storage occupied by the object; the deallocation function is chosen as specified in 5.3.4. If the object or array was allocated in a *new-expression* and
 the *new-expression* contains a *new-placement*, the storage occupied by the object is deallocated only if an
 appropriate placement operator delete is found, as specified in 5.3.4.
- The process of calling destructors for automatic objects constructed on the path from a try block to a *throw-expression* is called "*stack unwinding*."

15.3 Handling an exception

[except.handle]

١

- The *exception-declaration* in a *handler* describes the type(s) of exceptions that can cause that handler to be entered. The *exception-declaration* shall not denote an incomplete type. Types shall not be defined in an *exception-declaration*.
- A handler with type T, const T, T&, or const T& is a match for a throw-expression with an object of type E if
 - T and E are the same type (ignoring the top-level *cv-qualifiers*), or
 - T is an unambiguous public base class of E, or
 - T is a pointer type and E is a pointer type that can be converted to T by a standard pointer conversion (4.10) not involving conversions to pointers to private or protected or ambiguous base classes, or a qualification conversion (4.4), or a combination of these two.

Box 34

This implicitly bans handlers of volatile-qualified type. There is no obvious reason for the restriction, but no one has proposed to remove it.

3 [Example:

```
class Matherr { /* ... */ virtual vf(); };
class Overflow: public Matherr { /* ... */ };
class Underflow: public Matherr { /* ... */ };
class Zerodivide: public Matherr { /* ... */ };

void f()
{
    try {
        g();
    }

    catch (Overflow oo) {
        // ...
    }
    catch (Matherr mm) {
        // ...
    }
}
```

Here, the Overflow handler will catch exceptions of type Overflow and the Matherr handler will

catch exceptions of type Matherr and of all types publicly derived from Matherr including exceptions of type Underflow and Zerodivide.

- The handlers for a try block are tried in order of appearance. That makes it possible to write handlers that can never be executed, for example by placing a handler for a derived class after a handler for a corresponding base class.
- A ... in a handler's *exception-declaration* functions similarly to ... in a function parameter declaration; it specifies a match for any exception. If present, a ... handler shall be the last handler for its try block.
- If no match is found among the handlers for a try block, the search for a matching handler continues in a dynamically surrounding try block.
- An exception is considered handled upon entry to a handler. [*Note:* the stack will have been unwound at that point.]
- If no matching handler is found in a program, the function terminate() (15.5.1) is called. Whether or not the stack is unwound before calling terminate() is implementation-defined.
- 9 Referring to any non-static member or base class of an object in the handler for a *function-try-block* of a constructor or destructor for that object results in undefined behavior.
- The fully constructed base classes and members of an object shall be destroyed before entering the handler of a *function-try-block* of a constructor or destructor for that object.
- The scope and lifetime of the parameters of a function or constructor extend into the handlers of a *function-try-block*.
- If the handlers of a *function-try-block* contain a jump into the body of a constructor or destructor, the program is ill-formed.
- 13 If a return statement appears in a handler of *function-try-block* of a constructor, the program is ill-formed.
- The exception being handled is rethrown if control reaches the end of a handler of the *function-try-block* of a constructor or destructor. Otherwise, a function returns when control reaches the end of a handler for the *function-try-block* (6.6.3).
- When the catch handler specifies a class object, a copy constructor is used to initialize a temporary object which is bound to the optionally specified name in the exception-declaration for the catch handler. The object shall not have an abstract class type, since objects of those types shall not be created. That object is destroyed when the handler is exited, after the destruction of any automatic objects initialized within the handler. The copy constructor and destructor shall be accessible in the context of the catch handler. If the copy constructor and destructor are implicitly declared (12.8), such a use in the catch handler causes these functions to be implicitly defined; otherwise, the program shall provide a definition for these functions. If the use of a temporary object can be eliminated without changing the meaning of the program except for execution of constructors and destructors associated with the use of the temporary object, then the optional name can be bound directly to the temporary (or original) object specified in a throw-expression causing the catch handler to be executed. The copy constructor and destructor associated with the object shall be accessible even when the temporary object is eliminated.
- When the catch handler specifies a non-constant object, any changes to that object which are effected while the handler has not exited are changes to the temporary copy for the handler and will not affect the temporary (or original) object that was initialized by execution of the throw-expression. When the catch handler specifies a reference to a non-constant object, any changes to the referenced object are changes to the temporary (or original) object initialized when the throw expression was executed and will have effect should that object be rethrown.

15.4 Exception specifications

[except.spec]

A function declaration lists exceptions that its function might directly or indirectly throw by using an *exception-specification* as a suffix of its declarator.

Box 35

Should it be possible to use more general types than *type-ids* in *exception-specifications*? In the absence of a proposal for change, this box will be removed.

```
exception-specification:
throw ( type-id-list<sub>opt</sub> )

type-id-list:
type-id
type-id-list , type-id
```

An *exception-specification* shall appear only on a function declarator in a function or pointer declaration or definition. An *exception-specification* shall not appear in a typedef declaration. [*Example:*

—end example]

If any declaration of a function has an *exception-specification*, all declarations, including the definition, of that function shall have an *exception-specification* with the same set of *type-ids*. If a virtual function has an *exception-specification*, all declarations, including the definition, of any function that overrides that virtual function in any derived class shall only allow exceptions that are allowed by the *exception-specification* of the base class virtual function. [*Example:*

The declaration of D::f is ill-formed because it allows all exceptions, whereas B::f allows only int and double.] Similarly, any function or pointer to function assigned to, or initializing, a pointer to function shall only allow exceptions that are allowed by the pointer or function being assigned to or initialized. [Example:

```
void (*pf1)();    // no exception specification
void (*pf2)() throw(A);

void f()
{
      pf1 = pf2;    // ok: pf1 is less restrictive
      pf2 = pf1;    // error: pf2 is more restrictive
}
```

—end example]

In such an assignment or initialization, *exception-specifications* on return types and parameter types shall match exactly.

Box 36

This is needlessly restrictive. We can safely relax this restriction if needed.

4 In other assignments or initializations, *exception-specifications* shall match exactly.

Box 37

This is needlessly restrictive. We can safely relax this restriction if needed.

- 5 Calling a function through a declaration whose *exception-specification* allows other exceptions than those allowed by the *exception-specification* of the function's definition is ill-formed. No diagnostic is required.
- 6 Types shall not be defined in *exception-specifications*.
- An *exception-specification* can include the same class more than once and can include classes related by inheritance, even though doing so is redundant. An *exception-specification* can include identifiers that represent incomplete types. An *exception-specification* can also include the name of the predefined class bad_exception.
- If a class X is in the *type-id-list* of the *exception-specification* of a function, that function is said to *allow* exception objects of class X or any class publicly and unambiguously derived from X. Similarly, if a pointer type Y* is in the *type-id-list* of the *exception-specification* of a function, the function allows exceptions of type Y* or that are pointers to any type publicly and unambiguously derived from Y. Otherwise, a function only allows exceptions that have the same type as the types specified in the *type-id-list* of its *exception-specification*.
- Whenever an exception is thrown and the search for a handler (15.3) encounters the outermost block of a function with an *exception-specification*, the function unexpected() is called (15.5.2) if the *exception-specification* does not allow the exception. [Example:

—end example]

- The function unexpected() may throw an exception that will satisfy the *exception-specification* for which it was invoked, and in this case the search for another handler will continue at the call of the function with this *exception-specification* (see 15.5.2), or it may call terminate.
- An implementation shall not reject an expression merely because when executed it throws or might throw an exception that the containing function does not allow. [*Example:*

the call to f is well-formed even though when called, f might throw exception Y that g does not allow.

- A function with no *exception-specification* allows all exceptions. A function with an empty *exception-specification*, throw(), does not allow any exceptions.
- An *exception-specification* is not considered part of a function's type.

15.5 Special functions

[except.special]

1 The exception handling mechanism relies on two functions, terminate() and unexpected(), for coping with errors related to the exception handling mechanism itself (18.6).

15.5.1 The terminate() function

[except.terminate]

- 1 In the following situations exception handling must be abandoned for less subtle error handling techniques:
 - when a exception handling mechanism, after completing evaluation of the object to be thrown but before completing the initialization of the *exception-declaration* in the matching handler, ¹¹⁵⁾ calls a user function that exits via an uncaught exception, ¹¹⁶⁾
 - when the exception handling mechanism cannot find a handler for a thrown exception (15.3), or
 - when the destruction of an object during stack unwinding (15.2) exits using an exception, or
 - when construction or destruction of a non-local object with static storage duration exits using an exception (3.6.2), or
 - when execution of a function registered with atexit exits using an exception (18.3), or
 - when a *throw-expression* with no operand attempts to rethrow an exception and no exception is being handled (15.1), or
 - when unexpected throws an exception which is not allowed by the previously violated *exception-specification*, and bad_exception is not included in that *exception-specification* (15.5.2), or
 - when the implementation's default unexpected_handler is called (18.6.2.2), or
 - when the implementation's exception handling mechanism encounters some internal error.
- 2 In such cases,

```
void terminate();
```

is called (18.6.3).

15.5.2 The unexpected() function

[except.unexpected]

1 If a function with an *exception-specification* throws an exception that is not listed in the *exception-specification*, the function

```
void unexpected();
```

is called (18.6.2).

The unexpected() function shall not return, but it can throw (or re-throw) an exception. If it throws a new exception which is allowed by the exception specification which previously was violated, then the search for another handler will continue at the call of the function whose exception specification was violated. If it throws or rethrows an exception that the *exception-specification* does not allow then the following happens: if the *exception-specification* does not include the name of the predefined exception bad_exception then the function terminate() is called, otherwise the thrown exception is replaced by an implementation-defined object of the type bad_exception and the search for another handler will continue at the call of the function whose *exception-specification* was violated.

¹¹⁵⁾ i.e., when uncaught_exception() (15.5.3) returns true.

¹¹⁶⁾ For example, if the object being thrown is of a class with a copy constructor, terminate() will be called if that copy constructor exits with an exception during a throw.

DRAFT: 28 May 1996

Thus, an *exception-specification* guarantees that only the listed exceptions will be thrown. If the *exception-specification* includes the name bad_exception then any exception not on the list may be replaced by bad_exception within the function unexpected().

15.5.3 The uncaught_exception() function

[except.uncaught]

1 The predicate

bool uncaught_exception();

returns true after completing evaluation of the object to be thrown until completing the initialization of the *exception-declaration* in the matching handler (18.6.4). This includes stack unwinding (15.2).

15.6 Exceptions and access

[except.access]

- 1 If the *exception-declaration* in a catch clause has class type, and the function in which the catch clause occurs does not have access to the destructor of that class, the program is ill-formed.
- 2 An object can be thrown if it can be copied and destroyed in the context of the function in which the *throw-expression* occurs.

A preprocessing directive consists of a sequence of preprocessing tokens that begins with a # preprocessing token that is either the first character in the source file (optionally after white space containing no new-line characters) or that follows white space containing at least one new-line character, and is ended by the next new-line character. ¹¹⁷⁾

```
preprocessing-file:
             group<sub>opt</sub>
group:
             group-part
             group group-part
group-part:
             pp-tokens<sub>opt</sub> new-line
             if-section
             control-line
if-section:
             \textit{if-group } \textit{elif-groups}_{\textit{opt}} \textit{ else-group}_{\textit{opt}} \textit{ endif-line}
if-group:
                             constant-expression new-line group opt
             # if
             \# ifdef identifier\ new-line\ group_{opt}
             # ifndef identifier new-line group opt
elif-groups:
             elif-group
             elif-groups elif-group
elif-group:
                             constant-expression new-line group opt
             # elif
else-group:
             # else
                             new-line group opt
endif-line:
              # endif
                            new-line
```

Thus, preprocessing directives are commonly called "lines." These "lines" have no other syntactic significance, as all white space is equivalent except in certain situations during preprocessing (see the # character string literal creation operator in 16.3.2, for example).

```
control-line:
           # include pp-tokens new-line
           # define identifier replacement-list new-line
           \# define identifier lparen identifier-list _{opt} ) replacement-list new-line
                          identifier new-line
           # undef
           # line
                          pp-tokens new-line
                          pp-tokens<sub>opt</sub> new-line
           # error
           # pragma pp-tokens<sub>opt</sub> new-line
                          new-line
lparen:
           the left-parenthesis character without preceding white-space
replacement-list:
           pp-tokens<sub>ovt</sub>
pp-tokens:
           preprocessing-token
           pp-tokens preprocessing-token
new-line:
           the new-line character
```

- The only white-space characters that shall appear between preprocessing tokens within a preprocessing directive (from just after the introducing # preprocessing token through just before the terminating new-line character) are space and horizontal-tab (including spaces that have replaced comments or possibly other white-space characters in translation phase 3).
- The implementation can process and skip sections of source files conditionally, include other source files, and replace macros. These capabilities are called *preprocessing*, because conceptually they occur before translation of the resulting translation unit.
- 4 The preprocessing tokens within a preprocessing directive are not subject to macro expansion unless otherwise stated.

16.1 Conditional inclusion

[cpp.cond]

The expression that controls conditional inclusion shall be an integral constant expression except that: it shall not contain a cast; identifiers (including those lexically identical to keywords) are interpreted as described below; 118) and it may contain unary operator expressions of the form

```
defined identifier
or
     defined ( identifier )
```

which evaluate to 1 if the identifier is currently defined as a macro name (that is, if it is predefined or if it has been the subject of a #define preprocessing directive without an intervening #undef directive with the same subject identifier), zero if it is not.

- 2 Each preprocessing token that remains after all macro replacements have occurred shall be in the lexical form of a token (2.6).
- 3 Preprocessing directives of the forms

```
\# if constant-expression new-line group_{opt} \# elif constant-expression new-line group_{opt}
```

check whether the controlling constant expression evaluates to nonzero.

¹¹⁸⁾ Because the controlling constant expression is evaluated during translation phase 4, all identifiers either are or are not macro names — there simply are no keywords, enumeration constants, and so on.

- Prior to evaluation, macro invocations in the list of preprocessing tokens that will become the controlling constant expression are replaced (except for those macro names modified by the defined unary operator), just as in normal text. If the token defined is generated as a result of this replacement process or use of the defined unary operator does not match one of the two specified forms prior to macro replacement, the behavior is undefined. After all replacements due to macro expansion and the defined unary operator have been performed, all remaining identifiers are replaced with the pp-number 0, and then each preprocessing token is converted into a token. The resulting tokens comprise the controlling constant expression which is evaluated according to the rules of 5.19 using arithmetic that has at least the ranges specified in 18.2, except that int and unsigned int act as if they have the same representation as, respectively, long and unsigned long. This includes interpreting character literals, which may involve converting escape sequences into execution character set members. Whether the numeric value for these character literals matches the value obtained when an identical character literal occurs in an expression (other than within a #if or #elif directive) is implementation-defined.

 119) Also, whether a single-character character literal may have a negative value is implementation-defined.
- 5 Preprocessing directives of the forms

```
# ifdef identifier new-line group<sub>opt</sub>
# ifndef identifier new-line group<sub>opt</sub>
```

check whether the identifier is or is not currently defined as a macro name. Their conditions are equivalent to #if defined *identifier* and #if !defined *identifier* respectively.

Each directive's condition is checked in order. If it evaluates to false (zero), the group that it controls is skipped: directives are processed only through the name that determines the directive in order to keep track of the level of nested conditionals; the rest of the directives' preprocessing tokens are ignored, as are the other preprocessing tokens in the group. Only the first group whose control condition evaluates to true (nonzero) is processed. If none of the conditions evaluates to true, and there is a #else directive, the group controlled by the #else is processed; lacking a #else directive, all the groups until the #endif are skipped. 120)

16.2 Source file inclusion [cpp.include]

- 1 A #include directive shall identify a header or source file that can be processed by the implementation.
- 2 A preprocessing directive of the form

```
# include <h-char-sequence> new-line
```

searches a sequence of implementation-defined places for a header identified uniquely by the specified sequence between the < and > delimiters, and causes the replacement of that directive by the entire contents of the header. How the places are specified or the header identified is implementation-defined.

3 A preprocessing directive of the form

```
# include "q-char-sequence" new-line
```

causes the replacement of that directive by the entire contents of the source file identified by the specified sequence between the "delimiters. The named source file is searched for in an implementation-defined manner. If this search is not supported, or if the search fails, the directive is reprocessed as if it read

```
# include <h-char-sequence> new-line
```

with the identical contained sequence (including > characters, if any) from the original directive.

```
#if 'z' - 'a' == 25
if ('z' - 'a' == 25)
```

¹¹⁹⁾ Thus, the constant expression in the following #if directive and if statement is not guaranteed to evaluate to the same value in these two contexts.

¹²⁰⁾ As indicated by the syntax, a preprocessing token shall not follow a #else or #endif directive before the terminating new-line character. However, comments may appear anywhere in a source file, including within a preprocessing directive.

DRAFT: 28 May 1996

4 A preprocessing directive of the form

```
# include pp-tokens new-line
```

(that does not match one of the two previous forms) is permitted. The preprocessing tokens after include in the directive are processed just as in normal text. (Each identifier currently defined as a macro name is replaced by its replacement list of preprocessing tokens.) The directive resulting after all replacements shall match one of the two previous forms. The method by which a sequence of preprocessing tokens between a < and a > preprocessing token pair or a pair of " characters is combined into a single header name preprocessing token is implementation-defined.

- There shall be an implementation-defined mapping between the delimited sequence and the external source file name. The implementation shall provide unique mappings for sequences consisting of one or more *nondigits* (2.10) followed by a period (.) and a single *nondigit*. The implementation may ignore the distinctions of alphabetical case.
- A #include preprocessing directive may appear in a source file that has been read because of a #include directive in another file, up to an implementation-defined nesting limit.
- 7 [Example: The most common uses of #include preprocessing directives are as in the following:

```
#include <stdio.h>
#include "myprog.h"

—end example]
```

8 [Example: Here is a macro-replaced #include directive:

```
#if VERSION == 1
     #define INCFILE "vers1.h"
#elif VERSION == 2
     #define INCFILE "vers2.h" /* and so on */
#else
     #define INCFILE "versN.h"
#endif
#include INCFILE
```

—end example]

16.3 Macro replacement

[cpp.replace]

- 1 Two replacement lists are identical if and only if the preprocessing tokens in both have the same number, ordering, spelling, and white-space separation, where all white-space separations are considered identical.
- An identifier currently defined as a macro without use of lparen (an *object-like* macro) may be redefined by another #define preprocessing directive provided that the second definition is an object-like macro definition and the two replacement lists are identical, otherwise the program is ill-formed.
- An identifier currently defined as a macro using lparen (a *function-like* macro) may be redefined by another #define preprocessing directive provided that the second definition is a function-like macro definition that has the same number and spelling of parameters, and the two replacement lists are identical, otherwise the program is ill-formed.
- 4 The number of arguments in an invocation of a function-like macro shall agree with the number of parameters in the macro definition, and there shall exist a) preprocessing token that terminates the invocation.
- 5 A parameter identifier in a function-like macro shall be uniquely declared within its scope.

T21) Note that adjacent string literals are not concatenated into a single string literal (see the translation phases in 2.1); thus, an expansion that results in two string literals is an invalid directive.

- **DRAFT: 28 May 1996**
- The identifier immediately following the define is called the *macro name*. There is one name space for macro names. Any white-space characters preceding or following the replacement list of preprocessing tokens are not considered part of the replacement list for either form of macro.
- If a # preprocessing token, followed by an identifier, occurs lexically at the point at which a preprocessing directive could begin, the identifier is not subject to macro replacement.
- 8 A preprocessing directive of the form
 - # define identifier replacement-list new-line

defines an object-like macro that causes each subsequent instance of the macro name¹²²⁾ to be replaced by the replacement list of preprocessing tokens that constitute the remainder of the directive. The replacement list is then rescanned for more macro names as specified below.

9 A preprocessing directive of the form

define identifier lparen identifier-list $_{opt}$) replacement-list new-line

defines a function-like macro with parameters, similar syntactically to a function call. The parameters are specified by the optional list of identifiers, whose scope extends from their declaration in the identifier list until the new-line character that terminates the #define preprocessing directive. Each subsequent instance of the function-like macro name followed by a (as the next preprocessing token introduces the sequence of preprocessing tokens that is replaced by the replacement list in the definition (an invocation of the macro). The replaced sequence of preprocessing tokens is terminated by the matching) preprocessing token, skipping intervening matched pairs of left and right parenthesis preprocessing tokens. Within the sequence of preprocessing tokens making up an invocation of a function-like macro, new-line is considered a normal white-space character.

The sequence of preprocessing tokens bounded by the outside-most matching parentheses forms the list of arguments for the function-like macro. The individual arguments within the list are separated by comma preprocessing tokens, but comma preprocessing tokens between matching inner parentheses do not separate arguments. If (before argument substitution) any argument consists of no preprocessing tokens, the behavior is undefined. If there are sequences of preprocessing tokens within the list of arguments that would otherwise act as preprocessing directives, the behavior is undefined.

16.3.1 Argument substitution

[cpp.subst]

After the arguments for the invocation of a function-like macro have been identified, argument substitution takes place. A parameter in the replacement list, unless preceded by a # or ## preprocessing token or followed by a ## preprocessing token (see below), is replaced by the corresponding argument after all macros contained therein have been expanded. Before being substituted, each argument's preprocessing tokens are completely macro replaced as if they formed the rest of the translation unit; no other preprocessing tokens are available.

16.3.2 The # operator [cpp.stringize]

- Each # preprocessing token in the replacement list for a function-like macro shall be followed by a parameter as the next preprocessing token in the replacement list.
- If, in the replacement list, a parameter is immediately preceded by a # preprocessing token, both are replaced by a single character string literal preprocessing token that contains the spelling of the preprocessing token sequence for the corresponding argument. Each occurrence of white space between the argument's preprocessing tokens becomes a single space character in the character string literal. White space before the first preprocessing token and after the last preprocessing token comprising the argument is deleted. Otherwise, the original spelling of each preprocessing token in the argument is retained in the character string literal, except for special handling for producing the spelling of string literals and character

T22) Since, by macro-replacement time, all character literals and string literals are preprocessing tokens, not sequences possibly containing identifier-like subsequences (see 2.1.1.2, translation phases), they are never scanned for macro names or parameters.

literals: a \ character is inserted before each " and \ character of a character literal or string literal (including the delimiting " characters). If the replacement that results is not a valid character string literal, the

behavior is undefined. The order of evaluation of # and ## operators is unspecified.

16.3.3 The ## operator [cpp.concat]

DRAFT: 28 May 1996

1 A ## preprocessing token shall not occur at the beginning or at the end of a replacement list for either form of macro definition.

- If, in the replacement list, a parameter is immediately preceded or followed by a ## preprocessing token, the parameter is replaced by the corresponding argument's preprocessing token sequence.
- For both object-like and function-like macro invocations, before the replacement list is reexamined for more macro names to replace, each instance of a ## preprocessing token in the replacement list (not from an argument) is deleted and the preceding preprocessing token is concatenated with the following preprocessing token. If the result is not a valid preprocessing token, the behavior is undefined. The resulting token is available for further macro replacement. The order of evaluation of ## operators is unspecified.

16.3.4 Rescanning and further replacement

[cpp.rescan]

- After all parameters in the replacement list have been substituted, the resulting preprocessing token sequence is rescanned with all subsequent preprocessing tokens of the source file for more macro names to replace.
- If the name of the macro being replaced is found during this scan of the replacement list (not including the rest of the source file's preprocessing tokens), it is not replaced. Further, if any nested replacements encounter the name of the macro being replaced, it is not replaced. These nonreplaced macro name preprocessing tokens are no longer available for further replacement even if they are later (re)examined in contexts in which that macro name preprocessing token would otherwise have been replaced.
- The resulting completely macro-replaced preprocessing token sequence is not processed as a preprocessing directive even if it resembles one.

16.3.5 Scope of macro definitions

[cpp.scope]

- A macro definition lasts (independent of block structure) until a corresponding #undef directive is encountered or (if none is encountered) until the end of the translation unit.
- 2 A preprocessing directive of the form

```
# undef identifier new-line
```

causes the specified identifier no longer to be defined as a macro name. It is ignored if the specified identifier is not currently defined as a macro name.

3 [Note: The simplest use of this facility is to define a "manifest constant," as in

```
#define TABSIZE 100
int table[TABSIZE];
```

The following defines a function-like macro whose value is the maximum of its arguments. It has the advantages of working for any compatible types of the arguments and of generating in-line code without the overhead of function calling. It has the disadvantages of evaluating one or the other of its arguments a second time (including side effects) and generating more code than a function if invoked several times. It also cannot have its address taken, as it has none.

```
\#define max(a, b) ((a) > (b) ? (a) : (b))
```

The parentheses ensure that the arguments and the resulting expression are bound properly.

results in

5 To illustrate the rules for redefinition and reexamination, the sequence

```
#define x
\#define f(a) f(x * (a))
#undef x
#define x 2
#define q f
#define z z[0]
#define h g(~
#define m(a) a(w)
#define w 0,1
#define t(a) a
f(y+1) + f(f(z)) % t(t(g)(0) + t)(1);
g(x+(3,4)-w) \mid h = 5) \& m
       (f)^m(m);
f(2 * (y+1)) + f(2 * (f(2 * (z[0])))) % f(2 * (0)) + t(1);
 f(2 * (2+(3,4)-0,1)) \ | \ f(2 * (~5)) \& \ f(2 * (0,1))^m(0,1);
```

6 To illustrate the rules for creating character string literals and concatenating tokens, the sequence

```
#define str(s)
                             # s
        #define xstr(s)
                            str(s)
        \#define debug(s, t) printf("x" \# s "= %d, x" \# t "= %s", \
                                        x ## s, x ## t)
        #define INCFILE(n) vers ## n /* from previous #include example */
        #define glue(a, b) a ## b
        #define xglue(a, b) glue(a, b)
        #define HIGHLOW "hello"
        #define LOW
                           LOW ", world"
        debug(1, 2);
        fputs(str(strncmp("abc\0d", "abc", '\4') /* this goes away */
                == 0) str(: @\n), s);
        #include xstr(INCFILE(2).h)
        glue(HIGH, LOW);
        xglue(HIGH, LOW)
results in
        printf("x" "1" "= %d, x" "2" "= %s", x1, x2);
        fputs("strncmp(\"abc\\) \ "abc\", '\\) == 0" ": @\n", s);
        #include "vers2.h"
                             (after macro replacement, before file access)
        "hello";
        "hello" ", world"
or, after concatenation of the character string literals,
        printf("x1= %d, x2= %s", x1, x2);
        fputs("strncmp(\"abc\\) - \"abc\", '\\) == 0: @\n", s);
        #include "vers2.h"
```

```
(after macro replacement, before file access)
"hello";
"hello, world"
```

Space around the # and ## tokens in the macro definition is optional.

7 And finally, to demonstrate the redefinition rules, the following sequence is valid.

But the following redefinitions are invalid:

```
#define OBJ_LIKE (0)  /* different token sequence */
#define OBJ_LIKE (1 - 1) /* different white space */
#define FTN_LIKE(b) (a) /* different parameter usage */
#define FTN_LIKE(b) (b) /* different parameter spelling */
```

—end note]

16.4 Line control [cpp.line]

- 1 The string literal of a #line directive, if present, shall be a character string literal.
- The *line number* of the current source line is one greater than the number of new-line characters read or introduced in translation phase 1 (2.1) while processing the source file to the current token.
- 3 A preprocessing directive of the form

```
# line digit-sequence new-line
```

causes the implementation to behave as if the following sequence of source lines begins with a source line that has a line number as specified by the digit sequence (interpreted as a decimal integer). The digit sequence shall not specify zero, nor a number greater than 32767.

4 A preprocessing directive of the form

```
# line digit-sequence "s-char-sequence<sub>opt</sub>" new-line
```

sets the line number similarly and changes the presumed name of the source file to be the contents of the character string literal.

5 A preprocessing directive of the form

```
# line pp-tokens new-line
```

(that does not match one of the two previous forms) is permitted. The preprocessing tokens after line on the directive are processed just as in normal text (each identifier currently defined as a macro name is replaced by its replacement list of preprocessing tokens). The directive resulting after all replacements shall match one of the two previous forms and is then processed as appropriate.

16.5 Error directive [cpp.error]

1 A preprocessing directive of the form

```
# error pp-tokens<sub>opt</sub> new-line
```

causes the implementation to produce a diagnostic message that includes the specified sequence of preprocessing tokens, and renders the program ill-formed.

16.6 Pragma directive

[cpp.pragma]

1 A preprocessing directive of the form

```
\# pragma pp\text{-}tokens_{opt} new\text{-}line
```

causes the implementation to behave in an implementation-defined manner. Any pragma that is not recognized by the implementation is ignored.

16.7 Null directive [cpp.null]

1 A preprocessing directive of the form

new-line

has no effect.

16.8 Predefined macro names

[cpp.predefined]

- 1 The following macro names shall be defined by the implementation:
 - __LINE__ The line number of the current source line (a decimal constant).
 - ___FILE__ The presumed name of the source file (a character string literal).
 - __DATE__ The date of translation of the source file (a character string literal of the form "Mmm dd yyyy", where the names of the months are the same as those generated by the asctime function, and the first character of dd is a space character if the value is less than 10). If the date of translation is not available, an implementation-defined valid date shall be supplied.
 - __TIME__ The time of translation of the source file (a character string literal of the form "hh:mm:ss" as in the time generated by the asctime function). If the time of translation is not available, an implementation-defined valid time shall be supplied.
 - __STDC__ Whether __STDC__ is defined and if so, what its value is, are implementation-defined.
 - __cplusplus The name __cplusplus is defined to the value 199711L when compiling a C++ translation unit. 123)

Box 38

The date is intended to specify the expected official date of the standard. The Project Editor will revise the date as needed.

- The values of the predefined macros (except for __LINE__ and __FILE__) remain constant throughout the translation unit.
- None of these macro names, nor the identifier defined, shall be the subject of a #define or a #undef preprocessing directive. All predefined macro names shall begin with a leading underscore followed by an uppercase letter or a second underscore.

¹²³⁾ It is intended that future versions of this standard will replace the value of this macro with a greater value. Non-conforming compilers should use a value with at most five decimal digits.

- 1 This clause describes the contents of the *C++ Standard library*, how a well-formed *C++* program makes use of the library, and how a conforming implementation may provide the entities in the library.
- The C++ Standard library provides an extensible framework, and contains components for: language support, diagnostics, general utilities, strings, locales, containers, iterators, algorithms, numerics, and input/output. The language support components are required by certain parts of the C++ language, such as memory allocation (5.3.4, 5.3.5) and exception processing (15).
- The general utilities include components used by other library elements, such as a predefined storage allocator for dynamic storage management (3.7.3). The diagnostics components provide a consistent framework for reporting errors in a C++ program, including predefined exception classes.
- The strings components provide support for manipulating text represented as sequences of type char, sequences of type wchar_t, or sequences of any other "character-like" type. The localization components extend internationalization support for such text processing.
- The containers, iterators, and algorithms provide a C++ program with access to a subset of the most widely used algorithms and data structures.
- Numeric algorithms and the complex number components extend support for numeric processing. The valarray components provide support for *n*-at-a-time processing, potentially implemented as parallel operations on platforms that support such processing.
- 7 The iostreams components are the primary mechanism for C++ program input/output. They can be used with other elements of the library, particularly strings, locales, and iterators.
- This library also makes available the facilities of the Standard C library, suitably adjusted to ensure static type safety.
- The following subclauses describe the definitions (17.1), and method of description (17.2) for the library. Subclause 17.3 and Clauses 18 through 27 specify the contents of the library, and library requirements and constraints on both well-formed C++ programs and conforming implementations.

17.1 Definitions [lib.definitions]

- category: A logical collection of library entities. Clauses 18 through 27 each describe a single category
 of entities within the library.
- **comparison function:** An operator function (13.5) for any of the equality (5.10) or relational (5.9) operators.
- component: A group of library entities directly related as members, parameters, or return types. For example, the class template basic_string and the non-member template functions that operate on strings can be referred to as the *string component*.
- **default behavior:** A description of *replacement function* and *handler function* semantics. Any specific behavior provided by the implementation, within the scope of the *required behavior*.
- handler function: A non-reserved function whose definition may be provided by a C++ program. A C++ program may designate a handler function at various points in its execution, by supplying a pointer to the function when calling any of the library functions that install handler functions (18).

- **modifier function:** A class member function (9.3), other than constructors, assignment, or destructor, that alters the state of an object of the class.
- **object state:** The current value of all nonstatic class members of an object (9.2). The state of an object can be obtained by using one or more *observer functions*
- **observer function:** A class member function (9.3) that accesses the state of an object of the class, but does not alter that state. Observer functions are specified as const member functions (9.3.2).
- **replacement function:** A non-reserved function whose definition is provided by a C++ program. Only one definition for such a function is in effect for the duration of the program's execution, as the result of creating the program (2.1) and resolving the definitions of all translation units (3.5).
- **required behavior:** A description of *replacement function* and *handler function* semantics, applicable to both the behavior provided by the implementation and the behavior that shall be provided by any function definition in the program. If a function defined in a C++ program fails to meet the required behavior when it executes, the behavior is undefined.
- reserved function: A function, specified as part of the C++ Standard library, that must be defined by the implementation. If a C++ program provides a definition for any reserved function, the results are undefined.

Subclause 1.4 defines additional terms used elsewhere in this International Standard.

17.2 Method of description (Informative)

[lib.description]

1 This subclause describes the conventions used to describe the C++ Standard library. It describes the structures of the normative Clauses 18 through 27 (17.2.1), and other editorial conventions (17.2.2).

17.2.1 Structure of each subclause

[lib.structure]

Subclause 17.3.1 provides a summary of the C++ Standard library's contents. Other Library clauses provide detailed specifications for each of the components in the library, as shown in Table 10:

Table 10—Library Categories

Clause	Category
18	Language support
19	Diagnostics
20	General utilities
21	Strings
22	Localization
23	Containers
24	Iterators
25	Algorithms
26	Numerics
27	Input/output

- 2 Each Library clause contains the following elements, as applicable: 124)
 - Summary
 - Requirements

¹²⁴⁾ To save space, items that do not apply to a clause are omitted. For example, if a clause does not specify any requirements on template arguments, there will be no "Requirements" subclause.

- Detailed specifications
- References to the Standard C library

17.2.1.1 Summary

[lib.structure.summary]

1 The Summary provides a synopsis of the category, and introduces the first-level subclauses. Each subclause also provides a summary, listing the headers specified in the subclause and the library entities provided in each header.

DRAFT: 28 May 1996

- 2 Paragraphs labelled "Note(s):" or "Example(s):" are informative, other paragraphs are normative.
- 3 The summary and the detailed specifications are presented in the order:
 - Macros
 - Values
 - Types
 - Classes
 - Functions
 - Objects

17.2.1.2 Requirements

[lib.structure.requirements]

- 1 The library can be extended by a C++ program. Each clause, as applicable, describes the requirements that such extensions must meet. Such extensions are generally one of the following:
 - Template arguments
 - Derived classes
 - Containers, iterators, and/or algorithms that meet an interface convention
- The string and iostreams components use an explicit representation of operations required of template arguments. They use a template class name XXX_traits to define these constraints.
- Interface convention requirements are stated as generally as possible. Instead of stating "class X has to define a member function operator++()," the interface requires "for any object x of class X, ++x is defined." That is, whether the operator is a member is unspecified.
- Requirements are stated in terms of well-defined expressions, which define valid terms of the types that satisfy the requirements. For every set of requirements there is a table that specifies an initial set of the valid expressions and their semantics (20.1.4, 23.1, 24.1). Any generic algorithm (25) that uses the requirements is described in terms of the valid expressions for its formal type parameters.
- In some cases the semantic requirements are presented as C++ code. Such code is intended as a specification of equivalence of a construct to another construct, not necessarily as the way the construct must be implemented. 125)

17.2.1.3 Specifications

[lib.structure.specifications]

- The detailed specifications each contain the following elements: 126)
 - Name and brief description
 - Synopsis (class definition or function prototype, as appropriate)
 - Restrictions on template arguments, if any

¹²⁵⁾ Although in some cases the code given is unambiguously the optimum implementation.

The form of these specifications was designed to follow the conventions established by existing C++ library vendors.

- Decription of class invariants
- Description of function semantics
- Descriptions of class member functions follow the order (as appropriate): 127) 2
 - Constructor(s) and destructor
 - Copying & assignment functions
 - Comparison functions
 - Modifier functions
 - Observer functions
 - Operators and other non-member functions
- Descriptions of function semantics contain the following elements (as appropriate): 128) 3
 - **Requires:** the preconditions for calling the function
 - Effects: the actions performed by the function
 - **Postconditions:** the observable results established by the function
 - **Returns:** a description of the value(s) returned by the function
 - Throws: any exceptions thrown by the function, and the conditions that would cause the exception
 - **Complexity:** the time and/or space complexity of the function
- For non-reserved replacement and handler functions, Clause 18 specifies two behaviors for the functions in 4 question: their required and default behavior. The default behavior describes a function definition provided by the implementation. The required behavior describes the semantics of a function definition provided by either the implementation or a C++ program. Where no distinction is explicitly made in the description, the behavior described is the required behavior.
- 5 If an operation is required to be linear time, it means no worse than linear time, and a constant time operation satisfies the requirement.

17.2.1.4 C Library [lib.structure.see.also]

Paragraphs labelled "SEE ALSO:" contain cross-references to the relevant portions of this Standard and the 1 ISO C standard, which is incorporated into this Standard by reference.

17.2.2 Other conventions [lib.conventions]

1 This subclause describes several editorial conventions used to describe the contents of the C++ Standard library. These conventions are for describing implementation-defined types (17.2.2.1), and member functions (17.2.2.2).

17.2.2.1 Type descriptions

[lib.type.descriptions]

The Requirements subclauses describe names that are used to specify constraints on template argu-1 ments. 129) These names are used in Clauses 23, 25, and 26 to describe the types that may be supplied as arguments by a C++ program when instantiating template components from the library.

¹²⁷⁾ To save space, items that do not apply to a class are omitted. For example, if a class does not specify any comparison functions, there will be no "Comparison functions" subclause.

128) To save space, items that do not apply to a function are omitted. For example, if a function does not specify any preconditions,

there will be no "Requires" paragraph.

129) Examples include: InputIterator, ForwardIterator, Function, Predicate, etc. See subclause 24.1.

2 Certain types defined in Clause 27 are used to describe implementation-defined types. They are based on other types, but with added constraints.

17.2.2.1.1 Enumerated types

[lib.enumerated.types]

- Several types defined in Clause 27 are *enumerated types*. Each enumerated type may be implemented as an enumeration or as a synonym for an enumeration. ¹³⁰⁾
- 2 The enumerated type enumerated can be written:

```
enum enumerated { V0, V1, V2, V3, .....};

static const enumerated C0(V0);
static const enumerated C1(V1);
static const enumerated C2(V2);
static const enumerated C3(V3);
.....
```

Here, the names C0, C1, etc. represent *enumerated elements* for this particular enumerated type. All such elements have distinct values.

17.2.2.1.2 Bitmask types

[lib.bitmask.types]

- 1 Several types defined in Clause 27 are *bitmask types*. Each bitmask type can be implemented as an enumerated type that overloads certain operators, as an integer type, or as a bitset (23.2.1).
- 2 The bitmask type bitmask can be written:

```
enum bitmask {
 V0 = 1 << 0, V1 = 1 << 1, V2 = 1 << 2, V3 = 1 << 3, ....
static const bitmask CO(VO);
static const bitmask C1(V1);
static const bitmask C2(V2);
static const bitmask C3(V3);
                                           {X = bitmask(X \& Y); return X;}
bitmask& operator&=(bitmask& X, bitmask Y)
                                                \{ X = bitmask(X \mid Y); return X; \}
bitmask& operator = (bitmask& X, bitmask Y)
bitmask& operator^=(bitmask& X, bitmask Y)
                                                {X = bitmask(X ^ Y); return X;}
                                                { return bitmask(X & Y); }
bitmask operator& (bitmask X, bitmask Y)
bitmask operator | (bitmask X, bitmask Y)
                                                { return bitmask(X | Y);
bitmask operator^ (bitmask X, bitmask Y)
                                                { return bitmask(X ^ Y); }
bitmask operator~ (bitmask X)
                                                { return (bitmask)~X; }
```

- Here, the names C0, C1, etc. represent *bitmask elements* for this particular bitmask type. All such elements have distinct values such that, for any pair Ci and Cj, Ci & Ci is nonzero and Ci & Cj is zero.
- 4 The following terms apply to objects and values of bitmask types:
 - To set a value Y in an object X is to evaluate the expression X = Y.
 - To *clear* a value Y in an object X is to evaluate the expression $X \&= ^{\sim}Y$.
 - The value Y is set in the object X if the expression X & Y is nonzero.

¹³⁰⁾ Such as an integer type, with constant integer values (3.9.1).

17.2.2.1.3 Character sequences

[lib.character.seq]

- The Standard C library makes widespread use of characters and character sequences that follow a few uni-1 form conventions:
 - A *letter* is any of the 26 lowercase or 26 uppercase letters in the basic execution character set. ¹³¹⁾
 - The decimal-point character is the (single-byte) character used by functions that convert between a (single-byte) character sequence and a value of one of the floating-point types. It is used in the character sequence to denote the beginning of a fractional part. It is represented in Clauses 18 through 27 by a period, '.', which is also its value in the "C" locale, but may change during program execution by a call to setlocale(int, const char*), ¹³²⁾ or by a change to a locale object, as described in Clauses 22.1 and 27.

DRAFT: 28 May 1996

— A character sequence is an array object (8.3.4) A that can be declared as T A[N], where T is any of the types char, unsigned char, or signed char (3.9.1), optionally qualified by any combination of const or volatile. The initial elements of the array have defined contents up to and including an element determined by some predicate. A character sequence can be designated by a pointer value S that points to its first element.

17.2.2.1.3.1 Byte strings

[lib.byte.strings]

- A null-terminated byte string, or NTBS, is a character sequence whose highest-addressed element with 1 defined content has the value zero (the *terminating null* character). ¹³³⁾
- 2 The length of an NTBS is the number of elements that precede the terminating null character. An empty NTBS has a length of zero.
- 3 The value of an NTBS is the sequence of values of the elements up to and including the terminating null character.
- A *static NTBS* is an NTBS with static storage duration. ¹³⁴⁾ 4

17.2.2.1.3.2 Multibyte strings

[lib.multibyte.strings]

- A null-terminated multibyte string, or NTMBS, is an NTBS that constitutes a sequence of valid multibyte char-1 acters, beginning and ending in the initial shift state. 135)
- 2 A static NTMBS is an NTMBS with static storage duration.

17.2.2.1.3.3 Wide-character sequences

[lib.wide.characters]

- 1 A wide-character sequence is an array object (8.3.4) A that can be declared as T A[N], where T is type wchar t (basic.fundmental), optionally qualified by any combination of const or volatile. The initial elements of the array have defined contents up to and including an element determined by some predicate. A character sequence can be designated by a pointer value S that designates its first element.
- A null-terminated wide-character string, or NTWCS, is a wide-character sequence whose highest-addressed 2 element with defined content has the value zero. 136)
- 3 The length of an NTWCS is the number of elements that precede the terminating null wide character. An empty NTWCS has a length of zero.

¹³¹⁾ Note that this definition differs from the definition in ISO C subclause 7.1.1.

¹³²⁾ declared in <clocale> (22.3).

Many of the objects manipulated by function signatures declared in <cstring> (21.3) are character sequences or NTBSs. The size of some of these character sequences is limited by a length value, maintained separately from the character sequence. A string literal, such as "abc", is a static NTBS.

An NTBS that contains characters only from the basic execution character set is also an NTMBS. Each multibyte character then consists of a single byte.

136) Many of the objects manipulated by function signatures declared in <cwchar> are wide-character sequences or NTWCSS.

- 4 The *value of an NTWCS* is the sequence of values of the elements up to and including the terminating null character.
- 5 A *static NTWCs* is an NTWCs with static storage duration. ¹³⁷⁾

17.2.2.2 Functions within classes

[lib.functions.within.classes]

- For the sake of exposition, Clauses 18 through 27 do not describe copy constructors, assignment operators, or (non-virtual) destructors with the same apparent semantics as those that can be generated by default (12.1, 12.4, 12.8).
- It is unspecified whether the implementation provides explicit definitions for such member function signatures, or for virtual destructors that can be generated by default.

17.2.2.3 Private members

[lib.objects.within.classes]

- 1 Clauses 18 through 27 do not specify the representation of classes, and intentionally omit specification of class members (9.2). An implementation may define static or non-static class members, or both, as needed to implement the semantics of the member functions specified in Clauses 18 through 27.
- Objects of certain classes are sometimes required by the external specifications of their classes to store data, apparently in member objects. For the sake of exposition, subclauses 22.1.1, 23.2.1, 24.5.3, 24.5.4, 27.4.3, 27.7.1, and 27.8.1.1 provide representative declarations, and semantic requirements, for private member objects of classes that meet the external specifications of the classes. The declarations for such member objects and the definitions of related member types are enclosed in a comment that ends with *exposition only*, as in:

```
// streambuf* sb; exposition only
```

3 Any alternate implementation that provides equivalent external behavior is equally acceptable.

17.3 Library-wide requirements

[lib.requirements]

- 1 This subclause specifies requirements that apply to the entire C++ Standard library. Clauses 18 through 27 specify the requirements of individual entities within the library.
- The following subclauses describe the library's contents and organization (17.3.1), how well-formed C++ programs gain access to library entities (17.3.2), constraints on such programs (17.3.3), and constraints on conforming implementations (17.3.4).

17.3.1 Library contents and organization

[lib.organization]

This subclause provides a summary of the entities defined in the C++ Standard library. Subclause 17.3.1.1 provides an alphabetical listing of entities by type, while subclause 17.3.1.2 provides an alphabetical listing of library headers.

17.3.1.1 Library contents

[lib.contents]

- 1 The C++ Standard library provides definitions for the following types of entities:
 - Macros
 - Values
 - Types
 - Templates
 - Classes

¹³⁷⁾ A wide string literal, such as L"abc", is a static NTWCS.

- Functions
- Objects
- 2 All library entities shall be defined within the namespace std.
- The C++ Standard library provides 54 standard macros from the C library (C.4).
- 4 The C++ Standard library provides 45 standard values from the C library (C.4).
- 5 The C++ Standard library provides 19 standard types from the C library (C.4), and 28 additional types, as shown in Table 11:

Table 11—Standard Types

filebuf	ostringstream	wfilebuf	wstreambuf
ifstream	streambuf	wifstream	wstreampos
ios	streamoff	wios	wstring
istream	streampos	wistream	wstringbuf
istringstream	string	wistringstream	
new_handler	stringbuf	wofstream	
ofstream	terminate_handler	wostream	
ostream	unexpected_handler	wostringstream	İ

6 The C++ Standard library provides 66 standard template classes, as shown in Table 12:

Table 12—Standard Template classes

allocator	mask_array
auto_ptr	messages
back_insert_iterator	messages_byname
basic_filebuf	moneypunct
basic_ifstream	moneypunct_byname
basic_ios	money_get
basic_istream	money_put
basic_istringstream	multimap
basic_ofstream	multiset
basic_ostream	numeric_limits
basic_ostringstream	numpunct
basic_streambuf	num_get
basic_string	num_put
basic_stringbuf	ostreambuf_iterator
binary_negate	ostream_iterator
binder1st	pointer_to_binary_function
binder2nd	pointer_to_unary_function
bitset	priority_queue
codecvt	queue
codecvt_byname	raw_storage_iterator
collate	reverse_bidirectional_iterator
collate_byname	reverse_iterator
complex	set
ctype	slice_array
ctype_byname	stack
deque	time_get
front_insert_iterator	time_get_byname
gslice_array	time_put
indirect_array	time_put_byname
insert_iterator	unary_negate
istreambuf_iterator	valarray
istream_iterator	vector
list	
map	

7 The C++ Standard library provides 24 standard template structures, as shown in Table 13:

Table 13—Standard Template structs

		
binary_function	less	not_equal_to
divides	less_equal	pair
equal_to	logical_and	plus
greater	logical_not	string_char_traits
greater_equal	logical_or	times
iterator	minus	unary_function
iterator_trait	modulus	
ios_traits	negate	

- 8 The C++ Standard library provides 86 standard template operator functions, as shown in Table 14.
- Types shown (enclosed in (and)) indicate that the given function is overloaded by that type. Numbers shown (enclosed in [and]) indicate how many overloaded functions are overloaded by that type.

Table 14—Standard Template operators

```
operator!= (basic_string) [5]
                                  operator<< (basic_string)</pre>
operator!= (complex) [3]
                                  operator<< (bitset)</pre>
operator!= (istreambuf_iterator)
                                  operator<< (complex)
operator!= (ostreambuf_iterator)
                                  operator << (valarray) [3]
operator!= (T)
                                  operator <<= (valarray) [2]
operator!= (valarray) [3]
                                  operator<= (T)
operator% (valarray) [3]
                                  operator <= (valarray) [3]
operator%= (valarray) [2]
                                  operator== (basic_string) [5]
operator& (bitset)
                                  operator== (complex) [3]
operator& (valarray) [3]
                                  operator == (deque)
operator&& (valarray) [3]
                                  operator== (istreambuf_iterator)
operator&= (valarray) [2]
                                  operator== (istream_iterator)
operator* (complex) [3]
                                  operator == (list)
operator* (valarray) [3]
                                  operator == (map)
operator*= (complex)
                                  operator == (multimap)
operator*= (valarray) [2]
                                  operator== (multiset)
operator+ (basic_string) [5]
                                  operator== (ostreambuf_iterator)
operator+ (complex) [4]
                                  operator== (pair)
operator+ (reverse_iterator)
                                  operator == (queue)
operator+ (valarray) [3]
                                  operator== (restrictor)
operator+= (complex)
                                  operator== (reverse_bidir_iter)
operator+= (valarray) [2]
                                  operator== (reverse_iterator)
operator- (complex) [4]
                                  operator== (set)
operator- (reverse_iterator)
                                  operator == (stack)
operator- (valarray) [3]
                                  operator== (valarray) [3]
operator -= (complex)
                                  operator== (vector)
operator-= (valarray) [2]
                                  operator> (T)
operator/ (complex) [3]
                                  operator> (valarray) [3]
operator/ (valarray) [3]
                                  operator>= (T)
operator/= (complex)
                                  operator>= (valarray) [3]
operator/= (valarray) [2]
                                  operator>> (basic_string)
operator< (deque)
                                  operator>> (bitset)
operator< (list)
                                  operator>> (complex)
operator< (map)
                                  operator>> (valarray) [3]
operator< (multimap)
                                  operator>>=(valarray) [2]
operator< (multiset)
                                  operator^ (bitset)
operator< (pair)
                                  operator (valarray) [3]
operator< (queue)
                                  operator^= (valarray) [2]
operator< (restrictor)
                                  operator | (bitset)
operator< (reverse_iterator)
                                  operator (valarray) [3]
operator< (set)
                                  operator = (valarray) [2]
                                  operator | (valarray) [3]
operator< (stack)
operator< (valarray) [3]
operator< (vector)
```

Table 15—Standard template functions

abs (complex) lower_bound [2] abs (valarray) make_heap [2] accumulate [2] make_pair acos (complex) max [2] max_element [2] acos (valarray) adjacent_difference [2] merge [2] adjacent_find [2] min [2] advance min_element [2] allocate mismatch [2] arg (complex) next_permutation [2] asin (complex) norm (complex) asin (valarray) not1 atan (complex) not2 atan (valarray) nth_element [2] atan2(complex) [3] partial_sort [2] atan2(valarray) [3] partial_sort_copy [2] back_inserter partial_sum [2] binary_search [2] partition bind1st polar(complex) bind2nd pop_heap [2] conj (complex) pow (complex) construct pow (complex) [3] сору pow (valarray) [3] copy_backward prev_permutation [2] cos (complex) ptr_fun [2] cos (valarray) push_heap [2] cosh (complex) random_shuffle [2] cosh (valarray) real (complex) count remove count_if remove_copy deallocate remove_copy_if destroy [2] remove_if distance replace equal [2] replace_copy equal_range [2] replace_copy_if exp (complex) replace_if exp (valarray) reverse reverse_copy fill fill_n rotate find rotate_copy find_end [4] search [4] find_first_of [2] set_difference [2] find_if set_intersection [2] for_each set_symmetric_difference [2] front_inserter set_union [2]

13

Table 15 (continued)—Standard template functions

generate	sin (complex)	
generate_n	sin (valarray)	
getline	sinh (complex)	
get_temporary_buffer	sinh (valarray)	
<pre>imag (complex)</pre>	sort [2]	
includes [2]	sort_heap [2]	
inner_product [2]	sqrt (complex)	
inplace_merge [2]	sqrt (valarray)	
inserter	stable_partition	
isalnum	stable_sort [2]	
isalpha	swap	
iscntrl	swap_ranges	
isdigit	tan (complex)	
isgraph	tan (valarray)	
islower	tanh (complex)	
isprint	tanh (valarray)	
ispunct	tolower	
isspace	toupper	
isupper	transform [2]	
isxdigit	uninitialized_copy	
<pre>lexicographical_compare [2]</pre>	uninitialized_fill	
log (complex)	uninitialized_fill_n	
log (valarray)	unique [2]	
log10(complex)	unique_copy [2]	
log10(valarray)	upper_bound [2]	

- 11 The C++ Standard library provides 28 standard classes, as shown in Table 16.
- Type names (enclosed in < and >) indicate that these are specific instances of templates.

Table 16—Standard Classes

bad_alloc	ctype_byname <char></char>	logic_error
bad_cast	domain_error	out_of_range
bad_exception	exception	overflow_error
bad_typeid	gslice	range_error
basic_string <char></char>	invalid_argument	runtime_error
basic_string <wchar_t></wchar_t>	ios_base	slice
complex <double></double>	length_error	type_info
complex <float></float>	locale	underflow_error
complex <long double=""></long>	locale::facet	vector <bool,allocator></bool,allocator>
ctype <char></char>	locale::id	

The C++ Standard library provides 2 standard structures from the C library (C.4), and 16 additional structures, as shown in Table 17:

Table 17—Standard Structs

bidirectional_iterator_tag	money_base::pattern
codecvt_base	nothrow_t
ctype_base	output_iterator_tag
forward_iterator_tag	random_access_iterator_tag
input_iterator_tag	string_char_traits <char></char>
ios_traits <char></char>	string_char_traits <wchar_t></wchar_t>
ios_traits <wchar_t></wchar_t>	time_base
money_base	

14 The C++ Standard library provides 12 standard operator functions, as shown in Table 18:

Table 18—Standard Operator functions

operator delete	operator new[] (void*)
operator delete[]	<pre>operator< (vector<bool,allocator>)</bool,allocator></pre>
operator new	operator<< (locale)
operator new (nothrow_t)	<pre>operator== (vector<bool,allocator>)</bool,allocator></pre>
operator new (void*)	operator>> (locale)
operator new[]	
operator new[] (nothrow_t)	

The C++ Standard library provides 208 standard functions from the C library (C.4), and 78 additional functions, as shown in Table 19:

Table 19—Standard Functions

1		
abs (float)	mod (long double)	
abs (long double)	<pre>modf (float,float*)</pre>	
abs (long)	<pre>modf (long double,long double*)</pre>	
acos (float)	noshowbase	
acos (long double)	noshowpoint	
asin (float)	noshowpos	
asin (long double)	noskipws	
atan (float)	nouppercase	
atan (long double)	oct	
atan2(float,float)	pow (float) [2]	
atan2(long double,long double)	pow (long double) [2]	
ceil (float)	resetiosflags	
ceil (long double)	right	
cos (float)	scientific	
cos (long double)	setbase	
cosh (float)	setfill	
cosh (long double)	setiosflags	
dec	setprecision	
div (long,long)	setw	
endl	set_new_handler	
ends	set_terminate	
exp (float)	set_unexpected	
exp (long double)	showbase	
fixed	showpoint	
floor(float)	showpos	
floor(long double)	sin (float)	
flush	sin (long double)	
<pre>frexp(float,int*)</pre>	sinh (float)	
<pre>frexp(long double,int*)</pre>	sinh (long double)	
hex	skipws	
internal	tan (float)	
ldexp(float,int)	tan (long double)	
<pre>ldexp(long double,int)</pre>	tanh (float)	
left	tanh (long double)	
log (float)	terminate	
log (long double)	unexpected	
log10(float)	uppercase	
log10(long double)	WS	
mod (float)		

The C++ Standard library provides 8 standard objects, as shown in Table 20:

16

Table 20—Standard Objects

cerr	cin	clog	cout
werr	win	wlog	wout

17.3.1.2 Headers [lib.headers]

- 1 The elements of the C++ Standard library are declared or defined (as appropriate) in a header. 138)
- 2 The C++ Standard library provides 32 C++ headers, as shown in Table 21:

Table 21—C++ Library Headers

<algorithm></algorithm>	<iomanip></iomanip>	<limits></limits>	<ostream></ostream>	<typeinfo></typeinfo>
 ditset>	<iomanip.h></iomanip.h>	<list></list>	<queue></queue>	<utility></utility>
<complex></complex>	<ios></ios>	<locale></locale>	<set></set>	<valarray></valarray>
<deque></deque>	<iosfwd></iosfwd>	<map></map>	<sstream></sstream>	<vector></vector>
<exception></exception>	<iostream></iostream>	<memory></memory>	<stack></stack>	
<fstream></fstream>	<iostream.h></iostream.h>	<new></new>	<stdexcept></stdexcept>	
<fstream.h></fstream.h>	<istream></istream>	<new.h></new.h>	<streambuf></streambuf>	
<functional></functional>	<iterator></iterator>	<numeric></numeric>	<string></string>	

3 The facilities of the Standard C Library are provided in 17 additional headers, as shown in Table 22:

Table 22—C++ Headers for C Library Facilities

```
<cassert> <csetjmp> <cstdio> <cwchar> <cctype>
<climits> <csignal> <cstdlib> <cwctype> <cerrno>
<clocale> <cstdarg> <cstring> <cfloat> <cmath>
<cstddef> <ctime>
```

- Except as noted in Clauses 18 through 27, the contents of each header *cname* shall be the same as that of the corresponding header *name*. h, as specified in ISO C (Clause 7), or Amendment 1, (Clause 7), as appropriate. In this C++ Standard library, however, the declarations and definitions from ISO C (Clause 7), or Amendment 1, (Clause 7) are within namespace scope (3.3.5) of the namespace std.
- Subclause D.4, Standard C library headers, describes the effects of using the *name* . h (C header) form in a C++ program. ¹³⁹⁾

17.3.1.3 Freestanding implementations

[lib.compliance]

- 1 Two kinds of implementations are defined: *hosted* and *freestanding* (1.3). For a hosted implementation, this International Standard describes the set of available headers.
- A freestanding implementation has has an implementation-defined set of headers. This set shall include at least the following headers, as shown in Table 23:

¹³⁸⁾ A header is not necessarily a source file, nor are the sequences delimited by < and > in header names necessarily valid source file names (16.2)

¹³⁹⁾ The ".h" headers dump all their names into the global namespace, whereas the newer forms keep their names in namespace std. Therefore, the newer forms are the preferred forms for all uses except for C++ programs which are intended to be strictly compatible with C.

Table 23—C++ Headers for Freestanding Implementations

DRAFT: 28 May 1996

Subclause	Header(s)
18.1 Types	<cstddef></cstddef>
18.2 Implementation properties	dimits>
18.3 Start and termination	<cstdlib></cstdlib>
18.4 Dynamic memory management	<new></new>
18.5 Type identification	<typeinfo></typeinfo>
18.6 Exception handling	<exception></exception>
18.7 Other runtime support	<cstdarg></cstdarg>

The supplied version of the header <cstdlib> shall declare at least the functions abort(), atexit(), and exit() (18.3).

17.3.2 Using the library [lib.using]

This subclause describes how a C++ program gains access to the facilities of the C++ Standard library. Subclause 17.3.2.1 describes effects during translation phase 4, while subclause 17.3.2.2 describes effects during phase 8 (2.1).

17.3.2.1 Headers [lib.using.headers]

- The entities in the C++ Standard library are defined in headers, whose contents are made available to a translation unit when it contains the appropriate #include preprocessing directive (16.2).
- A translation unit may include library headers in any order (2). Each may be included more than once, with no effect different from being included exactly once, except that the effect of including either <cassert> or <assert.h> depends each time on the lexically current definition of NDEBUG. 140)
- A translation unit shall include a header only outside of any external declaration or definition, and shall include the header lexically before the first reference to any of the entities it declares or first defines in that translation unit.

17.3.2.2 Linkage [lib.using.linkage]

- 1 Entities in the C++ Standard library have external linkage (3.5). Unless otherwise specified, objects and functions have the default extern "C++" linkage (7.5).
- It is unspecified whether a name from the Standard C library declared with external linkage has either extern "C" or extern "C++" linkage. 141
- Objects and functions defined in the library and required by a C++ program are included in the program prior to program startup.

SEE ALSO: replacement functions (17.3.3.4), run-time changes (17.3.3.5).

This is the same as the Standard C library.

The only reliable way to declare an object or function signature from the Standard C library is by including the header that declares it, notwithstanding the latitude granted in subclause 7.1.7 of the C Standard.

17.3.3 Constraints on programs

[lib.constraints]

This subclause describes restrictions on C++ programs that use the facilities of the C++ Standard library. The following subclauses specify constraints on the program's namespace (17.3.3.1), its use of headers (17.3.3.2), classes derived from standard library classes (17.3.3.3), definitions of replacement functions (17.3.3.4), and installation of handler functions during execution (17.3.3.5).

DRAFT: 28 May 1996

17.3.3.1 Reserved names

[lib.reserved.names]

- It is undefined for a C++ program to add declarations or definitions to namespace std unless otherwise specified. A program may add template specializations for any standard library template to namespace std. Such a specialization (complete or partial) of a standard library template results in undefined behaviour unless the declaration depends on a user-defined name of external linkage and unless the specialization meets the standard library requirements for the original template. (142)
- 2 The C++ Standard library reserves the following kinds of names:
 - Macros
 - Global names
 - Names with external linkage
- If the program declares or defines a name in a context where it is reserved, other than as explicitly allowed by this clause, the behavior is undefined.

17.3.3.1.1 Macro names [lib.macro.names]

- Each name defined as a macro in a header is reserved to the implementation for any use if the translation unit includes the header. ¹⁴³⁾
- A translation unit that includes a header shall not contain any macros that define names declared or defined in that header. Nor shall such a translation unit define macros for names lexically identical to keywords.

17.3.3.1.2 Global names [lib.global.names]

- 1 Certain sets of names and function signatures are always reserved to the implementation:
 - Each name that begins with an underscore and either an uppercase letter or another underscore (2.11) is reserved to the implementation for any use.
 - Each name that begins with an underscore is reserved to the implementation for use as a name with file scope or within the namespace std in the ordinary name space.

17.3.3.1.3 External linkage

[lib.extern.names]

- Each name declared as an object with external linkage in a header is reserved to the implementation to designate that library object with external linkage. ¹⁴⁴⁾
- Each global function signature declared with external linkage in a header is reserved to the implementation to designate that function signature with external linkage. 145)
- Each name having two consecutive underscores (2.11) is reserved to the implementation for use as a name with both extern "C" and extern "C++" linkage.

Any library code that instantiates other library templates must be prepared to work adequately with any user-supplied specialization that meets the minimum requirements of the Standard.

¹⁴³⁾ It is not permissible to remove a library macro definition by using the #undef directive.

¹⁴⁴⁾ The list of such reserved names includes errno, declared or defined in <cerrno>.

The list of such reserved function signatures with external linkage includes setjmp(jmp_buf), declared or defined in <csetjmp>, and va_end(va_list), declared or defined in <cstdarg>.

DRAFT: 28 May 1996

- Each name from the Standard C library declared with external linkage is reserved to the implementation for use as a name with extern "C" linkage.
- Each function signature from the Standard C library declared with external linkage is reserved to the implementation for use as a function signature with both extern "C" and extern "C++" linkage. 146)

17.3.3.2 Headers [lib.alt.headers]

If a file with a name equivalent to the derived file name for one of the C++ Standard library headers is not provided as part of the implementation, and a file with that name is placed in any of the standard places for a source file to be included (16.2), the behavior is undefined.

17.3.3.3 Derived classes [lib.derived.classes]

1 Virtual member function signatures defined for a base class in the C++ Standard library may be overridden in a derived class defined in the program (10.3).

17.3.3.4 Replacement functions

[lib.replacement.functions]

1

- Clauses 18 through 27 describe the behavior of numerous functions defined by the C++ Standard library. Under some circumstances, however, certain of these function descriptions also apply to replacement functions defined in the program (17.1).
- A C++ program may provide the definition for any of eight (8) dynamic memory allocation function signatures declared in header <new> (3.7.3, 18):
 - operator new(size_t)
 - operator new(size_t,std::nothrow_t&)
 - operator new[](size_t)
 - operator new[](size_t,std::nothrow_t&)
 - operator delete(void*)
 - operator delete(void*,std::nothrow t&)
 - operator delete[](void*)
 - operator delete[](void*,std::nothrow_t&)
- The program's definitions are used instead of the default versions supplied by the implementation (8.4). Such replacement occurs prior to program startup (3.2, 3.6).

17.3.3.5 Handler functions

[lib.handler.functions]

- 1 The C++ Standard library provides default versions of the three handler functions (18):
 - new handler
 - unexpected_handler
 - terminate_handler
- A C++ program may install different handler functions during execution, by supplying a pointer to a function defined in the program or the library as an argument to (respectively):
 - set new handler
 - set unexpected

¹⁴⁶⁾ The function signatures declared in <cwchar> and <cwctype> are always reserved, notwithstanding the restrictions imposed in subclause 4.5.1 of Amendment 1 to the C Standard for these headers.

— set_terminate

SEE ALSO: subclauses 18.4.2, Storage allocation errors, and 18.6, Exception handling.

17.3.3.6 Other functions

[lib.res.on.functions]

- 1 In certain cases (replacement functions, handler functions, operations on types used to instantiate standard library template components), the C++ Standard library depends on components supplied by a C++ program. If these components do not meet their requirements, the Standard places no requirements on the implementation.
- 2 In particular, the effects are undefined in the following cases:
 - for replacement functions (18.4.1), if the installed handler function does not implement the semantics of the applicable **Required behavior** paragraph.

DRAFT: 28 May 1996

- for handler functions (18.4.2.2, 18.6.3.1, 18.6.2.2), if the installed handler function does not implement the semantics of the applicable **Required behavior** paragraph
- for types used as template arguments when instantiating a template component, if the operations on the type do not implement the semantics of the applicable **Requirements** subclause (20.1.4, 23.1, 24.1, 26.1).
- if any of these functions or operations throws an exception, unless specifically allowed in the applicable Required behavior paragraph.

17.3.3.7 Function arguments

[lib.res.on.arguments]

- Each of the following statements applies to all arguments to functions defined in the C++ Standard library, 1 unless explicitly stated otherwise.
 - If an argument to a function has an invalid value (such as a value outside the domain of the function, or a pointer invalid for its intended use), the behavior is undefined.
 - If a function argument is described as being an array, the pointer actually passed to the function shall have a value such that all address computations and accesses to objects (that would be valid if the pointer did point to the first element of such an array) are in fact valid.

17.3.3.8 Required paragraph

[lib.res.on.required]

1 Violation of the preconditions specified in a function's Required behavior paragraph results in undefined behavior unless the function's **Throws** paragraph specifies throwing an exception when the precondition is violated.

17.3.4 Conforming implementations

[lib.conforming]

This subclause describes the constraints upon, and latitude of, implementations of the C++ Standard library. 1 The following subclauses describe an implementation's use of headers (17.3.4.1), macros (17.3.4.2), global functions (17.3.4.3), member functions (17.3.4.4), reentrancy (17.3.4.5), access specifiers (17.3.4.6), class derivation (17.3.4.7), and exceptions (17.3.4.8).

17.3.4.1 Headers [lib.res.on.headers]

- Certain types and macros are defined in more than one header. For such an entity, a second or subsequent 1 header that also defines it may be included after the header that provides its initial definition (3.2).
- 2 Header inclusion is limited as follows:
 - The C headers (.h form, described in Annex D, D.4) shall include only their corresponding C++ header, as described above (17.3.1.2).
 - The C++ headers listed in Table 21, C++ Library Headers, shall include the header(s) listed in their

respective **Synopsis** subclause (18.4, 18.5, 18.6, 19.1, 20.2, 20.3, 20.4, 21.2, 22.1, 23.2, 24, 25, 26.2, 26.3, 27.3, 27.4, 27.5, 27.6, 27.7, 27.8.1).

DRAFT: 28 May 1996

Box 39

The header dependencies documented in this draft probably still contain errors. Worse, implementers may be overly constrained if they must restrict header inclusion only to the overt dependencies documented here. The Committee is actively exploring rules for header inclusion that are kinder to both users and implementers.

17.3.4.2 Restrictions on macro definitions

[lib.res.on.macro.definitions]

- The names or global function signatures described in subclause 17.3.1.1 are reserved to the implementation. 148)
- All object-like macros defined by the Standard C library and described in this clause as expanding to integral constant expressions are also suitable for use in #if preprocessing directives, unless explicitly stated otherwise.

17.3.4.3 Global functions

[lib.global.functions]

- 1 It is unspecified whether any global functions in the C++ Standard library are defined as inline (7.1.2).
- A call to a global function signature described in Clauses 18 through 27 behaves the same as if the implementation declares no additional global function signatures. (149)
- 3 A global function cannot be declared by the implementation as taking additional default arguments.

17.3.4.4 Member functions

[lib.member.functions]

- 1 It is unspecified whether any member functions in the C++ Standard library are defined as inline (7.1.2).
- 2 An implementation can declare additional non-virtual member function signatures within a class:
 - by adding arguments with default values to a member function signature; ¹⁵⁰⁾ The same latitude does *not* extend to the implementation of virtual or global functions, however.
 - by replacing a member function signature with default values by two or more member function signatures with equivalent behavior;
 - by adding a member function signature for a member function name.
- A call to a member function signature described in the C++ Standard library behaves the same as if the implementation declares no additional member function signatures. [151]

¹⁴⁷⁾ C++ headers must include a C++ header that contains any needed definition (3.2).

¹⁴⁸⁾ The C Standard, in 7.1.7, allows a library function to be additionally implemented as a macro for efficiency, a so-called masking macro. A typical example is putchar(). This is disallowed in C++. The use of a masking macro can often be replaced by defining the function signature as inline.

¹⁴⁹⁾ A valid C++ program always calls the expected library global function. An implementation may also define additional global functions that would otherwise not be called by a valid C++ program.

Hence, taking the address of a member function has an unspecified type.

A valid C++ program always calls the expected library member function, or one with equivalent behavior. An implementation may also define additional member functions that would otherwise not be called by a valid C++ program.

DRAFT: 28 May 1996

17.3.4.5 Reentrancy [lib.reentrancy]

Which of the functions in the C++ Standard Library are not *reentrant subroutines* is implementation-defined.

17.3.4.6 Protection within classes

[lib.protection.within.classes]

1 It is unspecified whether a function signature or class described in Clauses 18 through 27 is a friend of another class in the C++ Standard Library.

17.3.4.7 Derived classes [lib.derivation]

- 1 Certain classes defined in the C++ Standard Library are derived from other classes in the C++ Standard library:
 - It is unspecified whether a class in the C++ Standard Library as a base class is itself derived from other base classes (with names reserved to the implementation).
 - It is unspecified whether a class described in the C++ Standard Library as derived from another class is derived from that class directly, or through other classes (with names reserved to the implementation) that are derived from the specified base class.
- 2 In any case:
 - A base class described as virtual is always virtual;
 - A base class described as non-virtual is never virtual;
 - Unless explicitly stated otherwise, types with distinct names are distinct types. ¹⁵²⁾

17.3.4.8 Restrictions on exception handling

[lib.res.on.exception.handling]

- Any of the functions defined in the C++ Standard library can report a failure by throwing an exception of the type(s) described in their **Throws:** paragraph and/or their *exception-specification* (15.4). An implementation may strengthen the *exception-specification* for a function by removing listed exceptions. ¹⁵³⁾
- None of the functions from the Standard C library shall report an error by throwing an exception, ¹⁵⁴⁾ unless it calls a program-supplied function that throws an exception. ¹⁵⁵⁾
- Any of the functions defined in the C++ Standard library that do not have an *exception-specification* may throw any exception. ¹⁵⁶⁾ An implementation may strengthen this implicit *exception-specification* by adding an explicit one. ¹⁵⁷⁾

An implicit exception to this rule are types described as synonyms for basic integral types, such as size_t (18.1) and streamoff (27.4.1).

153) That is, an implementation of the function will have an explicit exception-specification that lists fewer exceptions than those spec-

That is, an implementation of the function will have an explicit *exception-specification* that lists fewer exceptions than those specified in this International Standard. It may not, however, change the types of exceptions listed in the *exception-specification* from those specified, nor add others.

specified, nor add others.

154) That is, the C library functions all have a throw() exception-specification. This allows implementations to make performance optimizations based on the absence of exceptions at runtime.

The functions qsort () and bsearch () (25.4) meet this condition.

¹⁵⁶⁾ In particular, they can report a failure to allocate storage by throwing an exception of type bad_alloc, or a class derived from bad_alloc (18421)

bad_alloc (18.4.2.1). 1577 That is, an implementation may provide an explicit *exception-specification* that defines the subset of "any" exceptions thrown by that function. This implies that the implementation may list implementation-defined types in such an *exception-specification*.

18 Language support library [lib.language.support]

- This clause describes the function signatures that are called implicitly, and the types of objects generated implicitly, during the execution of some C++ programs. It also describes the headers that declare these function signatures and define any related types.
- The following subclauses describe common type definitions used throughout the library, characteristics of the predefined types, functions supporting start and termination of a C++ program, support for dynamic memory management, support for dynamic type identification, support for exception processing, and other runtime support, as summarized in Table 24:

Subclause	Header(s)
18.1 Types	<cstddef></cstddef>
	dimits>
18.2 Implementation properties	<climits></climits>
	<cfloat></cfloat>
18.3 Start and termination	<cstdlib></cstdlib>
18.4 Dynamic memory management	<new></new>
18.5 Type identification	<typeinfo></typeinfo>
18.6 Exception handling	<exception></exception>
	<cstdarg></cstdarg>
	<csetjmp></csetjmp>
18.7 Other runtime support	<ctime></ctime>
	<csignal></csignal>
	<cstdlib></cstdlib>

18.1 Types [lib.support.types]

- 1 Common definitons.
- 2 Header <cstddef> (Table 25):

Table 25—Header <cstddef> synopsis

Kind	Name(s)		
Macros:	NULL	offsetof	
Types:	ptrdiff_t	size_t	

- 3 The contents are the same as the Standard C library, with the following changes:
- The macro NULL is an implementation-defined C++ null-pointer constant in this International Standard (4.10). The macro NULL is an implementation-defined C++ null-pointer constant in this International Standard (4.10).

 $[\]overline{\text{158)}}$ Possible definitions include 0 and 0L, but not (void*)0.

The macro offsetof accepts a restricted set of *type* arguments in this International Standard. *type* shall be a POD structure or a POD union (9).

SEE ALSO: subclause 5.3.3, Sizeof, subclause 5.7, Additive operators, subclause 12.5, Free store, and ISO C subclause 7.1.6.

18.2 Implementation properties

[lib.support.limits]

1 Characteristics of implementation-dependent fundamental types (3.9.1).

18.2.1 Numeric limits [lib.limits]

- 1 The numeric_limits component provides a C++ program with information about various properties of the implementation's representation of the fundamental types.
- 2 Specializations shall be provided for each fundamental type, both floating point and integer, including bool. The member is_specialized shall be true for all such specializations of numeric limits.
- Non-fundamental types, such as complex<T> (26.2.1), shall not have specializations.

Header synopsis

```
namespace std {
 template<class T> class numeric_limits;
 enum float_round_style;
 class numeric_limits<bool>;
 class numeric_limits<char>;
 class numeric_limits<signed char>;
 class numeric_limits<unsigned char>;
 class numeric_limits<wchar_t>;
 class numeric_limits<short>;
 class numeric_limits<int>;
 class numeric_limits<long>;
 class numeric_limits<unsigned short>;
 class numeric_limits<unsigned int>;
 class numeric_limits<unsigned long>;
 class numeric_limits<float>;
 class numeric_limits<double>;
 class numeric_limits<long double>;
}
```

18.2.1.1 Template class numeric limits

[lib.numeric.limits]

```
namespace std {
  template<class T> class numeric_limits {
  public:
    static const bool is_specialized;
    static T min() throw;
    static T max() throw;
```

*

Template class numeric_limits

```
static const int digits;
   static const int digits10;
   static const bool is_signed;
   static const bool is_integer;
   static const bool is_exact;
   static const int radix;
   static T epsilon() throw;
   static T round_error() throw;
   static const int min_exponent;
   static const int min_exponent10;
   static const int max_exponent;
   static const int max_exponent10;
   static const bool has_infinity;
   static const bool has_quiet_NaN;
   static const bool has_signaling_NaN;
   static const bool has_denorm;
   static const bool has_denorm_loss;
   static T infinity() throw;
   static T quiet_NaN() throw;
   static T signaling_NaN() throw;
   static T denorm_min() throw;
   static const bool is_iec559;
   static const bool is_bounded;
   static const bool is_modulo;
   static const bool traps;
   static const bool tinyness_before;
   static const float_round_style round_style;
 };
}
```

The member is_specialized makes it possible to distinguish between fundamental types, which have 1 specializations, and non-scalar types, which do not.

DRAFT: 28 May 1996

2 The default numeric_limits<T> template shall have all members, but with 0 or false values.

18.2.1.2 numeric_limits members

[lib.numeric.limits.members]

```
static T min() throw;
```

- Minimum finite value. 159) 1
- 2 For floating types with denormalization, returns the minimum positive normalized value.
- 3 Meaningful for all specializations in which is_bounded == true, or is_bounded == false && is_signed == false.

```
static T max() throw();
```

- Maximum finite value. 160) 4
- 5 Meaningful for all specializations in which is_bounded == true.

```
static const int digits;
```

¹⁵⁹⁾ Equivalent to CHAR MIN, SHRT MIN, FLT_MIN, DBL_MIN, etc. 160) Equivalent to CHAR_MAX, SHRT_MAX, FLT_MAX, DBL_MAX, etc.

- **DRAFT: 28 May 1996**
- 6 Number of radix digits which can be represented without change.
- 7 For built-in integer types, the number of non-sign bits in the representation.
- For floating point types, the number of radix digits in the mantissa. 161) 8

```
static const int digits10;
```

- Number of base 10 digits which can be represented without change. 162) 9
- Meaningful for all specializations in which is_bounded == true. 10

```
static const bool is_signed;
```

- 11 True if the type is signed.
- 12 Meaningful for all specializations.

```
static const bool is_integer;
```

- 13 True if the type is integer.
- 14 Meaningful for all specializations.

```
static const bool is_exact;
```

- 15 True if the type uses an exact representation. All integer types are exact, but not all exact types are integer. For example, rational and fixed-exponent representations are exact but not integer.
- 16 Meaningful for all specializations.

```
static const int radix;
```

- For floating types, specifies the base or radix of the exponent representation (often 2). 163) 17
- For integer types, specifies the base of the representation. 164) 18
- Meaningful for all specializations. 19

```
static T epsilon() throw();
```

- Machine epsilon: the difference between 1 and the least value greater than 1 that is representable. 165) 20
- 21 Meaningful for all floating point types.

```
static T round_error() throw();
```

22 Measure of the maximum rounding error.

Box 40

(David Vandevoorde) This should include or reference the precise description as per LIA-1. The latter document was not available at the Santa Cruz post-meeting editing.

```
static const int min_exponent;
```

¹⁶¹⁾ Equivalent to FLT_MANT_DIG, DBL_MANT_DIG, LDBL_MANT_DIG.
162) Equivalent to FLT_DIG, DBL_DIG, LDBL_DIG.
163) Equivalent to FLT_RADIX.

¹⁶⁴⁾ Distinguishes types with bases other than 2 (e.g. BCD).

¹⁶⁵⁾ Equivalent to FLT EPSILON, DBL EPSILON, LDBL_EPSILON.

23	Minimum negative integer such that radix raised to the power of one less than that integer is a normalized floating point number. 166)	
24	Meaningful for all floating point types.	
	static const int min_exponent10;	
25	Minimum negative integer such that 10 raised to that power is in the range of normalized floating point numbers. 167)	I
26	Meaningful for all floating point types.	
	static const int max_exponent;	
27	Maximum positive integer such that radix raised to the power one less than that integer is a representable finite floating point number. ¹⁶⁸⁾	I
28	Meaningful for all floating point types.	
	static const int max_exponent10;	
29	Maximum positive integer such that 10 raised to that power is in the range of representable finite floating point numbers. ¹⁶⁹⁾	I
30	Meaningful for all floating point types.	
	static const bool has_infinity;	
31	True if the type has a representation for positive infinity.	
32	Meaningful for all floating point types.	
33	Shall be true for all specializations in which is_iec559 == true.	
	static const bool has_quiet_NaN;	
34	True if the type has a representation for a quiet (non-signaling) "Not a Number." (170)	
35	Meaningful for all floating point types.	1
36	Shall be true for all specializations in which is_iec559 == true.	
	static const bool has_signaling_NaN;	
37	True if the type has a representation for a signaling "Not a Number." 171)	
38	Meaningful for all floating point types.	ı
39	Shall be true for all specializations in which is_iec559 == true.	
	static const bool has_denorm;	
40	True if the type allows denormalized values (variable number of exponent bits). 172)	
41	Meaningful for all floating point types.	ı
	166) Equivalent to FLT_MIN_EXP, DBL_MIN_EXP, LDBL_MIN_EXP. 167) Equivalent to FLT_MIN_10_EXP, DBL_MIN_10_EXP, LDBL_MIN_10_EXP. 168) Equivalent to FLT_MAX_EXP, DBL_MAX_EXP, LDBL_MAX_EXP. 169) Equivalent to FLT_MAX_10_EXP, DBL_MAX_10_EXP, LDBL_MAX_10_EXP. 170) Required by LIA-1. 171) Required by LIA-1. 172) Required by LIA-1.	

static const bool has_denorm_loss;

True if loss of accuracy is detected as a denormalization loss, rather than as an inexact result. 173) 42

```
static T infinity() throw();
```

- Representation of positive infinity, if available. 174) 43
- Meaningful for all specializations for which has infinity == true. Required in specializations for 44 which is iec559 == true.

```
static T quiet_NaN() throw();
```

- Representation of a quiet "Not a Number," if available. 175) 45
- Meaningful for all specializations for which has quiet NaN == true. Required in specializations 46 for which is iec559 == true.

```
static T signaling_NaN() throw();
```

- Representation of a signaling "Not a Number," if available. 176) 47
- Meaningful for all specializations for which has_signaling_NaN == true. Required in specializa-48 tions for which is iec559 == true.

```
I
static T denorm_min() throw();
```

- Minimum positive denormalized value. 177) 49
- Meaningful for all floating point types. 50
- In specializations for which has denorm == false, returns the minimum positive normalized value. 51

```
static const bool is_iec559;
```

- True if and only if the type adheres to IEC 559 standard. 178) 52
- 53 Meaningful for all floating point types.

```
static const bool is bounded;
```

- True if the set of values representable by the type is finite. ¹⁷⁹ All built-in types are bounded, this member 54 would be false for arbitrary precision types.
- 55 Meaningful for all specializations.

```
static const bool is_modulo;
```

- True if the type is modulo. ¹⁸⁰⁾ A type is modulo if it is possible to add two positive numbers and have a 56 result which wraps around to a third number which is less.
- Generally, this is false for floating types, true for unsigned integers, and true for signed integers on 57 most machines.

¹⁷³⁾ See IEC 559. 174) Required by LIA-1. 175) Required by LIA-1.

¹⁷⁶⁾ Required by LIA-1.

¹⁷⁷⁾ Required by LIA-1.

¹⁷⁸⁾ International Electrotechnical Commission standard 559 is the same as IEEE 754.

¹⁷⁹⁾ Required by LIA-1.

¹⁸⁰⁾ Required by LIA-1.

Meaningful for all specializations.

```
static const bool traps;
```

- 59 true if trapping is implemented for the type. 181)
- 60 Meaningful for all specializations.

```
static const bool tinyness_before;
```

- 61 true if tinyness is detected before rounding. 182)
- Meaningful for all floating point types.

```
static const float_round_style round_style;
```

- The rounding style for the type. 183)
- 64 Meaningful for all floating point types. Specializations for integer types shall return round_toward_zero.

18.2.1.3 Type float_round_style

[lib.round.style]

```
namespace std {
  enum float_round_style {
    round_indeterminate = -1,
    round_toward_zero = 0,
    round_to_nearest = 1,
    round_toward_infinity = 2,
    round_toward_neg_infinity = 3
  };
}
```

- 1 The rounding mode for floating point arithmetic is characterized by the values:
 - round_indeterminate if the rounding style is indeterminable
 - round toward zero if the rounding style is toward zero
 - round_to_nearest if the rounding style is to the nearest representable value
 - round_toward_infinity if the rounding style is toward infinity
 - round_toward_neg_infinity if the rounding style is toward negative infinity

Box 41

The motion for introducing the above paragraph (motion 54 in Santa Cruz) mentioned addition (as copied literally from the C standard) instead of arithmetic. This almost certainly unintended but it is unclear whether transcendental functions (square root in particular) are affected as well.

181) Required by LIA-1.

¹⁸²⁾ Refer to IEC 559. Required by LIA-1.

¹⁸³⁾ Equivalent to FLT_ROUNDS. Required by LIA-1.

18.2.1.4 numeric_limits specializations

[lib.numeric.special]

All members shall be provided for all specializations. However, many values are only required to be meaningful under certain conditions (for example, epsilon() is only meaningful if is_integer is false). Any value which is not "meaningful" shall be set to 0 or false.

DRAFT: 28 May 1996

2 [Example:

```
namespace std {
 class numeric_limits<float> {
 public:
   static const bool is_specialized = true;
   inline static float min() throw() { return 1.17549435E-38F; }
    inline static float max() throw() { return 3.40282347E+38F; }
   static const int digits
                            = 24;
   static const int digits10 = 6;
   static const bool is_signed = true;
   static const bool is_integer = false;
   static const bool is_exact = false;
   static const int radix = 2;
   inline static float epsilon() throw()
                                             { return 1.19209290E-07F; }
   inline static float round_error() throw() { return 0.5F; }
   static const int min_exponent
                                  = -125;
   static const int min_exponent10 = - 37;
   static const int max_exponent = +128;
   static const int max_exponent10 = + 38;
                                     = true;
= true;
   static const bool has_infinity
   static const bool has_quiet_NaN
   static const bool has_signaling_NaN = true;
   static const bool has_denorm = false;
   static const bool has_denorm_loss = false;
   inline static float infinity()
                                     throw() { return ...; }
   inline static float quiet_NaN()
                                       throw() { return ...; }
    inline static float signaling NaN() throw() { return ...; }
   inline static float denorm_min()
                                       throw() { return min(); }
   static const bool is_iec559 = true;
   static const bool is_bounded = true;
   static const bool is_modulo = false;
   static const bool traps
                                = true;
   static const bool tinyness_before = true;
   static const float round style = round to nearest;
}
```

Box 42

(David Vandevoorde) I added the throw specifications to bring the above example in agreement with the foregoing prototypes.

DRAFT: 28 May 1996

18.2.2 C Library [lib.c.limits]

1 Header <climits > (Table 26):

Table 26—Header <climits> synopsis

Type			Name(s)		
Values:					
CHAR_BIT	INT_MAX	LONG_MIN	SCHAR_MIN	UCHAR_MAX	USHRT_MAX
CHAR_MAX	INT_MIN	MB_LEN_MAX	SHRT_MAX	UINT_MAX	
CHAR_MIN	LONG_MAX	SCHAR_MAX	SHRT_MIN	ULONG_MAX	

- 2 The contents are the same as the Standard C library.
- 3 Header <cfloat> (Table 27):

Table 27—Header <cfloat> synopsis

Type		Name(s)	
Values:			
DBL_DIG	DBL_MIN_EXP	FLT_MIN_10_EXP	LDBL_MAX_10_EXP
DBL_EPSILON	FLT_DIG	FLT_MIN_EXP	LDBL_MAX_EXP
DBL_MANT_DIG	FLT_EPSILON	FLT_RADIX	LDBL_MIN
DBL_MAX	FLT_MANT_DIG	FLT_ROUNDS	LDBL_MIN_10_EXP
DBL_MAX_10_EXP	FLT_MAX	LDBL_DIG	LDBL_MIN_EXP
DBL_MAX_EXP	FLT_MAX_10_EXP	LDBL_EPSILON	
DBL_MIN	FLT_MAX_EXP	LDBL_MANT_DIG	
DBL_MIN_10_EXP	FLT_MIN	LDBL_MAX	

4 The contents are the same as the Standard C library.

SEE ALSO: ISO C subclause 7.1.5, 5.2.4.2.2, 5.2.4.2.1.

18.3 Start and termination

[lib.support.start.term]

1 Header <cstdlib> (partial), Table 28:

Table 28—Header <cstdlib> synopsis

Type	Name(s)		
Macros:	EXIT_FAILURE		EXIT_SUCCESS
Functions:	abort	atexit	exit

2 The contents are the same as the Standard C library, with the following changes:

atexit(void (*f)(void))

- The function atexit(), has additional behavior in this International Standard:
 - For the execution of a function registered with atexit, if control leaves the function because it provides no handler for a thrown exception, terminate() is called (18.6.3.3).

exit(int status)

- **DRAFT: 28 May 1996**
- 4 The function exit() has additional behavior in this International Standard:
 - First, objects with static storage duration are destroyed and functions registered by calling atexit are called. 184) Objects with static storage duration are destroyed in the reverse order of the completion of their constructor. (Automatic objects are not destroyed as a result of calling exit().) Functions registered with atexit are called in the reverse order of their registration. (186) A function registered with atexit before an object obj1 of static storage duration is initialized will not be called until obj1's destruction has completed. A function registered with atexit after an object obj2 of static storage duration is initialized will be called before obj2's destruction starts.
 - Next, all open C streams (as mediated by the function signatures declared in <cstdio>) with unwritten buffered data are flushed, all open C streams are closed, and all files created by calling tmpfile() are removed. 187)
 - Finally, control is returned to the host environment. If status is zero or EXIT_SUCCESS, an implementation-defined form of the status successful termination is returned. If status is EXIT FAILURE, an implementation-defined form of the status unsuccessful termination is returned. Otherwise the status returned is implementation-defined. 188)
- 5 The function exit() never returns to its caller.

SEE ALSO: subclauses 3.6, 3.6.3, ISO C subclause 7.10.4.

18.4 Dynamic memory management

[lib.support.dynamic]

The header <new> defines several functions that manage the allocation of dynamic storage in a program. 1 It also defines components for reporting storage management errors.

Header <new> synopsis

```
// for size_t
#include <cstdlib>
#include <exception>
                        // for exception
namespace std {
 class bad_alloc;
 struct nothrow_t {};
 const nothrow_t nothrow;
 typedef void (*new_handler)();
 new_handler set_new_handler(new_handler new_p) throw();
 void* operator new(size_t size) throw(std::bad_alloc);
 void* operator new(size_t size, const std::nothrow_t&) throw();
 void operator delete(void* ptr) throw();
 void operator delete(void* ptr, const std::nothrow_t&) throw();
 void* operator new[](size_t size) throw(std::bad_alloc);
 void* operator new[](size_t size, const std::nothrow_t&) throw();
 void operator delete[](void* ptr) throw();
 void operator delete[](void* ptr, const std::nothrow_t&) throw();
```

The function signature atexit(void (*)()), is declared in <cstdlib>.

Objects with automatic storage duration are all destroyed in a program whose function main() contains no automatic objects and executes the call to exit(). Control can be transferred directly to such a main() by throwing an exception that is caught in main().
186) A function is called for every time it is registered.

Any C streams associated with cin, cout, etc (27.3) are flushed and closed when static objects are destroyed in the previous phase. The function tmpfile() is declared in <cstdio>.

The macros EXIT_FAILURE and EXIT_SUCCESS are defined in <cstdlib>.

```
void* operator new (size_t size, void* ptr) throw();
void* operator new[](size_t size, void* ptr) throw();
void operator delete (void* ptr, void*) throw();
void operator delete[](void* ptr, void*) throw();
```

SEE ALSO: subclauses 1.6, 3.7.3, 5.3.4, 5.3.5, 12.5, subclause 20.4, Memory.

Box 43

The division of labor between the global namespace and namespace std should probably be reexamined ARK 9/95

18.4.1 Storage allocation and deallocation

[lib.new.delete]

18.4.1.1 Single-object forms

[lib.new.delete.single]

```
void* operator new(size_t size) throw(bad_alloc);
```

Effects: The *allocation function* (3.7.3.1) called by a *new-expression* (5.3.4) to allocate *size* bytes of storage suitably aligned to represent any object of that size.

Replaceable: a C++ program may define a function with this function signature that displaces the default version defined by the C++ Standard library.

Required behavior: Return a pointer to dynamically allocated storage (3.7.3), or else throw a bad_alloc exception.

Default behavior:

- Executes a loop: Within the loop, the function first attempts to allocate the requested storage. Whether the attempt involves a call to the Standard C library function malloc is unspecified.
- Returns a pointer to the allocated storage if the attempt is successful. Otherwise, if the last argument to set_new_handler() was a null pointer, throw bad_alloc.
- Otherwise, the function calls the current *new_handler* (18.4.2.2). If the called function returns, the loop repeats.
- The loop terminates when an attempt to allocate the requested storage is successful or when a called *new handler* function does not return.

```
void* operator new(size_t size, const nothrow_t&) throw();
```

Effects: Same as above, except that it is called by a placement version of a *new-expression* when a C++ program prefers a null pointer result as an error indication, instead of a bad_alloc exception.

Replaceable: a C++ program may define a function with this function signature that displaces the default version defined by the C++ Standard library.

Required behavior: Return a pointer to dynamically allocated storage (3.7.3), or else return a null pointer. This nothrow version of operator new returns a pointer obtained as if acquired from the ordinary version. This requirement is binding on a replacement version of this function.

Default behavior:

- Executes a loop: Within the loop, the function first attempts to allocate the requested storage. Whether the attempt involves a call to the Standard C library function malloc is unspecified.
- Returns a pointer to the allocated storage if the attempt is successful. Otherwise, if the last argument to set_new_handler() was a null pointer, return a null pointer.
- Otherwise, the function calls the current new_handler (18.4.2.2). If the called function returns, the loop repeats.
- The loop terminates when an attempt to allocate the requested storage is successful or when a called *new handler* function does not return. If the called *new handler* function terminates by throwing a

DRAFT: 28 May 1996

bad_alloc exception, the function returns a null pointer.

1 [Example:

Effects: The *deallocation function* (3.7.3.2) called by a *delete-expression* to render the value of ptr invalid.

Replaceable: a C++ program may define a function with this function signature that displaces the default version defined by the C++ Standard library.

Required behavior: accept a value of *ptr* that is null or that was returned by an earlier call to the default operator new(size_t) or operator new(size_t,const nothrow_t&).

Default behavior:

- For a null value of ptr, do nothing.
- Any other value of ptr shall be a value returned earlier by a call to the default operator new, which was not invalidated by an intervening call to operator delete(void*) (17.3.3.7). For such a non-null value of ptr, reclaims storage allocated by the earlier call to the default operator new.

Notes: It is unspecified under what conditions part or all of such reclaimed storage is allocated by a subsequent call to operator new or any of calloc, malloc, or realloc, declared in <cstdlib>.

18.4.1.2 Array forms

[lib.new.delete.array]

```
void* operator new[](size_t size) throw(bad_alloc);
```

Effects: The *allocation function* (3.7.3.1) called by the array form of a *new-expression* (5.3.4) to allocate *size* bytes of storage suitably aligned to represent any array object of that size or smaller. ¹⁸⁹⁾

Replaceable: a C++ program can define a function with this function signature that displaces the default version defined by the C++ Standard library.

Required behavior: Same as for operator new(size_t). This nothrow version of operator new[] returns a pointer obtained as if acquired from the ordinary version. This requirement is binding on a replacement version of this function.

Default behavior: Returns operator new(size).

```
void* operator new[](size_t size, const nothrow_t&) throw();
```

Effects: Same as above, except that it is called by a placement version of a *new-expression* when a C++ program prefers a null pointer result as an error indication, instead of a bad alloc exception.

Replaceable: a C++ program can define a function with this function signature that displaces the default version defined by the C++ Standard library.

```
Required behavior: Same as for operator new(size_t,const nothrow_t&).
```

```
Default behavior: Returns operator new(size,nothrow).
```

```
void operator delete[](void* ptr) throw();
void operator delete[](void* ptr, const std::nothrow_t&) throw();
```

¹⁸⁹⁾ It is not the direct responsibility of operator <code>new[](size_t)</code> or operator <code>delete[](void*)</code> to note the repetition count or element size of the array. Those operations are performed elsewhere in the array <code>new</code> and <code>delete</code> expressions. The array <code>new</code> expression, may, however, increase the <code>size</code> argument to <code>operator new[](size_t)</code> to obtain space to store supplemental information.

DRAFT: 28 May 1996

Box 44

The array form void operator delete[](void* ptr, const std::nothrow_t&) throw(); was added during editing to correct an oversight in issue 18-014. BGD 1/96

Effects: The *deallocation function* (3.7.3.2) called by the array form of a *delete-expression* to render the value of *ptr* invalid.

Replaceable: a C++ program can define a function with this function signature that displaces the default version defined by the C++ Standard library.

Required behavior: accept a value of *ptr* that is null or that was returned by an earlier call to operator new[](size_t) or operator new[](size_t,const std::nothrow_t&).

Default behavior:

- For a null value of ptr, does nothing.
- Any other value of ptr shall be a value returned earlier by a call to the default operator new[](size_t). For such a non-null value of ptr, reclaims storage allocated by the earlier call to the default operator new[].
- It is unspecified under what conditions part or all of such reclaimed storage is allocated by a subsequent call to operator new or any of calloc, malloc, or realloc, declared in <cstdlib>.

18.4.1.3 Placement forms

[lib.new.delete.placement]

1 These functions are reserved, a C++ program may not define functions that displace the versions in the Standard C++ library (17.3.3).

```
void* operator new(size_t size, void* ptr) throw();
```

Returns: ptr.

Notes: Intentionally performs no other action.

2 [Example: This can be useful for constructing an object at a known address:

```
char place[sizeof(Something)];
Something* p = new (place) Something();

—end example]
void* operator new[](size_t size, void* ptr) throw();
```

Returns: ptr.

Notes: Intentionally performs no other action.

```
void operator delete(void* ptr, void*) throw();
```

Effects: Intentionally performs no action.

Notes: Default function called for a placement delete expression. Complements default placement new.

```
void operator delete[](void* ptr, void*) throw();
```

Effects: Intentionally performs no action.

Notes: Default function called for a placement array delete expression. Complements default placement new[].

18.4.2 Storage allocation errors

[lib.alloc.errors]

¹⁹⁰⁾ The value must not have been invalidated by an intervening call to operator delete[](void*) (17.3.3.7).

18.4.2.1 Class bad_alloc

[lib.bad.alloc]

```
namespace std {
  class bad_alloc : public exception {
   public:
     bad_alloc() throw();
     bad_alloc(const bad_alloc&) throw();
     bad_alloc& operator=(const bad_alloc&) throw();
     virtual ~bad_alloc() throw();
     virtual const char* what() const throw();
  };
}
```

1 The class bad_alloc defines the type of objects thrown as exceptions by the implementation to report a failure to allocate storage.

```
bad_alloc() throw();
```

Effects: Constructs an object of class bad_alloc.

```
bad_alloc(const bad_alloc&) throw();
bad_alloc& operator=(const bad_alloc&) throw();
```

Effects: Copies an object of class bad_alloc.

Notes: The result of calling what () on the newly constructed object is implementation-defined.

```
virtual const char* what() const throw();
```

Returns: An implementation-defined value.

18.4.2.2 Type new_handler

[lib.new.handler]

```
typedef void (*new_handler)();
```

The type of a *handler function* to be called by operator new() or operator new[]() (18.4.1) when they cannot satisfy a request for additional storage.

Required behavior: A new_handler shall perform one of the following:

- make more storage available for allocation and then return;
- throw an exception of type bad_alloc or a class derived from bad_alloc;
- call either abort() or exit();

Default behavior: The implementation's default <code>new_handler</code> throws an exception of type bad alloc.

18.4.2.3 set_new_handler

[lib.set.new.handler]

```
\verb|new_handler set_new_handler(new_handler | new_p) | throw();
```

Effects: Establishes the function designated by new_p as the current new_handler.

Returns: the previous new_handler.

18.5 Type identification

[lib.support.rtti]

The header <typeinfo> defines a type associated with type information generated by the implementation. It also defines two types for reporting dynamic type identification errors.

Header <typeinfo> synopsis

```
#include <exception> // for exception

namespace std {
   class type_info;
   class bad_cast;
   class bad_typeid;
}
```

SEE ALSO: subclauses 5.2.7, 5.2.8.

18.5.1 Class type_info

[lib.type.info]

```
namespace std {
  class type_info {
   public:
     virtual ~type_info();
     bool operator==(const type_info& rhs) const;
     bool operator!=(const type_info& rhs) const;
     bool before(const type_info& rhs) const;
     const char* name() const;
   private:
     type_info(const type_info& rhs);
     type_info& operator=(const type_info& rhs);
   };
}
```

The class type_info describes type information generated by the implementation. Objects of this class effectively store a pointer to a name for the type, and an encoded value suitable for comparing two types for equality or collating order. The names, encoding rule, and collating sequence for types are all unspecified and may differ between programs.

```
bool operator==(const type_info& rhs) const;
```

Effects: Compares the current object with *rhs*.

Returns: true if the two values describe the same type.

```
bool operator!=(const type_info& rhs) const;
```

```
Returns: !(*this == rhs).
```

bool before(const type_info& rhs) const;

Effects: Compares the current object with *rhs*.

Returns: true if *this precedes *rhs* in the implementation's collation order.

```
const char* name() const;
```

Returns: an implementation-defined value.

Notes: The message may be a null-terminated multibyte string (17.2.2.1.3.2), suitable for conversion and display as a wstring (21.2.4, 22.2.1.5)

```
type_info(const type_info& rhs);
type_info& operator=(const type_info& rhs);
```

Effects: Copies a type_info object.

Notes: Since the copy constructor and assignment operator for type_info are private to the class, objects of this type cannot be copied.

18.5.2 Class bad cast

[lib.bad.cast]

```
namespace std {
  class bad_cast : public exception {
   public:
     bad_cast() throw();
     bad_cast(const bad_cast&) throw();
     bad_cast& operator=(const bad_cast&) throw();
     virtual ~bad_cast() throw();
     virtual const char* what() const throw();
  };
}
```

1 The class bad_cast defines the type of objects thrown as exceptions by the implementation to report the execution of an invalid *dynamic-cast* expression (5.2.7).

```
bad_cast() throw();
```

Effects: Constructs an object of class bad_cast.

```
bad_cast(const bad_cast&) throw();
bad_cast& operator=(const bad_cast&) throw();
```

Effects: Copies an object of class bad_cast.

Notes: The result of calling what () on the newly constructed object is implementation-defined.

```
virtual const char* what() const throw();
```

Returns: An implementation-defined value.

Notes: The message may be a null-terminated multibyte string (17.2.2.1.3.2), suitable for conversion and display as a wstring (21.2.4, 22.2.1.5)

18.5.3 Class bad_typeid

[lib.bad.typeid]

```
namespace std {
  class bad_typeid : public exception {
  public:
    bad_typeid() throw();
    bad_typeid(const bad_typeid&) throw();
    bad_typeid& operator=(const bad_typeid&) throw();
    virtual ~bad_typeid() throw();
    virtual const char* what() const throw();
  };
}
```

The class bad_typeid defines the type of objects thrown as exceptions by the implementation to report a null pointer in a *typeid* expression (5.2.8).

```
bad_typeid() throw();
```

Effects: Constructs an object of class bad_typeid.

```
bad_typeid(const bad_typeid&) throw();
bad_typeid& operator=(const bad_typeid&) throw();
```

Effects: Copies an object of class bad typeid.

Notes: The result of calling what () on the newly constructed object is implementation-defined.

```
virtual const char* what() const throw();
```

Returns: An implementation-defined value.

Notes: The message may be a null-terminated multibyte string (17.2.2.1.3.2), suitable for conversion and display as a wstring (21.2.4, 22.2.1.5)

18.6 Exception handling

[lib.support.exception]

The header <exception> defines several types and functions related to the handling of exceptions in a C++ program.

Header <exception> synopsis

```
namespace std {
  class exception;
  class bad_exception;

  typedef void (*unexpected_handler)();
  unexpected_handler set_unexpected(unexpected_handler f) throw();
  void unexpected();

  typedef void (*terminate_handler)();
  terminate_handler set_terminate(terminate_handler f) throw();
  void terminate();

  bool uncaught_exception();
}
```

SEE ALSO: subclause 15.5.

18.6.1 Class exception

[lib.exception]

```
namespace std {
  class exception {
  public:
     exception() throw();
     exception(const exception&) throw();
     exception& operator=(const exception&) throw();
     virtual ~exception() throw();
     virtual const char* what() const throw();
  };
}
```

1 The class exception defines the base class for the types of objects thrown as exceptions by C++ Standard library components, and certain expressions, to report errors detected during program execution.

```
exception() throw();
```

Effects: Constructs an object of class exception.

Notes: Does not throw any exceptions.

```
exception(const exception&) throw();
exception& operator=(const exception&) throw();
```

Effects: Copies an exception object.

Notes: The effects of calling what () after assignment are implementation-defined.

```
virtual ~exception() throw();
```

Effects: Destroys an object of class exception.

Notes: Does not throw any exceptions.

```
virtual const char* what() const throw();
```

Returns: An implementation-defined NTBS.

Notes: The message may be a null-terminated multibyte string (17.2.2.1.3.2), suitable for conversion and display as a wstring (21.2.4, 22.2.1.5)

18.6.2 Violating exception-specifications

[lib.exception.unexpected]

18.6.2.1 Class bad_exception

[lib.bad.exception]

```
namespace std {
  class bad_exception : public exception {
   public:
     bad_exception() throw();
     bad_exception(const bad_exception&) throw();
     bad_exception& operator=(const bad_exception&) throw();
     virtual ~bad_exception() throw();
     virtual const char* what() const throw();
  };
}
```

1 The class bad_exception defines the type of objects thrown as described in (15.5.2).

```
bad_exception() throw();
```

Effects: Constructs an object of class bad_exception.

```
bad_exception(const bad_exception&) throw();
bad_exception& operator=(const bad_exception&) throw();
```

Effects: Copies an object of class bad_exception.

Notes: The result of calling what () on the newly constructed object is implementation-defined.

```
virtual const char* what() const throw();
```

Returns: An implementation-defined value.

Notes: The message may be a null-terminated multibyte string (17.2.2.1.3.2), suitable for conversion and display as a wstring (21.2.4, 22.2.1.5)

DRAFT: 28 May 1996

18.6.2.2 Type unexpected_handler

[lib.unexpected.handler]

```
typedef void (*unexpected_handler)();
```

1 The type of a *handler function* to be called by unexpected() when a function attempts to throw an exception not listed in its *exception-specification*.

Required behavior: an *unexpected_handler* shall either throw an exception or terminate execution of the program without returning to the caller. An *unexpected_handler* may perform any of the following:

- throw an exception that satisfies the exception specification;
- throw a bad_exception exception;

```
— call terminate();
```

— call either abort() or exit();

Default behavior: The implementation's default unexpected handler calls terminate().

18.6.2.3 set_unexpected

[lib.set.unexpected]

```
unexpected_handler set_unexpected(unexpected_handler f) throw();
```

Effects: Establishes the function designated by f as the current unexpected handler.

Requires: f shall not be a null pointer.

Returns: The previous unexpected_handler.

18.6.2.4 unexpected

[lib.unexpected]

void unexpected();

1 Called by the implementation when a function with an *exception-specification* throws an exception that is not listed in the *exception-specification* (15.5.2).

Effects: Calls the current unexpected handler handler function (18.6.2.2).

18.6.3 Abnormal termination

[lib.exception.terminate]

18.6.3.1 Type terminate handler

[lib.terminate.handler]

typedef void (*terminate_handler)();

1 The type of a *handler function* to be called by terminate() when terminating exception processing.

Required behavior: A terminate_handler shall terminate execution of the program without returning to the caller.

Default behavior: The implementation's default terminate_handler calls abort().

18.6.3.2 set_terminate

[lib.set.terminate]

terminate_handler set_terminate(terminate_handler f) throw();

Effects: Establishes the function designated by *f* as the current handler function for terminating exception processing.

Requires: *f* shall not be a null pointer.

Returns: The previous terminate handler.

18.6.3.3 terminate

[lib.terminate]

void terminate();

1 Called by the implementation when exception handling must be abandoned for any of several reasons (15.5.1).

Effects: Calls the current terminate_handler handler function (18.6.3.1).

18.6.4 uncaught_exception

[lib.uncaught]

bool uncaught_exception();

Returns: true after completing evaluation of the object to be thrown until completing the initialization of the *exception-declaration* in the matching handler (15.5.3).

Notes: When uncaught_exception() is true, throwing an exception can result in a call of terminate (15.5.1).

18.7 Other runtime support

[lib.support.runtime]

Headers <cstdarg> (variable arguments), <csetjmp> (nonlocal jumps), <ctime> (system clock
clock(), time()), <csignal> (signal handling), and <cstdlib> (runtime environment
getenv(), system()).

Table 29—Header <cstdarg> synopsis

Type		Name(s)	
Macros:	va_arg	va_end	va_start
Type:	va_list		

Table 30—Header <csetjmp> synopsis

Type Name(
Macro:	setjmp
Type:	jmp_buf
Function:	longjmp

Table 31—Header <ctime> synopsis

Туре	Name(s)	
Macros:	CLOCKS_PER_SEC	
Types:	clock_t	
Functions:	clock	

Table 32—Header <csignal> synopsis

Type	Name(s)			
Macros:	SIGABRT	SIGILL	SIGSEGV	SIG_DFL
SIG_IGN	SIGFPE	SIGINT	SIGTERM	SIG_ERR
Type:	sig_atomic_t			
Functions:	raise	signal		

Table 33—Header <cstdlib> synopsis

Type	Name(s)	
Functions:	getenv	system

- 2 The contents are the same as the Standard C library, with the following changes:
- The restrictions that ISO C places on the second parameter to the va_start() macro in header <stdarg.h> are different in this International Standard. The parameter parmN is the identifier of the rightmost parameter in the variable parameter list of the function definition (the one just before the . . .). If the parameter parmN is declared with a function, array, or reference type, or with a type that is not compatible with the type that results when passing an argument for which there is no parameter, the behavior is undefined.

SEE ALSO: ISO C subclause 4.8.1.1.

The function signature longjmp(jmp_buf jbuf, int val) has more restricted behavior in this International Standard. If any automatic objects would be destroyed by a thrown exception transferring control to another (destination) point in the program, then a call to longjmp(jbuf, val) at the throw

point that transfers control to the same (destination) point has undefined behavior.

SEE ALSO: ISO C subclause 7.10.4, 7.8, 7.6, 7.12.

19 Diagnostics library

[lib.diagnostics]

- 1 This clause describes components that C++ programs may use to detect and report error conditions.
- The following subclauses describe components for reporting several kinds of exceptional conditions, documenting program assertions, and a global variable for error number codes, as summarized in Table 34:

Subclause	Header(s)
19.1 Exception classes	<stdexcept></stdexcept>
19.2 Assertions	<cassert></cassert>
19.3 Error numbers	<cerrno></cerrno>

19.1 Exception classes

[lib.std.exceptions]

- 1 The Standard C++ library provides classes to be used to report certain errors (17.3.4.8) in C++ programs. In the error model reflected in these classes, errors are divided into two broad categories: *logic* errors and *runtime* errors.
- The distinguishing characteristic of logic errors is that they are due to errors in the internal logic of the program. In theory, they are preventable.
- By contrast, runtime errors are due to events beyond the scope of the program. They cannot be easily predicted in advance. The header <stdexcept> defines several types of predefined exceptions for reporting errors in a C++ program. These exceptions are related via inheritance.

Header <stdexcept> synopsis

```
#include <exception>
#include <string>

namespace std {
   class logic_error;
    class domain_error;
   class invalid_argument;
   class length_error;
   class out_of_range;
   class runtime_error;
   class range_error;
   class overflow_error;
   class underflow_error;
}
```

19.1.1 Class logic_error

[lib.logic.error]

```
namespace std {
  class logic_error : public exception {
   public:
     logic_error(const string& what_arg);
   };
}
```

The class logic_error defines the type of objects thrown as exceptions to report errors presumably detectable before the program executes, such as violations of logical preconditions or class invariants.

DRAFT: 28 May 1996

```
logic_error(const string& what_arg);
```

Effects: Constructs an object of class logic_error. **Postcondition:** what() == what arg.data().

19.1.2 Class domain_error

[lib.domain.error]

```
namespace std {
  class domain_error : public logic_error {
  public:
    domain_error(const string& what_arg);
  };
}
```

1 The class domain_error defines the type of objects thrown as exceptions by the implementation to report domain errors.

```
domain_error(const string& what_arg);
```

Effects: Constructs an object of class domain_error. **Postcondition:** what() == what_arg.data().

19.1.3 Class invalid_argument

[lib.invalid.argument]

```
namespace std {
  class invalid_argument : public logic_error {
  public:
    invalid_argument(const string& what_arg);
  };
}
```

1 The class invalid_argument defines the type of objects thrown as exceptions to report an invalid argument.

```
invalid_argument(const string& what_arg);
```

Effects: Constructs an object of class invalid_argument.

Postcondition: what() == what arg.data().

19.1.4 Class length_error

[lib.length.error]

```
namespace std {
  class length_error : public logic_error {
  public:
    length_error(const string& what_arg);
  };
}
```

1 The class length_error defines the type of objects thrown as exceptions to report an attempt to produce an object whose length exceeds its maximum allowable size.

```
length_error(const string& what_arg);
```

Effects: Constructs an object of class length_error. **Postcondition:** what() == what_arg.data().

19.1.5 Class out of range

[lib.out.of.range]

```
namespace std {
  class out_of_range : public logic_error {
  public:
    out_of_range(const string& what_arg);
  };
}
```

The class out_of_range defines the type of objects thrown as exceptions to report an argument value not in its expected range.

```
out_of_range(const string& what_arg);
```

Effects: Constructs an object of class out_of_range. **Postcondition:** what() == what_arg.data().

19.1.6 Class runtime_error

[lib.runtime.error]

```
namespace std {
  class runtime_error : public exception {
  public:
    runtime_error(const string& what_arg);
  };
}
```

1 The class runtime_error defines the type of objects thrown as exceptions to report errors presumably detectable only when the program executes.

```
runtime_error(const string& what_arg);
```

Effects: Constructs an object of class runtime_error.

Postcondition: what() == what_arg.data().

19.1.7 Class range_error

[lib.range.error]

```
namespae std {
  class range_error : public runtime_error {
  public:
    range_error(const string& what_arg);
  };
}
```

1 The class range_error defines the type of objects thrown as exceptions to report range errors in internal computations.

```
range_error(const string& what_arg);
```

Effects: Constructs an object of class range_error. **Postcondition:** what() == what_arg.data().

19.1.8 Class overflow_error

[lib.overflow.error]

```
namespace std {
  class overflow_error : public runtime_error {
  public:
     overflow_error(const string& what_arg);
  };
}
```

1 The class overflow_error defines the type of objects thrown as exceptions to report an arithmetic overflow error.

```
overflow_error(const string& what_arg);
```

Effects: Constructs an object of class overflow_error. **Postcondition:** what() == what_arg.data().

19.1.9 Class underflow_error

[lib.underflow.error]

```
namespace std {
  class underflow_error : public runtime_error {
  public:
    underflow_error(const string& what_arg);
  };
}
```

1 The class underflow_error defines the type of objects thrown as exceptions to report an arithmetic underflow error.

```
underflow_error(const string& what_arg);
```

Effects: Constructs an object of class underflow_error.

Postcondition: what() == what_arg.data().

19.2 Assertions [lib.assertions]

- 1 Provides macros for documenting C++ program assertions, and for disabling the assertion checks.
- 2 Header <cassert > (Table 35):

Table 35—Header <cassert> synopsis

Type	Name(s)
Macro:	assert

The contents are the same as the Standard C library.

SEE ALSO: ISO C subclause 7.2.

19.3 Error numbers [lib.errno]

1 Header <cerrno> (Table 36):

Table 36—Header <cerrno> synopsis

Type	Name(s)		
Macros:	EDOM	ERANGE	errno

2 The contents are the same as the Standard C library.

SEE ALSO: ISO C subclause 7.1.4, 7.2, Amendment 1 subclause 4.3.

20 General utilities library

[lib.utilities]

- This clause describes components used by other elements of the Standard C++ library. These components may also be used by C++ programs.
- The following subclauses describe utility and allocator requirements, utility components, function objects, dynamic memory management utilities, and date/time utilities, as summarized in Table 37:

Table 37—General utilities library summary

Subclause	Header(s)
20.1 Requirements	
20.2 Utility components	<utility></utility>
20.3 Function objects	<functional></functional>
20.4 Memory	<memory></memory>
20.5 Date and time	<ctime></ctime>

20.1 Requirements

[lib.utility.requirements]

1 This subclause describes requirements on template arguments. Subclauses 20.1.1 through 20.1.3 describe requirements on types used to instantiate templates. Subclause 20.1.4 describes the requirements on storage allocators.

20.1.1 Equality comparison

[lib.equalitycomparable]

In the following Table 38, T is a type to be supplied by a C++ program instantiating a template, a and b are values of type T.

Table 38—EqualityComparable requirements

expression	return type	post-condition	complexity
a == b	convertible to bool	== is an equivalence relationship	constant

20.1.2 Less than comparison

[lib.lessthancomparable]

In the following Table 39, T is a type to be supplied by a C++ program instantiating a template, a and b are values of type T.

Table 39—LessThanComparable requirements

expression	return type	post-condition	complexity
a < b	convertible to bool	< is a strict weak ordering relation (25.3)	constant

20.1.3 Copy construction

[lib.copyconstructible]

In the following Table 40, T is a type to be supplied by a C++ program instantiating a template, t is a value of type T, and u is a value of type const T.

Table 40—CopyConstructible requirements

DRAFT: 28 May 1996

expression	return type	post-condition	complexity
T(t)		t is equivalent to T(t)	constant
T(u)		u is equivalent to T(u)	constant
t.~T()			constant
&t	T*	denotes the address of t	constant
&u	const T*	denotes the address of u	constant

The default constructor is not required. Certain container class member function signatures specify the default constructor as a default argument. T() must be a well-defined expression (8.5) if one of those signatures is called using the default argument (8.3.6).

20.1.4 Allocator requirements

[lib.allocator.requirements]

- The library describes a standard set of requirements for *allocators*, which are objects that encapsulate the information about an allocation model. This information includes the knowledge of pointer types, the type of their difference, the type of the size of objects in this allocation model, as well as the memory allocation and deallocation primitives for it. All of the containers (23) are parameterized in terms of allocators.
- Table 41 describes the requirements on types manipulated through allocators. All the operations on the allocators are expected to be amortized constant time.

Table 41—Descriptive variable definitions

Variable	Definition
X	An Allocator class
Т	any type
t	a value of type const T&
a, a1, a2	Values of type X&
р	a value of type X::pointer obtained by calling allocate on some al where al == a.
d	a value of type X::const_pointer obtained by conversion from a value p.
r	a value of type X::reference obtained by applying unary operator* to a value p.
s	a value of type X::const_reference obtained by applying unary operator* to a value q or by conversion from a value r.
u	a value of type X::rebind <u>::const_pointer for some type U, obtained by calling member al.allocate on some al where al == a.</u>
n	a value of type X::size_type.

3

Table 42—Allocator requirements

expression	return type	assertion/note pre/post-condition
X::pointer	c∳nvertible to T* and void*	
X::const_pointer	convertible to const T* and const void*	
X::reference	convertible to T&	
X::const_reference	convertible to const T&	
X::value_type	Identical to T	
X::size_type	unsigned integral type	the type that can represent the size of the largest object in the allocation model.
X::difference_type	signed integral type	the type that can represent the dif- ference between any two pointers in the allocation model.
typename X:: rebind <u>::other</u>	for X an instantiation of XT <t>, the type XT<u>.</u></t>	
X a;		note: a destructor is assumed.
a.address(r)	X::pointer	
a.address(s)	X::const_pointer	
<pre>a.allocate(n) a.allocate(n,u)</pre>	X::pointer	memory is allocated for n objects of type T but objects are not constructed. allocate may raise an appropriate exception. The result is a random access iterator.
a.deallocate(p)	(not used)	all the objects in the area pointed by p should be destroyed prior to the call of deallocate
new(x) T	X::pointer	<pre>new((void*)x.allocate(1)) T</pre>
new(x) T[n]	X::pointer	<pre>new((void*)x.allocate(n)) T[n]</pre>
a.max_size()	X::size_type	the largest value that can mean- ingfully be passed to X::allocate().
a1 == a2	bool	Returns true iff the two allocators are interchangeable, such that storage allocated from each can be deallocated via the other.
a1 != a2	bool	same as ! (a1 == a2)
a1 = a2	X&	post: a1 == a2
X a1(a2);		post: a1 == a2
x.construct(p,u)	(not used)	Effect: new((void*)p) T(u)
x.destroy(p)	(not used)	Effect: ((T*)p)->~T()

It is assumed that any pointer types have a (possibly lossy) conversion to void*, yielding a pointer sufficient for use as the this value in a constructor or destructor, and a conversion to XT<void>::const_pointer (for appropriate XT) as well, for use by X::allocate.

Box 45

Change: Modified the requirements for conversions from X::pointer to X::const_pointer and XT<void>::const_pointer. An issue will be opened on whether this is the correct and complete set of necessary conversions. (E.g. what about the reference types?)

The second parameter to the call a .allocate in the table above is an implementation-defined hint from the container implementor to the allocator, typically as an aid for locality of reference [191].

Box 46

Change: The expression allocate<U>(n,u) in N0790R1 was changed to allocate(n,u), replacing the member template with reliance on the required pointer-to-void conversion. This resolves implementability problems.

20.2 Utility components

Returns: !(x == y).

[lib.utility]

1 This subclause contains some basic template functions and classes that are used throughout the rest of the library.

Header <utility> synopsis

```
namespace std {
// subclause 20.2.1, operators:
   namespace rel_ops {
     template<class T> bool operator!=(const T&, const T&);
     template<class T> bool operator> (const T&, const T&);
     template<class T> bool operator>=(const T&, const T&);
     template<class T> bool operator>=(const T&, const T&);
}

// subclause 20.2.2, pairs:
   template <class T1, class T2> struct pair;
   template <class T1, class T2>
     bool operator==(const pair<T1,T2>&, const pair<T1,T2>&);
   template <class T1, class T2>
     bool operator< (const pair<T1,T2>&, const pair<T1,T2>&);
   template <class T1, class T2> pair<T1,T2> make_pair(const T1&, const T2&);
}
```

20.2.1 Operators [lib.operators]

To avoid redundant definitions of operator! = out of operator == and operators >, <=, and >= out of operator<, the library provides the following:

```
template <class T> bool operator!=(const T& x, const T& y);

Requires: Type T is EqualityComparable (20.1.1).
```

```
template <class T> bool operator>(const T& x, const T& y);
```

¹⁹¹⁾ In a container member function, the address of an adjacent element is often a good choice to pass for this argument.

1

2

```
Requires: Type T is LessThanComparable (20.1.2).
Returns: y < x.
template <class T> bool operator<=(const T& x, const T& y);
Requires: Type T is LessThanComparable (20.1.2).
Returns: !(y < x).
template <class T> bool operator>=(const T& x, const T& y);
Requires: Type T is LessThanComparable (20.1.2).
Returns: !(x < y).
20.2.2 Pairs
                                                                              [lib.pairs]
The library provides a template for heterogenous pairs of values. The library also provides a matching tem-
plate function to simplify their construction.
template <class T1, class T2>
struct pair {
  typedef T1 first_type;
  typedef T2 second_type;
  T1 first;
  T2 second;
  pair();
 pair(const T1& x, const T2& y);
  template<class U, class V> pair(const pair<U, V> &p);
};
pair();
Effects: Initializes its members as if implemented: pair() : first(T1()), second(T2()) {}
pair(const T1& x, const T2& y);
Effects: The constructor initializes first with x and second with y.
template<class U, class V> pair(const pair<U, V> &p);
Effects: Initializes members from the corresponding members of the argument, performing implicit con-
   versions as needed.
template <class T1, class T2>
  bool operator == (const pair < T1, T2 > & x, const pair < T1, T2 > & y);
Returns: x.first == y.first && x.second == y.second.
template <class T1, class T2>
  bool operator<(const pair<T1, T2>& x, const pair<T1, T2>& y);
Returns: x.first < y.first | (!(y.first < x.first) && x.second <
   y.second).
template <class T1, class T2>
  pair<T1, T2> make_pair(const T1& x, const T2& y);
Returns: pair<T1, T2>(x, y).
[Example: In place of:
  return pair<int, double>(5, 3.1415926); // explicit types
a C++ program may contain:
  return make_pair(5, 3.1415926); // types are deduced
```

—end example]

1

20.3 Function objects

[lib.function.objects]

Function objects are objects with an operator() defined. They are important for the effective use of the library. In the places where one would expect to pass a pointer to a function to an algorithmic template (25), the interface is specified to accept an object with an operator() defined. This not only makes algorithmic templates work with pointers to functions, but also enables them to work with arbitrary function objects.

Header <functional> synopsis

```
namespace std {
// subclause 20.3.1, base:
 template <class Arg, class Result> struct unary_function;
 template <class Arg1, class Arg2, class Result> struct binary_function;
// subclause 20.3.2, arithmetic operations:
 template <class T> struct plus;
 template <class T> struct minus;
 template <class T> struct times;
 template <class T> struct divides;
 template <class T> struct modulus;
 template <class T> struct negate;
// subclause 20.3.3, comparisons:
 template <class T> struct equal_to;
 template <class T> struct not_equal_to;
 template <class T> struct greater;
 template <class T> struct less;
 template <class T> struct greater_equal;
 template <class T> struct less_equal;
// subclause 20.3.4, logical operations:
 template <class T> struct logical_and;
 template <class T> struct logical_or;
 template <class T> struct logical_not;
// subclause 20.3.5, negators:
  template <class Predicate> struct unary_negate;
  template <class Predicate>
    unary_negate<Predicate> not1(const Predicate&);
  template <class Predicate> struct binary_negate;
  template <class Predicate>
   binary_negate<Predicate> not2(const Predicate&);
// subclause 20.3.6, binders:
                                                                                  template <class Operation> class binder1st;
 template <class Operation, class T>
   binder1st<Operation> bind1st(const Operation&, const T&);
  template <class Operation> class binder2nd;
  template <class Operation, class T>
   binder2nd<Operation> bind2nd(const Operation&, const T&);
```

```
// subclause 20.3.7, adaptors:
 template <class Arg, class Result> class pointer_to_unary_function;
 template <class Arg, class Result>
   pointer_to_unary_function<Arg,Result> ptr_fun(Result (*)(Arg));
 template <class Arg1, class Arg2, class Result>
   class pointer_to_binary_function;
 template <class Arg1, class Arg2, class Result>
   pointer_to_binary_function<Arg1,Arg2,Result> ptr_fun(Result (*)(Arg1,Arg2));
// subclause 20.3.8, adaptors:
 template<class S, class T> class mem_fun_t;
 template<class S, class T, class A> class mem_fun1_t;
 template<class S, class T>
     mem_fun_t<S,T> mem_fun(S (T::*f)());
 template<class S, class T, class A>
     mem_funl_t < S, T, A > mem_fun(S(T::*f)(A));
 template<class S, class T> class mem_fun_ref_t;
 template < class S, class T, class A > class mem_fun1_ref_t;
 template<class S, class T>
     mem_fun_ref_t<S,T> mem_fun_ref(S (T::*f)());
 template<class S, class T, class A>
     mem_fun1_ref_t<S,T,A> mem_fun_ref(S (T::*f)(A));
}
```

- 2 Using function objects together with function templates increases the expressive power of the library as well as making the resulting code much more efficient.
- 3 [Example: If a C++ program wants to have a by-element addition of two vectors a and b containing double and put the result into a, it can do:

```
transform(a.begin(), a.end(), b.begin(), a.begin(), plus<double>());
—end example]
```

4 [Example: To negate every element of a:

```
transform(a.begin(), a.end(), a.begin(), negate<double>());
```

The corresponding functions will inline the addition and the negation. —end example]

To enable adaptors and other components to manipulate function objects that take one or two arguments it is required that they correspondingly provide typedefs argument_type and result_type for function objects that take one argument and first_argument_type, second_argument_type, and result_type for function objects that take two arguments.

20.3.1 Base [lib.base]

1 The following classes are provided to simplify the typedefs of the argument and result types:

```
template <class Arg, class Result>
struct unary_function {
  typedef Arg argument_type;
  typedef Result result_type;
};

template <class Arg1, class Arg2, class Result>
struct binary_function {
  typedef Arg1 first_argument_type;
  typedef Arg2 second_argument_type;
  typedef Result result_type;
};
```

20.3.2 Arithmetic operations

[lib.arithmetic.operations]

1 The library provides basic function object classes for all of the arithmetic operators in the language (5.6, 5.7).

```
template <class T> struct plus : binary_function<T,T,T> {
        T operator()(const T& x, const T& y) const;
       };
2
      operator() returns x + y.
       template <class T> struct minus : binary_function<T,T,T> {
        T operator()(const T& x, const T& y) const;
3
       operator() returns x - y.
       template <class T> struct times : binary_function<T,T,T> {
        T operator()(const T& x, const T& y) const;
4
      operator() returns x * y.
       template <class T> struct divides : binary_function<T,T,T> {
        T operator()(const T& x, const T& y) const;
5
      operator() returns x / y.
       template <class T> struct modulus : binary_function<T,T,T> {
        T operator()(const T& x, const T& y) const;
       };
6
      operator() returns x % y.
       template <class T> struct negate : unary_function<T,T> {
        T operator()(const T& x) const;
7
      operator() returns -x.
```

20.3.3 Comparisons

[lib.comparisons]

The library provides basic function object classes for all of the comparison operators in the language (5.9, 5.10). In all cases, type T is convertible to type bool.

```
bool operator()(const T& x, const T& y) const;
};

2    operator() returns x == y.
    template <class T> struct not_equal_to : binary_function<T,T,bool> {
        bool operator()(const T& x, const T& y) const;
};

3     operator() returns x != y.
    template <class T> struct greater : binary_function<T,T,bool> {
        bool operator()(const T& x, const T& y) const;
    };
```

template <class T> struct equal_to : binary_function<T,T,bool> {

```
4
       operator() returns x > y.
       template <class T> struct less : binary_function<T,T,bool> {
         bool operator()(const T& x, const T& y) const;
       };
5
       operator() returns x < y.
       template <class T> struct greater_equal : binary_function<T,T,bool> {
         bool operator()(const T& x, const T& y) const;
       };
6
       operator() returns x >= y.
       template <class T> struct less_equal : binary_function<T,T,bool> {
         bool operator()(const T& x, const T& y) const;
       };
7
       operator() returns x \le y.
       20.3.4 Logical operations
                                                                           [lib.logical.operations]
1
       The library provides basic function object classes for all of the logical operators in the language (5.14, 5.15,
       5.3.1).
       template <class T> struct logical_and : binary_function<T,T,bool> {
         bool operator()(const T& x, const T& y) const;
       };
       operator() returns x && y.
2
       template <class T> struct logical_or : binary_function<T,T,bool> {
         bool operator()(const T& x, const T& y) const;
       };
3
       operator() returns x \mid y.
       template <class T> struct logical_not : unary_function<T,bool> {
         bool operator()(const T& x) const;
4
       operator() returns !x.
       20.3.5 Negators
                                                                                   [lib.negators]
       Negators not 1 and not 2 take a unary and a binary predicate, respectively, and return their complements
1
       (5.3.1).
       template <class Predicate>
         class unary_negate
           : public unary_function<Predicate::argument_type,bool> {
       public:
         explicit unary_negate(const Predicate& pred);
         bool operator()(const argument_type& x) const;
       };
2
       operator() returns !pred(x).
       template <class Predicate>
         unary_negate<Predicate> not1(const Predicate& pred);
```

20.3.6 Binders [lib.binders]

Binders bind1st and bind2nd take a function object f of two arguments and a value x and return a function object of one argument constructed out of f with the first or second argument correspondingly bound to x.

20.3.6.1 Template class binder1st

[lib.binder.1st]

- 1 The constructor initializes op with x and value with y.
- 2 operator() returns op(value, x).

20.3.6.2 bind1st [lib.bind.1st]

```
template <class Operation, class T>
binder1st<Operation> bind1st(const Operation& op, const T& x);
```

Returns: binder1st<Operation>(op, Operation::first_argument_type(x)).

20.3.6.3 Template class binder2nd

[lib.binder.2nd]

1

2

1

1

2

3

4

```
public:
    binder2nd(const Operation& x, const Operation::second_argument_type& y);
    result_type operator()(const argument_type& x) const;
The constructor initializes op with x and value with y.
operator() returns op(x, value).
20.3.6.4 bind2nd
                                                                          [lib.bind.2nd]
template <class Operation, class T>
  binder2nd<Operation> bind2nd(const Operation& op, const T& x);
Returns: binder2nd<Operation>(op, Operation::second_argument_type(x)).
[Example:
  find_if(v.begin(), v.end(), bind2nd(greater<int>(), 5));
finds the first integer in vector v greater than 5;
  find_if(v.begin(), v.end(), bind1st(greater<int>(), 5));
finds the first integer in v less than 5. —end example]
20.3.7 Adaptors for pointers to functions
                                                            [lib.function.pointer.adaptors]
To allow pointers to (unary and binary) functions to work with function adaptors the library provides:
  template <class Arg, class Result>
  class pointer_to_unary_function : public unary_function<Arg, Result> {
  public:
    explicit pointer_to_unary_function(Result (*f)(Arg));
    Result operator()(const Arg& x) const;
  };
operator() returns f(x).
template <class Arg, class Result>
  pointer_to_unary_function<Arg, Result> ptr_fun(Result (*f)(Arg));
Returns: pointer_to_unary_function<Arg, Result>(f).
  template <class Arg1, class Arg2, class Result>
  class pointer_to_binary_function : public binary_function<Arg1,Arg2,Result> {
  public:
    explicit pointer_to_binary_function(Result (*f)(Arg1, Arg2));
    Result operator()(const Arg1& x, const Arg2& y) const;
  };
operator() returns f(x,y).
template <class Arg1, class Arg2, class Result>
  pointer_to_binary_function<Arg1,Arg2,Result>
    ptr_fun(Result (*f)(Arg1, Arg2));
Returns: pointer_to_binary_function<Arg1,Arg2,Result>(f).
[Example:
    replace_if(v.begin(), v.end(), not1(bind2nd(ptr_fun(strcmp), "C")), "C++");
replaces each C with C++ in sequence v. 192 —end example
```

192) Implementations that have multiple pointer to function types provide additional ptr_fun template functions.

20.3.8 Adaptors for pointers to members

[lib.member.pointer.adaptors]

1 The purpose of the following is to provide the same facilities for pointer to members as those provided for pointers to functions in the preceding section.

mem_fun1_t calls the member function it is initialized with given a pointer argument and an additional argument of the appropriate type.

```
template<class S, class T> mem_fun_t<S,T>
    mem_fun(S, (T::*f)());
```

explicit mem_fun1_t(S (T::*p)(A));

S operator()(T* p, A x);

};

```
template<class S, class T, class A> mem_fun1_t<S,T,A>
  mem_fun1(S, (T::*f)(A));
```

mem_fun(&X::f) returns an object through which X::f can be called given a pointer to an X followed by the argument required for f (if any).

mem fun ref t calls the member function it is initialized with given a reference argument.

mem_fun1_ref_t calls the member function it is initialized with given a reference argument and an additional argument of the appropriate type.

```
template<class S, class T> mem_fun_ref_t<S,T>
    mem_fun_ref(S, (T::*f)());

template<class S, class T, class A> mem_fun1_ref_t<S,T,A>
    mem_fun1_ref(S, (T::*f)(A));
```

mem_fun_ref(&X::f) returns an object through which X::f can be called given a reference to an X followed by the argument required for f (if any).

1

20.4 Memory [lib.memory]

Header <memory> synopsis

```
// for size_t, ptrdiff_t
#include <cstddef>
                      // for iterator traits
#include <iterator>
#include <utility>
                      // for pair
namespace std {
// subclause 20.4.1, the default allocator:
 template <class T> class allocator;
 template <> class allocator<void>;
 template <class T> void* operator new(size_t N, allocator<T>& a);
 bool operator==(const allocator&, const allocator&) throw();
 bool operator!=(const allocator&, const allocator&) throw();
// subclause 20.4.2, raw storage iterator:
 template <class OutputIterator, class T> class raw_storage_iterator;
// subclause _lib.memory.primitives_, memory handling primitives:
 template <class ForwardIterator>
   void destroy(ForwardIterator first, ForwardIterator last);
 template <class T>
   pair<T*,ptrdiff_t> get_temporary_buffer(ptrdiff_t n);
  template <class T> void return_temporary_buffer(T* p);
// subclause 20.4.4, specialized algorithms:
 template <class InputIterator, class ForwardIterator>
   ForwardIterator
     uninitialized_copy(InputIterator first, InputIterator last,
                        ForwardIterator result);
 template <class ForwardIterator, class T>
   void uninitialized_fill(ForwardIterator first, ForwardIterator last,
                           const T&x;
 template <class ForwardIterator, class Size, class T>
   void uninitialized_fill_n(ForwardIterator first, Size n, const T& x);
// subclause 20.4.5, pointers:
 template<class X> class auto_ptr;
```

20.4.1 The default allocator

[lib.default.allocator]

```
namespace std {
  template <class T> class allocator;
```

}

```
// specialize for void:
template <> class allocator<void> {
public:
 typedef size_t
                    size_type;
 typedef ptrdiff_t difference_type;
 typedef void*
                    pointer;
 typedef const void* const_pointer;
  // reference-to-void members are impossible.
 typedef void value_type;
  template <class U> struct rebind { typedef allocator<U> other; };
 allocator() throw();
 template <class U> allocator(const allocator<U>&) throw();
 template <class U> allocator operator=(const allocator<U>&) throw();
 ~allocator() throw();
 pointer allocate(size_type, const void* hint);
 void deallocate(pointer p);
 size_type max_size() const throw();
};
template <class T> class allocator {
public:
 typedef size_t size_type;
 typedef ptrdiff_t difference_type;
                  pointer;
 typedef T*
 typedef const T* const_pointer;
 typedef T&
                  reference;
 typedef const T& const_reference;
 typedef T
                  value_type;
 template <class U> struct rebind { typedef allocator<U> other; };
 allocator() throw();
 template <class U> allocator(const allocator<U>&) throw();
 template <class U> allocator& operator= (const allocator<U>&) throw();
 ~allocator() throw();
 pointer address(reference x) const;
 const_pointer address(const_reference x) const;
 pointer allocate(
    size_type, typename allocator<void>::const_pointer hint = 0);
 void deallocate(pointer p);
 size_type max_size() const throw();
 void construct(pointer p, const T& val);
 void destroy(pointer p);
};
template <class T>
 void* operator new(size_t N, allocator<T>& a);
template <class T, class U>
 bool operator==(const allocator<T>&, const allocator<U>&) throw();
template <class T, class U>
 bool operator!=(const allocator<T>&, const allocator<U>&) throw();
```

Box 47

Change: N0790R1 specified a template member allocate using a default template argument, which is forbidden. It has been replaced by a non-template member relying on the required conversion to const void*.

Box 48

Change: The following was specified in N0790R1, but this isn't the right place for it, and a similar statement already appears in the right place. "It is assumed that any pointer types have a (possibly lossy) conversion to void*, yielding a pointer sufficient for use as the this value in a constructor or destructor."

20.4.1.1 allocator members [lib.allocator.members] pointer address(reference x) const; **Returns:** &x. const_pointer address(const_reference x) const; Returns: &x. pointer allocate(size_type n, allocator<void>::const_pointer hint); **Notes:** Uses::operator new(size_t)(18.4.1). **Returns:** a pointer to the initial element of an array of storage of size n * sizeof(T), aligned appropriately for objects of type T. Note: the storage is obtained by calling :: operator new(), but it is unspecified when or how often this function is called. The use of hint is unspecified, but intended as an aid to locality if an implementation so desires. **Throws:** bad_alloc if the storage cannot be obtained. void deallocate(pointer p); **Requires:** p shall be a pointer value obtained from allocate(). **Effects:** Deallocates the storage referenced by p. **Notes:** Uses :: operator delete(void*) (18.4.1), but it is unspecified when this function is called. size_type max_size() const throw(); **Returns:** the largest value N for which the call allocate (N, 0) might succeed. void construct(pointer p, const_reference val); **Returns:** new((void *)p) T1(val)void destroy(pointer p); **Returns:** $((T^*)p) \rightarrow T()$ [lib.allocator.globals] 20.4.1.2 allocator globals void* operator new(size_t N, allocator& a); **Returns:** a.allocate < char, void > (N, 0). template <class T1, class T2> bool operator==(const allocator<T1>&, const allocator<T2>&) throw(); Returns: true. template <class T1, class T2>

bool operator!=(const allocator<T1>&, const allocator<T2>&) throw();

Returns: false.

20.4.1.3 Example allocator

[lib.allocator.example]

```
1
      [Example: Here is a sample container parameterized on the allocator type:
         template <class T, class Allocator = allocator<T> >
           class AContainer {
             template <class T> class Treenode;
             typedef typename Allocator::rebind< Treenode<T> >::other
               Treenode_allocator;
             Treenode_allocator::pointer Treenode_ptr;
             template <class T>
               struct Treenode { Treenode_ptr left_, right_; T t; };
            public:
             explicit AContainer(const Allocator& alloc = Allocator())
               : alloc_(alloc), root_(0) {}
             void aMember();
            private:
              Treenode_allocator alloc_;
             Treenode_ptr root_;
           };
         template <class T, class Allocator>
           void AContainer::aMember()
             Treenode_ptr p = new(alloc_.allocate(1, this)) Treenode<T>;
             alloc_.destroy(p);
            alloc_.deallocate(p);
       Here is an allocator for shared memory:
           template <class T>
           class shared_allocator: public std::allocator<T> {
             class impl {
               explicit impl(void* region);
               ~impl();
               void* allocate(size_t);
               void* deallocate(void*);
               template <class T> friend class shared_allocator<T>;
             impl* impl_;
            public:
             template <class U> struct rebind { typedef shared_allocator<U> other; };
             explicit shared_allocator(void* region) : impl_(new impl(region)) {}
             template <class U>
               shared_allocator(const shared_allocator<U>&) throw();
             template <class U>
               shared\_allocator \& operator = (const shared\_allocator < U > \&) throw();
             ~shared_allocator();
             pointer allocate(size_t N, const void* hint);
                 { return impl_->allocate(N*sizeof T); }
             void deallocate(pointer p)
                 { impl_->deallocate(p); }
           };
```

—end example]

1

20.4.2 Raw storage iterator

[lib.storage.iterator]

raw_storage_iterator is provided to enable algorithms to store the results into uninitialized memory. The formal template parameter OutputIterator is required to have its operator* return an object for which operator& is defined and returns a pointer to T.

```
namespace std {
  template <class OutputIterator, class T>
  class raw_storage_iterator
    : public iterator<output_iterator_tag,void,void> {
  public:
    explicit raw_storage_iterator(OutputIterator x);

    raw_storage_iterator<OutputIterator,T>& operator*();
    raw_storage_iterator<OutputIterator,T>& operator=(const T& element);
    raw_storage_iterator<OutputIterator,T>& operator++();
    raw_storage_iterator<OutputIterator,T> operator++(int);
  };
}
raw_storage_iterator(OutputIterator x);
```

Effects: Initializes the iterator to point to the same value to which x points.

```
raw_storage_iterator<OutputIterator,T>& operator*();
```

```
Returns: *this
```

raw_storage_iterator<OutputIterator,T>& operator=(const T& element);

Effects: Constructs a value from *element* at the location to which the iterator points.

Returns: A reference to the iterator.

```
raw_storage_iterator<OutputIterator,T>& operator++();
```

Effects: Pre-increment: advances the iterator and returns a reference to the updated iterator.

```
raw_storage_iterator<OutputIterator,T> operator++(int);
```

Effects: Post-increment: advances the iterator and returns the old value of the iterator.

20.4.3 Temporary buffers

[lib.temporary.buffer]

Box 49

ISSUE: Is there something here that cannot be done with operator new and operator delete?

```
template <class T>
  pair<T*, ptrdiff_t> get_temporary_buffer(ptrdiff_t n);
```

Effects: Obtains a pointer to storage sufficient to store up to *n* adjacent *T* objects.

Returns: A pair containing the buffer's address and capacity (in the units of sizeof(T)), or a pair of 0 values if no storage can be obtained. 193)

```
template <class T>
  pair<T huge *, long long> get_temporary_buffer(long long n, T*);
```

¹⁹³⁾ For every allocation model that an implementation supports, there is a corresponding get_temporary_buffer template function defined which is overloaded on the corresponding signed integral type. For example, if a system supports huge pointers and their difference is of type long long, the following function has to be provided:

```
template <class T> void return_temporary_buffer(T* p);
```

Effects: Deallocates the buffer to which p points.

Requires: The buffer shall have been previously allocated by get_temporary_buffer.

20.4.4 Specialized algorithms

[lib.specialized.algorithms]

All the iterators that are used as formal template parameters in the following algorithms are required to have their operator* return an object for which operator& is defined and returns a pointer to T.

20.4.4.1 uninitialized_copy

[lib.uninitialized.copy]

Effects: while (first != last) construct(&*result++, *first++);

Returns: result

1

2

20.4.4.2 uninitialized fill

[lib.uninitialized.fill]

Effects: while (first != last) construct(&*first++, x);

20.4.4.3 uninitialized fill n

[lib.uninitialized.fill.n]

```
template <class ForwardIterator, class Size, class T>
  void uninitialized_fill_n(ForwardIterator first, Size n, const T& x);
```

Effects: while (n--) construct(&*first++, x);

20.4.5 Template class auto_ptr

[lib.auto.ptr]

Template auto_ptr stores a pointer to an object obtained via new and deletes that object when it itself is destroyed (such as when leaving block scope 6.7).

```
namespace std {
  template<class X> class auto_ptr {
 public:
   typedef T element_type;
  // 20.4.5.1 construct/copy/destroy:
    explicit auto_ptr(X* p =0);
   template<class Y> auto_ptr(const auto_ptr<Y>&);
    template<class Y> auto_ptr& operator=(const auto_ptr<Y>&);
   ~auto_ptr();
  // 20.4.5.2 members:
   X& operator*() const;
   X* operator->() const;
   X* get() const;
   X* release();
 };
}
```

The auto_ptr provides a semantics of strict ownership. After initial construction an auto_ptr owns the object it holds a pointer to. Copying an auto_ptr copies the pointer and transfers ownership to the destination. If more than one auto_ptr owns the same object at the same time the behaviour of the

program is undefined.

```
20.4.5.1 auto_ptr constructors
                                                                            [lib.auto.ptr.cons]
explicit auto_ptr(X* p =0);
Requires: p points to an object of type X or a class derived from X for which delete p is defined and
   accessible, or else p is a null pointer.
Postconditions: *this holds the pointer to p. *this owns *get() if and only if p is not a null
   pointer.
template<class Y> auto_ptr(const auto_ptr<Y>& a);
Requires: Y is type X or a class derived from X for which delete (Y*) is defined and accessible.
Effects: Calls a.release().
Postconditions: *this holds the pointer returned from a.release(). *this owns *get() if and
   only if a owns *a.
template<class Y> auto_ptr& operator=(const auto_ptr<Y>& a);
Requires: Y is type X or a class derived from X for which delete (Y*) is defined and accessible.
Effects: If *this owns *get() and *this != &a then delete get(). Calls a.release().
Returns: *this.
Postconditions: *this holds the pointer returned from a.release(). *this owns *get() if and
   only if a owns *a.
~auto_ptr();
Effects: If *this owns *get() then delete get().
                                                                       [lib.auto.ptr.members]
20.4.5.2 auto ptr members
X& operator*() const;
Requires: get() != 0
Returns: *get()
X* operator->() const;
Returns: get()
X* get() const;
Returns: The pointer *this holds.
X* release() const;
Returns: get()
Postcondition: *this is not the owner of *get().
20.4.6 C Library
                                                                                [lib.c.malloc]
```

Table 43—Header <cstdlib> synopsis

Type	Name(s)		
Functions:	ctions: calloc mall		
	free	realloc	

The contents are the same as the Standard C library, with the following changes:

Header <cstdlib> (Table 43):

1

- The functions calloc(), malloc(), and realloc() do not attempt to allocate storage by calling ::operator new() (18.4).
- The function free() does not attempt to deallocate storage by calling :: operator delete().

 SEE ALSO: ISO C subclause 7.11.2.
- 5 Header <cstring> (Table 44):

Table 44—Header <cstring> synopsis

Туре	Name(s)		
Macro:	NULL		
Type:	size_t		
Functions:	memchr	memcmp	
memcpy	memmove	memset	

The contents are the same as the Standard C library, with the change to memchr () specified in subclause 21.3.

SEE ALSO: ISO C subclause 7.11.2.

20.5 Date and time [lib.date.time]

1 Header <ctime> (Table 45):

Table 45—Header <ctime> synopsis

Type		Name(s)		
Macros:	NULL			
Types:	size_t clock_t time_t			
Struct:	tm			
Functions:				
asctime	clock	difftime	localtime	strftime
ctime	gmtime	mktime	time	

2 The contents are the same as the Standard C library.

Box 50

Note: in Monterey we accepted the resolution for issue 20-007 in 95-0099R1, the body of which was "to be specified"! So this sub-clause still needs work:-)

Steve Rumsby

SEE ALSO: ISO C subclause 7.12, Amendment 1 subclause 4.6.4.

21 Strings library

[lib.strings]

- 1 This clause describes components for manipulating sequences of "characters," where characters may be of type char, wchar_t, or of a type defined in a C++ program.
- The following subclauses describe character traits class, string classes, and null-terminated sequence utilities, as summarized in Table 46:

+	
Subclause	Header(s)
21.2 String classes	<string></string>
	<cctype></cctype>
	<cwctype></cwctype>
21.3 Null-terminated sequence utilities	<cstring></cstring>
	<cwchar></cwchar>
	<cstdlib></cstdlib>

Table 46—Strings library summary

21.1 Character traits [lib.char.traits]

- This subclause defines requirements on classes representing *character traits*, and defines a class template char_traits<charT> with two specializations, char_traits<char> and char_traits<wchar_t> which satisfy those requirements.
- Most classes specified in clauses 21.2 and 27 need a set of related types and functions to complete the definition of their semantics. These types and functions are provided as a set of member typedefs and functions in the template parameter 'traits' used by each such template. This subclause defines the semantics guaranteed by these members.
- To specialize those templates to generate a string or iostream class to handle a particular character container type CharT, that and its related character traits class Traits is passed as a pair of parameters to the string or iostream template as formal parameters charT and traits.
- This subclause specifies a struct template, char_traits<charT>, with no members, to appear in the header <string> along with two explicit specializations of it, char_traits<char> and char_trairs<wchar_t> which satisfy the requirements below.

21.1.1 Definitions [lib.char.traits.defs]

- 1 Additional definitions of terms:
 - *character*: In clauses 21, 22, and 27, the term *character* means any object which, when treated sequentially, can represent text. The term does not only mean char and wchar_t objects, but any value which can be represented by a type which provides the definitions specified in this clause.
 - character container type: A character container type is a class or a type used to represent a character. It is used for one of the template parameters of the string and iostream class templates. A character container class shall have a trivial constructor and destructor, and a copy constructor and copy assignment operator that preserves its value and semantics.

- *traits*: Traits is a class which encapsulates a set of the defined types and functions necessary for handling character objects in any implementation of the string and iostream libraries.
- *NTCTS*: A *null-terminated character type string* is a sequence of *character type*, that precede the termination null character type value charT(0).

21.1.2 Character traits requirements

[lib.char.traits.require]

In Table 47, X denotes a Traits class defining types and functions for the character container type CharT; c and d denote values of type CharT; p and q denote values of type const CharT*; s denotes a value of type charT*; n, i and j denote values of type size_t; e and f denote values of type X::int_type; pos denotes a value of type X::pos_type; and state denotes a value of type X::state_type;

Table 47—Traits requirements

expression	return type	return type assertion/note pre/post-condition	
X::char_type	charT	(described below)	compile-time
X::int_type		(described below)	compile-time
X::off_type		(described below)	compile-time
X::pos_type		(described below)	compile-time
X::state_type		(described below)	compile-time
X::assign(c,d)	(not used)	assigns c=d.	constant
X::eq(c,d)	bool	yields: whether c is to be treated as equal to d.	constant
X::lt(c,d)	bool	yields: whether c is to be treated as less than d.	constant
X::compare (p,q,n)	int	yields: 0 if for each i in $[0,n)$, $X::eq(p[i],q[i])$ is true; else, a negative value if, for some j in $[0,n)$, $X::lt(p[j],q[j])$ is true and for each i in $[0,j)$ $X::eq(p[i],q[i])$ is true; else a positive value.	linear
X::length(p)	size_t	yields: the smallest i such that X::eq(p[i],charT(0)) is true.	linear
X::find(p,n,c)	const X:: char_type*	yields: the smallest q in [p,p+n) such that X::eq(q,c) is true.	linear
X::move(s,p,n)	X:: char_type*	for each i in [0,n), performs X::assign(s[i],p[i]). Copies correctly even where p is in [s,s+n). yields: s+n.	linear
X::copy(s,p,n)	X:: char_type*	pre: p not in [s,s+n) yields: s+n. for each i in [0,n), performs $X: assign(s[i],p[i])$.	linear
X::assign (s,n,c)	X:: char_type*	for each i in [0,n), performs X::assign(s[i],c). yields: s.	linear
X::not_eof(e)	int_type	yields: e if $X : eq(e, X : eof())$ is false, otherwise a value f such that $X : eq(f, X : eof())$ is false.	constant
<pre>X:: to_char_type(e)</pre>	X:: char_type	yields: if for some c, X::eq_int_type(e,X::to_int_type(c)) is true, c; else some unspecified value.	constant
X::to_int_type (c)	x:: int_type	yields: some value e, constrained by the definitions of to_char_type and eq_int_type.	constant
<pre>X::eq_int_type (e,f)</pre>	bool	<pre>yields: for all c and d, X::eq(c,d) is equal to X::eq_int_type(X::to_int_type(c), X::to_int_type(d)); otherwise, yields true if e and f are both copies of X::eof().</pre>	constant
X::get_state (pos)	X:: state_type	yields: state representing the conversion state in pos.	constant
X::get_pos (fpos,state)	X:: pos_type	yields: the stream position that corresponds to the position specified by fpos and state at the on the underlying multibyte character stream.	constant
X::eof()	X:: int_type	yields: a value e such that X::eq_int_type(e,X::to_int_type(c)) is false for all values c.	constant

Box 51

Change: The definitions of semantics of Traits members have been recast in tabular form, consistent with requirements tables elsewhere in the Draft.

2 The struct template

```
struct char_traits<charT> { };
```

shall be provided in the header <string> as a basis for explicit specializations.

3 In the following subclauses, the token charT represents the parameter of the traits template.

21.1.3 char type

[lib.char.traits.chartype]

typedef charT char_type;

Description: The defined type, char_type, is used to refer to the template parameter of char_traits in the implementation of the string and iostream libraries.

Requires: charT shall provide constructor whose argument is a *char* type. Two values, charT(0) and charT('0), represent end-of-string and newline respectively, for the character and container type.

21.1.4 traits typedefs

[lib.char.traits.typedefs]

typedef CHAR_T char_type;

1 The type char_type is used to refer to the character container type in the implementation of the library classes defined in 21.2 and 27.

```
typedef INT_T int_type;
```

Requires: For a certain character container type char_type, a related container type INT_T shall be a type or class which can represent all of the valid characters converted from the corresponing char_type values, as well as an end-of-file value, eof(). The type int_type represents another character container type which can hold end-of-file to be used as the return type of the iostream class member functions.

```
typedef OFF_T off_type;
```

Requires: For a streambuf or its derived classes specialized for CHAR_T and TRAIT_T, a type or class, OFF_T is used to define off_type in the traits and represents offsets to positional information for the specialized streambuf (or its derived) class.

Box 52

In N0854R1 there was a reference to footnote 221. In the January 1996 wp, footnote 221 is in the algorithms clause, and is clearly irrelevant. What should the footnote text be? *Steve Rumsby*.

- 2 It is used to represent:
 - a signed displacement, measured in characters, from a specified position within a sequence.
 - an absolute position within a sequence.
- 3 The value $OFF_T(-1)$ can be used as an error indicator.
- The effect of passing to any function in 27 an OFF_T value not obtained from a function defined in that clause (for example, an arbitrary integer) is undefined except where otherwise noted.
- Convertible to type POS_T. But no validity of the resulting POS_T value is ensured, whether or not the OFF_T value is valid.

Box 53

In N0854R1 there was a reference to footnote 222. In the January 1996 wp, footnote 222 is in the algorithms clause, and is clearly irrelevant. What should the footnote text be? *Steve Rumsby*.

```
typedef POS_T pos_type;
```

Requires: For a streambuf or its derived classed specialized for CHAR_T and TRAIT_T, a type or class, POS_T is used to define pos_type for the seek operation. It can hold all the inormation necessary to reposition on the specialized streambuf (or its derived) class.

The type pos_type represents the type used for the seek operation in the implementation of streambuf and its derived classes in this library.

```
typedef STATE_T state_type;
```

Requires: For a streambuf or its derived classes whose underlying stream is a multibyte character stream and specialized for CHAR_T and TRAIT_T, a type or class STATE_T is used to define state_type in the traits and represents the conversion state type or class which is applied to the codecvt<> facet defined in 22.

21.1.5 char_traits specializations

[lib.char.traits.specializations]

```
namespace std {
  template<> struct char_traits<char>;
  template<> struct char_traits<wchar_t>;
}
```

Box 54

The proposal in N0845R1 did not have the template<> on the above declarations, making them ill-formed. Adding it makes them declarations of explicit specializations;

Steve Rumsby.

- 1 The header <string> declares two structs that are specializations of the template struct char_traits.
- The struct char_traits<char> is the char type specialization of the template struct char_traits, which contains all of the types and functions necessary to ensure the behaviours of the classes in 21.2 and 27.
- The types and static member functions are describes in detail in 21.1.2.

21.1.5.1 struct char traits<char>

[lib.char.traits.specializations.char]

```
namespace std {
  struct char_traits<char> {
    typedef char char_type;
    typedef int int_type;
    typedef streapos pos_type
    typedef streamoff off_type
    typedef mbstate_t state_type
    static void assign(char_type& c1, const char_type& c2);
    static bool eq(const char_type& c1, const char_type& c2);
    static bool lt(const char_type& c1, const char_type& c2);
    static int compare(const char_type* s1, const cha_type* s2, size_t n);
    static size_t length(const char_type* s);
    static const char_type* find(const char_type* s, int n,
                                const char_type& a);
    static char_type* move(char_type* s1, const char_type* s2, size_t n);
    static char_type* copy(char_type* s1, const char_type* s2, size_t n);
    static char_type* assign(char_type* s, size_t n, char_type a);
    static int_type not_eof(const int_type& c);
    static char_type to_char_type(const int_type& c);
    static int_type to_int_type(const char_type& c);
    static bool eq_int_type(const int_type& c1, const int_type& c2);
    static state_type get_state(pos_type pos);
    static pos_type get_pos(streampos pos, state_type state);
    static int_type eof();
 };
}
```

- As described in 21.???, the header <string> declares a speciaization of the template struct char_traits<char>. It is for narrow-oriented iostream classes.
- The defined types for int_type, pos_type, off_type, and state_type are int, streampos, streamoff, and mbstate_t respectively.
- The type streampos is an implementation-defined type that satisfies the requirements in 27.1.2.5.
- 4 The type streamoff is an implementation-defined type that satisfies the requirements in 27.1.2.4.
- The type mbstate_t is defined in <cwchar> and can represent any of the conversion states possible to occur in implementation-defined set of supported multibyte character encoding rules.
- The two-argument members assign, eq, and lt are defined identically to the built-in operators =, ==, and < respectively.

21.1.5.2 struct char_traits<wchar_t>

[lib.char.traits.specializations.wchar.t]

```
namespace std {
 struct char_traits<wchar_t> {
   typedef wchar_t char_type;
   typedef wint_t int_type;
   typedef wstreapos pos_type
    typedef wstreamoff off_type
   typedef mbstate_t state_type
   static void assign(char_type& c1, const char_type& c2);
   static bool eq(const char_type& c1, const char_type& c2);
   static bool lt(const char_type& c1, const char_type& c2);
   static int compare(const char_type* s1, const cha_type* s2, size_t n);
   static size_t length(const char_type* s);
   static const char_type* find(const char_type* s, int n,
                                const char_type& a);
   static char_type* move(char_type* s1, const char_type* s2, size_t n);
   static char_type* copy(char_type* s1, const char_type* s2, size_t n);
   static char_type* assign(char_type* s, size_t n, char_type a);
   static int_type not_eof(const int_type& c);
   static char_type to_char_type(const int_type& c);
   static int_type to_int_type(const char_type& c);
   static bool eq_int_type(const int_type& c1, const int_type& c2);
   static state_type get_state(pos_type pos);
   static pos_type qet_pos(streampos pos, state_type state);
   static int_type eof();
 };
}
```

As described in 21.???, the header <string> declares a speciaization of the template struct char_traits<wchar_t>. It is for wide-oriented iostream classes.

- The defined types for int_type, pos_type, off_type, and state_type are wint_t, wstreampos, wstreamoff, and mbstate_t respectively.
- The type wstreampos is an implementation-defined type that satisfies the requirements in 27.1.2.5.
- The type wstreamoff is an implementation-defined type that satisfies the requirements in 27.1.2.4.
- The pairs of types streampos and wstreampos, and streamoff and wstreamoff may be different, respectively if such implementations that adopt no shift encoding in narrow-oriented iostreams but supports one or more shift encodings in wide-oriented streams.
- The type mbstate_t is defined in <cwchar> and can represent any of the conversion states possible to occur in implementation-defined set of supported multibyte character encoding rules.
- The two-argument members assign, eq, and lt are defined identically to the built-in operators =, ==, and < respectively.

21.2 String classes

[lib.string.classes]

Header <string> synopsis

```
// for allocator
#include <memory>
namespace std {
// subclause 21.1, character traits:
 template<class charT>
   struct char_traits;
  template <> struct char_traits<char>;
 template <> struct char_traits<wchar_t>;
// subclause 21.2.1, basic_string:
 template<class charT, class traits = char_traits<charT>,
           class Allocator = allocator>
   class basic_string;
  template<class charT, class traits, class Allocator>
   basic_string<charT, traits, Allocator>
      operator+(const basic_string<charT,traits,Allocator>& lhs,
                const basic_string<charT,traits,Allocator>& rhs);
  template<class charT, class traits, class Allocator>
   basic_string<charT,traits,Allocator>
      operator+(const charT* lhs,
                const basic_string<charT,traits,Allocator>& rhs);
  template<class charT, class traits, class Allocator>
   basic_string<charT,traits,Allocator>
      operator+(charT lhs, const basic_string<charT,traits,Allocator>& rhs);
  template < class charT, class traits, class Allocator >
   basic_string<charT,traits,Allocator>
      operator+(const basic_string<charT,traits,Allocator>& lhs,
                const_pointer rhs);
  template<class charT, class traits, class Allocator>
   basic_string<charT,traits,Allocator>
     operator+(const basic_string<charT,traits,Allocator>& lhs, charT rhs);
  template<class charT, class traits, class Allocator>
   bool operator==(const basic_string<charT,traits,Allocator>& 1hs,
                   const basic_string<charT,traits,Allocator>& rhs);
  template<class charT, class traits, class Allocator>
   bool operator==(const charT* lhs,
                    const basic_string<charT,traits,Allocator>& rhs);
  template<class charT, class traits, class Allocator>
   bool operator == (const basic_string < charT, traits, Allocator > & lhs,
                    const charT* rhs);
  template < class charT, class traits, class Allocator >
   bool operator!=(const basic_string<charT,traits,Allocator>& lhs,
                    const basic_string<charT, traits, Allocator>& rhs);
  template<class charT, class traits, class Allocator>
   bool operator!=(const charT* lhs,
                    const basic_string<charT,traits,Allocator>& rhs);
  template<class charT, class traits, class Allocator>
   bool operator!=(const basic_string<charT,traits,Allocator>& 1hs,
                    const charT* rhs);
```

```
template<class charT, class traits, class Allocator>
   bool operator< (const basic_string<charT,traits,Allocator>& lhs,
                    const basic_string<charT,traits,Allocator>& rhs);
 template<class charT, class traits, class Allocator>
   bool operator< (const basic_string<charT,traits,Allocator>& lhs,
                    const charT* rhs);
 template<class charT, class traits, class Allocator>
   bool operator< (const charT* lhs,</pre>
                    const basic_string<charT,traits,Allocator>& rhs);
 template<class charT, class traits, class Allocator>
   bool operator> (const basic_string<charT,traits,Allocator>& lhs,
                   const basic_string<charT,traits,Allocator>& rhs);
 template<class charT, class traits, class Allocator>
   bool operator> (const basic_string<charT,traits,Allocator>& lhs,
                   const charT* rhs);
 template < class charT, class traits, class Allocator >
   bool operator> (const charT* lhs,
                    const basic_string<charT,traits,Allocator>& rhs);
 template < class charT, class traits, class Allocator >
   bool operator <= (const basic_string < charT, traits, Allocator > & lhs,
                    const basic_string<charT, traits, Allocator>& rhs);
 template<class charT, class traits, class Allocator>
   bool operator<=(const basic_string<charT,traits,Allocator>& 1hs,
                    const charT* rhs);
 template<class charT, class traits, class Allocator>
   bool operator <= (const charT* lhs,
                    const basic_string<charT, traits, Allocator>& rhs);
 template<class charT, class traits, class Allocator>
   bool operator>=(const basic_string<charT,traits,Allocator>& 1hs,
                    const basic_string<charT,traits,Allocator>& rhs);
 template<class charT, class traits, class Allocator>
   bool operator>=(const basic_string<charT,traits,Allocator>& lhs,
                   const charT* rhs);
 template < class charT, class traits, class Allocator >
   bool operator>=(const charT* lhs,
                    const basic_string<charT, traits, Allocator>& rhs);
// subclause 21.2.1.8.8:
 template<class charT, class traits, class Allocator>
    void swap(basic_string<charT,traits,Allocator>& lhs,
              basic_string<charT, traits, Allocator>& rhs);
 template<class charT, class IS_traits,
           class STR_traits, class STR_Alloc>
  basic_istream<charT,IS_traits>&
   operator>>(basic_istream<charT,IS_traits>& is,
                      basic_string<charT,STR_traits,STR_Alloc>& str);
template<class charT, class OS_traits,
               class STR_traits, class STR_Alloc>
  basic_ostream<charT, OS_traits>&
    operator << (basic_ostream < charT, OS_traits > & os,
                       const basic_string<charT,STR_traits,STR_Alloc>& str);
 template<class charT, class IS_traits, class STR_traits, class STR_Alloc>
   basic_istream<charT,IS_traits>&
     getline(basic_istream<charT,IS_traits>& is,
              basic_string<charT,STR_traits,STR_Alloc>& str,
              charT delim = IS_traits::newline() );
```

```
// subclause 21.2.2, string:
   struct string_char_traits<char>;
   typedef basic_string<char> string;
// subclause 21.2.4, wstring:
   struct string_char_traits<wchar_t>;
   typedef basic_string<wchar_t> wstring;
}
```

- In this subclause, we call the basic character types "char-like" types, and also call the objects of char-like types "char-like" objects or simply "character"s.
- The header <string> defines a basic string class template and its traits that can handle all "char-like" template arguments with several function signatures for manipulating varying-length sequences of "char-like" objects.
- 3 The header <string> also defines two specific template classes string and wstring and their special traits.

21.2.1 Template class basic_string

[lib.template.string]

21.2.1.1 Template class basic_string

[lib.basic.string]

```
namespace std {
 template<class charT, class traits = char_traits<charT>,
         class Allocator = allocator<charT>>
 class basic_string {
 public:
 // types:
   typedef traits
                        traits_type;
   typedef typename traits::char_type value_type;
   typedef Allocator allocator_type;
   typedef typename Allocator::difference_type difference_type;
   typedef typename Allocator::reference reference;
   typedef typename Allocator::const_reference const_reference;
   typedef implementation_defined
                                               iterator;
   typedef implementation_defined
                                               const_iterator;
   typedef reverse_iterator<iterator, value_type,</pre>
                reference, pointer, difference_type>
                                                    reverse_iterator;
   typedef reverse_iterator<const_iterator, value_type,</pre>
                const_reference, const_pointer,
                difference_type>
                                                   const_reverse_iterator;
   static const size_type npos = -1;
```

I

```
// 21.2.1.2 construct/copy/destroy:
 explicit basic_string(const Allocator& a = Allocator());
 basic_string(const basic_string& str, size_type pos = 0,
              size_type n = npos, const Allocator& a = Allocator());
 basic_string(const charT* s, size_type n, const Allocator& a = Allocator());
 basic_string(const charT* s, const Allocator& a = Allocator());
 basic_string(size_type n, charT c, const Allocator& a = Allocator());
 template<class InputIterator>
   basic_string(InputIterator begin, InputIterator end,
                const Allocator& a = Allocator());
~basic_string();
 basic_string& operator=(const basic_string& str);
 basic_string& operator=(const charT* s);
 basic_string& operator=(charT c);
// 21.2.1.3 iterators:
 iterator begin();
 const_iterator begin() const;
 iterator end();
 const_iterator end() const;
 reverse_iterator
                       rbegin();
 const_reverse_iterator rbegin() const;
 reverse_iterator rend();
 const_reverse_iterator rend() const;
// 21.2.1.4 capacity:
 size_type size() const;
 size_type length() const;
 size_type max_size() const;
 void resize(size_type n, charT c);
 void resize(size_type n);
 size_type capacity() const;
 void reserve(size_type res_arg=0);
 bool empty() const;
// 21.2.1.5 element access:
 charT operator[](size_type pos) const;
 reference operator[](size_type pos);
 const_reference at(size_type n) const;
 reference at(size_type n);
// 21.2.1.6 modifiers:
 basic_string& operator+=(const basic_string& rhs);
 basic_string& operator+=(const charT* s);
 basic_string& operator+=(charT c);
```

basic_string& append(const basic_string& str);

basic_string& append(const charT* s);
basic_string& append(size_type n, charT c);

template<class InputIterator>

basic_string& append(InputIterator first, InputIterator last);

```
basic_string& assign(const basic_string&);
                                                                                 Ι
 basic_string& assign(const basic_string& str, size_type pos,
                       size_type n);
 basic_string& assign(const charT* s, size_type n);
 basic_string& assign(const charT* s);
 basic_string& assign(size_type n, charT c);
 template<class InputIterator>
   basic_string& assign(InputIterator first, InputIterator last);
 basic_string& insert(size_type pos1, const basic_string& str);
 basic_string& insert(size_type pos1, const basic_string& str,
                       size_type pos2, size_type n);
 basic_string& insert(size_type pos, const charT* s, size_type n);
 basic_string& insert(size_type pos, const charT* s);
 basic_string& insert(size_type pos, size_type n, charT c);
 iterator insert(iterator p, charT c = charT());
         insert(iterator p, size_type n, charT c);
 template<class InputIterator>
   void insert(iterator p, InputIterator first, InputIterator last);
 basic_string& erase(size_type pos = 0, size_type n = npos);
 iterator erase(iterator position);
 iterator erase(iterator first, iterator last);
 basic_string& replace(size_type pos1, size_type n1, const basic_string& str);
 basic_string& replace(size_type pos1, size_type n1, const basic_string& str,
                        size_type pos2, size_type n2);
 basic_string& replace(size_type pos, size_type n1, const charT* s,
                        size_type n2);
 basic_string& replace(size_type pos, size_type n1, const charT* s);
 basic_string& replace(size_type pos, size_type n1, size_type n2, charT c);
 \verb|basic_string& replace(iterator $i1$, iterator $i2$, const basic_string& $str()$;|
 \verb|basic_string& replace(iterator $i1$, iterator $i2$, const charT* $s$, size_type $n$);
 \verb|basic_string& replace(iterator $i1$, iterator $i2$, const charT* $s$);
 basic_string& replace(iterator i1, iterator i2,
                        size_type n, charT c);
 template<class InputIterator>
   basic_string& replace(iterator i1, iterator i2,
                          InputIterator j1, InputIterator j2);
 size_type copy(charT* s, size_type n, size_type pos = 0) const;
 void swap(basic_string<charT,traits,Allocator>&);
// 21.2.1.7 string operations:
 const charT* c_str() const; // explicit
 const charT* data() const;
 const allocator_type& get_allocator() const;
 size_type find (const basic_string& str, size_type pos = 0) const;
 size_type find (const charT* s, size_type pos, size_type n) const;
 size_type find (const charT* s, size_type pos = 0) const;
 size_type find (charT c, size_type pos = 0) const;
 size_type rfind(const basic_string& str, size_type pos = npos) const;
 size_type rfind(const charT* s, size_type pos, size_type n) const;
 size_type rfind(const charT* s, size_type pos = npos) const;
 size_type rfind(charT c, size_type pos = npos) const;
```

```
size_type find_first_of(const basic_string& str, size_type pos = 0) const;
   size_type find_first_of(const charT* s, size_type pos, size_type n) const;
   size_type find_first_of(const charT* s, size_type pos = 0) const;
   size_type find_first_of(charT c, size_type pos = 0) const;
   size_type find_last_of (const basic_string& str,
                           size_type pos = npos) const;
   size_type find_last_of (const charT* s, size_type pos, size_type n) const;
   size_type find_last_of (const charT* s, size_type pos = npos) const;
   size_type find_last_of (charT c, size_type pos = npos) const;
   size_type find_first_not_of(const basic_string& str,
                                size_type pos = 0) const;
   size_type find_first_not_of(const charT* s, size_type pos,
                                size_type n) const;
   size_type find_first_not_of(const charT* s, size_type pos = 0) const;
   size_type find_first_not_of(charT c, size_type pos = 0) const;
   size_type find_last_not_of (const basic_string& str,
                               size_type pos = npos) const;
   size_type find_last_not_of (const charT* s, size_type pos,
                               size_type n) const;
   size_type find_last_not_of (const charT* s, size_type pos = npos) const;
   size_type find_last_not_of (charT c, size_type pos = npos) const;
   basic_string substr(size_type pos = 0, size_type n = npos) const;
   int compare(const basic_string& str) const;
   int compare(size_type pos1, size_type n1,
               const basic_string& str) const;
    int compare(size_type pos1, size_type n1,
               const basic_string& str,
               size_type pos2, size_type n2) const;
   int compare(const charT* s) const;
   int compare(size_type pos1, size_type n1,
               const charT* s, size_type n2 = npos const;
 };
}
```

- 1 For a char-like type chart, the template class basic string describes objects that can store a sequence consisting of a varying number of arbitrary char-like objects. The first element of the sequence is at position zero. Such a sequence is also called a "string" if the given char-like type is clear from context. In the rest of this clause, charT denotes a such given char-like type. Storage for the string is allocated and freed as necessary by the member functions of class basic_string.
- 2 The template class basic string conforms to the requirements of a Sequence, as specified in (23.1.1). Additionally, because the iterators supported by basic_string are random access iterators (24.1.5), basic_string conforms to the the requirements of a Reversible Container, as specified in (23.1).
- In all cases, size() <= capacity().</pre> 3
- 4 The functions described in this clause can report two kinds of errors, each associated with a distinct excep-
 - a *length* error is associated with exceptions of type length_error (19.1.4);
 - an *out-of-range* error is associated with exceptions of type out_of_range (19.1.5).

21.2.1.2 basic string constructors

[lib.string.cons]

1 In all basic_string constructors, a copy of the Allocator argument is used for any memory allocation performed by the constructor or member functions during the lifetime of the object.

```
explicit basic_string(const Allocator& a = Allocator());
```

Effects: Constructs an object of class basic_string. The postconditions of this function are indicated in Table 48:

Table 48—basic_string(const Allocator&) effects

Element	Value
data()	a non-null pointer that is copyable and can have 0 added to it
size()	0
capacity()	an unspecified value

Requires: pos <= size()

Throws: out_of_range if pos > str.size().

Effects: Constructs an object of class basic_string and determines the effective length *rlen* of the initial string value as the smaller of *n* and *str*.size() - *pos*, as indicated in Table 49:

Table 49—basic string(basic string, size type, size type, const Allocator&) effects

Element	Value		
data()	points at the first element of an		
	allocated copy of rlen elements of		
	the string controlled by str begin-		
	ning at position pos		
size()	rlen		
capacity()	a value at least as large as size()		
get_allocator()	str.get_allocator()		

Requires: s shall not be a null pointer and n < npos.

Throws: out of range if n == npos.

Effects: Constructs an object of class basic_string and determines its initial string value from the array of charT of length *n* whose first element is designated by *s*, as indicated in Table 50:

Table 50—basic_string(const charT*, size_type, const Allocator&) effects

Element	Value		
data()	points at the first element of an		
	allocated copy of the array whose		
	first element is pointed at by s		
size()	n		
capacity()	a value at least as large as size()		

 $\verb|basic_string(const_charT*| s, const_Allocator & a = Allocator()); \\$

Requires: shall not be a null pointer.

Effects: Constructs an object of class basic_string and determines its initial string value from the array of charT of length traits::length(s) whose first element is designated by s, as indicated in Table 51:

Table 51—basic_string(const charT*,const Allocator&) effects

Element	Value		
data()	points at the first element of an		
	allocated copy of the array whose		
	first element is pointed at by s		
size()	traits::length(s)		
capacity()	a value at least as large as size()		

Notes: Uses traits::length().

basic_string(size_type n, charT c, const Allocator& a = Allocator());

Requires: n < npos

Throws: length_error if n == npos.

Effects: Constructs an object of class basic_string and determines its initial string value by repeating the char-like object c for all n elements, as indicated in Table 52:

Table 52—basic_string(size_type,charT,const Allocator&) effects

Element	Value		
data()	points at the first element of an		
	allocated array of n elements, each		
	storing the initial value c		
size()	n		
capacity()	a value at least as large as size()		

Effects: Constructs a string from the values in the range [begin, end), as indicated in Table 53:

Table 53—basic_string(InputIterator,InputIterator,const Allocator&) effects

Element	Value	
data()	points at the first element of an	
	allocated copy of the elements in	
	the range [begin,end)	
size()	distance between begin and end	
capacity()	a value at least as large as size()	

Notes: see clause 23.1.1.

basic_string<charT,traits,Allocator>&
 operator=(const basic_string<charT,traits,Allocator>& str);

Effects: If *this and str are not the same object, modifies *this as shown in Table 54:

DRAFT: 28 May 1996

Table 54—operator=(const basic_string<charT, traits, allocator>&) effects

Element	Value		
data()	points at the first element of an		
	allocated copy of the the array		
	whose first element is pointed at by		
	str.size()		
size()	str.size()		
capacity()	a value at least as large as size()		

```
If *this and str are the same object, the member has no effect.
Returns: *this
basic_string<charT, traits, Allocator>&
  operator=(const charT* s);
Returns: *this = basic_string<charT,traits,Allocator>(s).
Notes: Uses traits::length().
basic_string<charT,traits,Allocator>& operator=(charT c);
Returns: *this = basic_string<charT,traits,Allocator>(1,c).
                                                                        [lib.string.iterators]
21.2.1.3 basic_string iterator support
                begin();
iterator
const_iterator begin() const;
Returns: an iterator referring to the first character in the string.
                end();
iterator
const_iterator end() const;
Returns: an iterator which is the past-the-end value.
reverse_iterator
                         rbegin();
const_reverse_iterator rbegin() const;
Returns: an iterator which is semantically equivalent to reverse_iterator(end()).
reverse_iterator
                         rend();
const_reverse_iterator rend() const;
Returns: an iterator which is semantically equivalent to reverse_iterator(begin()).
21.2.1.4 basic_string capacity
                                                                        [lib.string.capacity]
size_type size() const;
Returns: a count of the number of char-like objects currently in the string.
size_type length() const;
Returns: size().
size_type max_size() const;
Returns: The maximum size of the string.
void resize(size_type n, charT c);
Requires: n <= max_size()
```

Throws: length_error if $n > \max_{size()}$.

Effects: Alters the length of the string designated by *this as follows:

- If $n \le size()$, the function replaces the string designated by *this with a string of length n whose elements are a copy of the initial elements of the original string designated by *this.
- If $n > \mathtt{size}()$, the function replaces the string designated by *this with a string of length n whose first $\mathtt{size}()$ elements are a copy of the original string designated by *this, and whose remaining elements are all initialized to c.

```
void resize(size_type n);
Effects: resize(n,charT()).
size_type capacity() const;
```

Returns: the size of the allocated storage in the string.

```
void reserve(size_type res_arg=0);
```

1 The member function reserve() is a directive that informs a basic_string of a planned change in size, so that it can manage the storage allocation accordingly.

Effects: After reserve(), capacity() is greater or equal to the argument of reserve. Reallocation invalidates all the references, pointers, and iterators referring to the elements in the sequence.

```
bool empty() const;
```

Returns: size() == 0.

21.2.1.5 basic_string element access

[lib.string.access]

```
const_reference operator[](size_type pos) const;
reference operator[](size_type pos);
```

Effects: The reference returned by the non-const version is invalid after any subsequent call to c_str(), data(), or any non-const member function for the object.

Returns: If pos < size(), returns data()[pos]. Otherwise, if pos == size(), the const version returns traits::eos(). Otherwise, the behavior is undefined.

```
const_reference at(size_type pos) const;
reference at(size_type pos);

Requires: pos < size()
Throws: out_of_range if pos >= size().
Returns: operator[](pos).
```

21.2.1.6 basic string modifiers

Notes: Uses traits::length().

[lib.string.modifiers]

[lib.string::op+=]

21.2.1.6.1 basic_string::operator+=

```
basic_string<charT,traits,Allocator>&
  operator+=(const basic_string<charT,traits,Allocator>& rhs);
```

Returns: append(rhs).

basic_string<charT,traits,Allocator>& operator+=(const charT* s);

```
Returns: *this += basic_string<charT,traits,Allocator>(s).
```

basic_string<charT,traits,Allocator>& operator+=(charT c);

Returns: *this += basic string<charT, traits, Allocator>(1, c).

21.2.1.6.2 basic_string::append

[lib.string::append]

```
basic_string<charT, traits, Allocator>&
  append(const basic_string<charT, traits>& str, const Allocator& a = Allocator());
Returns: append(str, 0, npos).
basic_string<charT, traits, Allocator>&
  append(const basic_string<charT,traits>& str, size_type pos, size_type n,
  const Allocator& a = Allocator());
Requires: pos <= str.size()
Throws: out_of_range if pos > str.size().
Effects: Determines the effective length rlen of the string to append as the smaller of n and
  str.size() - pos. The function then throws length_error if size() >= npos -
```

Otherwise, the function replaces the string controlled by *this with a string of length size() + rlen whose first size() elements are a copy of the original string controlled by *this and whose remaining elements are a copy of the initial elements of the string controlled by str beginning at posi-

tion pos. Returns: *this.

```
basic_string<charT, traits, Allocator>&
  append(const charT* s, size_type n);
```

Returns: append(basic_string<charT, traits, Allocator>(s,n)).

basic_string<charT,traits,Allocator>& append(const charT* s);

Returns: append(basic_string<charT,traits,Allocator>(s)). **Notes:** Uses traits::length().

basic_string<charT, traits, Allocator>& append(size_type n, charT c);

Returns: append(basic_string<charT,traits,Allocator>(n,c)).

template<class InputIterator>

basic_string& append(InputIterator first, InputIterator last);

Returns: append(basic_string<charT,traits,Allocator>(first,last)).

21.2.1.6.3 basic_string::assign

[lib.string::assign]

```
basic_string<charT, traits, Allocator>&
 assign(const basic_string<charT,traits>& str, const Allocator& a = Allocator());
```

```
Returns: assign(str, 0, npos).
```

```
basic_string<charT, traits, Allocator>&
 assign(const basic_string<charT,traits>& str, size_type pos,
                                                                                   size_type n, const Allocator& a = Allocator());
```

Requires: pos <= str.size()

Throws: out_of_range if pos > str.size().

Effects: Determines the effective length rlen of the string to assign as the smaller of n and str.size() - pos.

The function then replaces the string controlled by *this with a string of length rlen whose elements are a copy of the string controlled by str beginning at position pos.

Returns: *this.

```
basic_string<charT, traits, Allocator>&
  assign(const charT* s, size_type n);
```

ı

```
Returns: assign(basic_string<charT,traits,Allocator>(s,n)).
basic_string<charT,traits,Allocator>& assign(const charT* s);
Returns: assign(basic_string<charT, traits, Allocator>(s)).
Notes: Uses traits::length().
basic_string<charT, traits, Allocator>&
  assign(size_type n, charT c);
Returns: assign(basic\_string < charT, traits, Allocator > (n, c)).
template<class InputIterator>
  basic_string& assign(InputIterator first, InputIterator last);
Returns: assign(basic_string<charT,traits,Allocator>(first,last)).
21.2.1.6.4 basic_string::insert
                                                                        [lib.string::insert]
basic_string<charT, traits, Allocator>&
  insert(size_type pos1,
         const basic_string<charT,traits,Allocator>& str);
Returns: 0, insert (pos1, str,
basic_string<charT, traits, Allocator>&
  insert(size_type pos1,
         const basic_string<charT,traits,Allocator>& str,
         size_type pos2, size_type n);
Requires pos1 <= size() and pos2 <= str.size()
Throws: out_of_range if pos1 > size() or pos2 > str.size().
Effects: Determines the effective length rlen of the string to insert as the smaller of n and str.size()
   - pos2. Then throws length_error if size() >= npos - rlen.
   Otherwise, the function replaces the string controlled by *this with a string of length size() +
   rlen whose first pos1 elements are a copy of the initial elements of the original string controlled by
   *this, whose next rlen elements are a copy of the elements of the string controlled by str begin-
   ning at position pos2, and whose remaining elements are a copy of the remaining elements of the origi-
   nal string controlled by *this.
Returns: *this.
basic_string<charT, traits, Allocator>&
  insert(size_type pos, const charT* s, size_type n);
Returns: insert(pos,basic_string<charT,traits,Allocator>(s,n)).
basic_string<charT, traits, Allocator>&
  insert(size_type pos, const charT* s);
Returns: insert(pos,basic_string<charT,traits,Allocator>(s)).
Notes: Uses traits::length().
basic_string<charT, traits, Allocator>&
  insert(size_type pos, size_type n, charT c);
Returns: insert(pos, basic string<charT, traits, Allocator>(n,c)).
iterator insert(iterator p, charT c);
Requires: p is a valid iterator on *this.
Effects: inserts a copy of c before the character referred to by p.
Returns: an iterator which refers to the copy of the inserted character.
void insert(iterator p, size_type n, charT c);
```

Requires: *p* is a valid iterator on *this.

Effects: inserts *n* copies of *c* before the character referred to by *p*.

template<class InputIterator>

void insert(iterator p, InputIterator first, InputIterator last);

Requires: p is a valid iterator on *this. [first, last) is a valid range.

Effects: inserts copies of the characters in the range [first, last) before the character referred to by p.

21.2.1.6.5 basic_string::erase

[lib.string::erase]

```
basic_string<charT,traits,Allocator>&
  erase(size_type pos = 0, size_type n = npos);
```

Requires: pos <= size()

Throws: out_of_range if pos > size().

Effects: Determines the effective length xlen of the string to be removed as the smaller of n and size() - pos.

The function then replaces the string controlled by *this with a string of length size() - xlen whose first pos elements are a copy of the initial elements of the original string controlled by *this, and whose remaining elements are a copy of the elements of the original string controlled by *this beginning at position pos + xlen.

Returns: *this.

iterator erase(iterator p);

Requires: p is a valid iterator on *this.

Effects: removes the character referred to by p.

Returns: an iterator which points to the element immediately following p prior to the element being erased. If no such element exists, end() is returned.

iterator erase(iterator first, iterator last);

Requires: first and last are valid iterators on *this, defining a range [first, last).

Effects: removes the characters in the range [first, last).

Returns: an iterator which points to the element immediately following *last* prior to the element being erased. If no such element exists, end()

21.2.1.6.6 basic_string::replace

[lib.string::replace]

I

Returns: replace(pos1, n1, str, 0, npos).

Requires: pos1 <= size() && pos2 <= str.size().

Throws: out of range if pos1 > size() or pos2 > str.size().

Effects: Determines the effective length xlen of the string to be removed as the smaller of n1 and size() - pos1. It also determines the effective length rlen of the string to be inserted as the smaller of n2 and str.size() - pos2.

Throws length_error if size() - xlen >= npos - rlen.

Otherwise, the function replaces the string controlled by *this with a string of length size() - xlen + rlen whose first posl elements are a copy of the initial elements of the original string controlled by *this, whose next rlen elements are a copy of the initial elements of the string controlled by str beginning at position pos2, and whose remaining elements are a copy of the elements of the

```
original string controlled by *this beginning at position pos1 + xlen.
Returns: *this.
basic_string<charT, traits, Allocator>&
  replace(size_type pos, size_type n1, const charT* s, size_type n2);
Returns: replace(pos, n1, basic_string<charT, traits, Allocator>(s, n2)).
basic_string<charT, traits, Allocator>&
  replace(size_type pos, size_type n1, const charT* s);
Returns: replace(pos, n1, basic_string<charT, traits, Allocator>(s)).
Notes: Uses traits::length().
basic_string<charT, traits, Allocator>&
  replace(size_type pos, size_type n1,
           size_type n2, charT c);
Returns: replace(pos, n1, basic string<chart, traits, Allocator>(n2, c)).
basic_string& replace(iterator i1, iterator i2, const basic_string& str);
Requires: The iterators i1 and i2 are valid iterators on *this, defining a range [i1,i2).
Effects: Replaces the string controlled by *this with a string of length size() - (12 - 11) +
   str.size() whose first begin() - i1 elements are a copy of the initial elements of the original
   string controlled by *this, whose next str.size() elements are a copy of the string controlled by
   str, and whose remaining elements are a copy of the elements of the original string controlled by
   *this beginning at position i2.
Returns: *this.
Notes: After the call, the length of the string will be changed by: str.size() - (i2 - i1).
basic_string&
  replace(iterator i1, iterator i2, const charT* s, size_type n);
Returns: replace(i1, i2, basic string(s, n)).
Notes: Length change: n - (i2 - i1).
basic_string& replace(iterator i1, iterator i2, const charT* s);
Returns: replace(i1, i2, basic_string(s)).
Notes: Length change: traits::length(s) - (i2 - i1).
   Uses traits::length().
basic_string& replace(iterator i1, iterator i2, size_type n,
                        charT c);
Returns: replace(i1, i2, basic_string(n, c)).
Notes: Length change: n - (i2 - i1).
template<class InputIterator>
  basic_string& replace(iterator i1, iterator i2,
                          InputIterator j1, InputIterator j2);
Returns: replace(i1, i2, basic_string(j1, j2)).
Notes: Length change: j2 - j1 - (i2 - i1).
21.2.1.6.7 basic_string::copy
                                                                          [lib.string::copy]
size_type copy(charT* s, size_type n, size_type pos = 0) const;
Requires: pos <= size()
Throws: out_of_range if pos > size().
Effects: Determines the effective length rlen of the string to copy as the smaller of n and size() -
   pos. s shall designate an array of at least rlen elements.
   The function then replaces the string designated by s with a string of length rlen whose elements are a
```

copy of the string controlled by *this beginning at position pos.

The function does not append a null object to the string designated by s.

Returns: rlen.

21.2.1.6.8 basic_string::swap

[lib.string::swap]

void swap(basic_string<charT, traits, Allocator>& s);

Effects: Swaps the contents of the two strings.

Postcondition: *this contains the characters that were in s, s contains the characters that were in *this.

Complexity: linear in general, constant if a.get_allocator() == b.get_allocator().

21.2.1.7 basic_string string operations

[lib.string.ops]

1

ı

const charT* c_str() const;

Returns: A pointer to the initial element of an array of length size() + 1 whose first size() elements equal the corresponding elements of the string controlled by *this and whose last element is a null character specified by traits::eos().

Requires: The program shall not alter any of the values stored in the array. Nor shall the program treat the returned value as a valid pointer value after any subsequent call to a non-const member function of the class basic_string that designates the same object as this.

```
Notes: Uses traits::eos().
const charT* data() const;
```

Returns: If size() is nonzero, the member returns a pointer to the initial element of an array whose first size() elements equal the corresponding elements of the string controlled by *this. If size() is zero, the member returns a non-null pointer that is copyable and can have zero added to it.

Requires: The program shall not alter any of the values stored in the character array. Nor shall the program treat the returned value as a valid pointer value after any subsequent call to a non-const member function of basic_string that designates the same object as this.

```
const allocator_type& get_allocator() const;
```

Returns: a reference to the string's allocator object.

21.2.1.7.1 basic_string::find

[lib.string::find]

Effects: Determines the lowest position xpos, if possible, such that both of the following conditions obtain:

```
— pos <= xpos and xpos + str.size() <= size();
— at(xpos+I) == str.at(I) for all elements I of the string controlled by str.
Returns: xpos if the function can determine such a value for xpos. Otherwise, returns npos.
Notes: Uses traits::eq().</pre>
```

```
size_type find(const charT* s, size_type pos, size_type n) const;
```

```
Returns: find(basic_string<charT,traits,Allocator>(s,n),pos).
```

```
size_type find(const charT* s, size_type pos = 0) const;
```

```
Returns: find(basic_string<charT, traits, Allocator>(s), pos).
Notes: Uses traits::length().
```

```
size_type find(charT c, size_type pos = 0) const;
```

```
Returns: find(basic_string<charT, traits, Allocator>(1, c), pos).
```

```
21.2.1.7.2 basic_string::rfind
                                                                       [lib.string::rfind]
size_type rfind(const basic_string<charT,traits,Allocator>& str,
                 size_type pos = npos) const;
Effects: Determines the highest position xpos, if possible, such that both of the following conditions
   obtain:
— xpos <= pos and xpos + str.size() <= size();</pre>
— at(xpos+I) == str.at(I) for all elements I of the string controlled by str.
Returns: xpos if the function can determine such a value for xpos. Otherwise, returns npos.
Notes: Uses traits::eq().
size_type rfind(const charT* s, size_type pos, size_type n) const;
Returns: rfind(basic string<charT, traits, Allocator>(s,n), pos).
size_type rfind(const charT* s, size_type pos = npos) const;
Returns: rfind(basic_string<charT,traits,Allocator>(s),pos).
Notes: Uses traits::length().
size_type rfind(charT c, size_type pos = npos) const;
Returns: rfind(basic_string<charT,traits,Allocator>(1,c),pos).
21.2.1.7.3 basic string::find first of
                                                                  [lib.string::find.first.of]
size type
  find_first_of(const basic_string<charT, traits, Allocator>& str,
                 size_type pos = 0) const;
Effects: Determines the lowest position xpos, if possible, such that both of the following conditions
   obtain:
— pos <= xpos and xpos < size();</pre>
— at(xpos) == str.at(I) for some element I of the string controlled by str.
Returns: xpos if the function can determine such a value for xpos. Otherwise, returns npos.
Notes: Uses traits::eq().
size type
  find_first_of(const charT* s, size_type pos, size_type n) const;
Returns: find_first_of(basic_string<charT,traits,Allocator>(s,n),pos).
size_type find_first_of(const charT* s, size_type pos = 0) const;
Returns: find_first_of(basic_string<charT,traits,Allocator>(s),pos).
Notes: Uses traits::length().
size_type find_first_of(charT c, size_type pos = 0) const;
Returns: find first of (basic string<charT, traits, Allocator>(1, c), pos).
21.2.1.7.4 basic_string::find_last_of
                                                                   [lib.string::find.last.of]
size_type
  find_last_of(const basic_string<charT,traits,Allocator>& str,
```

Effects: Determines the highest position *xpos*, if possible, such that both of the following conditions obtain:

```
— xpos <= pos and pos < size();</pre>
```

— at(xpos) == str.at(I) for some element I of the string controlled by str.

size_type pos = npos) const;

```
basic_string::find_last_of
```

```
Returns: xpos if the function can determine such a value for xpos. Otherwise, returns npos.
Notes: Uses traits::eq().
size_type find_last_of(const charT* s, size_type pos, size_type n) const;
Returns: find_last_of(basic_string<charT, traits, Allocator>(s,n),pos).
size_type find_last_of(const charT* s, size_type pos = npos) const;
Returns: find_last_of(basic_string<charT,traits,Allocator>(s),pos).
Notes: Uses traits::length().
size_type find_last_of(charT c, size_type pos = npos) const;
Returns: find_last_of(basic_string<charT, traits, Allocator>(1, c), pos).
                                                              [lib.string::find.first.not.of]
21.2.1.7.5 basic string::find first not of
size_type
  find_first_not_of(const basic_string<charT,traits,Allocator>& str,
                     size_type pos = 0) const;
Effects: Determines the lowest position xpos, if possible, such that both of the following conditions
  obtain:
— pos \ll xpos and xpos \ll size();
 - at(xpos) == str.at(I) for no element I of the string controlled by str.
Returns: xpos if the function can determine such a value for xpos. Otherwise, returns npos.
Notes: Uses traits::eq().
size_type
  find_first_not_of(const charT* s, size_type pos, size_type n) const;
Returns: find_first_not_of(basic_string<charT,traits,Allocator>(s,n),pos).
size_type find_first_not_of(const charT* s, size_type pos = 0) const;
Returns: find_first_not_of(basic_string<charT,traits,Allocator>(s),pos).
Notes: Uses traits::length().
size_type find_first_not_of(charT c, size_type pos = 0) const;
Returns: find first not of (basic string<charT, traits, Allocator>(1, c), pos).
21.2.1.7.6 basic_string::find_last_not_of
                                                               [lib.string::find.last.not.of]
size_type
  find_last_not_of(const basic_string<charT,traits,Allocator>& str,
                    size_type pos = npos) const;
Effects: Determines the highest position xpos, if possible, such that both of the following conditions
  obtain:
— xpos <= pos and pos < size();</pre>
— at(xpos) == str.at(I)) for no element I of the string controlled by str.
Returns: xpos if the function can determine such a value for xpos. Otherwise, returns npos.
Notes: Uses traits::eq().
size_type find_last_not_of(const charT* s, size_type pos,
                            size_type n) const;
Returns: find_last_not_of(basic_string<charT,traits,Allocator>(s,n),pos).
size_type find_last_not_of(const charT* s, size_type pos = npos) const;
```

21.2.1.7.6 DRAFT: 28 May 1996 Strings library 21–25

basic_string::find_last_not_of

```
Returns: find_last_not_of(basic_string<charT,traits,Allocator>(s),pos).
Notes: Uses traits::length().
```

size_type find_last_not_of(charT c, size_type pos = npos) const;

Returns: find_last_not_of(basic_string<charT, traits, Allocator>(1, c), pos).

21.2.1.7.7 basic_string::substr

[lib.string::substr]

```
basic_string<charT,traits,Allocator>
  substr(size_type pos = 0, size_type n = npos) const;
```

Requires: pos <= size()</pre>

Throws: out_of_range if pos > size().

Effects: Determines the effective length rlen of the string to copy as the smaller of n and size() -

Returns: basic_string<charT, traits, Allocator>(data()+pos, rlen).

21.2.1.7.8 basic_string::compare

[lib.string::compare]

ı

int compare(const basic_string<charT,traits,Allocator>& str)

Effects: Determines the effective length *rlen* of the strings to compare as the smallest of size() and str.size(). The function then compares the two strings by calling traits::compare(data(), str.data(), rlen).

Returns: the nonzero result if the result of the comparison is nonzero. Otherwise, returns a value as indicated in Table 55:

Table 55—compare() results

Condition			Re	turn Value
size()	<	str.size()	<	0
size()	==	str.size()		0
size()	>	str.size()	>	0

Returns:

Returns:

int compare(const charT *s) const;

```
Returns: this->compare(basic_string<charT, traits, Allocator>(s)).
```

21.2.1.8.1 operator+

Returns:

21.2.1.8 basic_string non-member functions

[lib.string.nonmembers]

[lib.string::op+]

```
template<class charT, class traits, class Allocator>
  basic_string<charT,traits,Allocator>
```

Returns: basic_string<charT, traits, Allocator>(lhs).append(rhs)

Returns: basic_string<charT,traits,Allocator>(lhs) + rhs.

Notes: Uses traits::length().

Returns: basic_string<charT, traits, Allocator>(1, lhs) + rhs.

Returns: lhs + basic_string<charT,traits,Allocator>(rhs).
Notes: Uses traits::length().

Returns: *lhs* + basic_string<charT,traits,Allocator>(1,*rhs*).

21.2.1.8.2 operator==

[lib.string::operator==]

Returns: lhs.compare(rhs) == 0.

Returns: basic string<charT, traits, Allocator>(lhs) == rhs.

ı

```
Returns: lhs == basic_string<charT, traits, Allocator>(rhs).
Notes: Uses traits::length().
21.2.1.8.3 operator!=
                                                                   [lib.string::op!=]
template<class charT, class traits, class Allocator>
 bool operator!=(const basic_string<charT,traits,Allocator>& lhs,
                  const basic_string<charT,traits,Allocator>& rhs);
Returns: !(lhs == rhs).
template < class charT, class traits, class Allocator >
 bool operator!=(const charT* lhs,
                  const basic_string<charT, traits, Allocator>& rhs);
Returns: basic_string<charT,traits,Allocator>(lhs) != rhs.
template<class charT, class traits, class Allocator>
 bool operator!=(const basic_string<charT,traits,Allocator>& lhs,
                  const charT* rhs);
Returns: lhs != basic_string<charT, traits, Allocator>(rhs).
Notes: Uses traits::length().
                                                                    [lib.string::op<]
21.2.1.8.4 operator<
template<class charT, class traits, class Allocator>
 bool operator< (const basic_string<charT,traits,Allocator>& lhs,
                  const basic_string<charT,traits,Allocator>& rhs);
Returns: lhs.compare(rhs) < 0.
template<class charT, class traits, class Allocator>
 bool operator< (const charT* lhs,
                  const basic_string<charT,traits,Allocator>& rhs);
Returns: basic string<charT, traits, Allocator>(lhs) < rhs.
template<class charT, class traits, class Allocator>
 bool operator< (const basic_string<charT,traits,Allocator>& lhs,
                  const charT* rhs);
Returns: lhs < basic string<charT, traits, Allocator>(rhs).
21.2.1.8.5 operator>
                                                                    [lib.string::op>]
template<class charT, class traits, class Allocator>
 bool operator> (const basic_string<charT,traits,Allocator>& lhs,
                  const basic_string<charT,traits,Allocator>& rhs);
Returns: lhs.compare(rhs) > 0.
template<class charT, class traits, class Allocator>
 bool operator> (const charT* lhs,
                  const basic_string<charT,traits,Allocator>& rhs);
Returns: basic_string<charT, traits, Allocator>(lhs) > rhs.
template<class charT, class traits, class Allocator>
 bool operator> (const basic_string<charT,traits,Allocator>& lhs,
                  const charT* rhs);
Returns: lhs > basic_string<charT,traits,Allocator>(rhs).
```

DRAFT: 28 May 1996 21–28 Strings library 21.2.1.8.6 operator<=

[lib.string::op<=]

*

```
template<class charT, class traits, class Allocator>
  bool operator <= (const basic_string < charT, traits, Allocator > & lhs,
                   const basic_string<charT, traits, Allocator>& rhs);
Returns: lhs.compare(rhs) <= 0.
template<class charT, class traits, class Allocator>
  bool operator <= (const charT* lhs,
                   const basic_string<charT, traits, Allocator>& rhs);
Returns: basic_string<charT, traits, Allocator>(lhs) <= rhs.
template<class charT, class traits, class Allocator>
  bool operator<=(const basic_string<charT,traits,Allocator>& lhs,
                   const charT* rhs);
Returns: lhs <= basic_string<charT,traits,Allocator>(rhs).
21.2.1.8.7 operator>=
                                                                       [lib.string::op>=]
template<class charT, class traits, class Allocator>
 bool operator>=(const basic_string<charT,traits,Allocator>& lhs,
                   const basic_string<charT,traits,Allocator>& rhs);
Returns: lhs.compare(rhs) >= 0.
template<class charT, class traits, class Allocator>
  bool operator >= (const charT* lhs,
                   const basic_string<charT, traits, Allocator>& rhs);
Returns: basic string<charT, traits, Allocator>(lhs) >= rhs.
template<class charT, class traits, class Allocator>
  bool operator>=(const basic_string<charT,traits,Allocator>& lhs,
                   const charT* rhs);
Returns: lhs >= basic string<charT, traits, Allocator>(rhs).
21.2.1.8.8 swap
                                                                      [lib.string.special]
  template<class charT, class traits, class Allocator>
     void swap(basic_string<charT,traits,Allocator>& lhs,
               basic_string<charT, traits, Allocator>& rhs);
Effects: lhs.swap(rhs);
21.2.1.8.9 Inserters and extractors
                                                                          [lib.string.io]
template<class charT, class IS_traits,
         class STR_traits, class STR_Alloc>
  basic_istream<charT, IS_traits>&
    operator>>(basic_istream<charT,IS_traits>& is,
                basic_string<charT,STR_traits,STR_Alloc>& str);
Effects: The function begins execuion by calling is.ipfx(true). If that function returns true, the
  function endeavours to obtain the requested input. The function extracts characters and appends them to
  str as if by calling str.append(1,c). If is.width() is greater than zero, the maximum num-
  ber of characters stored is is.width(); otherwise it is str.max_size(). Characters are extracted
```

— n characters are stored;

21.2.1.8.6 operator<=

— end-of-file occurs on the input sequence;

and stored until any of the following occurs:

— *IS_traits*::is_whitespace(*c*, *ctype*) is true for the next available input character *c*, where *ctype* is acquired by calling use_facet<*ctype*<charT> >(*is*.getloc()). In any case, the function ends by calling *is*.isfx().

```
Returns: is
```

Effects: Behaves as if the function calls:

```
os.write(str.data(), str.size())
```

Returns: os

Effects: The function begins by calling <code>is.ipfx(true)</code>. If that function returns <code>true</code>, the function endeavours to extract the requested input. It also counts the number of character extracted. The string is initially made empty by calling <code>str.erase()</code>. Characters are extracted from the stream and appended to the string as if by calling <code>str.append(1,c)</code>. Characters are extracted and appended until one of the following occurs:

- end-of-file occurs on the input sequence (in which case, the function calls is.setstate(ios_base::eofbit)
- c = delim for the next available input character c (in which case, c is extracted but not appended) (27.4.4.3)
- str.max_size() characters are stored (in which case, the function calls is.setstate(ios base::failbit)(27.4.4.3)
- 1 The conditions are tested in the order shown.
- In any case, the function ends by storing the count in is and calling is.isfx().
- If the function extracts no characters, it calls *is*.setstate(ios_base::failbit) which may throw ios_base::failure(27.4.4.3).

Returns: is.

21.2.2 Class string_char_traits<char>

[lib.string]

```
namespace std {
  struct string_char_traits<char> {
    typedef char char_type;

  static void assign(char& c1, const char& c2);
    static bool eq(const char& c1, const char& c2);
    static bool ne(const char& c1, const char& c2);
    static bool lt(const char& c1, const char& c2);
    static char eos();
```

```
static int compare(const char* s1, const char* s2, size_t n);
   static const char_type* find(const char* s, int n, const char& a);
   static size_t length(const char* s);
   static char* copy(char* s1, const char* s2, size_t n);
   static char* move(char* s1, const char* s2, size_t n);
   static char* assign(char* s, size_t n, const char& a);
 };
 typedef basic_string<char> string;
                                                            [lib.string.traits.members]
21.2.3 string char traits<char> members
static void assign(char& c1, const char& c2);
Effects: c1 = c2.
static bool eq(const char& c1, const char& c2);
Returns: c1 == c2.
static bool ne(const char& c1, const char& c2);
Returns: c1 != c2.
static bool lt(const char& c1, const char& c2);
Returns: c1 < c2.
static char eos();
Returns: 0.
static int compare(const char* s1, const char* s2, size_t n);
Returns: std::memcmp(s1, s2, n).
static const char* find(const char* s, int n, const char& a);
Returns: std::memchr(s,a,n).
static size_type length(const char* s);
Returns: std::strlen(s).
static char* copy(char* s1, const char* s2, size_t n);
Returns: std::memcpy(s1, s2, n).
static char* move(char* s1, const char* s2, size_t n);
Returns: std::memmove(s1, s2, n).
static char* assign(char* s, size_t n, const char& a);
Returns: std::memset(s,a,n).
21.2.4 Class string_char_traits<wchar_t>
                                                                      [lib.wstring]
namespace std {
 struct string_char_traits<wchar_t> {
   typedef wchar_t char_type;
   static void assign(wchar_t& c1, const wchar_t& c2);
   static bool eq(const wchar_t& c1, const wchar_t& c2);
   static bool ne(const wchar_t& c1, const wchar_t& c2);
   static bool lt(const wchar_t& c1, const wchar_t& c2);
   static wchar_t eos();
```

Class string_char_traits<wchar_t>

```
static int compare(const wchar_t* s1, const wchar_t* s2, size_t n);
    static const char_type* find(const wchar_t* s, int n, const wchar_t& a);
    static size_t length(const wchar_t* s);
    static wchar_t* copy(wchar_t* s1, const wchar_t* s2, size_t n);
   static wchar_t* move(wchar_t* s1, const wchar_t* s2, size_t n);
   static wchar_t* assign(wchar_t* s, size_t n, const wchar_t& a);
 };
  typedef basic_string<wchar_t> wstring;
21.2.5 string_char_traits<wchar_t> members
                                                                [lib.wstring.members]
static void assign(wchar_t& c1, const wchar_t& c2);
Effects: c1 = c2.
static bool eq(const wchar_t& c1, const wchar_t& c2);
Returns: c1 == c2.
static bool ne(const wchar_t& c1, const wchar_t& c2);
Returns: c1 != c2.
static bool lt(const wchar_t& c1, const wchar_t& c2);
Returns: c1 < c2.
static wchar_t eos();
Returns: 0.
static int compare(const wchar_t* s1, const wchar_t* s2, size_t n);
Returns: std::wmemcmp(s1, s2, n).
static const wchar_t* find(const wchar_t* s, int n, const w_chart& a);
Returns: std::wmemchr(s,a,n).
static size_type length(const wchar_t* s);
Returns: std::wcslen(s).
static wchar_t* copy(wchar_t* s1, const wchar_t* s2, size_t n);
Returns: std::wmemcpy(s1, s2, n).
static wchar_t* move(wchar_t* s1, const wchar_t* s2, size_t n);
Returns: std::wmemmove(s1, s2, n).
static wchar_t* assign(wchar_t* s, size_t n, const wchar_t& a);
Returns: std::wmemset(s,a,n).
21.3 Null-terminated sequence utilities
                                                                        [lib.c.strings]
Tables 56, 57, 58, 59, and 60 describe headers <cctype>, <cwctype>, <cstring>, <cwchar>, and
```

<cstdlib> (multibyte conversions), respectively.

This list formerly mentioned <ciso646> but there was no corresponding description, so I removed it. -ARK 5/96

Table 56—Header <cctype> synopsis

Type	Name(s)			
Functions:				
isalnum	isdigit	isprint	isupper	tolower
isalpha	isgraph	ispunct	isxdigit	toupper
iscntrl	islower	isspace		

Table 57—Header <cwctype> synopsis

Type	Name(s)					
Macro:	WEOF <cwct< th=""><th colspan="5">WEOF <cwctype></cwctype></th></cwct<>	WEOF <cwctype></cwctype>				
Types:	wctrans_t wctype_t wint_t <cwctype></cwctype>					
Functions:						
iswalnum	iswctype	iswlower	iswspace	towctrans	wctrans	
iswalpha	iswdigit	iswprint	iswupper	towlower	wctype	
iswcntrl	iswgraph	iswpunct	iswxdigit	towupper		

Table 58—Header <cstring> synopsis

Type	Name(s)				
Macro:	NULL <cst< th=""><th colspan="4">NULL <cstring></cstring></th></cst<>	NULL <cstring></cstring>			
Type:	size_t <c< th=""><th>string></th><th></th><th></th></c<>	string>			
Functions:					
strcoll		strlen	strpbrk	strtok	
strcat	strcpy	strncat	strrchr	strxfrm	
strchr	strcspn	strncmp	strspn		
strcmp	strerror	strncpy	strstr		

Table 59—Header < cwchar > synopsis

Type	Name(s)					
Macros:	NULL <cwchar></cwchar>	WCHAR_MAX	WCHAR_MIN	WEOF <cwchar></cwchar>		
Types:	mbstate_t	wint_t <cwchar></cwchar>	size_t			
Functions:						
btowc	getwchar	ungetwc	wcscpy	wcsrtombs	wmemchr	
fgetwc	mbrlen	vfwprintf	wcscspn	wcsspn	wmemcmp	
fgetws	mbrtowc	vswprintf	wcsftime	wcsstr	wmemcpy	
fputwc	mbsinit	vwprintf	wcslen	wcstod	wmemmove	
fputws	mbsrtowcs	wcrtomb	wcsncat	wcstok	wmemset	
fwide	putwc	wcscat	wcsncmp	wcstol	wprintf	
fwprintf	putwchar	wcschr	wcsncpy	wcstoul	wscanf	
fwscanf	swprintf	wcscmp	wcspbrk	wcsxfrm		
getwc	swscanf	wcscoll	wcsrchr	wctob	l	

Table 60—Header <cstdlib> synopsis

Type		Name(s)	
Macros:	MB_CUR_MAX		
Functions	•		
atol	mblen	strtod	wctomb
atof	mbstowcs	strtol	wcstombs
atoi	mbtowc	strtoul	

- 2 The contents are the same as the Standard C library, with the following modifications:
- None of the headers shall define the type wchar_t (2.11).
- 4 The function signature strchr(const char*, int) is replaced by the two declarations:

- 5 both of which have the same behavior as the original declaration.
- The function signature strpbrk(const char*, const char*) is replaced by the two declarations:

- 7 both of which have the same behavior as the original declaration.
- 8 The function signature strrchr(const char*, int) is replaced by the two declarations:

- 9 both of which have the same behavior as the original declaration.
- The function signature strstr(const char*, const char*) is replaced by the two declarations:

- both of which have the same behavior as the original declaration.
- 12 The function signature memchr(const void*, int, size_t) is replaced by the two declarations:

```
const void* memchr(const void* s, int c, size_t n);
    void* memchr(    void* s, int c, size_t n);
```

- both of which have the same behavior as the original declaration.
- The function signature wcschr(const wchar_t*, wchar_t) is replaced by the two declarations:

```
const wchar_t* wcschr(const wchar_t* s, wchar_t c);
    wchar_t* wcschr( wchar_t* s, wchar_t c);
```

- both of which have the same behavior as the original declaration.
- The function signature wcspbrk(const wchar_t*, const wchar_t*) is replaced by the two declarations:

```
const wchar_t* wcspbrk(const wchar_t* s1, const wchar_t* s2);
    wchar_t* wcspbrk( wchar_t* s1, const wchar_t* s2);
```

- both of which have the same behavior as the original declaration.
- 18 The function signature wcsrchr(const wchar_t*, wchar_t) is replaced by the two declarations:

```
const wchar_t* wcsrchr(const wchar_t* s, wchar_t c);
    wchar_t* wcsrchr( wchar_t* s, wchar_t c);
```

- both of which have the same behavior as the original declaration.
- The function signature wcsstr(const wchar_t*, const wchar_t*) is replaced by the two declarations:

- both of which have the same behavior as the original declaration.
- The function signature wmemchr(const wwchar_t*, int, size_t) is replaced by the two declarations:

both of which have the same behavior as the original declaration.

SEE ALSO: ISO C subclauses 7.3, 7.10.7, 7.10.8, and 7.11. Amendment 1 subclauses 4.4, 4.5, and 4.6.

22 Localization library

[lib.localization]

- This clause describes components that C++ programs may use to encapsulate (and therefore be more portable when confronting) cultural differences. The locale facility includes internationalization support for character classification and string collation, numeric, monetary, and date/time formatting and parsing, and message retrieval.
- The following subclauses describe components for locales themselves, the standard facets, and facilities from the ISO C library, as summarized in Table 61:

Table 61—Localization library summary

Subclause	Header(s)
22.1 Locales 22.2 Standard locale Categories	<locale></locale>
22.3 C library locales	<clocale></clocale>

22.1 Locales [lib.locales]

Header <locale> synopsis

```
#include <limits>
#include <string>
#include <iosfwd>
                    // for runtime_error
#include <stdexcept>
namespace std {
// subclause 22.1.1, locale:
 class locale;
 template <class Facet> const Facet& use_facet(const locale&);
 template <class charT, class Traits>
   basic_ostream<charT,Traits>&
     operator<<(basic_ostream<charT,Traits>& s, const locale& loc);
 template <class charT, class Traits>
   basic_istream<charT,Traits>&
     operator>>(basic_istream<charT,Traits>& s, locale& loc);
```

```
// subclause 22.1.3, convenience interfaces:
  template <class charT> bool isspace (charT c, const locale& loc) const;
  template <class charT> bool isprint (charT c, const locale& loc) const;
  template <class charT> bool iscntrl (charT c, const locale& loc) const;
  template <class charT> bool isupper (charT c, const locale& loc) const;
  template <class charT> bool islower (charT c, const locale& loc) const;
  template <class charT> bool isalpha (charT c, const locale& loc) const;
  template <class charT> bool isdigit (charT c, const locale& loc) const;
  template <class charT> bool ispunct (charT c, const locale& loc) const;
  template <class charT> bool isxdigit(charT c, const locale& loc) const;
  template <class charT> bool isalnum (charT c, const locale& loc) const;
  template <class charT> bool isgraph (charT c, const locale& loc) const;
  template <class charT> charT toupper(charT c, const locale& loc) const;
  template <class charT> charT tolower(charT c, const locale& loc) const;
// subclauses 22.2.1 and 22.2.1.3, ctype:
 class ctype_base;
  template <class charT> class ctype;
                        class ctype<char>;
                                                // specialization
  template <class charT> class ctype_byname;
                         class ctype_byname<char>; // specialization
  class codecvt_base;
  template <class fromT, class toT, class stateT> class codecvt;
  template <class fromT, class toT, class stateT> class codecvt_byname;
// subclauses 22.2.2 and 22.2.3, numeric:
  template <class charT, class InputIterator> class num_get;
  template <class charT, class OutputIterator> class num_put;
  template <class charT> class numpunct;
  template <class charT> class numpunct_byname;
// subclause 22.2.4, collation:
  template <class charT> class collate;
  template <class charT> class collate_byname;
// subclause 22.2.5, date and time:
  class time_base;
  template <class charT, class InputIterator> class time_get;
template <class charT, class InputIterator> class time_get_byname;
  template <class charT, class OutputIterator> class time_put;
  template <class charT, class OutputIterator> class time_put_byname;
// subclauses 22.2.6, money:
  class money_base;
  template <class charT, class InputIterator, bool Intl> class money_get;
  template <class charT, class OutputIterator, bool Intl> class money_put;
  template <class charT, bool Intl> class moneypunct;
  template <class charT, bool Intl> class moneypunct_byname;
// subclause 22.2.7, message retrieval:
 class messages_base;
  template <class charT> class messages;
  template <class charT> class messages_byname;
```

The header <locale> defines classes and declares functions that encapsulate and manipulate the information peculiar to a locale. 194)

¹⁹⁴⁾ In this subclause, the type name struct tm is an incomplete type that is defined in <ctime>.

22.1.1 Class locale

[lib.locale]

*

```
namespace std {
 class locale {
 public:
 // types:
   class facet;
   class id;
   typedef int category;
   static const category // values assigned here are for exposition only
             = 0,
     collate = 0x010, ctype = 0x020,
     monetary = 0x040, numeric = 0x080,
     time = 0x100, messages = 0x200,
     all = collate | ctype | monetary | numeric | time | messages;
  // construct/copy/destroy:
   locale() throw()
   locale(const locale& other) throw()
   explicit locale(const char* std_name);
   locale(const locale& other, const char* std name, category);
   template <class Facet> locale(const locale& other, Facet* f);
   template <class Facet> locale(const locale& other,
                                 const locale& one);
   locale(const locale& other, const locale& one, category);
   ~locale() throw(); // non-virtual
   const locale& operator=(const locale& other) throw();
  // locale operations:
   basic_string<char>
                                       name() const;
   bool operator==(const locale& other) const;
   bool operator!=(const locale& other) const;
    template <class charT, Traits>
     bool operator()(const basic_string<charT,Traits>& s1,
                     const basic_string<charT,Traits>& s2) const;
  // global locale objects:
           locale global(const locale&);
   static const locale& classic();
 };
}
```

- Class locale implements a type-safe polymorphic set of facets, indexed by facet *type*. In other words, a facet has a dual role: in one sense, it's just a class interface; at the same time, it's an index into a locale's set of facets.
- Access to the facets of a locale is via two member function templates, use_facet<> and has_facet<>.
- 3 [Example: An iostream operator << might be implemented as: 195)

 $[\]overline{\text{Notice that, in the call to put, the stream is implicitly converted to an ostreambuf_iterator<chart, traits>.}$

```
template <class charT, class traits>
  basic_ostream<charT,traits>&
  operator<< (basic_ostream<charT,traits>& s, Date d)
{
  typename basic_ostream<charT,traits>::sentry cerberos;
  if (cerberos) {
    ios_base::iostate err = 0;
    tm tmbuf; d.extract(tmbuf);
    use_facet< time_put<charT,ostreambuf_iterator<charT,traits> >>(
        s.getloc()).put(s, s, s.fill(), err, &tmbuf, 'x');
        s.setstate(err); // might throw
  }
}
return s;
}
```

—end example]

- In the call to use_facet<facet>(loc), the type argument chooses a facet, making available all members of the named type. If Facet is not present in a locale (or, failing that, in the global locale), it throws the standard exception bad_cast. A C++ program can check if a locale implements a particular facet with the template function has_facet<Facet>(). User-defined facets may be installed in a locale, and used identically as may standard facets (22.2.8).
- 5 [Note: All locale semantics are accessed via use_facet<> and has_facet<>, except that:
 - A member operator template operator()(basic_string<C,T>&, basic_string<C,T>&) is provided so that a locale may be used as a predicate argument to the standard collections, to collate strings.
 - Convenient global interfaces are provided for traditional ctype functions such as isdigit() and isspace(), so that given a locale object *loc* a C++ program can call isspace(*c*, *loc*). (This eases upgrading existing extractors (27.6.1.2).) —*end note*]
- A locale which does not implement a facet delegates to the global locale in effect at the time that instantiation of use facet <> is first called on that facet (22.1.1.5).
- An instance of locale is *immutable*; once a facet reference is obtained from it, that reference remains usable as long as the locale value itself exists.
- In successive calls to a locale facet member function during a call to an iostream inserter or extractor or a streambuf member function, the returned result shall be identical. [Note: This implies that such results may safely be reused without calling the locale facet member function again, and that member functions of iostream classes cannot safely call imbue() themselves, except as specified elsewhere. —end note]
- A locale constructed from a name string (such as "POSIX"), or from parts of two named locales, or read from a stream, has a name; all others do not. Named locales may be compared for equality; an unnamed locale is equal only to (copies of) itself. For an unnamed locale, locale::name() returns the string "*".

22.1.1.1 locale types

[lib.locale.types]

22.1.1.1.1 Type locale::category

[lib.locale.category]

typedef int category;

1 Valid category values include the locale member bitmask elements none, collate, ctype, monetary, numeric, time, and messages. In addition, locale member all is defined such that the expression

```
(collate | ctype | monetary | numeric | time | messages | all) == all
```

is true. Further, the result of applying operators | and & to any two valid values is valid, and results in

the setwise union and intersection, respectively, of the argument categories.

locale member functions expecting a category argument require either a valid category value or one of the constants LC_CTYPE etc., defined in <cctype>. Such a category value identifies a set of locale categories. Each locale category, in turn, identifies a set of locale facets, including at least those shown in Table 62:

Table 62—Locale Category Facets

Category	Includes Facets
collate	collate <char>, collate<wchar_t></wchar_t></char>
ctype	ctype <char>, ctype<wchar_t></wchar_t></char>
	<pre>codecvt<char,char,mbstate_t>,</char,char,mbstate_t></pre>
	<pre>codecvt<char,wchar_t,mbstate_t>,</char,wchar_t,mbstate_t></pre>
	<pre>codecvt<wchar_t,char,mbstate_t></wchar_t,char,mbstate_t></pre>
monetary	<pre>moneypunct<char>, moneypunct<wchar_t></wchar_t></char></pre>
	<pre>moneypunct<char,true>, moneypunct<wchar_t,true>,</wchar_t,true></char,true></pre>
1	<pre>money_get<char>, money_get<wchar_t></wchar_t></char></pre>
	<pre>money_get<char,true>, money_get<wchar_t,true></wchar_t,true></char,true></pre>
	<pre>money_put<char>, money_put<wchar_t></wchar_t></char></pre>
	<pre>money_put<char,true>, money_put<wchar_t,true></wchar_t,true></char,true></pre>
numeric	numpunct <char>, numpunct<wchar_t>,</wchar_t></char>
	<pre>num_get<char>, num_get<wchar_t></wchar_t></char></pre>
	<pre>num_put<char>, num_put<wchar_t></wchar_t></char></pre>
time	time_get <char>, time_put<wchar_t>,</wchar_t></char>
	time_put <char>, time_put<wchar_t></wchar_t></char>
messages	messages <char>, messages<wchar_t></wchar_t></char>

Box 56

Change: Added money_get<char,true>, money_get<wchar_t,true>, money_get<wchar_t,true>, money_put<char,true>, and money_put<wchar_t,true>. (The WG has elected not to change the signatures of the money_get and money_put facets and member functions.)

- For any locale <code>loc</code> either constructed, or returned by <code>locale::classic()</code>, and any facet <code>Facet</code> that is a member of a standard category, <code>has_facet<Facet>(loc)</code> is true. Each <code>locale</code> member function which takes a <code>locale::category</code> argument operates on the corresponding set of facets.
- An implementation is required to provide those instantiations for facet templates identified as members of a category, and for those shown in Table 63:

Category	Includes Facets
collate	collate_byname <char>, collate_byname<wchar_t></wchar_t></char>
ctype	ctype_byname <char>, ctype_byname<wchar_t></wchar_t></char>
monetary	moneypunct_byname <char,international>,</char,international>
	<pre>moneypunct_byname<wchar_t,international>,</wchar_t,international></pre>
	<pre>money_get<char,international,inputiterator>,</char,international,inputiterator></pre>
	<pre>money_get<wchar_t,international,inputiterator>,</wchar_t,international,inputiterator></pre>
	<pre>money_put<char,international,outputiterator>,</char,international,outputiterator></pre>
	<pre>money_put<wchar_t,international,outputiterator></wchar_t,international,outputiterator></pre>
numeric	<pre>numpunct_byname<char>, numpunct_byname<wchar_t></wchar_t></char></pre>
	<pre>num_get<c,inputiterator>, num_put<c,outputiterator></c,outputiterator></c,inputiterator></pre>
time	time_get <char,inputiterator>,</char,inputiterator>
	<pre>time_get_byname<char,inputiterator>,</char,inputiterator></pre>
	<pre>time_get<wchar_t,outputiterator>,</wchar_t,outputiterator></pre>
	<pre>time_get_byname<wchar_t,outputiterator>,</wchar_t,outputiterator></pre>
	<pre>time_put<char,outputiterator>,</char,outputiterator></pre>
	<pre>time_put_byname<char,outputiterator>,</char,outputiterator></pre>
	time_put <wchar_t,outputiterator></wchar_t,outputiterator>
	time_put_byname <wchar_t,outputiterator></wchar_t,outputiterator>

- For the facets num_get<> and num_put<> the implementation provided must depend only on the corresponding facets numpunct<> and ctype<>, instantiated on the same character type. Other facets are allowed to depend on any other facet that is part of a standard category.
- In declarations of facets, a template formal parameter with name InputIterator or OutputIterator indicates the set of all possible instantiations on parameters that satisfy the requirements of an Input Iterator or an Output Iterator, respectively (24.1). A template formal parameter with name C represents the set of all possible instantiations on a parameter that satisfies the requirements for a character on which any of the iostream components can be instantiated.

22.1.1.1.2 Class locale::facet

[lib.locale.facet]

1 Class facet is the base class for locale feature sets. A class is a *facet* if it is publicly derived from another facet, or if it is a class derived from locale::facet and containing a declaration as follows:

```
static ::std::locale::id id;
```

Template parameters in this Clause which must be facets are those named Facet in declarations. A program that passes a type that is *not* a facet, as an (explicit or deduced) template parameter to a locale function expecting a facet, is ill-formed.

- 2 The refs argument to the constructor is used for lifetime management.
 - If (refs == 0) the facet's lifetime is managed by the locale or locales it is incorporated into;
 - if (refs == 1) its lifetime is until explicitly deleted.
- Constructors of all facets defined in this Clause take such an argument and pass it along to their facet base class constructor. All one-argument constructors defined in this clause are *explicit*, preventing their participation in automatic conversions.
- For some standard facets a standard "..._byname" class, derived from it, implements the virtual function semantics equivalent to that facet of the locale constructed by locale(const char*) with the same name. Each such facet provides a constructor that takes a const char* argument, which names the locale, and a refs argument, which is passed to the base class constructor. If there is no "..._byname" version of a facet, the base class implements named locale semantics itself by reference to other facets.

22.1.1.1.3 Class locale::id

[lib.locale.id]

```
namespace std {
  class locale::id {
  public:
    id();
  private:
    void operator=(const id&); // not defined
    id(const id&); // not defined
  };
}
```

- 1 The class locale::id provides identification of a locale facet interfaces, used as an index for lookup and to encapsulate initialization.
- [Note: Because facets are used by iostreams, potentially while static constructors are running, their initialization cannot depend on programmed static initialization. One initialization strategy is for locale to initialize each facet's id member the first time an instance of the facet is installed into a locale. This depends only on static storage being zero before constructors run (3.6.2). —end note]

22.1.1.2 locale constructors and destructor

[lib.locale.cons]

```
locale() throw();
```

1 Default constructor: a snapshot of the current global locale.

Effects: Constructs a copy of the argument last passed to locale::global(locale&), if it has been called; else, the resulting facets have virtual function semantics identical to those of locale::classic(). [Note: This constructor is commonly used as the default value for arguments of functions that take a const locale& argument. —end note]

```
locale(const locale& other) throw();
```

Effects: Constructs a locale which is a copy of other.

```
const locale& operator=(const locale& other) throw();
```

Effects: Creates a copy of *other*, replacing the current value.

```
Returns: *this
```

```
explicit locale(const char* std_name);
```

Effects: Constructs a locale using standard C locale names, e.g. "POSIX". The resulting locale implements semantics defined to be associated with that name.

Throws: runtime error if the argument is not valid, or is null.

Notes: The set of valid string argument values is "C", "", and any implementation-defined values.

```
locale(const locale& other, const char* std_name, category);
```

Effects: Constructs a locale as a copy of other except for the facets identified by the category argument, which instead implement the same semantics as locale(std_name).

DRAFT: 28 May 1996

Throws: runtime_error if the argument is not valid, or is null.

Notes: The locale has a name if and only if other has a name.

```
template <class Facet> locale(const locale& other, Facet* f);
```

Effects: Constructs a locale incorporating all facets from the first argument except that of type Facet, and installs the second argument as the remaining facet. If f is null, the resulting object is a copy of other.

Notes: The resulting locale has no name.

Box 57

Editorial proposal: What if the pointer parameter is 0? Recommend: Throw runtime error.

```
template <class Facet> locale(const locale& other, const locale& one);
```

Effects: Constructs a locale incorporating all facets from the first argument except that identified by Facet, and that facet from the second argument instead.

Throws: runtime_error if has_facet<*Facet*>(one) is false.

Notes: The resulting locale has no name.

```
locale(const locale& other, const locale& one, category cats);
```

Effects: Constructs a locale incorporating all facets from the first argument except those that implement cats, which are instead incorporated from the second argument.

Notes: The resulting locale has a name if and only if the first two arguments have names.

```
~locale() throw();
```

2 A non-virtual destructor that throws no exceptions.

22.1.1.3 locale members

[lib.locale.members]

```
basic_string<char> name() const;
```

Returns: The name of *this, if it has one; otherwise, the string "*".

22.1.1.4 locale operators

[lib.locale.operators]

```
bool operator==(const locale& other) const;
```

Returns: true if both arguments are the same locale, or one is a copy of the other, or each has a name and the names are identical; false otherwise.

```
bool operator!=(const locale& other) const;
```

```
Returns: The result of the expression: ! (*this == other)
```

Effects: Compares two strings according to the collate<charT> facet.

Notes: This member operator template (and therefore locale itself) satisfies requirements for a comparator predicate template argument (25) applied to strings.

Returns: The result of the following expression:

```
use_facet< collate<charT> >(*this).compare(s1.data(), s1.data()+s1.size(), s2.data(), s2.data()+s2.size()) < 0;
```

DRAFT: 28 May 1996

1 [Example: A vector of strings v can be collated according to collation rules in locale loc simply by (25.3.1, 23.2.5):

```
std::sort(v.begin(), v.end(), loc);
—end example]
```

22.1.1.5 locale static members

[lib.locale.statics]

*

```
static locale global(const locale& loc);
```

1 Sets the global locale to its argument.

Effects: Causes future calls to the constructor locale() to return a copy of the argument. If the argument has a name, does

```
std::setlocale(LC_ALL, loc.name().c_str());
```

otherwise, the effect on the C locale, if any, is implementation-defined.

Returns: The previous value of locale().

```
static const locale& classic();
```

The "C" locale.

Returns: A locale that implements the classic "C" locale semantics, equivalent to the value locale("C").

Notes: This locale, its facets, and their member functions, do not change with time.

22.1.2 locale globals

[lib.locale.global.templates]

template <class Facet> const Facet& use_facet(const locale& loc);

1 Get a reference to a facet of a locale.

Returns: a reference to the corresponding facet of *loc*, if present.

Throws: bad cast if has facet < Facet > (*this) is false.

Notes: The reference returned remains valid at least as long as any copy of *loc* exists.

Box 58

Is bad_cast the best choice of exceptions to throw?

```
template <class Facet> bool has_facet(const locale& loc) throw();
```

Returns: true if the facet requested is present in *loc*; otherwise false

```
template <class charT, class Traits>
basic_ostream<charT,Traits>&
   operator<<(basic_ostream<charT,Traits>& s, const locale& loc);
```

2 The regular stream output operator for locales (27.6.2.4).

Effects: s << loc.name() << endl.</pre>

Returns: The output stream argument s.

```
template <class charT, class Traits>
  basic_istream<charT,Traits>&
    operator>>(basic_istream<charT,Traits>& s, locale& loc);
```

3 The regular stream input operator for locales (27.6.1.2).

Effects: Read a line into a string and construct a locale from it. If either operation fails, indicates a failure by calling s.setstate(ios_base::failbit) (which may throw ios_base::failure (27.4.4.3), otherwise, assigns the constructed locale object into the argument loc.

Returns: s.

22.1.3 Convenience interfaces

[lib.locale.convenience]

22.1.3.1 Character classification

[lib.classification]

```
template <class charT> bool isspace (charT c, const locale& loc) const; template <class charT> bool isprint (charT c, const locale& loc) const; template <class charT> bool iscntrl (charT c, const locale& loc) const; template <class charT> bool iscntrl (charT c, const locale& loc) const; template <class charT> bool isupper (charT c, const locale& loc) const; template <class charT> bool islower (charT c, const locale& loc) const; template <class charT> bool isalpha (charT c, const locale& loc) const; template <class charT> bool isdigit (charT c, const locale& loc) const; template <class charT> bool ispunct (charT c, const locale& loc) const; template <class charT> bool ispunct (charT c, const locale& loc) const; template <class charT> bool isalnum (charT c, const locale& loc) const; template <class charT> bool isalnum (charT c, const locale& loc) const; template <class charT> bool isqraph (charT c, const locale& loc) const;
```

DRAFT: 28 May 1996

Each of these functions is F returns the result of the expression:

```
use_facet< ctype<charT> >(loc).is(ctype_base::F, c) where F is the ctype_base::mask value corresponding to that function (22.2.1).
```

22.1.3.2 Character conversions

[lib.conversions]

```
template <class charT> charT toupper(charT c, const locale& loc) const;
Returns: use_facet<ctype<charT> >(loc).toupper(c).
template <class charT> charT tolower(charT c, const locale& loc) const;
Returns: use_facet<ctype<charT> >(loc).tolower(c).
```

22.2 Standard locale categories

[lib.locale.categories]

Each of the standard categories includes a family of facets. Some of these implement formatting or parsing of a datum, for use by standard or users' iostream operators << and >>, as members put() and get(), respectively. Each such member function takes an ios_base& argument whose members flags(), precision(), and width(), specify the format of the corresponding datum. (27.4.3). Those functions which need to use other facets call its member getloc() to retrieve the locale imbued there. Formatting facets use the character argument fill to fill out the specified width where necessary.

Box 59

1

2

Editorial Proposal: *If clear() and setstate() are moved to ios_base, we should add:*

The put() and get() members do not use rdstate(), setstate(), or related members of the ios base& argument.

The put() members make no provision for error reporting. (Any failures of the OutputIterator argument must be extracted from the returned iterator.) The get() members take an ios_base::iostate& argument whose value they ignore, but set to ios_base::failbit in case of a parse error.

¹⁹⁶⁾ When used in a loop, it is faster to cache the ctype<> facet and use it directly, or use the vector form of ctype<>::is.

22.2.1 The ctype category

[lib.category.ctype]

```
namespace std {
  class ctype_base {
  public:
    enum mask { // numeric values are for exposition only.
       space=1<<0, print=1<<1, cntrl=1<<2, upper=1<<3, lower=1<<4,
       alpha=1<<5, digit=1<<6, punct=1<<7, xdigit=1<<8,
       alnum=alpha|digit, graph=alnum|punct
    };
};
};</pre>
```

1 The type mask is a bitmask type.

22.2.1.1 Template class ctype

[lib.locale.ctype]

```
template <class charT>
class ctype : public locale::facet, public ctype_base {
public:
  typedef charT char_type;
  explicit ctype(size_t refs = 0);
  bool
              is(mask m, charT c) const;
  const charT* is(const charT* low, const charT* high, mask* vec) const;
  const charT* scan_is(mask m,
                      const charT* low, const charT* high) const;
  const charT* scan_not(mask m,
                       const charT* low, const charT* high) const;
  charT toupper(charT) const;
  const charT* toupper(charT* low, const charT* high) const;
  charT tolower(charT c) const;
  const charT* tolower(charT* low, const charT* high) const;
  charT
              widen(char c) const;
 const char* widen(const char* low, const char* high, charT* to) const;
  char narrow(charT c, char dfault) const;
  const charT* narrow(const charT* low, const charT*, char dfault,
                     char* to) const;
  static locale::id id;
```

```
protected:
~ctype(); // virtual
 virtual bool do_is(mask m, charT c) const;
 virtual const charT* do_is(const charT* low, const charT* high,
                       mask* vec) const;
 virtual const charT* do_scan_is(mask m,
                           const charT* low, const charT* high) const;
 virtual const charT* do_scan_not(mask m,
                            const charT* low, const charT* high) const;
 virtual const charT* do_toupper(charT* low, const charT* high) const;
 virtual const charT* do_tolower(charT* low, const charT* high) const;
 virtual const char* do_widen(const char* low, const char* high,
                         charT* dest) const;
 virtual char do_narrow(charT, char dfault) const;
 virtual const charT* do_narrow(const charT* low, const charT* high,
                           char dfault, char* dest) const;
};
```

Box 60

Change: Changed return type of do_scan_is and do_scan_not to const charT* to match the semantic description of the function.

- 1 Class ctype encapsulates the C library <cctype> features. istream members are required to use ctype<> for character classing during input parsing.
- 2 The base class implementation implements character classing appropriate to the implementation's native character set.

22.2.1.1.1 ctype members

[lib.locale.ctype.members]

```
is(mask m, charT c) const;
const charT* is(const charT* low, const charT* high,
               mask* vec) const;
Returns: do_is(m,c) or do_is(low,high,vec)
const charT* scan_is(mask m,
                     const charT* low, const charT* high) const;
Returns: do_scan_is(m,low,high)
const charT* scan_not(mask m,
                      const charT* low, const charT* high) const;
Returns: do_scan_not(m,low,high)
            toupper(charT) const;
const charT* toupper(charT* low, const charT* high) const;
Returns: do_toupper(c) or do_toupper(low, high)
            tolower(charT c) const;
const charT* tolower(charT* low, const charT* high) const;
Returns: do_tolower(c) or do_tolower(low, high)
           widen(char c) const;
const char* widen(const char* low, const char* high, charT* to) const;
```

Returns: do_narrow(c,dfault) or do_narrow(low,high,dfault,to)

22.2.1.1.2 ctype virtual functions

[lib.locale.ctype.virtuals]

Effects: Classifies a character or sequence of characters. For each argument character, identifies a value *M* of type ctype_base::mask. The second form places *M* for all *p where (low<=p && p<high), into vec[p-low].

Returns: The first form returns the result of the expression (M & m) != 0; i.e., true if the character has the characteristics specified. The second form returns high.

Effects: Locates a character in a buffer that conforms to a classification m.

Returns: The smallest pointer p in the range [low, high) such that is (*p) would return true; otherwise, returns high.

Effects: Locates a character in a buffer that fails to conform to a classification m.

Returns: The smallest pointer p, if any, in the range [low, high) such that is (*p) would return false; otherwise, returns high.

```
charT do_toupper(charT c) const;
const charT* do_toupper(charT* low, const charT* high) const;
```

Effects: Converts a character or characters to upper case. The second form replaces each character *p in the range [low, high) for which a corresponding upper-case character exists, with that character.

Returns: The first form returns the corresponding upper-case character if it is known to exist, or its argument if not. The second form returns *high*.

```
charT do_tolower(charT c) const;
const charT* do_tolower(charT* low, const charT* high) const;
```

Effects: Converts a character or characters to lower case. The second form replaces each character *p in the range [low, high) and for which a corresponding lower-case character exists, with that character.

Returns: The first form returns the corresponding lower-case character if it is known to exist, or its argument if not. The second form returns *high*.

Effects: Applies the simplest reasonable transformation from a char value or sequence of char values to the corresponding charT value or values. The only characters for which unique transformations are required are the digits, alphabetic characters, '-', '+', newline, and space.

```
For any named ctype category with a ctype<charT> facet ctw and valid ctype_base::mask value M (is(M, c) | | !ctw.is(M, do_widen(c))) is true.
```

The second form transforms each character *p in the range [low, high), placing the result in

 $[\]overline{\text{197}}$ In other words, the transformed character is not a member of any character classification that c is not also a member of.

```
dest[p-low].
```

Returns: The first form returns the transformed value. The second form returns high.

Effects: Applies the simplest reasonable transformation from a charT value or sequence of charT values to the corresponding char value or values. The only characters for which unique transformations are required are the digits, alphabetic characters, '-', '+', newline, and space.

For any named ctype category with a ctype-char- facet ctc however, and ctype_base::mask value M,

```
(is(M,c) \mid | !ctc.is(M, do_narrow(c), dfault))"
```

is true (unless do_narrow returns dfault). In addition, for any digit character c, the expression (do_narrow(c, dfault)-'0') evaluates to the digit value of the character. The second form transforms each character *p in the range [low, high), placing the result (or dfault if no simple transformation is readly available) in dest[p-low].

Returns: The first form returns the transformed value; or *dfault* if no mapping is readily available. The second form returns *hiqh*.

22.2.1.2 Template class ctype_byname

[lib.locale.ctype.byname]

```
template <class charT>
class ctype_byname : public ctype<charT> {
public:
 explicit ctype_byname(const char*, size_t refs = 0);
protected:
~ctype_byname(); // virtual
                   do_is(mask m, charT c) const;
 virtual bool
 virtual const charT* do_is(const charT* low, const charT* high,
                       mask* vec) const;
 virtual const char* do_scan_is(mask m,
                            const charT* low, const charT* high) const;
 virtual const char* do_scan_not(mask m,
                             const charT* low, const charT* high) const;
 virtual const charT* do_toupper(charT* low, const charT* high) const;
 virtual const charT* do_tolower(charT* low, const charT* high) const;
 virtual const char* do_widen(const char* low, const char* high,
                           charT* dest) const;
 virtual char do_narrow(charT, char dfault) const;
 virtual const charT* do_narrow(const charT* low, const charT* high,
                            char dfault, char* dest) const;
};
```

22.2.1.3 ctype specializations

[lib.facet.ctype.special]

```
bool is(mask m, char c) const;
   const char* is(const char* low, const char* high, mask* vec) const;
   const char* scan_is (mask m,
                        const char* low, const char* high) const;
   const char* scan_not(mask m,
                        const char* low, const char* high) const;
               toupper(char c) const;
   const char* toupper(char* low, const char* high) const;
              tolower(char c) const;
   const char* tolower(char* low, const char* high) const;
   char widen(char c) const;
   const char* widen(const char* low, const char* high, char* to) const;
   char narrow(char c, char dfault) const;
   const char* narrow(const char* low, const char* high, char dfault,
                      char* to) const;
   static locale::id id;
   static const size_t table_size = IMPLEMENTATION_DEFINED;
 protected:
   const mask* table() const throw();
   static const mask* classic_table() throw();
  ~ctype(); // virtual
   virtual char
                      do_toupper(char) const;
   virtual const char* do_toupper(char* low, const char* high) const;
   virtual char do_tolower(char) const;
   virtual const char* do_tolower(char* low, const char* high) const;
 };
}
```

A specialization ctype<char> is provided so that the member functions on type char can be implemented inline. 198) The implementation-defined value of member table_size is at least 256.

22.2.1.3.1 ctype<char> destructor

[lib.facet.ctype.char.dtor]

Ι

I

~ctype();

1

Effects: If the constructor's first argument was nonzero, and its second argument was true, does delete [] table().

22.2.1.3.2 ctype<char> members

[lib.facet.ctype.char.members]

In the following member descriptions, for unsigned char values v where ($v \ge table_size$), table()[v] is assumed to have an implementation-defined value (possibly different for each such value v) without performing the array lookup.

Precondition: *tbl* either 0 or an array of at least table_size elements.

Effects: Passes its refs argument to its base class constructor.

¹⁹⁸⁾ Only the char (not unsigned char and signed char) form is provided. The specialization is specified in the standard, and not left as an implementation detail, because it affects the derivation interface for ctype<char>.

```
bool
            is(mask m, char c) const;
const char* is(const char* low, const char* high,
               mask* vec) const;
Effects: The second form, for all *p in the range [low, high), assigns vec[p-low] to
   table()[(unsigned char)*p].
Returns: The first form returns table()[(unsigned char)c] & m; the second form returns
const char* scan_is(mask m,
                     const char* low, const char* high) const;
Returns: The smallest p in the range [low, high) such that
table()[(unsigned char) *p] & m
is true.
const char* scan_not(mask m,
                      const char* low, const char* high) const;
Returns: The smallest p in the range [low, high) such that
table()[(unsigned char) *p] & m
is false.
           toupper(char c) const;
const char* toupper(char* low, const char* high) const;
Returns: do toupper(c) or do toupper(low, high)
char
            tolower(char c) const;
const char* tolower(char* low, const char* high) const;
Returns: do_tolower(c) or do_tolower(low, high)
char widen(char c) const;
const char* widen(const char* low, const char* high,
    char* to) const;
Effects: ::memcpy(to, low, high-low)
Returns: c or hi
           narrow(char c, char /*dfault*/) const;
const char* narrow(const char* low, const char* high,
                   char /*dfault*/, char* to) const;
Effects: ::memcpy(to, low, high-low)
Returns: c or high.
const mask* table() const throw();
Returns: The first constructor argument, if it was non-zero, otherwise classic_table().
22.2.1.3.3 ctype<char> static members
                                                             [lib.facet.ctype.char.statics]
static const mask* classic_table() throw();
```

Returns: A pointer the initial element of an array of size table_size which represents the classifications of characters in the "C" locale.

22.2.1.3.4 ctype<char> virtual functions

[lib.facet.ctype.char.virtuals]

```
char do_toupper(char) const;
const char* do_toupper(char* low, const char* high) const;
char do_tolower(char) const;
const char* do_tolower(char* low, const char* high) const;
```

These functions are described identically as those members of the same name in the ctype class template (22.2.1.1.1).

22.2.1.4 Class ctype byname<char>

[lib.locale.ctype.byname.special]

22.2.1.5 Template class codecvt

[lib.locale.codecvt]

```
namespace std {
 class codecvt_base {
 public:
   enum result { ok, partial, error, noconv };
 template <class fromT, class toT, class stateT>
 class codecvt : public locale::facet, public codecvt_base {
 public:
   typedef fromT from_type;
   typedef toT to_type;
   typedef stateT state_type;
   explicit codecvt(size_t refs = 0)
   result convert(stateT& state,
       const fromT* from, const fromT* from_end, const fromT*& from_next,
             toT*
                   to,
                               toT*
                                       to_limit, toT*& to_next) const;
   bool always_noconv() const throw();
   int length(const stateT&, const fromT* from, const fromT* end,
              size_t max) const;
   int max_length() const throw();
   static locale::id id;
```

1

- The class codecvt<fromT, toT, stateT> is for use when converting from one codeset to another, such as from wide characters to multibyte characters, or between wide character sets such as Unicode and EUC. Instances of this facet are typically used in pairs instantiated oppositely.
- 2 The stateT argument selects the pair of codesets being mapped between.
- Implementations are required to provide instantiations for <char,wchar_t,mbstate_t>, <wchar_t,char,mbstate_t>, and <char,char,mbstate_t>. The last implements a degenerate conversion: its member always_noconv() returns true and max_length() returns 1. Instantiations on mbstate_t perform conversion between encodings known to the library implementor. Other encodings can be converted by specializing on a user-defined stateT type. The stateT object can contain any state that is useful to communicate to or from the specialized do_convert member. The base class implementations convert the implementation-defined native execution codeset.

22.2.1.5.1 codecyt members

[lib.locale.codecvt.members]

Box 61

Change: Removed throw() from the declaration of length() for consistency with member convert().

```
int max_length() const throw();
Returns: do_max_length();
```

22.2.1.5.2 codecvt virtual functions

[lib.locale.codecvt.virtuals]

Preconditions: (from<=from_end && to<=to_end) well-defined and true; state initialized, if at the beginning of a sequence, or else equal to the result of converting the preceding characters in the sequence.

Effects: Translates characters in the range [from, from_end), placing the results in sequential positions starting at to. Converts no more than (from_end-from) fromT elements, and stores no more than (to_limit-to) toT elements.

Stops if it encounters a character it cannot convert. It always leaves the <code>from_next</code> and <code>to_next</code> pointers pointing one beyond the last character successfully converted. [Note: If no translation is needed (returns noconv), sets <code>to_next</code> equal to argument <code>to</code>, and <code>from_next</code> equal to argument <code>from. —end note</code>]

Notes: Its operations on *state* are unspecified.

[*Note:* This argument can be used, for example, to maintain shift state, to specify conversion options (such as count only), or to identify a cache of seek offsets. —*end note*]

Returns: An enumeration value, as summarized in Table 64:

Table 64—convert result values

Value	Meaning
ok	completed the conversion
partial	not all source characters converted
error	encountered a from_type character it could not convert
noconv	no conversion was needed

A return value of partial, if (from_next==from_end), indicates that either the destination sequence has not absorbed all the converted toT values, or that additional fromT values are needed before another toT value can be produced.

bool do_always_noconv() const throw();

Returns: true if do_convert() returns noconv for all valid argument values. The base class implementation for the instantiation <char, char, mbstate t> returns true, others return false.

Box 62

Change: Clarified that the base class implementation of only the <char, char, mbstate_t> instantiation returns true; it would make no sense for the others to return true because they have actual conversion work to do.

Preconditions: (from<=from_end) well-defined and true; state initialized, if at the beginning of a sequence, or else equal to the result of converting the preceding characters in the sequence.

Returns: (from_next-from) where from_next is the largest value in the range [from, from_end] such that the sequence of values in the range [from, from_next) represents max or fewer valid complete characters of type fromT. The base class implementation returns the lesser of max and (from_end-from).

```
int do_max_length() const throw();
```

Returns: The maximum value that do_length(state, from, from_end, 1) can return for any valid range [from, from_end) and stateT value state.

22.2.1.6 Template class codecvt_byname

[lib.locale.codecvt.byname]

DRAFT: 28 May 1996

22.2.2 The numeric category

[lib.category.numeric]

- The classes num_get<> and num_put<> handle numeric formatting and parsing. Virtual functions are provided for several numeric types. Implementations may (but are not required to) delegate extraction of smaller types to extractors for larger types. ¹⁹⁹⁾
- The base class implementation refers to the ios_base& argument for formatting specifications (22.2), and to its imbued locale for the numpunct<> facet to identify all numeric punctuation preferences, and also for the ctype<> facet to perform character classification.
- Extractor and inserter members of the standard iostreams use num_get<> and num_put<> member functions for formatting and parsing numeric values (27.6.1.2.1, 27.6.2.4.1).

22.2.2.1 Template class num_get

[lib.locale.num.get]

¹⁹⁹⁾ Parsing "-1" correctly into (e.g.) an unsigned short requires that the corresponding member get() at least extract the sign before delegating.

```
iter_type get(iter_type in, iter_type end, ios_base&,
                ios_base::iostate& err, bool& v)
                                                          const;
  iter_type get(iter_type in, iter_type end, ios_base& ,
                ios_base::iostate& err, long& v)
                                                          const;
  iter_type get(iter_type in, iter_type end, ios_base&,
                ios_base::iostate& err, unsigned short& v) const;
  iter_type get(iter_type in, iter_type end, ios_base&,
                ios_base::iostate& err, unsigned int& v)
  iter_type get(iter_type in, iter_type end, ios_base&,
                ios_base::iostate& err, unsigned long& v) const;
  iter_type get(iter_type in, iter_type end, ios_base&,
                ios_base::iostate& err, float& v)
                                                          const;
  iter_type get(iter_type in, iter_type end, ios_base&,
                ios_base::iostate& err, double& v)
                                                          const;
  iter_type get(iter_type in, iter_type end, ios_base&,
                ios_base::iostate& err, long double& v)
                                                          const;
  static locale::id id;
protected:
 ~num_get(); // virtual
  virtual iter_type do_get(iter_type, iter_type, ios_base&,
                           ios_base::iostate& err, bool& v) const;
  virtual iter_type do_get(iter_type, iter_type, ios_base&,
                           ios_base::iostate& err, long& v) const;
  virtual iter_type do_get(iter_type, iter_type, ios_base&,
                           ios_base::iostate& err, unsigned short& v) const;
  virtual iter_type do_get(iter_type, iter_type, ios_base&,
                           ios_base::iostate& err, unsigned int& v) const;
  virtual iter_type do_get(iter_type, iter_type, ios_base&,
                           ios_base::iostate& err, unsigned long& v) const;
  virtual iter_type do_get(iter_type, iter_type, ios_base&,
                           ios_base::iostate& err, float& v) const;
  virtual iter_type do_get(iter_type, iter_type, ios_base&,
                           ios_base::iostate& err, double& v) const;
  virtual iter_type do_get(iter_type, iter_type, ios_base&,
                           ios_base::iostate& err, long double& v) const;
};
```

1 The facet num_get is used to parse numeric values from an input sequence such as an istream.

22.2.2.1.1 num get members

}

[lib.facet.num.get.members]

Returns: do_get(in, end, str, err, val).

22.2.2.1.2 num_get virtual functions

[lib.facet.num.get.virtuals]

Box 63

Change: This section reflects "aggressive editorial action" authorized by the iostream WG and motion ... in Monterey.

Box 64

The section needs a locale, referred to a *loc* in what follows, but it is not clear where that locale is coming from.

Effects: Reads characters from *in*, interpreting them according to *str*.flags(), use_facet< ctype<charT> >(*loc*), and use_facet< numpunct<charT> >(*loc*). If an error occurs, *val* is unchanged; otherwise it is set to the resulting value.

- 1 The details of this operation occur in two stages
 - Stage 1: Determine a conversion specifier
 - Stage 2: Extract characters from *in* and transform them into char's, converting the value transformed characters according to the conversion specification determined in stage 1.
 - Stage 3: Store results

The details of the stages are presented below

Returns

Stage 1: The function initializes local variables via

```
fmtflags flags = str.flags();
fmtflags basefield = (flags & ios_base::basefield)
fmtflags uppercase = (flags & ios_base::uppercase);
fmtflags basefield = (flags & ios_base::basefield);
fmtflags boolalpha = (flags & ios_base::boolalpha);
```

For conversion to an integral type, the function determines the integral conversion specifier as indicated in Table 65:

Table 65—Integer conversions

State	stdio equivalent
basefield == oct	%0
basefield == hex && !uppercase	%x
basefield == hex	%X
basefield == 0	%i
signed integral type	%d
unsigned integral type	%u

For conversions to a floating type the specifier is %g.

A length specifier is added to the conversion specification as indicated in Table 66.

Table 66—Length Modifier

type	length modifier
short	h
-	
unsigned short	h
_	
long	1
_	
unsigned long	1
_	
long double	L
-	
l	none

Stage 2: If *in==end* then stage 2 terminates. Otherwise a charT is taken from *in* and local variables are initialized as if by

```
char_type ct = *in ;
char c = use_facet<ctype<charT> >(loc).do_narrow(ct,' ');
if ( ct == use_facet<numpunct<charT> >(loc).do_decimal_point() )
    c = '.';
bool discard =
    ( ct == use_facet<numpunct<charT> >(loc).do_thousands_sep()
        &&
        use_facet<numpunct<charT> >(loc).do_grouping().length != 0 );
```

Box 65

Change: The earlier text referred to "if no grouping is specified". Is that the same as the test for length being 0?

If discard is true then the position of the character is remembered, but the character is otherwise ignored. If it is not discarded, then a check is made to determine if c is allowed as the next character of an input field of the conversion specifier returned by stage 1. If so is accumulated.

If the character is neither discarded nor accumulated then in is advanced by ++in and processing returns to the beginning of stage 2.

Stage 3: The result of stage 2 processing can be one of

— A sequence of chars has been accumulated in stage 2 that is converted (according to the rules of

```
std::scanf) to a value of the type of val. This value is stored in val and ios_base::goodbit is stored in
```

— The sequence of chars accumulated in stage 2 would have caused scanf to report an input failure. I ios_base::failbit is assigned to

Digit grouping is checked. That is, the positions of discarded separators is examined for consistency with);use_facet<numpunct<charT>>(1oc).do grouping()

```
Box 66

Is the treatment of separators here clear?
```

If they are not consistent then ios_base::failbit is assigned to

In any case, if stage 2 processing was terminated by the test for *in==end* then $err|=ios_base::eofbit$ is performed.

Effects: If (str.flags()&&ios_base::boolalpha) == 0 then input proceeds as it would for an int except that if a value is stored being stored into val. If the value to be store is 0 then false is stored. If the value is 1 then true is stored. Otherwise err | =ios_base::failbit is performed and no value is stored.

- Otherwise a target string to be matched is determined by calling either use_facet<ctype<charT> >(f6loc).truename() or use_facet<ctype<charT> >(f6loc).falsename() depending on whether val is true or false (respectively).
- As long as *in*!=*end* and characters continue to match the target string charT's are obtained by doing *in++. A value is assigned to *err* as follows
 - If the target string was matched completely, then goodbit.
 - If input was terminated because in! = end, then eofbit
 - Otherwise, failbit.

Returns:

22.2.2.2 Template class num_put

[lib.locale.num.put]

Ш

```
namespace std {
 template <class charT, class OutputIterator = ostreambuf_iterator<charT> >
 class num_put : public locale::facet {
 public:
   typedef charT
                             char_type;
   typedef OutputIterator iter_type;
   explicit num_put(size_t refs = 0);
   iter_type put(iter_type s, ios_base& f, char_type fill, bool v) const;
   iter_type put(iter_type s, ios_base& f, char_type fill, long v) const;
   iter_type put(iter_type s, ios_base& f, char_type fill,
                  unsigned long v) const;
    iter_type put(iter_type s, ios_base& f, char_type fill,
                  double v) const;
    iter_type put(iter_type s, ios_base& f, char_type fill,
                  long double v) const;
    static locale::id id;
```

1 The facet num_put is used to format numeric values to a character sequence such as an ostream.

22.2.2.1 num_put members

[lib.facet.num.put.members]

Returns: do_put(out, str, fill, val).

22.2.2.2 num_put virtual functions

[lib.facet.num.put.virtuals]

Box 67

Change: This section reflects "aggressive editorial action" authorized by the iostream WG and motion ... in Monterey. Most of this material was moved from the description of insertors in the iostream chapter.

Effects: Writes characters to the sequence *out*, formatting *val* as desired. In the following description, a local variable initialized with

```
locale loc = str.getloc();
```

Box 68

The original text mentioned *loc* without saying where it came from. This seems the only place.

The base class implementation is described in several stages

 Stage 1: Determine a printf conversion specifier spec and determining the characters that would be printed by printf(27.8.2) given this conversion specifier for

```
std::printf(spec, val)
```

assuming that the current locale is the "C" locale.

Box 69

Change: The original description (in clause 27) of this process specified use of the global locale here, but I think that becomes circular and I replaced the global locale reference by the fixed "C" locale.

- Stage 2: Adjust the representation by converting each char determined by stage 1 to a charT using a conversion and values returned by members of use_facet< numpunct<charT> >(str.getloc())
- Stage 3: Determine where padding is required.

Box 70

This used to be done by the print formatting, but because *fill* isn't a char and because the transformation of Stage 2 needs to be done before padding, I have made this a separate stage.

Stage 4: Insert the sequence into the out.
 Detailed descriptions of each stage follow

Returns: out.

Stage 1: The first action of stage 1 is to determine a conversion specifier. The tables that describe this determination use the following local variables

```
fmtflags flags = this->flags() ;
fmtflags basefield = (flags & (ios_base::basefield));
fmtflags uppercase = (flags & (ios_base::uppercase));
fmtflags floatfield = (flags & (ios_base::floatfield));
fmtflags showpos = (flags & (ios_base::showpos));
fmtflags showbase = (flags & (ios_base::showbase));
```

All tables used in describing stage 1 are ordered. That is, the first line whose condition is true applies. A line without a condition is the default behavior when none of the earlier lines apply.

For conversion from an integral type other than a character type, the function determines the integral conversion specifier as indicated in Table 67.

Table 67—Integer conversions

State	stdio equivalent
basefield == ios_base::oct	%0
(basefield == ios_base::hex) && !uppercase	%x
(basefield == ios_base::hex)	%X
for a signed integral type	%d
for an unsigned integral type	%u

For conversion from a floating-point type, the function determines the floating-point conversion specifier as indicated in Table 68:

Table 68—Floating-point conversions

State	stdio equivalent
floatfield == ios_base::fixed	%f
floatfield == ios_base::scientific && !uppercase	%e
floatfield == ios_base::scientific	%E
!uppercase	%g
	%G

For conversions from an integral or floating type a length modifier is added to the conversion specifier as indicated in Table 69.

Table 69—Length modifier

type	length modifier
short	h
unsigned short	h
long	1
unsigned long	1
long double	L
	none

The conversion specifier has the following optional additional qualifiers prepended as indicated in Table 70:

Table 70—Numeric conversions

Type(s)	State	stdio equivalent
an integral type other than	flags & showpos	+
a character type	flags & showbase	#
a floating point true	flags & showpos	+
a floating-point type	flags & showpoint	#

For conversion from a floating-point type, if (flags() & fixed) != 0 or if precision() > 0, then precision() is specified in the conversion specification.

The representations at the end of stage 1 consists of the char's that would be printed by a call of printf(s, val) where s is the conversion specifier determined above.

Stage 2: Any character c other than a decimal point(.) is converted to a charT via charT (c)

A local variable punct is initialized via

1

```
numpunct<charT> punct = use_facet< numpunct<charT> >(str.getloc())
```

For integral types, <code>punct.thousands_sep()</code> characters are inserted into the sequence as determined by the value returned by <code>punct.do_grouping()</code> using the method described in 22.2.3.1.2 Decimal point characters(.) are replaced by <code>punct.decimal_point()</code>

Stage 3: A local variable is initialized as

```
fmtflags adjustfield= (flags & (ios_base::adjustfield));
```

The location of any padding is determined according to Table 71:

Table 71—Fill padding

State	Location
adjustfield == ios_base::left	pad after
adjustfield == ios_base::right	pad before
adjustfield==internal and a sign occurs in the representation pad after the sign	
adjustfield==internal and representation after stage 1 began with 0x or 0X	
	pad before stage 2 sequence

Box 71

The above table has been rewritten to make internal padding explicit rather than depend on the conversion specifier. Since the C standard had

width() is nonzero and the number of chart's in the sequence after stage 3 is less than width(), then enough fill characters are added to the sequence at the position indicated for padding to bring the length of the sequence to width(). width(0) is called.

```
Stage 4: The sequence of charT's at the end of stage 3 are output via
```

```
*out++ = c
```

If at any point out .failed() becomes true, then output is terminated.

Effects: If (str.flags()&ios_base::boolalpha) == 0 then do

```
outP = put(out, str, fill, (int)val)
```

Otherwise do

and then insert the characters of s into out.

22.2.3 The numeric punctuation facet

[lib.facet.numpunct]

22.2.3.1 Template class numpunct

[lib.locale.numpunct]

 $[\]overline{200}$ The conversion specification #0 generates a leading 0 which is *not* a padding character.

```
namespace std {
 template <class charT>
 class numpunct : public locale::facet {
 public:
   typedef charT
                             char_type;
   typedef basic_string<charT> string_type;
   explicit numpunct(size_t refs = 0);
               decimal_point()
   char_type
                                const;
   char_type
             thousands_sep() const;
   string grouping()
                                const;
   string_type truename()
                               const;
   string_type falsename()
                              const;
   static locale::id id;
 protected:
  ~numpunct(); // virtual
   virtual char_type do_decimal_point() const;
   virtual char_type do_thousands_sep() const;
   virtual string do_grouping() const;
   virtual string_type do_truename()
                                       const; // for bool
   virtual string_type do_falsename() const; // for bool
 };
```

- 1 numpunct<> specifies numeric punctuation. The base class provides classic "C" numeric formats, while the "..._byname" version supports named locale (e.g. POSIX, X/Open) numeric formatting semantics.
- The syntax for number formats is as follows, where digit represents the radix set specified by the fmtflags argument value, whitespace is as determined by the facet ctype<charT> (22.2.1.1), and thousands-sep and decimal-point are the results of corresponding numpunct<charT> members. Integer values have the format:

```
integer ::= [sign] units
sign ::= plusminus [whitespace]
plusminus ::= '+' | '-'
units ::= digits [thousands-sep units]
digits ::= digit [digits]
```

and floating-point values have:

where the number of digits between thousands-seps is as specified by do_grouping(). For parsing, if the digits portion contains no thousands-separators, no grouping constraint is applied.

Box 72

Note: The WG agreed that sequences such as "0xFF" are valid numbers, and (editorially) need to be represented in the syntax spec above.

22.2.3.1.1 numpunct members

[lib.facet.numpunct.members]

```
char_type decimal_point() const;
Returns: do_decimal_point()
char_type thousands_sep() const;
Returns: do thousands sep()
```

Box 73

Change: The previous version said thousands_sep() returned thousands_sep() (itself). Changed to do_thousands_sep().

DRAFT: 28 May 1996

```
string grouping() const;

Returns: do_grouping()

string_type truename() const;
string_type falsename() const;

Returns: do_truename() or do_falsename(), respectively.
```

22.2.3.1.2 numpunct virtual functions

[lib.facet.numpunct.virtuals]

```
char_type do_decimal_point() const;
```

Returns: A character for use as the decimal radix separator. The base class implementation returns '.'. string_type do_thousands_sep() const;

Returns: A character for use as the digit group separator. The base class implementation returns ','. string do_grouping() const;

Returns: A basic_string<char> vec used as a vector of integer values, in which each element vec[i] represents the number of digits 201 in the group at position i, starting with position 0 as the rightmost group. If vec.size() <= i, the number is the same as group (i-1); if $(i<0 \mid | vec[i]<=0 \mid | vec[i]==CHAR_MAX)$, the size of the digit group is unlimited.

The base class implementation returns the empty string, indicating no grouping.

```
string_type do_truename() const;
string_type do_falsename() const;
```

Returns: A string representing the name of the boolean value true or false, respectively. In the base class implementation these names are "true" and "false".

22.2.3.2 Template class numpunct_byname

[lib.locale.numpunct.byname]

Thus, the string " 03" specifies groups of 3 digits each, and "3" probably indicates groups of 51 (!) digits each.

Template class numpunct_byname

```
namespace std {
 template <class charT>
 class numpunct_byname : public numpunct<charT> {
   // this class is specialized for char and wchar_t.
 public:
   explicit numpunct_byname(const char*, size_t refs = 0);
 protected:
  ~numpunct_byname(); // virtual
   virtual char_type do_decimal_point() const;
   virtual char_type do_thousands_sep() const;
   virtual string
                      do_grouping() const;
   virtual string_type do_truename()
                                        const; // for bool
   virtual string_type do_falsename() const; // for bool
 };
}
```

22.2.4 The collate category

[lib.category.collate]

22.2.4.1 Template class collate

[lib.locale.collate]

Ι

```
namespace std {
 template <class charT>
 class collate : public locale::facet {
 public:
   typedef charT
                               char_type;
   typedef basic_string<charT> string_type;
   explicit collate(size_t refs = 0);
    int compare(const charT* low1 P, const charT* high1,
               const charT* low2, const charT* high2) const;
    string_type transform(const charT* low, const charT* high) const;
    long hash(const charT* low, const charT* high) const;
   static locale::id id;
 protected:
   ~collate(); // virtual
   virtual int do_compare(const charT* low1, const charT* high1,
                             const charT* low2, const charT* high2) const;
   virtual string_type do_transform(const charT* low, const charT* high) const;
   virtual long do_hash (const charT* low, const charT* high) const;
 };
}
```

- The class collate<charT> provides features for use in the collation (comparison) and hashing of strings. A locale member function template, operator(), uses the collate facet to allow a locale to act directly as the predicate argument for standard algorithms (25) and containers operating on strings. The base class implementation applies lexicographic ordering (25.3.8).
- 2 Each function compares a string of characters *p in the range [low, high).

22.2.4.1.1 collate members

[lib.locale.collate.members]

```
Returns: do_transform(low, high)
long hash(const charT* low, const charT* high) const;
Returns: do_hash(low, high)
```

22.2.4.1.2 collate virtual functions

[lib.locale.collate.virtuals]

Returns: 1 if the first string is greater than the second, -1 if less, zero otherwise. The base class implementation implements a lexicographical comparison (25.3.8).

```
string_type do_transform(const charT* low, const charT* high) const;
```

Returns: A basic_string<charT> value that, compared lexicographically with the result of calling transform() on another string, yields the same result as calling do_compare() on the same two strings. ²⁰²⁾

```
long do_hash(const charT* low, const charT* high) const;
```

Returns: An integer value equal to the result of calling hash() on any other string for which do_compare() returns 0 (equal) when passed the two strings. [*Note:* The probability that the result equals that for another string which does not compare equal should be very small, approaching (1.0/numeric_limits<unsigned long>::max()). —end note]

22.2.4.2 Template class collate_byname

[lib.locale.collate.byname]

22.2.5 The time category

1

[lib.category.time]

The templates time_get<charT,InputIterator> and time_put<charT,OutputIterator> provide date and time formatting and parsing. Their members use their ios_base&, ios_base::iostate&, and fill arguments as described in (22.2), and the ctype<> facet, to determine formatting details.

22.2.5.1 Template class time_get

[lib.locale.time.get]

This function is useful when one string is being compared to many other strings.

```
namespace std {
 class time_base {
 public:
   enum dateorder { no_order, dmy, mdy, ymd, ydm };
 };
 template <class charT, class InputIterator = istreambuf_iterator<charT> >
 class time_get : public locale::facet, public time_base {
 public:
   typedef charT
                             char_type;
   typedef InputIterator
                             iter_type;
   explicit time_get(size_t refs = 0);
   dateorder date_order() const { return do_date_order(); }
   iter_type get_time(iter_type s, iter_type end, ios_base& f,
                       ios_base::iostate& err, tm* t) const;
    iter_type get_date(iter_type s, iter_type end, ios_base& f,
                       ios_base::iostate& err, tm* t) const;
    iter_type get_weekday(iter_type s, iter_type end, ios_base& f,
                          ios_base::iostate& err, tm* t) const;
    iter_type get_monthname(iter_type s, iter_type end, ios_base& f,
                           ios_base::iostate& err, tm* t) const;
    iter_type get_year(iter_type s, iter_type end, ios_base& f,
                       ios_base::iostate& err, tm* t) const;
   static locale::id id;
 protected:
   ~time_get(); // virtual
   virtual dateorder do_date_order() const;
   virtual iter_type do_get_time(iter_type s, iter_type end, ios_base&,
                                  ios_base::iostate& err, tm* t) const;
   virtual iter_type do_get_date(iter_type s, iter_type end, ios_base&,
                                  ios_base::iostate& err, tm* t) const;
   virtual iter_type do_get_weekday(iter_type s, iter_type end, ios_base&,
                                     ios_base::iostate& err, tm* t) const;
   virtual iter_type do_get_monthname(iter_type s, ios_base&,
                                       ios_base::iostate& err, tm* t) const;
   virtual iter_type do_get_year(iter_type s, iter_type end, ios_base&,
                                  ios_base::iostate& err, tm* t) const;
 };
```

time_get is used to parse a character sequence, extracting components of a time or date into a struct tm record. Each get member parses a format as produced by a corresponding format specifier to time_put<>::put. If the sequence being parsed matches the correct format, the corresponding members of the struct tm argument are set to the values used to produce the sequence; otherwise either an error is reported or unspecified values are assigned.²⁰³⁾

²⁰³⁾ In other words, user confirmation is required for reliable parsing of user-entered dates and times, but machine-generated formats can be parsed reliably. This allows parsers to be aggressive about interpreting user variations on standard formats.

22.2.5.1.1 time get members

[lib.locale.time.get.members]

```
dateorder date_order() const;
Returns: do_date_order()
iter_type get_time(iter_type s, iter_type end, ios_base& str,
                  ios_base::iostate& err, tm* t) const;
Returns: do_get_time(s, end, str, err, t)
iter_type get_date(iter_type s, iter_type end, ios_base& str,
                  ios_base::iostate& err, tm* t) const;
Returns: do get date(s, end, str, err, t)
iter_type get_weekday(iter_type s, iter_type end, ios_base& str,
                     ios_base::iostate& err, tm* t) const;
iter_type get_monthname(iter_type s, iter_type end, ios_base& str,
                       ios_base::iostate& err, tm* t) const;
Returns: do get weekday(s, end, str, err, t) or do get monthname(s, end,
  str, err, t
iter_type get_year(iter_type s, iter_type end, ios_base& str,
                  ios_base::iostate& err, tm* t) const;
Returns: do_get_year(s, end, str, err, t)
```

DRAFT: 28 May 1996

22.2.5.1.2 time_get virtual functions

[lib.locale.time.get.virtuals]

dateorder do_date_order() const;

Returns: An enumeration value indicating the preferred order of components for those date formats that are composed of day, month, and year. Returns no_order if the date format specified by 'x' contains other variable components (e.g. Julian day, week number, week day).

Box 74

Change: Changed X to x above; the C strftime format %X does not specify any date components.

Effects: Reads characters starting at s until it has extracted those struct tm members, and remaining format characters, used by time_put<>::put to produce the format specified by 'X', or until it encounters an error or end of sequence.

Returns: An iterator pointing immediately beyond the last character recognized as possibly part of a valid time.

Effects: Reads characters starting at s until it has extracted those struct tm members, and remaining format characters, used by time_put<>::put to produce the format specified by 'x', or until it encounters an error.

Returns: An iterator pointing immediately beyond the last character recognized as possibly part of a valid date.

This function is intended as a convenience only, for common formats, and may return no_order in valid locales.

Effects: Reads characters starting at s until it has extracted the (perhaps abbreviated) name of a weekday or month. If it finds an abbreviation that is followed by characters that could match a full name, it continues reading until it matches the full name or fails. It sets the appropriate struct tm member accordingly.

Returns: An iterator pointing immediately beyond the last character recognized as part of a valid name.

Effects: Reads characters starting at s until it has extracted an unambiguous year identifier. It is implementation-defined whether two-digit year numbers are accepted, and (if so) what century they are assumed to lie in. Sets the t->tm_year member accordingly.

Returns: An iterator pointing immediately beyond the last character recognized as part of a valid year identifier.

22.2.5.2 Template class time_get_byname

[lib.locale.time.get.byname]

```
namespace std {
  template <class charT, class InputIterator = istreambuf_iterator<charT> >
 class time_get_byname : public time_get<charT, InputIterator> {
   explicit time_get_byname(const char*, size_t refs = 0);
 protected:
   ~time_get_byname(); // virtual
   virtual dateorder do_date_order() const;
   virtual iter_type do_get_time(iter_type s, iter_type end, ios_base&,
                                  ios_base::iostate& err, tm* t) const;
   virtual iter_type do_get_date(iter_type s, iter_type end, ios_base&,
                                  ios_base::iostate& err, tm* t) const;
   virtual iter_type do_get_weekday(iter_type s, iter_type end, ios_base&,
                                     ios_base::iostate& err, tm* t) const;
   virtual iter_type do_get_monthname(iter_type s, iter_type end, ios_base&,
                                       ios_base::iostate& err, tm* t) const;
   virtual iter_type do_get_year(iter_type s, iter_type end, ios_base&,
                                  ios_base::iostate& err, tm* t) const;
 };
}
```

22.2.5.3 Template class time put

[lib.locale.time.put]

22.2.5.3.1 time_put members

[lib.locale.time.put.members]

Effects: The first form interprets the characters immediately following a % in the sequence between pattern and pat_end as format specifiers, according to the mapping used by the function strftime() Characters are converted using ctype<>::narrow() to identify format specifiers. [Note: This implies that if narrow() has no mapping for the character %, no format specifiers are identified. —end note]

The second form calls do_put() once, simply passing along its arguments.

Returns: An iterator pointing immediately after the last character produced.

22.2.5.3.2 time_put virtual functions

[lib.locale.time.put.virtuals]

Effects: Formats the contents of the parameter t into characters placed on the output sequence s. Formatting is controlled by the parameters format and modifier, interpreted identically as the format specifiers in the string argument to the standard library function strftime().

Returns: An iterator pointing immediately after the last character produced.

22.2.5.4 Template class time_put_byname

[lib.locale.time.put.byname]

22.2.6 The monetary category

[lib.category.monetary]

- 1 These templates handle monetary formats. A template parameter indicates whether local or international monetary formats are to be used.
- 2 money_get<> and money_put<> members use their ios_base&, ios_base::iostate&, and fill arguments as described in (22.2), and the moneypunct<> and ctype<> facets, to determine formatting details.

²⁰⁵⁾ Interpretation of the *modifier* argument is implementation-defined, but should follow POSIX conventions.

22.2.6.1 Template class money_get

[lib.locale.money.get]

```
namespace std {
 template <class charT, bool Intl = false,
           class InputIterator = istreambuf_iterator<charT> >
 class money_get : public locale::facet {
 public:
   typedef charT
                               char_type;
   typedef InputIterator
                              iter_type;
   typedef basic_string<charT> string_type;
   explicit money_get(size_t refs = 0);
   iter_type get(iter_type s, iter_type end, ios_base& f,
                  ios_base::iostate& err, long double& units) const;
    iter_type get(iter_type s, iter_type end, ios_base& f,
                  ios_base::iostate& err, string_type& digits) const;
   static const bool intl = Intl;
   static locale::id id;
 protected:
  ~money_get(); // virtual
   virtual iter_type do_get(iter_type, iter_type, ios_base&,
                             ios_base::iostate& err, long double& units) const;
   virtual iter_type do_get(iter_type, iter_type, ios_base&,
                            ios_base::iostate& err, string_type& digits) const;
 };
}
```

22.2.6.1.1 money get members

[lib.locale.money.get.members]

Returns: do_get(s, end, f, err, quant)

22.2.6.1.2 money get virtual functions

[lib.locale.money.get.virtuals]

Effects: Reads characters from s until it has constructed a monetary value, as specified in str.flags() and the moneypunct<charT> facet of str.getloc(), or until it encounters an error or runs out of characters. It parses the format sequence specified by moneypunct<>::neg_format() for all monetary values. The result is a pure sequence of digits, representing a count of the smallest unit of currency representable. 206)

Digit group separators are optional; if present, digit grouping is checked after all syntactic elements have been read. If no grouping is specified, any thousands separator characters encountered in the input sequence are not considered part of the numeric format.

Where space or none appear in the format pattern, except at the end, optional whitespace is consumed. If (str.flags() & ios_base::showbase) is false, the currency symbol is optional, and if it appears after all other required syntactic elements it is not consumed. If the expression above is true, the currency symbol is required, and is always consumed. If the first character of the a sign

For example, the sequence \$1,056.23 in a common U.S. locale would yield, for units, 105623, or for digits, "105623".

appears in its correct position, any remaining sign characters are required, and consumed. [Example: If showbase is off, then when the sign is "()" and the currency symbol is "L", in "(100 L)" the "L" is consumed; but in "-100 L" it is not. —end example] Sets the argument units or digits from the sequence of digits found. units is negated, or digits is preceded by '-', for a negative value. On error, the units or digits argument is unchanged.

DRAFT: 28 May 1996

Returns: An iterator pointing immediately beyond the last character recognized as part of a valid monetary quantity.

Box 75

The description above needs further review.

22.2.6.2 Template class money_put

[lib.locale.money.put]

```
namespace std {
 template <class charT, bool Intl = false,
           class OutputIterator = ostreambuf_iterator<charT> >
 class money_put : public locale::facet {
 public:
   typedef charT
                                char_type;
   typedef OutputIterator
                              iter_type;
   typedef basic_string<charT> string_type;
   explicit money_put(size_t refs = 0);
   iter_type put(iter_type s, ios_base& f, char_type fill,
                  long double units) const;
    iter_type put(iter_type s, ios_base& f, char_type fill,
                 const string_type& digits) const;
   static const bool intl = Intl;
   static locale::id id;
 protected:
  ~money_put(); // virtual
   virtual iter_type
     do_put(iter_type, ios_base&, char_type fill, long double units) const;
   virtual iter_type
     do_put(iter_type, ios_base&, char_type fill,
            const string_type& digits) const;
 };
}
```

22.2.6.2.1 money put members

[lib.locale.money.put.members]

22.2.6.2.2 money_put virtual functions

Returns: do put(s, f, loc, quant)

[lib.locale.money.put.virtuals]

Effects: Writes characters to s, according to the format specified by the moneypunct<charT> facet of loc, and str.flags(). Ignores any fractional part of units, or any characters in digits beyond the (optional) leading '-' and immediately subsequent digits.

Notes: The currency symbol is generated only if (str.flags() & ios_type::showbase) is true. If ((str.flags() & ios_type::adjustfield) == ios_type::internal) the fill characters are placed where none or space appears in the formatting pattern (lib.money.get.virtuals).

Returns: An iterator pointing immediately after the last character produced.

22.2.6.3 Template class moneypunct

[lib.locale.moneypunct]

```
namespace std {
 class money_base {
 public:
   enum part { none, space, symbol, sign, value };
   struct pattern { char field[4]; };
 };
 template <class charT, bool International = false>
 class moneypunct : public locale::facet, public money_base {
 public:
   typedef charT char_type;
   typedef basic_string<charT> string_type;
   explicit moneypunct(size_t refs = 0);
   charT
              decimal_point() const;
   charT thousands_sep() const;
string grouping() const;
   string_type curr_symbol() const;
   string_type positive_sign() const;
   string_type negative_sign() const;
   int frac_digits() const;
pattern pos_format() const;
pattern neg_format() const;
   static locale::id id;
   static const bool intl = International;
 protected:
  ~moneypunct(); // virtual
   virtual charT
   virtual string_type do_curr_symbol() const;
   virtual string_type do_positive_sign() const;
   virtual string_type do_negative_sign() const;
   };
}
```

1 This provides money punctuation, similar to numpunct<> above (22.2.3.1). In particular, the value portion of the format is:

if frac_digits returns a positive value, or just

```
value ::= units
```

otherwise. In these forms, the decimal-point and thousands-separator are as determined below and the number of digits after the decimal point is exactly the value returned by frac_digits.

22.2.6.3.1 moneypunct members

[lib.locale.moneypunct.members]

```
charT
            decimal_point() const;
charT
            thousands_sep() const;
            grouping()
string
                           const;
string_type curr_symbol() const;
string_type positive_sign() const;
string_type negative_sign() const;
            frac_digits()
                           const;
            pos_format()
pattern
                            const;
pattern
            neq_format()
                            const;
```

Each of these functions F returns the result of calling the corresponding virtual member function $do_F()$.

22.2.6.3.2 moneypunct virtual functions

[lib.locale.moneypunct.virtuals]

```
charT do_decimal_point() const;
```

Returns: The radix separator to use in case do_frac_digits() is greater than zero. 207)

```
charT do_thousands_sep() const;
```

Returns: The digit group separator to use in case do_grouping() specifies a digit grouping pattern. ²⁰⁸⁾

```
string do_grouping() const;
```

Returns: A pattern defined identically as the result of numpunct<charT>::do_grouping().

```
string_type do_curr_symbol() const;
```

Returns: A string to use as the currency identifier symbol. ²¹⁰⁾

```
string_type do_positive_sign() const;
string_type do_negative_sign() const;
```

Returns: do_positive_sign() returns the string to use to indicate a positive monetary value; do_negative_sign() returns the string to use to indicate a negative value. The first character of the string (if any) is placed in the position indicated for the sign in the format pattern, and any remaining characters are placed after all other format elements.

```
int do_frac_digits() const;
```

Returns: The number of digits after the decimal radix separator, if any. ²¹²⁾

```
pattern do_pos_format() const;
pattern do_neg_format() const;
```

Returns: A pattern, a four-element array specifying the order in which syntactic elements appear in the monetary format. In this array each enumeration value symbol, sign, value, and either space or none appears exactly once. none, if present, is not first; space, if present, is neither first nor last. Otherwise, the elements may appear in any order. The base class implementation returns an object of type pattern initialized to { symbol, sign, none, value }; this value is also returned for

```
207) In common U.S. locales this is '.'.
```

²⁰⁸⁾ In common U.S. locales this is ', '.

²⁰⁹⁾ This is most commonly the value " 03" (not "3").

²¹⁰⁾ For international instantiations (second template parameter true) this is always four characters long, usually three letters and a space.

space. 211) This is usually the empty string.

²¹²⁾ In common U.S. locales, this is 2.

all international instantiations.²¹³⁾

22.2.6.4 Template class moneypunct_byname

[lib.locale.moneypunct.byname]

```
namespace std {
 template <class charT, bool Intl = false>
 class moneypunct_byname : public moneypunct<charT, Intl> {
 public:
   explicit moneypunct_byname(const char*, size_t refs = 0);
 protected:
  ~moneypunct_byname(); // virtual
   virtual string do_grouping()
                                          const;
   virtual string_type do_curr_symbol()
                                          const;
   virtual string_type do_positive_sign() const;
   virtual string_type do_negative_sign() const;
                 do_frac_digits() const;
n do_pos_format() const;
n do_neg_format() const;
   virtual int
   virtual pattern
   virtual pattern
}
```

22.2.7 The message retrieval category

[lib.category.messages]

1 Class messages<charT> implements retrieval of strings from message catalogs.

22.2.7.1 Template class messages

[lib.locale.messages]

```
namespace std {
 class messages_base {
 public:
   typedef int catalog;
  };
 template <class charT>
 class messages : public locale::facet, public messages_base {
 public:
   typedef charT char_type;
   typedef basic_string<charT> string_type;
   explicit messages(size_t refs = 0);
   catalog open(const basic_string<char>& fn, const locale&) const;
   string_type get(catalog c, int set, int msgid,
                     const string_type& dfault) const;
    void
            close(catalog c) const;
   static locale::id id;
```

Note that the international symbol returned by do_curr_sym() usually contains a space, itself; for example, "USD".

1 Values of type messages_base::catalog usable as arguments to members get and close can be obtained only by calling member open.

22.2.7.1.1 messages members

[lib.locale.messages.members]

Effects: Calls do_close(cat).

22.2.7.1.2 messages virtual functions

[lib.locale.messages.virtuals]

Returns: A value that may be passed to get() to retrieve a message, from the message catalog identified by the string name according to an implementation-defined mapping. The result can be used until it is passed to close().

Returns a value less than 0 if no such catalog can be opened.

Notes: The locale argument *loc* is used for character set code conversion when retrieving messages, if needed.

Requires: A catalog *cat* obtained from open() and not yet closed.

Returns: A message identified by arguments set, msgid, and dfault, according to an implementation-defined mapping. If no such message can be found, returns dfault.

```
void do_close(catalog cat) const;
```

Requires: A catalog cat obtained from open() and not yet closed.

Effects: Releases unspecified resources associated with cat.

Notes: The limit on such resources, if any, is implementation-defined.

22.2.7.2 Template class messages_byname

[lib.locale.messages.byname]

Template class messages_byname

22.2.8 Program-defined facets

[lib.facets.examples]

- A C++ program may define facets to be added to a locale and used identically as the built-in facets. To create a new facet interface, C++ programs simply derive from locale::facet a class containing a static member: static locale::id id.
- 2 [Note: The locale member function templates verify its type and storage class. —end note]
- This initialization/identification system depends only on the initialization to 0 of static objects, before static constructors are called. When an instance of a facet is installed in a locale, the locale checks whether an id has been assigned, and if not, assigns one. Before this occurs, any attempted use of its interface causes the bad_cast exception to be thrown.
- 4 [Example: Here is a program that just calls C functions:

```
#include <locale>
extern "C" void c_function();
int main()
{
   using namespace std;
   locale::global(locale(""));   // same as setlocale(LC_ALL, "");
   c_function();
   return 0;
}
```

In other words, C library localization is unaffected. —end example]

5 [Example: Traditional global localization is still easy:

```
#include <iostream>
#include <locale>
int main(int argc, char** argv)
{
   using namespace std;
   locale::global(locale("")); // set the global locale
      cin.imbue(locale()); // imbue it on the std streams
   cout.imbue(locale());
   cerr.imbue(locale());
   return MyObject(argc, argv).doit();
}

—end example]
```

6 [*Example*: Greater flexibility is possible:

```
#include <iostream>
#include <locale>
int main()
{
   using namespace std;
   cin.imbue(locale("")); // the user's preferred locale
   cout.imbue(locale::classic());
   double f;
   while (cin >> f) cout << f << endl;
   return (cin.fail() != 0);
}</pre>
```

In a European locale, with input 3.456, 78, output is 3456.78. —end example]

- 7 This can be important even for simple programs, which may need to write a data file in a fixed format, regardless of a user's preference.
- 8 [Example: Here is an example of the use of locales in a library interface.

```
// file: Date.h
#include <iosfwd>
#include <string>
#include <locale>
    ...
class Date {
    ...
    public:
    Date(unsigned day, unsigned month, unsigned year);
    std::string asString(const std::locale& = std::locale());
};
istream& operator>>(istream& s, Date& d);
ostream& operator<<(ostream& s, Date d);
...</pre>
```

This example illustrates two architectural uses of class locale.

- 9 The first is as a default argument in Date::asString(), where the default is the global (presumably user-preferred) locale.
- The second is in the operators << and >>, where a locale "hitchhikes" on another object, in this case a stream, to the point where it is needed.

```
// file: Date.C
#include "Date" // includes <ctime>
#include <sstream>
std::string Date::asString(const std::locale& 1)
{
   using namespace std;
   ostringstream s; s.imbue(1);
   s << *this; return s.str();
}</pre>
```

```
std::istream& operator>>(std::istream& s, Date& d)
{
  using namespace std;
  istream::sentry cerberos;
  if (cerberos) {
    ios_base::iostate err = goodbit;
    struct tm t;
    use_facet< time_get<char> >(s.getloc()).get_date(s, 0, s, err, &t);
    if (!err) d = Date(t.tm_day, t.tm_mon + 1, t.tm_year + 1900);
    s.setstate(err);
  }
  return s;
}
—end example]
```

- A locale object may be extended with a new facet simply by constructing it with an instance of a class derived from locale::facet. The only member a C++ program must define is the static member id, which identifies your class interface as a new facet.
- 12 [Example: Classifying Japanese characters:

```
// file: <jctype>
#include <locale>
namespace My {
 using namespace std;
 class JCtype : public locale::facet {
   static locale::id id; // required for use as a new locale facet
   bool is_kanji(wchar_t c);
   JCtype() {}
 protected:
  ~JCtype() {}
  };
}
// file: filt.C
#include <iostream>
#include <locale>
#include "jctype" // above
std::locale::id JCtype::id; // the static JCtype member declared above.
int main()
 using namespace std;
 typedef ctype<wchar_t> wctype;
 new My::JCType); // and a new feature ...
 wchar_t c = use_facet<wctype>(loc).widen('!');
 if (use_facet<My::JCType>(loc).is_kanji(c))
   cout << "no it isn't!" << endl;</pre>
 return 0;
}
```

- The new facet is used exactly like the built-in facets. —end example]
- 14 [Example: Replacing an existing facet is even easier. Here we do not define a member id because we are reusing the numpunct<charT> facet interface:

```
// my_bool.C
 #include <iostream>
 #include <locale>
 #include <string>
 namespace My {
   using namespace std;
   typedef numpunct_byname<char> cnumpunct;
   class BoolNames : public cnumpunct {
    protected:
     string do_truename() { return "Oui Oui!"; }
     string do_falsename() { return "Mais Non!"; }
    ~BoolNames() {}
   public:
     BoolNames(const char* name) : cnumpunct(name) {}
   };
 int main(int argc, char** argv)
   using namespace std;
   // make the user's preferred locale, except for...
   locale loc(locale(""), new My::BoolNames(""));
   cout.imbue(loc);
   cout << boolalpha << "Any arguments today? " << (argc > 1) << endl;</pre>
   return 0;
—end example]
```

22.3 C Library Locales

[lib.c.locales]

1 Header <clocale> (Table 72):

Table 72—Header <clocale> synopsis

Type		Name(s)	
Macros:			
	LC_ALL	LC_COLLATE	LC_CTYPE
	LC_MONETARY	LC_NUMERIC	LC_TIME
	NULL		
Struct:	lconv		
Functions:	localeconv	setlocale	

2 The contents are the same as the Standard C library.

SEE ALSO: ISO C clause 7.4.

23 Containers library

[lib.containers]

- 1 This clause describes components that C++ programs may use to organize collections of information.
- The following subclauses describe container requirements, and components for sequences and associative containers, as summarized in Table 73:

Table 73—Containers library summary

Subclause	Header(s)
23.1 Requirements	
	<bitset></bitset>
	<deque></deque>
23.2 Sequences	<list></list>
23.2 Sequences	<queue></queue>
	<stack></stack>
	<vector></vector>
23.3 Associative containers	<map></map>
23.3 Associative containers	<set></set>

23.1 Container requirements

[lib.container.requirements]

- 1 Containers are objects that store other objects. They control allocation and deallocation of these objects through constructors, destructors, insert and erase operations.
- The type of objects stored in these components must meet the requirements of CopyConstructible types (20.1.3), and the additional requirements of Assignable types.
- In Table 74, T is the type used to instantiate the container, t is a value of T, and u is a value of (possibly const) T.

Table 74—Assignable requirements

expression	return type	post-condition	complexity
t = u	T&	t is equivalent to u	constant

In Table 75, X denotes a container class containing objects of type T, A denotes the allocator type of X, a and b denote values of type X, u denotes an identifier and r denotes a value of X&.

Table 75—Container requirements

expression	return type	assertion/note pre/post-condition	complexity
X::value_type	T	T is Assignable	compile time
X::reference	lvalue of T		compile time
X::const_reference	const lvalue of T		compile time
X::iterator	iterator type pointing to T	any iterator category except output iterator.	compile time
X::const_iterator	iterator type pointing to	any iterator category except output iterator.	compile time
X::difference_type	signed integral type	<pre>is identical to the distance type of X::iterator and X::const_iterator</pre>	compile time
X::size_type	unsigned integral type	size_type can represent any non-negative value of difference_type	compile time
X::allocator_type	const lvalue of A		compile time
a.get_allocator()	allocator_type	returns the allocator object used to construct a	constant
X u;		post: u.size() == 0.	constant
X();		X().size() == 0.	constant
X(a);		a == X(a).	linear
X u(a); X u = a;		post: u == a. Equivalent to: X u; u = a;	linear
(&a)->~X();	void	post: a.size() == 0. note: the destructor is applied to every element of a; all the memory is returned.	linear
a.begin();	<pre>iterator; const_iterator for constant a</pre>		constant
a.end();	<pre>iterator; const_iterator for constant a</pre>		constant
a == b	convertible to bool	== is an equivalence relation. a.size()==b.size() && equal(a.begin(), a.end(), b.begin())	linear
a != b	convertible to bool	Equivalent to: ! (a == b)	linear
a.swap(b);	void	swap(a,b)	linear in general, constant if a.get_allocator() == b.get_allocator()

a < b

a > b

a <= b

a >= b

operational assertion/note expression return type complexity pre/post-condition semantics if (&r != &a) { r = apost: r == a.linear X& (&r)->X::~X(); new (&r) X(a); } return r; a.size() a.end()-a.begin() constant size_type a.max_size() size_type size() of the constant largest possible container. a.empty() convertible to bool a.size() == 0 constant

pre: < is defined for

compare(a.begin(), values of T. < is a
a.end(),b.begin(), total ordering rela-</pre>

tion.

linear

linear

linear

linear

Table 75 (continued)—Container requirements

Notes: the algorithms swap(), equal() and lexicographical_compare() are defined in Clause 25.

The member function size() returns the number of elements in the container. Its semantics is defined by the rules of constructors, inserts, and erases.

b.end())

!(a > b)

!(a < b)

b < a

convertible to bool lexicographical_

convertible to bool

convertible to bool

convertible to bool

- begin() returns an iterator referring to the first element in the container. end() returns an iterator which is the past-the-end value for the container. If the container is empty, then begin() == end();
- Copy constructors for all container types defined in this clause copy the allocator argument from their respective first parameters. All other constructors for container types take an Allocator& argument (20.1.4). A copy of this argument is used for any memory allocation performed, by these constructors and by all member functions, during the lifetime of each container object.
- If the iterator type of a container belongs to the bidirectional or random access iterator categories (24.1), the container is called *reversible* and satisfies the additional requirements in Table 76:

Table 76—Reversible container requirements

expression	return type	assertion/note pre/post-condition	complexity
X::reverse_ iterator	iterator type pointing to T	reverse_iterator <iterator, difference_type="" reference,="" value_type,=""> for random access iterator, reverse_bidirectional_ iterator<iterator, difference_type="" reference,="" value_type,=""> for bidirectional iterator.</iterator,></iterator,>	compile time
X::const_ reverse_ iterator	iterator type pointing to const T	reverse_iterator< const_iterator, value_type, const_reference, difference_type> for random access iterator, reverse_bidirectional_ iterator <const_iterator, const_reference,="" difference_type="" value_type,=""> for bidirectional iterator.</const_iterator,>	compile time
a.rbegin()	reverse_iterator; const_reverse_ iterator for constant a	reverse_iterator(end())	constant
a.rend()	reverse_iterator; const_reverse_ iterator for constant a	reverse_iterator(begin())	constant

23.1.1 Sequences [lib.sequence.reqmts]

- A sequence is a kind of container that organizes a finite set of objects, all of the same type, into a strictly linear arrangement. The library provides three basic kinds of sequence containers: vector, list, and deque. It also provides container adaptors that make it easy to construct abstract data types, such as stacks or queues, out of the basic sequence kinds (or out of other kinds of sequences that the user might define).
- vector, list, and deque offer the programmer different complexity trade-offs and should be used accordingly. vector is the type of sequence that should be used by default. list should be used when there are frequent insertions and deletions from the middle of the sequence. deque is the data structure of choice when most insertions and deletions take place at the beginning or at the end of the sequence.
- In Tables 77 and 78, X denotes a sequence class, a denotes value of X, i and j denote iterators satisfying input iterator requirements,
- 4 vector, list, and deque offer the programmer different complexity trade-offs and should be used accordingly. vector is the type of sequence that should be used by default. list should be used when there are frequent insertions and deletions from the middle of the sequence. deque is the data structure of choice when most insertions and deletions take place at the beginning or at the end of the sequence.

vector, list, and deque offer the programmer different complexity trade-offs and should be used accordingly. vector is the type of sequence that should be used by default. list should be used when there are frequent insertions and deletions from the middle of the sequence. deque is the data structure of choice when most insertions and deletions take place at the beginning or at the end of the sequence. [i, j) denotes a valid range, n denotes a value of X::size_type, p and q2 denote valid iterators to a, q and q1 denote valid dereferenceable iterators to a, [q1, q2) denotes a valid range, and t denotes a value of X::value_type.

6 The complexities of the expressions are sequence dependent.

Table 77—Sequence requirements (in addition to container)

expression	return type	assertion/note pre/post-condition	
X(n, t)		post: size() == n.	
X a(n, t);		constructs a sequence with n copies of t.	
X(i, j)		post: size() == distance between i and j.	
X a(i, j);		constructs a sequence equal to the range [i,j).	
a.insert(p,t)	iterator	inserts a copy of t before p.	
a.insert(p,n,t)	void	inserts n copies of t before p.	
a.insert(p,i,j)	void	inserts copies of elements in [i,j) before p.	
a.erase(q)	iterator	erases the element pointed to by q.	
a.erase(q1,q2)	iterator	erases the elements in the range [q1,q2).	
a.clear()	void	erase(s.begin(), s.end())	
		post: size() == 0.	

- 7 iterator and const_iterator types for sequences must be at least of the forward iterator category.
- The iterator returned from a .insert(p,t) points to the copy of t inserted into a.
- 9 The iterator returned from a.erase(q) points to the element immediately following q prior to the element being erased. If no such element exists, a.end() is returned.
- The iterator returned by a.erase(q1,q2) points to the element pointed to by q2 prior to any elements being erased. If no such element exists, a.end() is returned.
- 11 The operations in Table 78 are provided only for the containers for which they take constant time:

Table 70—Optional sequence operations	Table 78—O	optional seq	uence o	perations
---------------------------------------	-------------------	--------------	---------	-----------

expression	return type	operational semantics	container
a.front()	T&; const T& for constant a	*a.begin()	vector, list, deque
a.back()	T&; const T& for constant a	*a.end()	vector, list, deque
a.push_front(x)	void	a.insert(a.begin(),x)	list, deque
a.push_back(x)	void	a.insert(a.end(),x)	vector, list, deque
a.pop_front()	void	a.erase(a.begin())	list, deque
a.pop_back()	void	a.erase(a.end())	vector, list, deque
a[n]	T&; const T& for constant a	*(a.begin() + n)	vector, deque
a.at(n)	T&; const T& for constant a	*(a.begin() + n)	vector, deque

The member function at() provides bounds-checked access to container elements. at() throws out_of_range if n >= a.size().

23.1.2 Associative containers

[lib.associative.reqmts]

- Associative containers provide an ability for fast retrieval of data based on keys. The library provides four basic kinds of associative containers: set, multiset, map and multimap.
- Each associative containers is parameterized on Key and an ordering relation Compare that induces a strict weak ordering (25.3) on elements of Key. In addition, map and multimap associate an arbitrary type T with the Key. The object of type Compare is called the *comparison object* of a container.
- The phrase "equivalence of keys" means the equivalence relation imposed by the comparison and *not* the operator == on keys. That is, two keys k1 and k2 are considered to be equivalent if for the comparison object comp, comp(k1, k2) == false && comp(k2, k1) == false.
- An associative container supports *unique keys* if it may contain at most one element for each key. Otherwise, it supports *equivalent keys*. set and map support unique keys. multiset and multimap support equal keys.
- For set and multiset the value type is the same as the key type. For map and multimap it is equal to pair<const Key, T>.
- 6 iterator of an associative container is of the bidirectional iterator category.
- In Table 79, X is an associative container class, a is a value of X, a_uniq is a value of X when X supports unique keys, and a_eq is a value of X when X supports multiple keys, i and j satisfy input iterator requirements and refer to elements of value_type, [i, j) is a valid range, p and q2 are valid iterators to a, q and q1 are valid dereferenceable iterators to a, [q1, q2) is a valid range, t is a value of X::value_type and k is a value of X::key_type.

DRAFT: 28 May 1996

Table 79—Associative container requirements (in addition to container)

expression	return type	assertion/note pre/post-condition	complexity
X::key_type	Кеу	Key is Assignable	compile time
X::key_compare	Compare	defaults to less <key_type></key_type>	compile time
<pre>X:: value_compare</pre>	a binary predicate type	is the same as key_compare for set and multiset; is an ordering relation on pairs induced by the first component (i.e. Key) for map and multimap.	compile time
X(c) X a(c);		constructs an empty container; uses c as a comparison object	constant
X() X a;		constructs an empty container; uses Compare() as a comparison object	constant
X(i,j,c); X a(i,j,c);		constructs an empty container and inserts elements from the range $[\mathtt{i},\mathtt{j})$ into it; uses \mathtt{c} as a comparison object	NlogN in general (N is the distance from i to j); linear if [i, j) is sorted with value_comp()
X(i, j) X a(i, j);		same as above, but uses Compare() as a comparison object.	same as above
a.key_comp()	X::key_compare	returns the comparison object out of which a was constructed.	constant
a.value_comp()	<pre>X:: value_compare</pre>	returns an object of value_compare constructed out of the comparison object	constant
a_uniq. insert(t)	<pre>pair<iterator, bool=""></iterator,></pre>	inserts t if and only if there is no element in the container with key equivalent to the key of t. The bool component of the returned pair indicates whether the insertion takes place and the iterator component of the pair points to the element with key equivalent to the key of t.	logarithmic

DRAFT: 28 May 1996

Table 79 (continued)—Associative container requirements

expression	return type	assertion/note pre/post-condition	complexity
a_eq.insert(t)	iterator	inserts t and returns the iterator pointing to the newly inserted element.	logarithmic
a.insert(p,t)	iterator	inserts t if and only if there is no element with key equivalent to the key of t in containers with unique keys; always inserts t in containers with equivalent keys. always returns the iterator pointing to the element with key equivalent to the key of t. iterator p is a hint pointing to where the insert should start to search.	logarithmic in general, blit amortized constant if t is inserted right after p.
a.insert(i,j)	void	inserts the elements from the range $[i, j)$ into the container.	Nlog(size()+N)(N is the distance from i to j) in general; linear if [i, j) is sorted according to value_comp()
a.erase(k)	size_type	erases all the elements in the container with key equivalent to k. returns the number of erased elements.	<pre>lbg(size()) + count(k)</pre>
a.erase(q)	void	erases the element pointed to by q.	amortized constant
a.erase(q1,q2)	void	erases all the elements in the range [$q1$, $q2$).	log(size())+ N where N is the distance from q1 to q2.
a.clear()	void	<pre>erase(s.begin, s.end)) post: size == 0</pre>	log(size()) + N
a.find(k)	iterator; const_iterator for constant a	returns an iterator pointing to an element with the key equivalent to k, or a . end () if such an element is not found.	logarithmic
a.count(k)	size_type	returns the number of elements with key equivalent to k	log(size()) + count(k)
a.lower_bound(k)	iterator; const_iterator for constant a	returns an iterator pointing to the first element with key not less than k.	logarithmic
a.upper_bound(k)	iterator; const_iterator for constant a	returns an iterator pointing to the first element with key greater than k.	logarithmic
a.equal_range(k)	<pre>pair< iterator,iterator>; pair< const_iterator, const_iterator> for constant a</pre>	<pre>equivalent to make_pair(a.lower_bound(k), a.upper_bound(k)).</pre>	logarithmic

I

The fundamental property of iterators of associative containers is that they iterate through the containers in the non-descending order of keys where non-descending is defined by the comparison that was used to construct them. For any two dereferenceable iterators i and j such that distance from i to j is positive,

```
value_comp(*j, *i) == false
```

For associative containers with unique keys the stronger condition holds,

```
value_comp(*i, *j) == true.
```

23.2 Sequences [lib.sequences]

Headers

Headers

deque>, <list>, <queue>, <stack>, and <vector>.

Header

 synopsis

1

```
#include <cstddef>
                       // for size_t
#include <string>
#include <stdexcept> // for invalid_argument, out of range, overflow_error
#include <iosfwd>
                      // for istream, ostream
namespace std {
 template <size_t N> class bitset;
  // 23.2.1.3 bitset operations:
 template <size_t N> bitset<N> operator&(const bitset<N>&, const bitset<N>&);
 template <size_t N> bitset<N> operator | (const bitset<N>&, const bitset<N>&);
  template <size_t N> bitset<N> operator^(const bitset<N>&, const bitset<N>&);
 template <class charT, class traits, size_t N>
   basic_istream<charT, traits>&
   operator>>(basic_istream<charT, traits>& is, bitset<N>& x);
 template <class charT, class traits, size_t N>
   basic_ostream<charT, traits>&
   operator<<(basic_ostream<charT, traits>& os, const bitset<N>& x);
}
```

Header <deque> synopsis

Header <list> synopsis

Header <queue> synopsis

}

```
#include <functional> // for less
namespace std {
 template <class T, class Container = deque<T>,
                                                                                   1
            class Allocator = allocator<T> > class queue;
 template <class T, class Container, class Allocator>
   bool operator==(const queue<T, Container, Allocator>& x,
                    const queue<T, Container, Allocator>& y);
 template <class T, class Container, class Allocator>
   bool operator< (const queue<T, Container, Allocator>& x,
                    const queue<T, Container, Allocator>& y);
  template <class T, class Container = vector<T>,
            class Compare = less<Container::value_type>,
                                                                                   I
            class Allocator = allocator<T> > class priority_queue;
}
Header <stack> synopsis
namespace std {
 template <class T, class Container = deque<T>,
                                                                                   I
           class Allocator = allocator<T> > class stack;
 template <class T, class Container, class Allocator>
   bool operator==(const stack<T, Container, Allocator>& x,
                   const stack<T, Container, Allocator>& y);
 template <class T, class Container, class Allocator>
   bool operator< (const stack<T, Container, Allocator>& x,
                   const stack<T, Container, Allocator>& y);
}
Header <vector> synopsis
#include <memory>
                    // for allocator
namespace std {
 template <class T, class Allocator = allocator<T> > class vector;
 template <class T, class Allocator>
   bool operator==(const vector<T,Allocator>& x, const vector<T,Allocator>& y);
  template <class T, class Allocator>
   bool operator< (const vector<T,Allocator>& x, const vector<T,Allocator>& y);
  template <class T, class Allocator>
   void swap(vector<T,Allocator>& x, vector<T,Allocator>& y);
  template <class Allocator = allocator<T> > class vector<bool,Allocator>;
  template <class Allocator>
   bool operator==(const vector<bool,Allocator>& x,
                    const vector<bool,Allocator>& y);
 template <class Allocator>
   bool operator< (const vector<br/>bool,Allocator>& \mathbf{x},
                    const vector<bool,Allocator>& y);
 template <class Allocator>
```

void swap(vector<bool,Allocator>& x, vector<bool,Allocator>& y);

23.2.1 Template class bitset

[lib.template.bitset]

1 The header <bitset> defines a template class and several related functions for representing and manipulating fixed-size sequences of bits.

```
namespace std {
 template<size_t N> class bitset {
 public:
 // bit reference:
   class reference {
     friend class bitset;
     reference();
   public:
     ~reference();
                                            // for b[i] = x;
     reference& operator=(bool x);
     reference& operator=(const reference&); // for b[i] = b[j];
     bool operator~() const; // flips the bit
                                             // for x = b[i];
     operator bool() const;
                                             // for b[i].flip();
     reference& flip();
   };
  // 23.2.1.1 constructors:
   bitset();
   bitset(unsigned long val);
   explicit bitset(const string& str, size_t pos = 0, size_t n = size_t(-1));
  // 23.2.1.2 bitset operations:
   bitset<N>& operator&=(const bitset<N>& rhs);
   bitset<N>& operator = (const bitset<N>& rhs);
   bitset<N>& operator^=(const bitset<N>& rhs);
   bitset<N>& operator<<=(size_t pos);</pre>
   bitset<N>& operator>>=(size_t pos);
   bitset<N>& set();
   bitset<N>& set(size_t pos, int val = true);
   bitset<N>& reset();
   bitset<N>& reset(size_t pos);
   bitset<N> operator~() const;
   bitset<N>& flip();
   bitset<N>& flip(size_t pos);
  // element access:
   reference operator[](size_t pos);  // for b[i];
   unsigned long to_ulong() const;
   template <class charT, class traits, class Allocator>
     basic_string<charT, traits, Allocator> to_string() const;
   size_t count() const;
   size_t size() const;
   bool operator == (const bitset < N > & rhs) const;
   bool operator!=(const bitset<N>& rhs) const;
   bool test(size_t pos) const;
   bool any() const;
   bool none() const;
   bitset<N> operator<<(size_t pos) const;</pre>
   bitset<N> operator>>(size_t pos) const;
 };
```

The template class bitset<N> describes an object that can store a sequence consisting of a fixed number of bits, N.

- Each bit represents either the value zero (reset) or one (set). To *toggle* a bit is to change the value zero to one, or the value one to zero. Each bit has a non-negative position *pos*. When converting between an object of class bitset<N> and a value of some integral type, bit position *pos* corresponds to the *bit* value 1 << pos. The integral value corresponding to two or more bits is the sum of their bit values.
- 4 The functions described in this subclause can report three kinds of errors, each associated with a distinct exception:
 - an *invalid-argument* error is associated with exceptions of type invalid_argument (19.1.3);
 - an *out-of-range* error is associated with exceptions of type out_of_range (19.1.5);
 - an *overflow* error is associated with exceptions of type overflow_error (19.1.8).

23.2.1.1 bitset constructors

[lib.bitset.cons]

bitset();

Effects: Constructs an object of class bitset<N>, initializing all bits to zero.

bitset(unsigned long val);

Effects: Constructs an object of class bitset<N>, initializing the first M bit positions to the corresponding bit values in val. M is the smaller of N and the value CHAR_BIT * sizeof (unsigned long). 214)

If M < N, remaining bit positions are initialized to zero.

Requires: pos <= str.size().

Throws: out_of_range if pos > str.size().

Effects: Determines the effective length rlen of the initializing string as the smaller of n and str.size() - pos.

The function then throws invalid_argument if any of the *rlen* characters in *str* beginning at position *pos* is other than 0 or 1.

Otherwise, the function constructs an object of class bitset<N>, initializing the first M bit positions to values determined from the corresponding characters in the string str. M is the smaller of N and rlen.

- An element of the constructed string has value zero if the corresponding character in str, beginning at position pos, is 0. Otherwise, the element has the value one. Character position pos + M 1 corresponds to bit position zero. Subsequent decreasing character positions correspond to increasing bit positions.
- If M < N, remaining bit positions are initialized to zero.

23.2.1.2 bitset members

[lib.bitset.members]

```
bitset<N>& operator&=(const bitset<N>& rhs);
```

Effects: Clears each bit in *this for which the corresponding bit in *rhs* is clear, and leaves all other bits unchanged.

Returns: *this.

```
bitset<N>& operator = (const bitset<N>& rhs);
```

The macro CHAR_BIT is defined in <cli>imits> (18.2).

Requires: pos is valid

```
Effects: Sets each bit in *this for which the corresponding bit in rhs is set, and leaves all other bits
   unchanged.
Returns: *this.
bitset<N>& operator^=(const bitset<N>& rhs);
Effects: Toggles each bit in *this for which the corresponding bit in rhs is set, and leaves all other bits
   unchanged.
Returns: *this.
bitset<N>& operator<<=(size_t pos);</pre>
Effects: Replaces each bit at position I in *this with a value determined as follows:
— If I < pos, the new value is zero;
— If I \ge pos, the new value is the previous value of the bit at position I - pos.
Returns: *this.
bitset<N>& operator>>=(size_t pos);
Effects: Replaces each bit at position I in *this with a value determined as follows:
— If pos >= N - I, the new value is zero;
— If pos < N - I, the new value is the previous value of the bit at position I + pos.
Returns: *this.
bitset<N>& set();
Effects: Sets all bits in *this.
Returns: *this.
bitset<N>& set(size_t pos, int val = 1);
Requires: pos is valid
Throws: out_of_range if pos does not correspond to a valid bit position.
Effects: Stores a new value in the bit at position pos in *this. If val is nonzero, the stored value is
   one, otherwise it is zero.
Returns: *this.
bitset<N>& reset();
Effects: Resets all bits in *this.
Returns: *this.
bitset<N>& reset(size_t pos);
Requires: pos is valid
Throws: out_of_range if pos does not correspond to a valid bit position.
Effects: Resets the bit at position pos in *this.
Returns: *this.
bitset<N> operator~() const;
Effects: Constructs an object x of class bitset < N > and initializes it with *this.
Returns: x.flip().
bitset<N>& flip();
Effects: Toggles all bits in *this.
Returns: *this.
bitset<N>& flip(size_t pos);
```

DRAFT: 28 May 1996

Throws: out_of_range if pos does not correspond to a valid bit position.

Effects: Toggles the bit at position pos in *this.

Returns: *this.

unsigned long to_ulong() const;

Throws: overflow_error if the integral value x corresponding to the bits in *this cannot be represented as type unsigned long.

Returns: x.

template <class charT, class traits, class Allocator>
basic_string<charT, traits, Allocator> to_string() const;

Effects: Constructs a string object of the appropriate type and initializes it to a string of length N characters. Each character is determined by the value of its corresponding bit position in *this. Character position N-1 corresponds to bit position zero. Subsequent decreasing character positions correspond to increasing bit positions. Bit value zero becomes the character 0, bit value one becomes the character 1.

Returns: The created object.

size_t count() const;

Returns: A count of the number of bits set in *this.

size_t size() const;

Returns: N.

bool operator == (const bitset < N > & rhs) const;

Returns: A nonzero value if the value of each bit in *this equals the value of the corresponding bit in rhs.

bool operator!=(const bitset<N>& rhs) const;

Returns: A nonzero value if ! (*this == rhs).

bool test(size_t pos) const;

Requires: pos is valid

Throws: out_of_range if pos does not correspond to a valid bit position.

Returns: true if the bit at position *pos* in *this has the value one.

bool any() const;

Returns: true if any bit in *this is one.

bool none() const;

Returns: true if no bit in *this is one.

bitset<N> operator<<(size_t pos) const;</pre>

Returns: bitset<N>(*this) <<= pos.

bitset<N> operator>>(size_t pos) const;

Returns: bitset<N>(*this) >>= pos.

23.2.1.3 bitset operators

[lib.bitset.operators]

bitset<N> operator&(const bitset<N>& lhs, const bitset<N>& rhs);

Returns: bitset<N>(lhs) &= rhs.

bitset<N> operator | (const bitset<N>& lhs, const bitset<N>& rhs);

```
Returns: bitset<N>(lhs) |= rhs.
bitset<N> operator^(const bitset<N>& lhs, const bitset<N>& rhs);
Returns: bitset<N>(lhs) ^= rhs.
template <class charT, class traits, size_t N> basic_istream<charT, traits>& operator>>(basic_istream<charT, traits>& is, bitset<N>& x);
```

1 A formatted input function (27.6.1.2).

Effects: Extracts up to N (single-byte) characters from is. Stores these characters in a temporary object str of type string, then evaluates the expression x = bitset < N > (str). Characters are extracted and stored until any of the following occurs:

- N characters have been extracted and stored;
- end-of-file occurs on the input sequence;
- the next input character is neither 0 or 1 (in which case the input character is not extracted).
- If no characters are stored in *str*, calls *is*.setstate(ios::failbit) (which may throw ios_base::failure(27.4.4.3).

Returns: is.

```
template <class charT, class traits, size_t N>
  basic_ostream<charT, traits>&
  operator<<(basic_ostream<charT, traits>& os, const bitset<N>& x);
```

Returns: os << x.to_string() (27.6.2.4).

23.2.2 Template class deque

[lib.deque]

A deque is a kind of sequence that, like a vector (23.2.5), supports random access iterators. In addition, it supports constant time insert and erase operations at the beginning or the end; insert and erase in the middle take linear time. That is, a deque is especially optimized for pushing and popping elements at the beginning and end. As with vectors, storage management is handled automatically.

```
namespace std {
  template <class T, class Allocator = allocator<T> >
 class deque {
 public:
  // 23.2.2.1 types:
    typedef typename Allocator::reference
                                                           reference;
    typedef typename Allocator::const_reference
                                                           const_reference;
    typedef implementation defined
                                                     iterator;
    typedef implementation defined
                                                     const_iterator;
    typedef typename Allocator::size_type
                                                           size_type;
    typedef typename Allocator::difference_type
                                                           difference_type;
    typedef T value_type;
    typedef Allocator allocator_type;
    typedef reverse_iterator<iterator, value_type,</pre>
                 reference, difference_type>
                                                           reverse_iterator;
    typedef reverse_iterator<const_iterator, value_type,</pre>
                 const_reference, difference_type>
                                                           const_reverse_iterator;
```

```
// 23.2.2.2 construct/copy/destroy:
 explicit deque(const Allocator& = Allocator());
 explicit deque(size_type n, const T& value = T(),
     const Allocator& = Allocator());
 template <class InputIterator>
   deque(InputIterator first, InputIterator last,
         const Allocator& = Allocator());
 deque(const deque<T,Allocator>& x);
~deque();
 deque<T,Allocator>& operator=(const deque<T,Allocator>& x);
 template <class InputIterator>
   void assign(InputIterator first, InputIterator last);
 template <class Size, class T>
   void assign(Size n, const T& t = T());
 allocator_type get_allocator() const;
// 23.2.2.3 iterators:
 const_iterator end() const;
reverse_iterator rbegin();
 const_reverse_iterator rbegin() const;
 reverse_iterator rend();
 const_reverse_iterator rend() const;
// 23.2.2.4 capacity:
 size_type size() const;
 size_type max_size() const;
 void resize(size_type sz, T c = T());
 bool
         empty() const;
// 23.2.2.5 element access:
 reference operator[](size_type n);
 const_reference operator[](size_type n) const;
 reference at(size_type n);
 const_reference at(size_type n) const;
 reference front();
 const_reference front() const;
 reference back();
 const_reference back() const;
// 23.2.2.6 modifiers:
 void push_front(const T& x);
 void push_back(const T& x);
 iterator insert(iterator position, const T& x = T());
 void insert(iterator position, size_type n, const T& x);
 template <class InputIterator>
   void insert (iterator position, InputIterator first, InputIterator last);
 void pop_front();
 void pop_back();
 iterator erase(iterator position);
 iterator erase(iterator first, iterator last);
 void swap(deque<T,Allocator>&);
 void clear();
};
```

```
template <class T, class Allocator>
    bool operator==(const deque<T,Allocator>& x, const deque<T,Allocator>& y);
  template <class T, class Allocator>
   bool operator< (const deque<T,Allocator>& x, const deque<T,Allocator>& y);
  // specialized algorithms:
  template <class T, class Allocator>
    void swap(deque<T,Allocator>& x, deque<T,Allocator>& y);
23.2.2.1 deque types
                                                                      [lib.deque.types]
23.2.2.2 deque constructors, copy, and assignment
                                                                       [lib.deque.cons]
template <class InputIterator>
  void assign(InputIterator first, InputIterator last);
Effects:
```

DRAFT: 28 May 1996

```
erase(begin(), end());
 insert(begin(), first, last);
template <class Size, class T> void assign(Size n, const T& t = T());
```

Effects:

```
erase(begin(), end());
insert(begin(), n, t);
```

23.2.2.3 deque iterator support

[lib.deque.iterators]

23.2.2.4 deque capacity

[lib.deque.capacity]

```
void resize(size_type sz, T c = T());
```

Effects:

```
if (sz > size())
  insert(end(), sz-size(), c);
else if (sz < size())</pre>
  erase(begin()+sz, s.end());
else
  ; // do nothing
```

23.2.2.5 deque element access

[lib.deque.access]

23.2.2.6 deque modifiers

[lib.deque.modifiers]

```
iterator insert(iterator position, const T& x = T());
        insert(iterator position, size_type n, const T& x);
template <class InputIterator>
 void insert(iterator position,
              InputIterator first, InputIterator last);
```

Effects: An insert in the middle of the deque invalidates all the iterators and references to elements of the deque. An insert at either end of the deque invalidates all the iterators to the deque, but has no effect on the validity of references to elements of the deque.

Complexity: In the worst case, inserting a single element into a deque takes time linear in the minimum of the distance from the insertion point to the beginning of the deque and the distance from the insertion point to the end of the deque. Inserting a single element either at the beginning or end of a deque always takes constant time and causes a single call to the copy constructor of T.

```
iterator erase(iterator position);
iterator erase(iterator first, iterator last);
```

Effects: An erase in the middle of the deque invalidates all the iterators and references to elements of the deque. An erase at either end of the deque invalidates only the iterators and the references to the erased elements.

Complexity: The number of calls to the destructor is the same as the number of elements erased, but the number of the calls to the assignment operator is equal to the minimum of the number of elements before the erased elements and the number of element after the erased elements.

23.2.2.7 deque specialized algorithms

[lib.deque.special]

```
template <class T, class Allocator>
  void swap(deque<T,Allocator>& x, deque<T,Allocator>& y);
```

Effects:

```
x.swap(y);
```

23.2.3 Template class list

[lib.list]

A list is a kind of sequence that supports bidirectional iterators and allows constant time insert and erase operations anywhere within the sequence, with storage management handled automatically. Unlike vectors (23.2.5) and deques (23.2.2), fast random access to list elements is not supported, but many algorithms only need sequential access anyway.

```
namespace std {
 template <class T, class Allocator = allocator<T> >
 class list {
 public:
  // 23.2.3.1 types:
                                                          reference;
   typedef typename Allocator::reference
   typedef typename Allocator::const_reference constypedef implementation defined iterator;
                                                          const_reference;
    typedef implementation defined
                                                   const_iterator;
    typedef typename Allocator::size_type
                                                      size_type;
    typedef typename Allocator::difference_type
                                                          difference_type;
    typedef T value_type;
    typedef Allocator allocator_type;
    typedef reverse_bidirectional_iterator<iterator, value_type,
                reference, difference_type>
                                                         reverse_iterator;
    typedef reverse_bidirectional_iterator<const_iterator, value_type,
                 const_reference, difference_type>
                                                         const_reverse_iterator;
  // 23.2.3.2 construct/copy/destroy:
    explicit list(const Allocator& = Allocator());
    explicit list(size_type n, const T& value = T(),
                  const Allocator& = Allocator());
    template <class InputIterator>
      list(InputIterator first, InputIterator last,
           const Allocator& = Allocator());
   list(const list<T,Allocator>& x);
   ~list();
    list<T,Allocator>& operator=(const list<T,Allocator>& x);
    template <class InputIterator>
      void assign(InputIterator first, InputIterator last);
   template <class Size, class T>
     void assign(Size n, const T& t = T());
   allocator_type get_allocator() const;
```

```
// 23.2.3.3 iterators:
 const_iterator begin();
begin();
begin() const;
iterator end();
 reverse_iterator end() const;

const reverse
 const_reverse_iterator rbegin() const;
 reverse_iterator rend();
 const_reverse_iterator rend() const;
// 23.2.3.4 capacity:
 bool empty() const;
 size_type size() const;
 size_type max_size() const;
 void resize(size_type sz, T c = T());
// element access:
 reference front();
 const_reference front() const;
 reference back();
 const_reference back() const;
// 23.2.3.6 modifiers:
 void push_front(const T& x);
 void pop_front();
 void push_back(const T& x);
 void pop_back();
 iterator insert(iterator position, const T\&x = T());
         insert(iterator position, size_type n, const T& x);
 template <class InputIterator>
   void insert(iterator position, InputIterator first,
                InputIterator last);
 iterator erase(iterator position);
 iterator erase(iterator position, iterator last);
 void swap(list<T,Allocator>&);
 void clear();
// 23.2.3.7 list operations:
 void splice(iterator position, list<T,Allocator>& x);
 void splice(iterator position, list<T,Allocator>& x, iterator i);
 void splice(iterator position, list<T,Allocator>& x, iterator first,
              iterator last);
 void remove(const T& value);
  template <class Predicate> void remove_if(Predicate pred);
 void unique();
  template <class BinaryPredicate> void unique(BinaryPredicate binary_pred);
 void merge(list<T,Allocator>& x);
 template <class Compare> void merge(list<T,Allocator>& x, Compare comp);
 template <class Compare> void sort(Compare comp);
 void reverse();
};
```

```
template <class T, class Allocator>
   bool operator==(const list<T,Allocator>& x, const list<T,Allocator>& y);
  template <class T, class Allocator>
   bool operator< (const list<T,Allocator>& x, const list<T,Allocator>& y);
  // specialized algorithms:
  template <class T, class Allocator>
    void swap(list<T,Allocator>& x, list<T,Allocator>& y);
23.2.3.1 list types
                                                                         [lib.list.types]
23.2.3.2 list constructors, copy, and assignment
                                                                          [lib.list.cons]
template <class InputIterator>
  void assign(InputIterator first, InputIterator last);
Effects:
```

```
erase(begin(), end());
 insert(begin(), first, last);
template <class Size, class T> void assign(Size n, const T& t = T());
```

Effects:

```
erase(begin(), end());
insert(begin(), n, t);
```

23.2.3.3 list iterator support

[lib.list.iterators]

23.2.3.4 list capacity

[lib.list.capacity]

void resize(size_type sz, T c = T());

Effects:

```
if (sz > size())
  insert(end(), sz-size(), c);
else if (sz < size())</pre>
  erase(begin()+sz, s.end());
else
  ; // do nothing
```

23.2.3.5 list element access

[lib.list.access]

23.2.3.6 list modifiers

[lib.list.modifiers]

```
iterator insert(iterator position, const T\& x = T());
        insert(iterator position, size_type n, const T& x);
template <class InputIterator>
 void insert(iterator position, InputIterator first,
              InputIterator last);
```

Notes: Does not affect the validity of iterators and references.

Complexity: Insertion of a single element into a list takes constant time and exactly one call to the copy constructor of T. Insertion of multiple elements into a list is linear in the number of elements inserted, and the number of calls to the copy constructor of T is exactly equal to the number of elements inserted.

```
iterator erase(iterator position);
iterator erase(iterator first, iterator last);
```

Effects: Invalidates only the iterators and references to the erased elements.

Complexity: Erasing a single element is a constant time operation with a single call to the destructor of T. Erasing a range in a list is linear time in the size of the range and the number of calls to the destructor of type T is exactly equal to the size of the range.

23.2.3.7 list operations

[lib.list.ops]

- 1 Since lists allow fast insertion and erasing from the middle of a list, certain operations are provided specifically for them.
- 2 list provides three splice operations that destructively move elements from one list to another.

```
void splice(iterator position, list<T,Allocator>& x);
```

Requires: &x != this.

Effects: Inserts the contents of x before position and x becomes empty.

Complexity: Constant time.

```
void splice(iterator position, list<T,Allocator>& x, iterator i);
```

Effects: Inserts an element pointed to by i from list x before position and removes the element from x. The result is unchanged if position == i or position == ++i.

Requires: i is a valid dereferenceable iterator of x.

Complexity: Constant time.

Effects: Inserts elements in the range [first, last) before position and removes the elements from x.

Requires: [first, last) is a valid range in x. The result is undefined if position is an iterator in the range [first, last).

Complexity: Constant time if &x == this; otherwise, linear time.

```
void remove(const T& value);
template <class Predicate> void remove_if(Predicate pred);
```

Effects: Erases all the elements in the list referred by a list iterator i for which the following conditions hold: *i == value, pred(*i) == true.

Notes: Stable: the relative order of the elements that are not removed is the same as their relative order in the original list.

Complexity: Exactly size() applications of the corresponding predicate.

```
void unique();
template <class BinaryPredicate> void unique(BinaryPredicate binary_pred);
```

Effects: Erases all but the first element from every consecutive group of equal elements in the list.

Complexity: Exactly size() - 1 applications of the corresponding binary predicate.

```
\label{eq:compare} \begin{tabular}{ll} void & merge(list<T,Allocator>\&~x); \\ template <class Compare> void merge(list<T,Allocator>\&~x, Compare~comp); \\ \end{tabular}
```

Requires: comp defines a strict weak ordering (25.3), and the list and the argument list are both sorted according to this ordering.

Effects: Merges the argument list into the list.

Notes: Stable: for equivalent elements in the two lists, the elements from the list always precede the elements from the argument list. x is empty after the merge.

```
Complexity: At most size() + x.size() - 1 comparisons.
```

```
void reverse();
```

Effects: Reverses the order of the elements in the list.

DRAFT: 28 May 1996

```
Complexity: Linear time.
```

```
void sort();
template <class Compare> void sort(Compare comp);
```

Requires: operator< (for the first version, or *comp* (for the second version) defines a strict weak ordering (25.3).

Effects: Sorts the list according to the operator or a Compare function object.

Notes: Stable: the relative order of the equivalent elements is preserved. **Complexity:** Approximately NlogN comparisons, where N == size().

23.2.3.8 list specialized algorithms

[lib.list.special]

```
template <class T, class Allocator>
  void swap(list<T,Allocator>& x, list<T,Allocator>& y);
Effects:
```

23.2.4 Container adapters

x.swap(y);

1

[lib.container.adapters]

23.2.4.1 Template class queue

[lib.queue]

Any sequence supporting operations front(), back(), push_back() and pop_front() can be used to instantiate queue. In particular, list (23.2.3) and deque (23.2.2) can be used.

```
nmespace std {
 template <class T, class Container = deque<T>,
           class Allocator = allocator<T> >
 class queue {
 public:
   typedef typename Container::value_type value_type;
   typedef typename Container::size_type size_type;
   typedef Allocator allocator_type;
 protected:
   Container c;
 public:
   explicit queue(const Allocator& = Allocator());
   allocator_type get_allocator() const;
   bool
            empty() const
                                       { return c.empty(); }
   size_type size() const
value_type& front()
                                       { return c.size(); }
                                       { return c.front(); }
   const value_type& front() const { return c.front(); }
   value_type& back()
                                       { return c.back(); }
   const value_type& back() const
                                       { return c.back(); }
   void push(const value_type& x)
                                       { c.push_back(x); }
                                       { c.pop_front(); }
   void pop()
  };
  template <class T, class Container, class Allocator>
   bool operator==(const queue<T, Container, Allocator>& x,
                   const queue<T, Container, Allocator>& y);
  template <class T, class Container, class Allocator>
   bool operator< (const queue<T, Container, Allocator>& x,
                   const queue<T, Container, Allocator>& y);
operator==
```

```
Returns: x.c == y.c.
    operator<
Returns: x.c < y.c.</pre>
```

1

23.2.4.2 Template class priority queue

[lib.priority.queue]

Any sequence with random access iterator and supporting operations front(), push_back() and pop_back() can be used to instantiate priority_queue. In particular, vector (23.2.5) and deque (23.2.2) can be used. Instantiating priority_queue also involves supplying a function or function object for making priority comparisons; the library assumes that the function or function object defines a strict weak ordering (25.3).

```
namespace std {
 template <class T, class Container = vector<T>,
           class Compare = less<Container::value_type>,
           class Allocator = allocator<T> >
 class priority_queue {
 public:
   typedef typename Container::value_type value_type;
   typedef typename Container::size_type size_type;
   typedef Allocator allocator_type;
 protected:
   Container c;
   Compare comp;
 public:
   explicit priority_queue(const Compare& x = Compare(),
                          const Allocator& = Allocator());
   template <class InputIterator>
     priority_queue(InputIterator first, InputIterator last,
                    const Compare& x = Compare());
   allocator_type get_allocator() const;
             empty() const
                                  { return c.empty(); }
   size_type size() const { return c.size(); }
   const value_type& top() const { return c.front(); }
   void push(const value_type& x);
   void pop();
 };
  // no equality is provided
```

23.2.4.2.1 priority_queue constructors

[lib.priqueue.cons]

```
priority_queue(const Compare& x = Compare());

Requires: x defines a strict weak ordering (25.3).

Effects: Initializes comp with x.

template <class InputIterator>
    priority_queue(InputIterator first, InputIterator last, const Compare& x = Compare());

Requires: x defines a strict weak ordering (25.3).

Effects:
    : c(first, last), comp(x) {
        make_heap(c.begin(), c.end(), comp);
    }
```

23.2.4.2.2 priority_queue members

[lib.priqueue.members]

23.2.4.3 Template class stack

1

[lib.stack]

Any sequence supporting operations back(), push_back() and pop_back() can be used to instantiate stack. In particular, vector (23.2.5), list (23.2.3) and deque (23.2.2) can be used.

```
namespace std {
 template <class T, class Container = deque<T>,
           class Allocator = allocator<T> >
 class stack {
 public:
   typedef typename Container::value_type value_type;
   typedef typename Container::size_type size_type;
   typedef Allocator allocator_type;
 protected:
   Container c;
 public:
   explicit stack(const Allocator& = Allocator());
   allocator_type get_allocator() const;
   bool
            empty() const
                                       { return c.empty(); }
   size_type size() const
                                       { return c.size(); }
   value_type& top()
                                       { return c.back(); }
   const value_type& top() const
                                       { return c.back(); }
   void push(const value_type& x)
                                       { c.push_back(x); }
                                        { c.pop_back(); }
   void pop()
 };
 template <class T, class Container, class Allocator>
   bool operator == (const stack < T, Container, Allocator > & x,
                   const stack<T, Container, Allocator>& y);
 template <class T, class Container, class Allocator>
   bool operator< (const stack<T, Container, Allocator>& x,
                   const stack<T, Container, Allocator>& y);
}
operator ==
Returns: x.c == y.c. operator<
Returns: x.c < y.c.
```

23.2.5 Template class vector

[lib.vector]

A vector is a kind of sequence that supports random access iterators. In addition, it supports (amortized) constant time insert and erase operations at the end; insert and erase in the middle take linear time. Storage management is handled automatically, though hints can be given to improve efficiency.

```
namespace std {
                                                                          1
 template <class T, class Allocator = allocator<T> >
 class vector {
 public:
 // 23.2.5.1 types:
   const_reference;
   typedef implementation defined
                                              const_iterator;
   typedef typename Allocator::difference_type difference_type;
   typedef T value_type;
   typedef Allocator allocator_type;
   typedef reverse_iterator<iterator, value_type,
              reference, difference_type>
                                                    reverse_iterator;
   typedef reverse_iterator<const_iterator, value_type,</pre>
                                                  const_reverse_iterator;
              const_reference, difference_type>
 // 23.2.5.2 construct/copy/destroy:
   explicit vector(const Allocator& = Allocator());
   explicit vector(size_type n, const T& value = T(),
      const Allocator& = Allocator());
   template <class InputIterator>
     vector(InputIterator first, InputIterator last,
       const Allocator& = Allocator());
   vector(const vector<T,Allocator>& x);
  ~vector();
   vector<T,Allocator>& operator=(const vector<T,Allocator>& x);
   template <class InputIterator>
     void assign(InputIterator first, InputIterator last);
   template <class Size, class T> void assign(Size n, const T& t = T());
   allocator_type get_allocator() const;
 // 23.2.5.3 iterators:
   const_reverse_iterator rbegin() const;
   reverse_iterator rend();
   const_reverse_iterator rend() const;
 // 23.2.5.4 capacity:
   size_type size() const;
   size_type max_size() const;
   void resize(size_type sz, T c = T());
   size_type capacity() const;
   bool empty() const;
   void
          reserve(size_type n);
 // 23.2.5.5 element access:
   reference operator[](size_type n);
   const_reference operator[](size_type n) const;
   const_reference at(size_type n) const;
   reference at(size_type n);
reference front();
   const_reference front() const;
   reference back();
   const_reference back() const;
```

```
// 23.2.5.6 modifiers:
 void push_back(const T& x);
 void pop_back();
 iterator insert(iterator position, const T& x = T());
         insert(iterator position, size_type n, const T& x);
 template <class InputIterator>
     void insert(iterator position, InputIterator first, InputIterator last);
 iterator erase(iterator position);
 iterator erase(iterator first, iterator last);
 void swap(vector<T,Allocator>&);
 void clear();
};
template <class T, class Allocator>
 bool operator==(const vector<T,Allocator>& x, const vector<T,Allocator>& y);
template <class T, class Allocator>
 bool operator< (const vector<T,Allocator>& x, const vector<T,Allocator>& y);
// specialized algorithms:
template <class T, class Allocator>
 void swap(vector<T,Allocator>& x, vector<T,Allocator>& y);
```

23.2.5.1 vector types

insert(begin(), n, t);

[lib.vector.types]

23.2.5.2 vector constructors, copy, and assignment

[lib.vector.cons]

Complexity: The constructor template <class InputIterator> vector(InputIterator first, InputIterator last) makes only N calls to the copy constructor of T (where N is the distance between first and last) and no reallocations if iterators first and last are of forward, bidirectional, or random access categories. It does at most 2N calls to the copy constructor of T and logN reallocations if they are just input iterators, since it is impossible to determine the distance between first and last and then do copying.

```
template <class InputIterator>
  void assign(InputIterator first, InputIterator last);

Effects:
  erase(begin(), end());
  insert(begin(), first, last);

template <class Size, class T> void assign(Size n, const T& t = T());

Effects:
  erase(begin(), end());
```

DRAFT: 28 May 1996

23.2.5.3 vector iterator support

[lib.vector.iterators]

23.2.5.4 vector capacity

[lib.vector.capacity]

```
size_type capacity() const;
```

Returns: The size of the allocated storage in the vector.

```
void reserve(size_type n);
```

Effects: A directive that informs a vector of a planned change in size, so that it can manage the storage allocation accordingly. After reserve(), capacity() is greater or equal to the argument of reserve if reallocation happens; and equal to the previous value of capacity() otherwise. Reallocation happens at this point if and only if the current capacity is less than the argument of reserve().

Complexity: It does not change the size of the sequence and takes at most linear time in the size of the sequence.

Notes: Reallocation invalidates all the references, pointers, and iterators referring to the elements in the sequence. It is guaranteed that no reallocation takes place during the insertions that happen after reserve() takes place till the time when the size of the vector reaches the size specified by reserve().

```
void resize(size_type sz, T c = T());
```

Effects:

```
if (sz > size())
  insert(end(), sz-size(), c);
else if (sz < size())
  erase(begin()+sz, s.end());
else
  ; // do nothing</pre>
```

23.2.5.5 vector element access

[lib.vector.access]

23.2.5.6 vector modifiers

[lib.vector.modifiers]

```
iterator insert(iterator position, const T& x = T());
void    insert(iterator position, size_type n, const T& x);
template <class InputIterator>
    void insert(iterator position, InputIterator first, InputIterator last);
```

Notes: Causes reallocation if the new size is greater than the old capacity. If no reallocation happens, all the iterators and references before the insertion point remain valid.

Complexity: Inserting a single element into a vector is linear in the distance from the insertion point to the end of the vector.

The amortized complexity over the lifetime of a vector of inserting a single element at its end is constant. Insertion of multiple elements into a vector with a single call of the insert member function is linear in the sum of the number of elements plus the distance to the end of the vector. ²¹⁵⁾

```
iterator erase(iterator position);
iterator erase(iterator first, iterator last);
```

Effects: Invalidates all the iterators and references after the point of the erase.

Complexity: The destructor of T is called the number of times equal to the number of the elements erased, but the assignment operator of T is called the number of times equal to the number of elements in the vector after the erased elements.

²¹⁵⁾ In other words, it is much faster to insert many elements into the middle of a vector at once than to do the insertion one at a time. The insert template member function preallocates enough storage for the insertion if the iterators first and last are of forward, bidirectional or random access category. Otherwise, it does insert elements one by one and should not be used for inserting into the middle of vectors.

23.2.5.7 vector specialized algorithms

[lib.vector.special]

```
template <class T, class Allocator>
  void swap(vector<T,Allocator>& x, vector<T,Allocator>& y);
```

Effects:

```
x.swap(y);
```

23.2.6 Class vector<bool>

[lib.vector.bool]

To optimize space allocation, a specialization of vector for bool elements is provided: 216)

```
namespace std {
 template <class Allocator = allocator<T> >
 class vector<bool, Allocator> {
 public:
  // types:
    typedef const reference const_reference;
   typedef implementation defined
                                                       iterator;
    typedef implementation defined
                                                       const_iterator;
    typedef typename Allocator::size_type size_type;
    typedef typename Allocator::difference_type difference_type;
    typedef bool value_type;
    typedef Allocator allocator_type;
    typedef reverse_iterator<iterator, value_type,
                reference, difference_type>
                                                          reverse_iterator;
    typedef reverse_iterator<const_iterator, value_type,</pre>
                 const_reference, difference_type>
                                                        const_reverse_iterator;
  // bit reference:
    class reference {
    friend class vector;
    reference();
   public:
     ~reference();
     operator bool() const;
     reference& operator=(const bool x);
     void flip();
                   // flips the bit
   };
  // construct/copy/destroy:
    explicit vector(const Allocator& = Allocator());
   explicit vector(size_type n, const bool& value = bool(),
                   const Allocator& = Allocator());
    template <class InputIterator>
     vector(InputIterator first, InputIterator last,
        const Allocator& = Allocator());
   vector(const vector<bool,Allocator>& x);
   ~vector();
   vector<bool,Allocator>& operator=(const vector<bool,Allocator>& x);
   template <class InputIterator>
     void assign(InputIterator first, InputIterator last);
   template <class Size, class T> void assign(Size n, const T& t = T());
   allocator_type get_allocator() const;
```

An implementation is expected to provide specializations of vector
bool> for all supported memory models.

2

```
// iterators:
 iterator
                       begin();
                   begin() const;
 const_iterator
                       end();
 iterator
 reverse_iterator end() const;

const reverse
 const_reverse_iterator rbegin() const;
 reverse_iterator rend();
 const_reverse_iterator rend() const;
// capacity:
 size_type size() const;
 size_type max_size() const;
 void resize(size_type sz, bool c = false);
 size_type capacity() const;
 bool empty() const;
 void
          reserve(size_type n);
// element access:
 reference operator[](size_type n);
 const_reference operator[](size_type n) const;
 const_reference at(size_type n) const;
 reference at(size_type n);
reference front();
 const_reference front() const;
 reference back();
 const_reference back() const;
// modifiers:
 void push_back(const bool& x);
 void pop_back();
 iterator insert(iterator position, const bool& x = bool());
 void insert (iterator position, size_type n, const bool& x);
 template <class InputIterator>
     void insert (iterator position, InputIterator first, InputIterator last);
 iterator erase(iterator position);
 iterator erase(iterator first, iterator last);
 void swap(vector<bool,Allocator>&);
 static void swap(reference x, reference y);
 void flip();
                    // flips all bits
 void clear();
};
template <class Allocator>
 bool operator==(const vector<bool,Allocator>& x,
                 const vector<bool,Allocator>& y);
template <class Allocator>
 bool operator< (const vector<br/>bool,Allocator>& \mathbf{x},
                 const vector<bool,Allocator>& y);
// specialized algorithms:
template <class Allocator>
 void swap(vector<bool,Allocator>& x, vector<bool,Allocator>& y);
```

reference is a class that simulates the behavior of references of a single bit in vector
bool>.

23.3 Associative containers

[lib.associative]

1

1 Headers <map> and <set>:

Header <map> synopsis

```
#include <memory>
                       // for allocator
#include <utility>
                       // for pair
#include <functional> // for less
namespace std {
 template <class Key, class T, class Compare = less<Key>,
            class Allocator = allocator<T> >
    class map;
  template <class Key, class T, class Compare, class Allocator>
   bool operator == (const map < Key, T, Compare, Allocator > & x,
                   const map<Key,T,Compare,Allocator>& y);
  template <class Key, class T, class Compare, class Allocator>
   bool operator< (const map<Key,T,Compare,Allocator>& x,
                    const map<Key,T,Compare,Allocator>& y);
  template <class Key, class T, class Compare, class Allocator>
   void swap(map<Key,T,Compare,Allocator>& x,
             map<Key,T,Compare,Allocator>& y);
  template <class Key, class T, class Compare = less<Key>,
            class Allocator = allocator<T> >
   class multimap;
  template <class Key, class T, class Compare, class Allocator>
   bool operator==(const multimap<Key,T,Compare,Allocator>& x,
                   const multimap<Key,T,Compare,Allocator>& y);
  template <class Key, class T, class Compare, class Allocator>
   bool operator< (const multimap<Key,T,Compare,Allocator>& x,
                    const multimap<Key,T,Compare,Allocator>& y);
  template <class Key, class T, class Compare, class Allocator>
   void swap(multimap<Key,T,Compare,Allocator>& x,
             multimap<Key,T,Compare,Allocator>& y);
}
```

Header <set> synopsis

```
// for allocator
#include <memory>
#include <utility>
                      // for pair
#include <functional> // for less
namespace std {
 template <class Key, class Compare = less<Key>,
           class Allocator = allocator<T> >
   class set;
 template <class Key, class Compare, class Allocator>
   bool operator==(const set<Key,Compare,Allocator>& x,
                    const set<Key,Compare,Allocator>& y);
 template <class Key, class Compare, class Allocator>
   bool operator< (const set<Key,Compare,Allocator>& x,
                    const set<Key,Compare,Allocator>& y);
  template <class Key, class Compare, class Allocator>
    void swap(set<Key,Compare,Allocator>& x,
              set<Key,Compare,Allocator>& y);
```

23.3.1 Template class map

[lib.map]

A map is a kind of associative container that supports unique keys (contains at most one of each key value) and provides for fast retrieval of values of another type T based on the keys. Map supports bidirectional iterators.

Box 76

1

Change: N0845 specified adding a "typedef T referent_type" to map<>. However, it already has "typedef T mapped type". Hence, referent type has not been added.

```
namespace std {
 template <class Key, class T, class Compare = less<Key>,
           class Allocator = allocator<T> >
 class map {
 public:
  // 23.3.1.1 types:
   typedef Key
                               key_type;
   typedef T
                              mapped_type;
   typedef pair<const Key, T> value_type;
   typedef Compare
                              key_compare;
   typedef Allocator
                              allocator_type;
   typedef typename Allocator::reference
                                                          reference;
   typedef typename Allocator::const_reference
                                                          const_reference;
   typedef implementation defined
                                                    iterator;
   typedef implementation defined
                                                    const_iterator;
    typedef typename Allocator::size_type
                                                          size_type;
    typedef typename Allocator::difference_type
                                                          difference_type;
    typedef reverse_iterator<iterator, value_type,
                 reference, difference_type>
                                                          reverse_iterator;
    typedef reverse_iterator<const_iterator, value_type,</pre>
                const_reference, difference_type> const_reverse_iterator;
   class value_compare
      : public binary_function<value_type,value_type,bool> {
   friend class map;
   protected:
     Compare comp;
     value_compare(Compare c) : comp(c) {}
     bool operator()(const value_type& x, const value_type& y) {
        return comp(x.first, y.first);
    };
```

```
// 23.3.1.2 construct/copy/destroy:
 explicit map(const Compare& comp = Compare(), const Allocator& = Allocator());
 template <class InputIterator>
   map(InputIterator first, InputIterator last,
       const Compare& comp = Compare(), const Allocator& = Allocator());
 map(const map<Key,T,Compare,Allocator>& x);
~map();
 map<Key,T,Compare,Allocator>&
   operator=(const map<Key,T,Compare,Allocator>& x);
// 23.3.1.3 iterators:
 const_iterator end() const;
reverse_iterator rbegin();
 const_iterator
 const_reverse_iterator rbegin() const;
 reverse_iterator rend();
 const_reverse_iterator rend() const;
// 23.3.1.4 capacity:
 bool empty() const;
 size_type size() const;
 size_type max_size() const;
// 23.3.1.5 element access:
 mapped_type& operator[](const key_type& x);
 const mapped_type& operator[](const key_type& x) const;
// 23.3.1.6 modifiers:
 pair<iterator, bool> insert(const value_type& x);
 iterator
                     insert(iterator position, const value_type& x);
 template <class InputIterator>
   void insert(InputIterator first, InputIterator last);
         erase(iterator position);
 size_type erase(const key_type& x);
 void erase(iterator first, iterator last);
 void swap(map<Key,T,Compare,Allocator>&);
 void clear();
// 23.3.1.7 observers:
 key_compare key_comp() const;
 value_compare value_comp() const;
// 23.3.1.8 map operations:
 iterator find(const key_type& x);
 const_iterator find(const key_type& x) const;
 size_type count(const key_type& x) const;
              lower_bound(const key_type& x);
 iterator
 const_iterator lower_bound(const key_type& x) const;
 iterator upper_bound(const key_type& x);
 const_iterator upper_bound(const key_type& x) const;
 pair<iterator,iterator>
                                   equal_range(const key_type& x);
 pair<const_iterator,const_iterator> equal_range(const key_type& x) const;
};
```

```
template <class Key, class T, class Compare, class Allocator>
    bool operator==(const map<Key,T,Compare,Allocator>& x,
                     const map<Key,T,Compare,Allocator>& y);
  template <class Key, class T, class Compare, class Allocator>
    bool operator< (const map<Key,T,Compare,Allocator>& x,
                     const map<Key,T,Compare,Allocator>& y);
  // specialized algorithms:
  template <class Key, class T, class Compare, class Allocator>
    void swap(map<Key,T,Compare,Allocator>& x,
               map<Key,T,Compare,Allocator>& y);
}
23.3.1.1 map types
                                                                          [lib.map.types]
23.3.1.2 map constructors, copy, and assignment
                                                                           [lib.map.cons]
                                                                       [lib.map.iterators]
23.3.1.3 map iterator support
23.3.1.4 map capacity
                                                                        [lib.map.capacity]
23.3.1.5 map element access
                                                                         [lib.map.access]
T& operator[](const key_type& x);
Returns: (*((insert(make\_pair(x, T()))).first)).second.
23.3.1.6 map modifiers
                                                                      [lib.map.modifiers]
23.3.1.7 map observers
                                                                      [lib.map.observers]
23.3.1.8 map operations
                                                                            [lib.map.ops]
23.3.1.9 map specialized algorithms
                                                                         [lib.map.special]
template <class Key, class T, class Compare, class Allocator>
  void swap(map<Key,T,Compare,Allocator>& x,
            map<Key,T,Compare,Allocator>& y);
Effects:
  x.swap(y);
```

23.3.2 Template class multimap

[lib.multimap]

A multimap is a kind of associative container that supports equivalent keys (possibly contains multiple copies of the same key value) and provides for fast retrieval of values of another type T based on the keys. Multimap supports bidirectional iterators.

Box 77

1

Change: N0845 specified adding a "typedef T referent_type" to multimap<>. However, it already has "typedef T mapped type". Hence, referent type has not been added.

1

```
namespace std {
 template <class Key, class T, class Compare = less<Key>,
           class Allocator = allocator<T> >
 class multimap {
 public:
  // types:
   typedef Key
                            key_type;
   typedef T
                            mapped_type;
   typedef pair<const Key,T> value_type;
   typedef Compare key_compare;
   typedef Allocator
                           allocator_type;
   class value_compare
     : public binary_function<value_type,value_type,bool> {
   friend class multimap;
   protected:
     Compare comp;
     value_compare(Compare c) : comp(c) {}
   public:
     bool operator()(const value_type& x, const value_type& y) {
       return comp(x.first, y.first);
   };
   typedef typename Allocator::reference
                                                       reference;
   typedef typename Allocator::const_reference
                                                       const_reference;
   typedef implementation defined
                                                 iterator;
   typedef implementation defined
                                                const_iterator;
   typedef typename Allocator::size_type
                                                    size_type;
   typedef typename Allocator::difference_type
                                                      difference_type;
   typedef reverse_iterator<iterator, value_type,</pre>
                reference, difference_type>
                                                      reverse_iterator;
    typedef reverse_iterator<const_iterator, value_type,</pre>
                const_reference, difference_type> const_reverse_iterator;
  // construct/copy/destroy:
    explicit multimap(const Compare& comp = Compare(),
                     const Allocator& = Allocator());
   template <class InputIterator>
     multimap(InputIterator first, InputIterator last,
              const Compare& comp = Compare(), const Allocator& = Allocator());
   multimap(const multimap<Key,T,Compare,Allocator>& x);
   ~multimap();
   multimap<Key,T,Compare,Allocator>&
     operator=(const multimap<Key,T,Compare,Allocator>& x);
   allocator_type get_allocator() const;
  // iterators:
   iterator
                         begin();
                     begin() const;
   const_iterator
                         end();
   iterator
   const_iterator end() const;
reverse_iterator rbegin();
   const_iterator
   const_reverse_iterator rbegin() const;
   reverse_iterator rend();
   const_reverse_iterator rend() const;
```

```
// capacity:
   bool
                max_size() const;
   size_type
 // modifiers:
   iterator insert(const value_type& x);
   iterator insert(iterator position, const value_type& x);
   template <class InputIterator>
     void insert(InputIterator first, InputIterator last);
            erase(iterator position);
   size_type erase(const key_type& x);
   void erase(iterator first, iterator last);
   void swap(multimap<Key,T,Compare,Allocator>&);
   void clear();
  // observers:
   key_compare
                  key_comp() const;
   value_compare value_comp() const;
 // map operations:
   iterator find(const key_type& x);
   const_iterator find(const key_type& x) const;
   size_type count(const key_type& x) const;
   iterator
                 lower_bound(const key_type& x);
   const_iterator lower_bound(const key_type& x) const;
   iterator upper_bound(const key_type& x);
   const_iterator upper_bound(const key_type& x) const;
   pair<iterator,iterator>
                                      equal_range(const key_type& x);
   pair<const_iterator,const_iterator> equal_range(const key_type& x) const;
 };
 template <class Key, class T, class Compare, class Allocator>
   bool operator == (const multimap < Key, T, Compare, Allocator > & x,
                   const multimap<Key,T,Compare,Allocator>& y);
 template <class Key, class T, class Compare, class Allocator>
   bool operator< (const multimap<Key,T,Compare,Allocator>& x,
                   const multimap<Key,T,Compare,Allocator>& y);
 // specialized algorithms:
 template <class Key, class T, class Compare, class Allocator>
   void swap(multimap<Key,T,Compare,Allocator>& x,
             multimap<Key,T,Compare,Allocator>& y);
}
23.3.2.1 multimap specialized algorithms
```

[lib.multimap.special]

```
template <class Key, class T, class Compare, class Allocator>
 void swap(multimap<Key,T,Compare,Allocator>& x,
           multimap<Key,T,Compare,Allocator>& y);
```

Effects:

```
x.swap(y);
```

23.3.3 Template class set

[lib.set]

A set is a kind of associative container that supports unique keys (contains at most one of each key value) and provides for fast retrieval of the keys themselves. Set supports bidirectional iterators.

```
namespace std {
 template <class Key, class Compare = less<Key>,
           class Allocator = allocator<T> >
 class set {
 public:
 // 23.3.3.1 types:
   typedef Key key_type;
   typedef Key value_type;
   typedef Compare key_compare;
   typedef Compare value_compare;
   typedef Allocator allocator_type;
   typedef typename Allocator::reference reference;
   typedef typename Allocator::const_reference const_reference;
   typedef typename Allocator::size_type size_type;
   typedef typename Allocator::difference_type difference_type;
   typedef reverse_iterator<iterator, value_type,
     reference, difference_type>
                                            reverse_iterator;
   typedef reverse_iterator<const_iterator, value_type,
                                                                            I
     const_reference, difference_type>
                                           const_reverse_iterator;
 // 23.3.3.2 construct/copy/destroy:
   explicit set(const Compare& comp = Compare(), const Allocator& = Allocator());
   template <class InputIterator>
     set(InputIterator first, InputIterator last,
         const Compare& comp = Compare(), const Allocator& = Allocator());
   set(const set<Key,Compare,Allocator>& x);
  ~set();
   set<Key,Compare,Allocator>& operator=(const set<Key,Compare,Allocator>& x);
   allocator_type get_allocator() const;
 // 23.3.3.3 iterators:
   const_iterator end() const;
reverse_iterator rbegin();
   const_reverse_iterator rbegin() const;
   reverse_iterator rend();
   const_reverse_iterator rend() const;
 // 23.3.3.4 capacity:
   bool
          empty() const;
               size() const;
   size_type
   size_type max_size() const;
 // 23.3.3.5 modifiers:
   pair<iterator,bool> insert(const value_type& x);
                       insert(iterator position, const value_type& x);
   template <class InputIterator>
       void insert(InputIterator first, InputIterator last);
```

```
void
             erase(iterator position);
    size_type erase(const key_type& x);
    void erase(iterator first, iterator last);
    void swap(set<Key,Compare,Allocator>&);
    void clear();
  // 23.3.3.6 observers:
    key_compare key_comp() const;
    value_compare value_comp() const;
  // 23.3.3.7 set operations:
    iterator find(const key_type& x) const;
    size_type count(const key_type& x) const;
    iterator lower_bound(const key_type& x) const;
    iterator upper_bound(const key_type& x) const;
    pair<iterator,iterator> equal_range(const key_type& x) const;
  template <class Key, class Compare, class Allocator>
    bool operator==(const set<Key,Compare,Allocator>& x,
                     const set<Key,Compare,Allocator>& y);
  template <class Key, class Compare, class Allocator>
    bool operator< (const set<Key,Compare,Allocator>& x,
                    const set<Key,Compare,Allocator>& y);
  // specialized algorithms:
  template <class Key, class Compare, class Allocator>
    void swap(set<Key,Compare,Allocator>& x,
              set<Key,Compare,Allocator>& y);
}
23.3.3.1 set types
                                                                          [lib.set.types]
23.3.3.2 set constructors, copy, and assignment
                                                                          [lib.set.cons]
23.3.3.3 set iterator support
                                                                       [lib.set.iterators]
23.3.3.4 set capacity
                                                                       [lib.set.capacity]
23.3.3.5 set modifiers
                                                                      [lib.set.modifiers]
23.3.3.6 set observers
                                                                      [lib.set.observers]
23.3.3.7 set operations
                                                                           [lib.set.ops]
23.3.3.8 set specialized algorithms
                                                                        [lib.set.special]
template <class Key, class Compare, class Allocator>
  void swap(set<Key,Compare,Allocator>& x,
            set<Key,Compare,Allocator>& y);
Effects:
  x.swap(y);
```

23.3.4 Template class multiset

[lib.multiset]

A multiset is a kind of associative container that supports equivalent keys (possibly contains multiple copies of the same key value) and provides for fast retrieval of the keys themselves. Multiset supports bidirectional iterators.

```
namespace std {
  template <class Key, class Compare = less<Key>,
           class Allocator = allocator<T> >
 class multiset {
 public:
  // types:
   typedef Key
                 key_type;
   typedef Key value_type;
   typedef Compare key_compare;
   typedef Compare value_compare;
   typedef Allocator allocator_type;
   typedef typename Allocator::reference reference;
   typedef typename Allocator::const_reference const_reference;
   typedef typename Allocator::difference_type difference_type;
   typedef reverse_iterator<iterator, value_type,</pre>
     reference, difference_type>
                                              reverse_iterator;
   typedef reverse_iterator<const_iterator, value_type,</pre>
     const_reference, difference_type> const_reverse_iterator;
  // construct/copy/destroy:
   explicit multiset(const Compare& comp = Compare(),
                     const Allocator& = Allocator());
   template <class InputIterator>
     multiset(InputIterator first, InputIterator last,
              const Compare& comp = Compare(), const Allocator& = Allocator());
   multiset(const multiset<Key,Compare,Allocator>& x);
  ~multiset();
   multiset<Key,Compare,Allocator>&
       operator=(const multiset<Key,Compare,Allocator>& x);
   allocator_type get_allocator() const;
  // iterators:
   iterator
                        begin();
   const_iterator begin() const; iterator end();
   const_iterator
   const_iterator end() const;
reverse_iterator rbegin();
   const_reverse_iterator rbegin() const;
   reverse_iterator rend();
   const_reverse_iterator rend() const;
  // capacity:
   bool empty() const;
size_type size() const;
size_type max_size() const;
  // modifiers:
    iterator insert(const value_type& x);
    iterator insert(iterator position, const value_type& x);
   template <class InputIterator>
     void insert(InputIterator first, InputIterator last);
```

```
void
            erase(iterator position);
   size_type erase(const key_type& x);
   void erase(iterator first, iterator last);
   void swap(multiset<Key,Compare,Allocator>&);
   void clear();
 // observers:
   key_compare key_comp() const;
   value_compare value_comp() const;
 // set operations:
   iterator find(const key_type& x) const;
   size_type count(const key_type& x) const;
   iterator lower_bound(const key_type& x) const;
   iterator upper_bound(const key_type& x) const;
   pair<iterator,iterator> equal_range(const key_type& x) const;
 template <class Key, class Compare, class Allocator>
   bool operator==(const multiset<Key,Compare,Allocator>& x,
                   const multiset<Key,Compare,Allocator>& y);
 template <class Key, class Compare, class Allocator>
   bool operator< (const multiset<Key,Compare,Allocator>& x,
                   const multiset<Key,Compare,Allocator>& y);
 // specialized algorithms:
 template <class Key, class Compare, class Allocator>
   void swap(multiset<Key,Compare,Allocator>& x,
             multiset<Key,Compare,Allocator>& y);
}
```

23.3.4.1 multiset specialized algorithms

[lib.multiset.special]

Effects:

```
x.swap(y);
```

24 Iterators library

[lib.iterators]

- 1 This clause describes components that C++ programs may use to perform iterations over containers (23), streams (27.6), and stream buffers (27.5).
- The following subclauses describe iterator requirements, and components for iterator primitives, predefined iterators, and stream iterators, as summarized in Table 80:

Table 80—Iterators library summary

Subclause	Header(s)
24.1 Requirements	
24.3 Iterator primitives	
24.4 Predefined iterators	<iterator></iterator>
24.5 Stream iterators	

24.1 Iterator requirements

[lib.iterator.requirements]

- Iterators are a generalization of pointers that allow a C++ program to work with different data structures (containers) in a uniform manner. To be able to construct template algorithms that work correctly and efficiently on different types of data structures, the library formalizes not just the interfaces but also the semantics and complexity assumptions of iterators. All iterators i support the expression *i, resulting in a value of some class, enumeration, or built-in type T, called the *value type* of the iterator. All iterators i for which the expression (*i).m is well-defined, support the expression i->m with the same semantics as (*i).m. For every iterator type X for which equality is defined, there is a corresponding signed integral type called the *distance type* of the iterator.
- Since iterators are an abstraction of pointers, their semantics is a generalization of most of the semantics of pointers in C++. This ensures that every template function that takes iterators works as well with regular pointers. This Standard defines five categories of iterators, according to the operations defined on them: input iterators, output iterators, forward iterators, bidirectional iterators and random access iterators, as shown in Table 81.

Table 81—Relations among iterator categories

Random access	\rightarrow Bidirectional	\rightarrow Forward	→ Input
1			\rightarrow Output

- Forward iterators satisfy all the requirements of the input and output iterators and can be used whenever either kind is specified; Bidirectional iterators also satisfy all the requirements of the forward iterators and can be used whenever a forward iterator is specified; Random access iterators also satisfy all the requirements of bidirectional iterators and can be used whenever a bidirectional iterator is specified.
- Besides its category, a forward, bidirectional, or random access iterator can also be *mutable* or *constant* depending on whether the result of the expression *i behaves as a reference or as a reference to a constant. Constant iterators do not satisfy the requirements for output iterators, and the result of the expression *i

DRAFT: 28 May 1996

(for constant iterator i) cannot be used in an expression where an lvalue is required.

- Just as a regular pointer to an array guarantees that there is a pointer value pointing past the last element of the array, so for any iterator type there is an iterator value that points past the last element of a corresponding container. These values are called *past-the-end* values. Values of an iterator i for which the expression *i is defined are called *dereferenceable*. The library never assumes that past-the-end values are dereferenceable. Iterators can also have singular values that are not associated with any container. For example, after the declaration of an uninitialized pointer x (as with int* x;), x must always be assumed to have a singular value of a pointer. Results of most expressions are undefined for singular values; the only exception is an assignment of a non-singular value to an iterator that holds a singular value. In this case the singular value is overwritten the same way as any other value. Dereferenceable and past-the-end values are always non-singular.
- An iterator j is called *reachable* from an iterator i if and only if there is a finite sequence of applications of the expression ++i that makes i == j. If j is reachable from i, they refer to the same container.
- Most of the library's algorithmic templates that operate on data structures have interfaces that use ranges. A *range* is a pair of iterators that designate the beginning and end of the computation. A range [i, i) is an empty range; in general, a range [i, j) refers to the elements in the data structure starting with the one pointed to by i and up to but not including the one pointed to by j. Range [i, j) is valid if and only if j is reachable from i. The result of the application of the algorithms in the library to invalid ranges is undefined.
- All the categories of iterators require only those functions that are realizable for a given category in constant time (amortized). Therefore, requirement tables for the iterators do not have a complexity column.
- In the following sections, a and b denote values of X, n denotes a value of the distance type Distance, u, tmp, and m denote identifiers, r denotes a value of X&, t denotes a value of value type T.

24.1.1 Input iterators

[lib.input.iterators]

- A class or a built-in type X satisfies the requirements of an input iterator for the value type T if the following expressions are valid, where U is the type of any specified member of type T, as shown in Table 82.
- In Table 82, the term *the domain of* == is used in the ordinary mathematical sense to denote the set of values over which == is (required to be) defined. This set can change over time. Each algorithm places additional requirements on the domain of == for the iterator values it uses. These requirements can be inferred from the uses that algorithm makes of == and !=. [*Example*: the call find(a,b,x) is defined only if the value of a has the property p defined as follows: b has property p and a value i has property p if (*i!=x) or if (*i!=x and ++i has property p).]

Table 82—Input iterator requirements

operation	type	semantics, pre/post-conditions	
X u(a);	X	post: u is a copy of a	
		A destructor is assumed to be present and accessible.	
u = a;	X	result: u	
		post: u is a copy of a	
a == b	convertible to bool	== is an equivalence relation over its domain.	
a != b	convertible to bool	bool(a==b) != bool(a!=b) over the domain of ==	
*a	T	pre: a is dereferenceable.	
İ		If a==b and (a,b) is in the domain of ==	
		then *a is equivalent to *b.	
a->m		pre: (*a).mis well-defined	
		Equivalent to (*a).m	
++r	X&	pre: r is dereferenceable.	
		post: r is dereferenceable or r is past-the-end.	
		post: any copies of the previous value of r are no longer	
		required either to be dereferenceable or to be in the domain	
		of ==.	
(void)r++		equivalent to (void)++r	
*r++	Т	{ T tmp = *r; ++r; return tmp; }	

[Note: For input iterators, a == b does not imply ++a == ++b. (Equality does not guarantee the substitution property or referential transparency.) Algorithms on input iterators should never attempt to pass through the same iterator twice. They should be *single pass* algorithms. *Value type T is not required to be an lvalue type*. These algorithms can be used with istreams as the source of the input data through the istream_iterator class.]

24.1.2 Output iterators

[lib.output.iterators]

A class or a built-in type X satisfies the requirements of an output iterator if the following expressions are valid, as shown in Table 83:

Table 83—Output iterator requirements

expression	return type	operational semantics	assertion/note pre/post-condition
X(a)			a = t is equivalent to
			X(a) = t.
			note: a destructor is assumed.
X u(a);			
X u = a;			
*a = t	result is not used		
++r	X&		&r == &++r.
r++	convertible to	{ X tmp = r;	
	const X&	++r;	
		return tmp; }	
*r++ = t	result is not used		

[Note: The only valid use of an operator* is on the left side of the assignment statement. Assignment through the same value of the iterator happens only once. Algorithms on output iterators should never attempt to pass through the same iterator twice. They should be single pass algorithms. Equality and inequality might not be defined. Algorithms that take output iterators can be used with ostreams as the destination for placing data through the ostream_iterator class as well as with insert iterators and insert pointers. —end note]

24.1.3 Forward iterators

[lib.forward.iterators]

A class or a built-in type X satisfies the requirements of a forward iterator if the following expressions are valid, as shown in Table 84:

Table 84—Forward iterator requirements

expression	return type	operational semantics	assertion/note pre/post-condition
X u;			note: u might have a singular
			note: a destructor is assumed.
X()			note: X() might be singular.
X(a)			a == X(a).
X u(a);		X u; u = a;	post: u == a.
X u = a;			
a == b	convertible to bool		== is an equivalence relation.
a != b	convertible to bool	!(a == b)	
r = a	X&		post: $r == a$.
*a	T&		pre: a is dereferenceable.
			a == b implies *a == *b.
			If X is mutable, $*a = t$ is valid.
a->m	U&	(*a).m	pre: (*a).m is well-defined.
++r	X&		pre: r is dereferenceable. post: r is dereferenceable or r is past-the-end.
			r == s and r is dereference- able implies ++r == ++s. &r == &++r.
r++	convertible to	{ X tmp = r;	
	const X&	++r;	
		return tmp; }	
*r++	T&		

[Note: The condition that a == b implies ++a == ++b (which is not true for input and output iterators) and the removal of the restrictions on the number of the assignments through the iterator (which applies to output iterators) allows the use of multi-pass one-directional algorithms with forward iterators. —end note]

24.1.4 Bidirectional iterators

[lib.bidirectional.iterators]

A class or a built-in type X satisfies the requirements of a bidirectional iterator if, in addition to satisfying the requirements for forward iterators, the following expressions are valid as shown in Table 85:

Table 85—Bidirectional iterator requirements (in addition to forward iterator)

expression	return type	operational semantics	assertion/note pre/post-condition
r	X&		pre: there exists s such
			that $r == ++s$.
			post: s is dereferenceable.
			(++r) == r.
			r ==s implies r
			== s.
			&r == &r.
r	convertible to	{ X tmp = r;	
	const X&	r;	
İ		<pre>return tmp; }</pre>	
*r	convertible to T		

2 [Note: Bidirectional iterators allow algorithms to move iterators backward as well as forward. —end note]

24.1.5 Random access iterators

[lib.random.access.iterators]

A class or a built-in type X satisfies the requirements of a random access iterator if, in addition to satisfying the requirements for bidirectional iterators, the following expressions are valid as shown in Table 86:

DRAFT: 28 May 1996

Table 86—Random access iterator requirements (in addition to bidirectional iterator)

expression	return type	operational semantics	assertion/note pre/post-condition
r += n	X&	<pre>{ Distance m = n; if (m >= 0) while (m) ++r; else while (m++)r; return r; }</pre>	
a + n n + a	Х	{ X tmp = a; return tmp += n; }	a + n == n + a.
r -= n	X&	return r += -n;	
a - n	X	{ X tmp = a; return tmp -= n; }	
b - a	Distance	{ <i>TBS</i> }	pre: there exists a value n of Distance such that a + n == b. b == a + (b - a).
a[n]	convertible to T	*(a + n)	
a < b	convertible to bool	b - a > 0	< is a total ordering relation
a > b	convertible to bool	b < a	> is a total ordering relation opposite to <.
a >= b	convertible to bool	!(a < b)	
a <= b	convertible to bool	!(a > b)	

24.1.6 Iterator tags [lib.iterator.tags]

To implement algorithms only in terms of iterators, it is often necessary to infer both of the value type and 1 the distance type from the iterator. To enable this task it is required that for an iterator of type Iterator iterator_trait<Iterator>::distance_type, iterator_trait<Iterator>::value_type, and iterator_trait<Iterator>::iterator_category be defined as the iterator's distance type, and iterator category. In the case of output iterator, and | iterator_trait<Iterator>::distance_type, $\verb|iterator_trait<| \verb|Iterator>:: iterator_category| are defined as void.$

2 [Example: To implement a generic reverse function, a C++ program can do the following:

template <class BidirectionalIterator>

4

```
void reverse(BidirectionalIterator first, BidirectionalIterator last) {
          iterator_trait<BidirectionalIterator>::distance_type n =
                 distance(first, last);
          --n;
          while(n > 0) {
               iterator_trait<BidirectionalIterator>::value_type tmp = *first;
               *first++ = * --last;
               *last = tmp;
               n = 2;
          }
       }
3
       —end example]
       The template iteraror_trait<Iterator> is defined as
         template<class Iterator> struct iterator_trait {
            typedef Iterator::distance_type distance_type;
           typedef Iterator::value_type value_type;
            typedef Iterator::iterator_category iterator_category;
         };
       It is specialized for pointers as
        template<class T> struct iterator trait<T*> {
         typedef ptrdiff t distance type;
         typedef T value type;
         typedef random_access_iterator_tag iterator_category;
        }; [Note: If there is an additional popinter type ___far such that the difference of two ___far is of type
       long, an implementation may define
         template<class T> struct iterator_trait<T __far*> {
           typedef ptrdiff_t distance_type;
            typedef T value_type;
           typedef random_access_iterator_tag iterator_category;
         };
       —end note]
```

- 5 It is often desirable for a template function to find out what is the most specific category of its iterator argument, so that the function can select the most efficient algorithm at compile time. To facilitate this, the library introduces category tag classes which are used as compile time tags for algorithm selection. They output_iterator_tag, input_iterator_tag, forward_iterator_tag, bidirectional_iterator_tag and random_access_iterator_tag. For every iterator of type Iterator, iterator trait<Iterator>::iterator category must be defined to be the most specific category tag that describes the iterator's behavior.
- 6 [Example: For a program-defined iterator BinaryTreeIterator, it could be included into the biderectional iterator category by specializing the iterator_traittemplate:

```
template<class T> struct iterator_trait<BinaryTreeIterator<T> > {
 typedef ptrdiff_t distance_type;
 typedef T value_type;
 typedef bidirectional_iterator_tag iterator_category;
};
```

Typically, however, it would be easier to derive BinaryTreeIterator<T> iterator<biderectional_iteraror_tag,T,ptrdiff_t>. —end example]

[Example: If evolve() is well defined for bidirectional iterators, but can be implemented more efficiently 7 for random access iterators, then the implementation is as follows:

8 [Example: If a C++ program wants to define a bidirectional iterator for some data structure containing double and such that it works on a large memory model of the implementation, it can do so with:

9 Then there is no need to specialize the iterator_trait, template. —end example]

24.2 Header <iterator> synopsis

[lib.iterator.synopsis]

```
// for ptrdiff_t
#include <cstddef>
#include <iosfwd>
                      // for istream, ostream
                      // for ios_traits
#include <ios>
#include <streambuf> // for streambuf
namespace std {
// subclause _lib.library.primitives_, primitives:
 struct input_iterator_tag {};
 struct output_iterator_tag {};
 struct forward_iterator_tag : public output_iterator_tag,
                               public input_iterator_tag {};
 struct bidirectional_iterator_tag {};
 struct random_access_iterator_tag {};
 template<class Category, class T, class Distance=ptrdiff_t> struct iterator
 template<class Iterator> struct iterator_trait;
 template<class T> struct iterator_trait<T*>;
// subclause 24.3.3, iterator operations:
 template <class InputIterator, class Distance>
   void advance(InputIterator& i, Distance n);
  template <class InputIterator>
    iterator_trait<InputIterator>::iterator_trait
   distance(InputIterator first, InputIterator last);
```

```
// subclause 24.4, predefined iterators:
 template <class BidirectionalIterator, class T, class Reference = T&,
     class Pointer = T*, class Distance = ptrdiff_t>
   class reverse_bidirectional_iterator :
     public iterator<bidirectional_iterator_tag,T,Distance>;
 template <class BidirectionalIterator, class T,
     class Reference, class Pointer, class Distance>
   bool operator==(
     const reverse_bidirectional_iterator
        <BidirectionalIterator,T,Reference,Pointer,Distance>& x,
     const reverse_bidirectional_iterator
        <BidirectionalIterator,T,Reference,Pointer,Distance>& y);
 template <class RandomAccessIterator, class T, class Reference = T&,
      class Pointer = T*, class Distance = ptrdiff_t>
   class reverse_iterator : public
      iterator<random_access_iterator_tag,T,Distance>;
 template <class RandomAccessIterator, class T, class Reference,
     class Pointer, class Distance>
   bool operator==(
     const reverse_iterator
           <RandomAccessIterator,T,Reference,Pointer,Distance>& x,
      const reverse_iterator
            <RandomAccessIterator,T,Reference,Pointer,Distance>& y);
 template <class RandomAccessIterator, class T, class Reference,
     class Pointer, class Distance>
   bool operator<(</pre>
     const reverse_iterator
           <RandomAccessIterator,T,Reference,Pointer,Distance>& x,
     const reverse_iterator
           <RandomAccessIterator,T,Reference,Pointer,Distance>& y);
 template <class RandomAccessIterator, class T, class Reference,
     class Pointer, class Distance>
   Distance operator-(
     const reverse_iterator
           <RandomAccessIterator,T,Reference,Pointer,Distance>& x,
     const reverse_iterator
           <RandomAccessIterator,T,Reference,Pointer,Distance>& y);
 template <class RandomAccessIterator, class T, class Reference,
     class Pointer, class Distance>
   reverse_iterator<RandomAccessIterator,T,Reference,Pointer,Distance>
     operator+(
       Distance n,
       const reverse_iterator
              <RandomAccessIterator,T,Reference,Pointer,Distance>& x);
 template <class Container> class back_insert_iterator;
 template <class Container>
   back_insert_iterator<Container> back_inserter(Container& x);
 template <class Container> class front_insert_iterator;
 template <class Container>
   front_insert_iterator<Container> front_inserter(Container& x);
 template <class Container> class insert_iterator;
 template <class Container, class Iterator>
    insert_iterator<Container> inserter(Container& x, Iterator i);
```

```
// subclauses 24.5, stream iterators:
 template <class T, class charT, class traits = ios_traits<charT>,
     class Distance = ptrdiff_t> class istream_iterator;
 template <class T, class Distance>
   bool operator==(const istream_iterator<T,Distance>& x,
                   const istream_iterator<T,Distance>& y);
 template <class T, class charT, class traits = ios_traits<charT> >
      class ostream_iterator;
 template<class charT, class traits = ios_traits<charT> >
   class istreambuf_iterator;
 template <class charT, class traits = ios_traits<charT> >
   bool operator==(istreambuf_iterator<charT,traits>& a,
                   istreambuf_iterator<charT,traits>& b);
 template <class charT, class traits = ios_traits<charT> >
   bool operator!=(istreambuf_iterator<charT,traits>& a,
                   istreambuf_iterator<charT,traits>& b);
 input_iterator iterator_category(const istreambuf_iterator& s);
 template <class charT, class traits = ios_char_traits<charT> >
   class ostreambuf_iterator;
 output_iterator iterator_category (const ostreambuf_iterator&);
```

Box 78

Change: Added an overloaded iterator_category applied to istreambuf_iterator to match the description in [lib.iterator.category.i]. (But see below.)

```
Box 79
Editorial Proposal The overloaded functions iterator_category() applied to
ostreambuf_iterator and istreambuf_iterator are not templates, but must be:

template <class charT, class Traits>
   input_iterator iterator_category(
      const istreambuf_iterator<charT,Traits>&);
template <class charT, class Traits>
   output_iterator iterator_category(
   const ostreambuf_iterator<charT,Traits>&);
```

24.3 Iterator primitives

1

[lib.iterator.primitives]

To simplify the task of defining the iterator_category, value_type and distance_type for user definable iterators, the library provides the following predefined classes and functions:

24.3.1 Standard iterator tags

[lib.std.iterator.tags]

24.3.2 Basic iterators DRAFT: 28 May 1996 Iterators library 24–11

24.3.2 Basic iterators

[lib.basic.iterators]

```
namespace std {
  template <class T, class Distance = ptrdiff_t>
    struct input_iterator {};
  struct output_iterator{};
  template <class T, class Distance = ptrdiff_t>
    struct forward_iterator {};
  template <class T, class Distance = ptrdiff_t>
    struct bidirectional_iterator {};
  template <class T, class Distance = ptrdiff_t>
    struct bidirectional_iterator {};
  template <class T, class Distance = ptrdiff_t>
    struct random_access_iterator {};
}
```

1 [Note: output_iterator is not a template because output iterators do not have either value type or distance type defined. —end note]

24.3.3 Iterator operations

[lib.iterator.operations]

Since only random access iterators provide + and - operators, the library provides two template functions advance and distance. These functions use + and - for random access iterators (and are, therefore, constant time for them); for input, forward and bidirectional iterators they use ++ to provide linear time implementations.

```
template <class InputIterator, class Distance>
void advance(InputIterator& i, Distance n);
```

Requires: n may be negative only for random access and bidirectional iterators.

Effects: Increments (or decrements for negative n) iterator reference i by n.

```
template<class InputIterator>
   iterator_trait<InputIterator>::distance_type
        distance(InputIterator first, InputIterator last);
```

Effects: Returns the number of times it takes to get from first to last.

Requires: last must be reachable from first.

24.4 Predefined iterators

[lib.predef.iterators]

24.4.1 Reverse iterators

[lib.reverse.iterators]

- Bidirectional and random access iterators have corresponding reverse iterator adaptors that iterate through the data structure in the opposite direction. They have the same signatures as the corresponding iterators. The fundamental relation between a reverse iterator and its corresponding iterator i is established by the identity: &*(reverse_iterator(i)) == &*(i 1).
- This mapping is dictated by the fact that while there is always a pointer past the end of an array, there might not be a valid pointer before the beginning of an array.
- The formal class parameter T of reverse iterators should be instantiated with the type that Iterator::operator* returns, which is usually a reference type. For example, to obtain a reverse iterator for int*, one should declare reverse_iterator<int*, int>. To obtain a constant reverse iterator for int*, one should declare reverse_iterator<const int*, const int>. The interface thus allows one to use reverse iterators with those iterator types for which operator* returns something other than a reference type.

Ι

1

```
24.4.1.1 Template class reverse_bidirectional_iterator
                                                                  [lib.reverse.bidir.iter]
namespace std {
  template <class BidirectionalIterator,
            class T = iterator_trait<BidirectionalIterator>::value_type&,
            class Reference = T&, class Pointer = T*,
            class Distance = ptrdiff_t>
  class reverse_bidirectional_iterator
    : public iterator<br/>bidirectional_iterator_tag,T,Distance> {
    BidirectionalIterator current;
  public:
   reverse_bidirectional_iterator();
    explicit reverse_bidirectional_iterator(BidirectionalIterator x);
    BidirectionalIterator base() const; // explicit
   Reference operator*() const;
   Pointer operator->() const;
    reverse_bidirectional_iterator& operator++();
    reverse_bidirectional_iterator operator++(int);
   reverse_bidirectional_iterator& operator--();
    reverse_bidirectional_iterator operator--(int);
  };
  template <class BidirectionalIterator, class T,
      class Reference, class Pointer, class Distance>
    bool operator==(
      const reverse_bidirectional_iterator
        <BidirectionalIterator,T,Reference,Pointer,Distance>& x,
      const reverse_bidirectional_iterator
        <BidirectionalIterator, T, Reference, Pointer, Distance>& y);
}
24.4.1.2 reverse_bidirectional_iterator operations
                                                               [lib.reverse.bidir.iter.ops]
24.4.1.2.1 reverse bidirectional iterator constructor
                                                              [lib.reverse.bidir.iter.cons]
explicit reverse bidirectional iterator(BidirectionalIterator x);
Effects: Initializes current with x.
24.4.1.2.2 Conversion
                                                              [lib.reverse.bidir.iter.conv]
BidirectionalIterator base() const; // explicit
Returns: current
24.4.1.2.3 operator*
                                                            [lib.reverse.bidir.iter.op.star]
Reference operator*() const;
Effects:
BidirectionalIterator tmp = current;
return *--tmp;
24.4.1.2.4 operator->
                                                             [lib.reverse.bidir.iter.opref]
Pointer operator->() const;
Effects:
return &(operator*());
```

```
24.4.1.2.5 operator++
                                                             [lib.reverse.bidir.iter.op++]
reverse_bidirectional_iterator& operator++();
Effects: --current;
Returns: *this
reverse_bidirectional_iterator operator++(int);
reverse_bidirectional_iterator tmp = *this;
--current;
return tmp;
24.4.1.2.6 operator--
                                                             [lib.reverse.bidir.iter.op--]
reverse_bidirectional_iterator& operator--();
Effects: ++current
Returns: *this
reverse_bidirectional_iterator operator--(int);
Effects:
reverse_bidirectional_iterator tmp = *this;
++current;
return tmp;
24.4.1.2.7 operator==
                                                            [lib.reverse.bidir.iter.op==]
template <class BidirectionalIterator, class T,
    class Reference, class Pointer, class Distance>
 bool operator==(
    const reverse_bidirectional_iterator
      <BidirectionalIterator,T,Reference,Pointer,Distance>& x,
    const reverse_bidirectional_iterator
      <BidirectionalIterator,T,Reference,Pointer,Distance>& y);
Returns: x.current == y.current.
                                                                  [lib.reverse.iterator]
24.4.1.3 Template class reverse_iterator
namespace std {
 template <class RandomAccessIterator,</pre>
            class T = iterator_trait<RandomAccessIterator>::value_type&,
            class Reference = T&, class Pointer = T*,
            class Distance = ptrdiff_t>
  class reverse_iterator :
           public iterator<random_access_iterator_tag,T,Distance> {
  protected:
   RandomAccessIterator current;
  public:
    reverse_iterator();
    explicit reverse_iterator(RandomAccessIterator x);
    RandomAccessIterator base() const;  // explicit
    Reference operator*() const;
    Pointer operator->() const;
```

```
reverse_iterator& operator++();
reverse_iterator operator--();
reverse_iterator& operator--(int);

reverse_iterator operator--(int);

reverse_iterator operator+ (Distance n) const;
reverse_iterator& operator+=(Distance n);
reverse_iterator operator- (Distance n) const;
reverse_iterator& operator-=(Distance n);
Reference operator[](Distance n) const;
};
}
```

Box 80

Corfield: Motion 34 from Monterey added const to operator[]. Now we have a const member function that returns a reference to non-const T which I think is wrong.

```
template <class RandomAccessIterator, class T,
         class Reference, class Pointer, class Distance>
 bool operator == (
   const reverse_iterator
      <RandomAccessIterator,T,Reference,Pointer,Distance>& x,
   const reverse_iterator
      <RandomAccessIterator,T,Reference,Pointer,Distance>& y);
template <class RandomAccessIterator, class T,
         class Reference, class Pointer, class Distance>
 bool operator<(</pre>
   const reverse_iterator
      <RandomAccessIterator,T,Reference,Pointer,Distance>& x,
   const reverse_iterator
      <RandomAccessIterator,T,Reference,Pointer,Distance>& y);
template <class RandomAccessIterator, class T,
         class Reference, class Pointer, class Distance>
 Distance operator-(
   const reverse_iterator
      <RandomAccessIterator,T,Reference,Pointer,Distance>& x,
   const reverse_iterator
      <RandomAccessIterator,T,Reference,Pointer,Distance>& y);
template <class RandomAccessIterator, class T,
         class Reference, class Pointer, class Distance>
 reverse_iterator
    <RandomAccessIterator,T,Reference,Pointer,Distance> operator+(
        Distance n,
        const reverse_iterator
             <RandomAccessIterator,T,Reference,Pointer,Distance>& x);
```

24.4.1.4 reverse_iterator operations

[lib.reverse.iter.ops]

24.4.1.4.1 reverse iterator constructor

[lib.reverse.iter.cons]

explicit reverse_iterator(RandomAccessIterator x);

Effects: Initializes current with x.

Returns: reverse_iterator(current-n)

24.4.1.4.8 operator+=

[lib.reverse.iter.op+=]

1

reverse_iterator& operator+=(Distance n);

Effects: current -= n;

```
Returns: *this
```

24.4.1.4.9 operator-

[lib.reverse.iter.op-]

```
reverse_iterator operator-(Distance n) const;
```

Returns: reverse_iterator(current+n)

24.4.1.4.10 operator-=

[lib.reverse.iter.op-=]

```
reverse_iterator& operator-=(Distance n);
```

Effects: current += n;

Returns: *this

24.4.1.4.11 operator[]

[lib.reverse.iter.opindex]

Reference operator[](Distance n) const;

Returns: current[-n-1]

Box 81

Corfield: Motion 34 at Monterey did not ascribe semantics to operator[] which I think was an accidental omission. I think returning a reference to non-const T is a bad thing.

24.4.1.4.12 operator==

[lib.reverse.iter.op==]

Returns: x.current == y.current

24.4.1.4.13 operator<

[lib.reverse.iter.op<]

Returns: x.current < y.current

24.4.1.4.14 operator-

[lib.reverse.iter.opdiff]

Returns: y.current - x.current

DRAFT: 28 May 1996

24.4.1.4.15 operator+=

[lib.reverse.iter.opsum]

Returns:

1

2

reverse_iterator<RandomAccessIterator,T,Reference,Pointer,Distance>(x.current - n)

24.4.2 Insert iterators

[lib.insert.iterators]

To make it possible to deal with insertion in the same way as writing into an array, a special kind of iterator adaptors, called *insert iterators*, are provided in the library. With regular iterator classes,

```
while (first != last) *result++ = *first++;
```

- causes a range [first, last) to be copied into a range starting with result. The same code with result being an insert iterator will insert corresponding elements into the container. This device allows all of the copying algorithms in the library to work in the *insert mode* instead of the regular overwrite mode.
- An insert iterator is constructed from a container and possibly one of its iterators pointing to where insertion takes place if it is neither at the beginning nor at the end of the container. Insert iterators satisfy the requirements of output iterators. operator* returns the insert iterator itself. The assignment operator=(const T& x) is defined on insert iterators to allow writing into them, it inserts x right before where the insert iterator is pointing. In other words, an insert iterator is like a cursor pointing into the container where the insertion takes place. back_insert_iterator inserts elements at the end of a container, front_insert_iterator inserts elements at the beginning of a container, and insert_iterator inserts elements where the iterator points to in a container. back_inserter, front_inserter, and inserter are three functions making the insert iterators out of a container.

24.4.2.1 Template class back_insert_iterator

[lib.back.insert.iterator]

Box 82

Change: N0845/96–0027 specified eliminating the member "iter" below, mistaking it for a typedef. It has been kept.

```
namespace std {
  template <class Container>
  class back_insert_iterator : public iterator<output_iterator_tag,void,void> {
  protected:
    Container& container;
    typename Container::iterator iter;

public:
  explicit back_insert_iterator(Container& x);
  back_insert_iterator<Container>&
    operator=(const typename Container::value_type& value);

back_insert_iterator<Container>& operator*();
  back_insert_iterator<Container>& operator++();
  back_insert_iterator<Container> operator++(int);
};
```

Template class back_insert_iterator

```
template <class Container>
   back_insert_iterator<Container> back_inserter(Container& x);
}
24.4.2.2 back_insert_iterator operations
                                                                [lib.back.insert.iter.ops]
24.4.2.2.1 back_insert_iterator constructor
                                                               [lib.back.insert.iter.cons]
explicit back_insert_iterator(Container& x);
Effects: Initializes container with x.
24.4.2.2.2 back_insert_iterator::operator=
                                                               [lib.back.insert.iter.op=]
back_insert_iterator<Container>&
  operator=(const typename Container::value_type& value);
Effects: container.push_back(value);
Returns: *this.
24.4.2.2.3 back_insert_iterator::operator*
                                                                [lib.back.insert.iter.op*]
back_insert_iterator<Container>& operator*();
Returns: *this.
                                                              [lib.back.insert.iter.op++]
24.4.2.2.4 back_insert_iterator::operator++
back_insert_iterator<Container>& operator++();
back_insert_iterator<Container> operator++(int);
Returns: *this.
24.4.2.2.5 back inserter
                                                                     [lib.back.inserter]
template <class Container>
 back_insert_iterator<Container> back_inserter(Container& x);
Returns: back_insert_iterator<Container>(x).
24.4.2.3 Template class front_insert_iterator
                                                                [lib.front.insert.iterator]
namespace std {
 template <class Container>
 class front_insert_iterator : public iterator<output_iterator_tag,void,void> {
 protected:
   Container& container;
 public:
    explicit front_insert_iterator(Container& x);
    front_insert_iterator<Container>&
      operator=(const typename Container::value_type& value);
    front_insert_iterator<Container>& operator*();
    front_insert_iterator<Container>& operator++();
    front_insert_iterator<Container> operator++(int);
  };
```

24.4.2.3.1 front_inserter

[lib.front.inserter.decl]

```
template <class Container>
front_insert_iterator<Container> front_inserter(Container& x);
```

Returns: front_insert_iterator<Container>(x).

Box 83

Glassborow: WG21-N0833R1 section 4 asks that the Returns clause be removed from the template class. The Returns clause refers to a template function I have opened a subsection lib.front.inserter.decl for this template function declaration. Similar action on clause lib.insert.iterator

24.4.2.4 front_insert_iterator operations

[lib.front.insert.iter.ops]

24.4.2.4.1 front_insert_iterator constructor

[lib.front.insert.iter.cons]

```
explicit front_insert_iterator(Container& x);
```

Effects: Initializes container with *x*.

24.4.2.4.2 front_insert_iterator::operator=

[lib.front.insert.iter.op=]

```
front_insert_iterator<Container>&
  operator=(const typename Container::value_type& value);
```

Effects: container.push_front(value);

Returns: *this.

24.4.2.4.3 front_insert_iterator::operator*

[lib.front.insert.iter.op*]

front_insert_iterator<Container>& operator*();

Returns: *this.

24.4.2.4.4 front_insert_iterator::operator++

[lib.front.insert.iter.op++]

```
front_insert_iterator<Container>& operator++();
front_insert_iterator<Container> operator++(int);
```

Returns: *this.

24.4.2.4.5 front_inserter

[lib.front.inserter]

```
template <class Container>
front_insert_iterator<Container> front_inserter(Container& x);
```

operator=(const typename Container::value_type& value);

Returns: front_insert_iterator<Container>(x).

24.4.2.5 Template class insert iterator

[lib.insert.iterator]

```
namespace std {
  template <class Container>
  class insert_iterator : public iterator<output_iterator_tag,void,void> {
  protected:
    Container& container;
    typename Container::iterator iter;

public:
    insert_iterator(Container& x, typename Container::iterator i);
    insert_iterator<Container>&
```

```
insert_iterator<Container>& operator*();
    insert_iterator<Container>& operator++();
    insert_iterator<Container> operator++(int);
  };
Box 84
                                                                                       П
Glassborow: inserted a sub-section and added Returns clause
24.4.2.5.1 insert_inserter
                                                                    [lib.insert.inserter]
  template <class Container, class Iterator>
    insert_iterator<Container> inserter(Container& x, Iterator i);
Returns: insert_iterator<Container>(x,i).
24.4.2.6 insert_iterator operations
                                                                      [lib.insert.iter.ops]
24.4.2.6.1 insert_iterator constructor
                                                                     [lib.insert.iter.cons]
insert_iterator(Container& x, typename Container::iterator i);
Effects: Initializes container with x and iter with i.
                                                                     [lib.insert.iter.op=]
24.4.2.6.2 insert_iterator::operator=
insert_iterator<Container>&
 operator=(const typename Container::value_type& value);
Effects:
  iter = container.insert(iter, value);
  ++iter;
Returns: *this.
                                                                      [lib.insert.iter.op*]
24.4.2.6.3 insert iterator::operator*
insert_iterator<Container>& operator*();
Returns: *this.
24.4.2.6.4 insert_iterator::operator++
                                                                    [lib.insert.iter.op++]
insert_iterator<Container>& operator++();
insert_iterator<Container> operator++(int);
Returns: *this.
24.4.2.6.5 inserter
                                                                           [lib.inserter]
template <class Container, class Inserter>
  insert_iterator<Container> inserter(Container& x, Inserter i);
Returns: insert_iterator<Container>(x,typename Container::iterator(i)).
```

24.5 Stream iterators [lib.stream.iterators]

To make it possible for algorithmic templates to work directly with input/output streams, appropriate iterator-like template classes are provided.

2 [Example:

1

```
partial_sum_copy(istream_iterator<double>(cin), istream_iterator<double>(),
   ostream_iterator<double>(cout, "\n"));
```

reads a file containing floating point numbers from cin, and prints the partial sums onto cout. —end example]

24.5.1 Template class istream_iterator

[lib.istream.iterator]

istream_iterator<T> reads (using operator>>) successive elements from the input stream for which it was constructed. After it is constructed, and every time ++ is used, the iterator reads and stores a value of T. If the end of stream is reached (operator void*() on the stream returns false), the iterator becomes equal to the *end-of-stream* iterator value. The constructor with no arguments istream_iterator() always constructs an end of stream input iterator object, which is the only legitimate iterator to be used for the end condition. The result of operator* on an end of stream is not defined. For any other iterator value a const T& is returned. The result of operator-> on an end of stream is not defined. For any other iterator value a const T* is returned. It is impossible to store things into istream iterators. The main peculiarity of the istream iterators is the fact that ++ operators are not equality preserving, that is, i == j does not guarantee at all that ++i == ++j. Every time ++ is used a new value is read.

The practical consequence of this fact is that istream iterators can be used only for one-pass algorithms, which actually makes perfect sense, since for multi-pass algorithms it is always more appropriate to use inmemory data structures. Two end-of-stream iterators are always equal. An end-of-stream iterator is not equal to a non-end-of-stream iterator. Two non-end-of-stream iterators are equal when they are constructed from the same stream.

```
namespace std {
  template <class T, class charT, class traits = ios_traits <charT>,
      class Distance = ptrdiff_t>
 class istream_iterator : public iterator<input_iterator_tag,T,Distance> {
 public:
   typedef basic_istream<charT,traits> istream_type;
   istream_iterator();
   istream_iterator(istream_type& s);
   istream_iterator(const istream_iterator<T,Distance>& x);
   ~istream_iterator();
   const T& operator*() const;
   const T* operator->() const;
   istream_iterator<T,Distance>& operator++();
    istream_iterator<T,Distance> operator++(int);
 };
 template <class T, class Distance>
   bool operator==(const istream_iterator<T,Distance>& x,
                    const istream_iterator<T,Distance>& y);
}
```

24.5.2 Template class ostream_iterator

[lib.ostream.iterator]

ostream_iterator<T> writes (using operator<<) successive elements onto the output stream from which it was constructed. If it was constructed with char* as a constructor argument, this string, called a *delimiter string*, is written to the stream after every T is written. It is not possible to get a value out of the output iterator. Its only use is as an output iterator in situations like

DRAFT: 28 May 1996

```
while (first != last) *result++ = *first++;
```

2 ostream_iterator is defined as:

```
namespace std {
  template <class T, class charT, class traits = ios_traits<charT> >
  class ostream_iterator : public iterator<output_iterator_tag,void,void> {
  public:
    typedef basic_ostream<charT,traits> ostream_type;
    ostream_iterator(ostream_type& s);
    ostream_iterator(ostream_type& s, const charT* delimiter);
    ostream_iterator(const ostream_iterator<T>& x);
    ~ostream_iterator();
    ostream_iterator<T>& operator=(const T& value);

    ostream_iterator<T>& operator++();
    ostream_iterator<T> operator++(int);
};
```

Box 85

24.5.3 Template class istreambuf_iterator

[lib.istreambuf.iterator]

```
namespace std {
 template<class charT, class traits = ios_traits<charT>,
    class Distance = ptrdiff_>
 class istreambuf_iterator
    : public iterator<input_iterator_tag, charT, Distance> {
 public:
   typedef charT
                                          char_type;
    typedef traits
                                          traits_type;
    typedef typename traits::int_type
                                          int_type;
    typedef basic_streambuf<charT,traits> streambuf_type;
   typedef basic_istream<charT,traits> istream_type;
   class proxy;
   public:
     istreambuf_iterator() throw();
     istreambuf_iterator(istream_type& s) throw();
     istreambuf_iterator(streambuf_type* s) throw();
     istreambuf_iterator(const proxy& p) throw();
     charT operator*() const;
     istreambuf_iterator<charT,traits>& operator++();
     proxy operator++(int);
     bool equal(istreambuf_iterator& b);
   private:
     streambuf_type* sbuf_; exposition only
 };
 input_iterator iterator_category(const istreambuf_iterator& s);
```

Template class istreambuf_iterator

Box 86

Change: Added synopses for operators == and !=, and for overloaded iterator_category(), as they appear in the detailed descriptions below.

- The template class <code>istreambuf_iterator</code> reads successive *characters* from the streambuf for which it was constructed. <code>operator*</code> provides access to the current input character, if any. Each time <code>operator++</code> is evaluated, the iterator advances to the next input character. If the end of stream is reached (streambuf_type::sgetc() returns <code>traits::eof()</code>), the iterator becomes equal to the <code>end of stream</code> iterator value. The default constructor <code>istreambuf_iterator()</code> and the constructor <code>istreambuf_iterator()</code> both construct an end of stream iterator object suitable for use as an end-of-range.
- The result of operator*() on an end of stream is undefined. For any other iterator value a char_type value is returned. It is impossible to assign a character via an input iterator.
- Note that in the input iterators, ++ operators are not *equality preserving*, that is, i == j does not guarantee at all that ++i == ++j. Every time ++ is evaluated a new value is used.
- The practical consequence of this fact is that an <code>istreambuf_iterator</code> object can be used only for *one-pass algorithms*. Two end of stream iterators are always equal. An end of stream iterator is not equal to a non-end of stream iterator.

24.5.3.1 Template class istreambuf_iterator::proxy

[lib.istreambuf.iterator::proxy]

Box 87

Note: The member class proxy is identified in the issues list as an implementation detail. Expect it to be replaced by an opaque, unnamed type to which operator* can be applied yielding char_type, and which can be implicitly converted to istreambuf_iterator<>, but is otherwise unspecified.

1 Class istreambuf_iterator<charT, traits>::proxy provides a temporary placeholder as the return value of the post-increment operator (operator++). It keeps the character pointed to by the previous value of the iterator for some possible future access to get the character.

24.5.3.2 istreambuf_iterator constructors

[lib.istreambuf.iterator.cons]

istreambuf_iterator() throw();

Effects: Constructs the end-of-stream iterator.

```
istreambuf_iterator(basic_istream<charT,traits>& s) throw();
istreambuf_iterator(basic_streambuf<charT,traits>* s) throw();
```

Effects: Constructs an istreambuf_iterator<> that uses the basic_streambuf<> object *(s.rdbuf()), or *s, respectively.

DRAFT: 28 May 1996

Box 88

Change: Added a description for the constructor from basic_streambuf<>*, to match the synopsis (and the enabling proposal).

istreambuf_iterator(const proxy& p) throw();

Effects: Constructs a istreambuf_iterator<> that uses the basic_streambuf<> object pointed to by the proxy object's constructor argument *p*.

Box 89

Change: Added throw() to the default constructor and to the conversion from proxy for consistency with the other constructors.

24.5.3.3 istreambuf iterator::operator*

[lib.istreambuf.iterator::op*]

charT operator*() const

Returns: The character obtained via the streambuf member **sbuf** ->sgetc().

24.5.3.4 istreambuf_iterator::operator++

[lib.istreambuf.iterator::op++]

```
istreambuf_iterator<charT,traits>&
    istreambuf_iterator<charT,traits>::operator++();
```

```
Effects: sbuf ->sbumpc().
```

Returns: *this.

proxy istreambuf_iterator<charT,traits>::operator++(int);

Returns: proxy(sbuf ->sbumpc(), sbuf_).

24.5.3.5 istreambuf_iterator::equal

[lib.istreambuf.iterator::equal]

bool equal(istreambuf_iterator<charT,traits>& b);

Returns: true if and only if both iterators are at end-of-stream, or neither is at end-of-stream, regardless of what streambuf object they use.

24.5.3.6 operator==

[lib.istreambuf.iterator::op==]

Returns: a.equal(b).

24.5.3.7 operator!=

[lib.istreambuf.iterator::op!=]

```
template <class charT, class traits = ios_traits<charT> >
 bool operator!=(istreambuf_iterator<charT,traits>& a,
                  istreambuf_iterator<charT,traits>& b);
```

Returns: !a.equal(b).

24.5.4 Template class ostreambuf_iterator

[lib.ostreambuf.iterator]

I

```
namespace std {
 template <class charT, class traits = ios_char_traits<charT> >
 class ostreambuf_iterator : iterator<output_iterator_tag,void,void>{
 public:
   typedef charT
                                          char_type;
   typedef traits
                                          traits_type;
   typedef basic_streambuf<charT,traits> streambuf_type;
   typedef basic_ostream<charT,traits> ostream_type;
 public:
   ostreambuf_iterator(ostream_type& s) throw();
   ostreambuf_iterator(streambuf_type* s) throw();
   ostreambuf_iterator& operator=(charT c);
   ostreambuf_iterator& operator*();
   ostreambuf_iterator& operator++();
   ostreambuf_iterator operator++(int);
   bool failed() const throw();
 private:
   streambuf_type* sbuf ; exposition only
 };
```

The template class ostreambuf iterator writes successive *characters* onto the output stream from * which it was constructed. It is not possible to get a character value out of the output iterator.

24.5.4.1 ostreambuf_iterator constructors

[lib.ostreambuf.iter.cons]

```
ostreambuf_iterator(ostream_type& s) throw();
Effects: : sbuf (s.rdbuf()) {}
ostreambuf_iterator(streambuf_type* s) throw();
Effects: : sbuf(s) \{ \}
ostreambuf_iterator<charT,traits>&
  operator=(charT c);
```

Effects: If failed() yields false, calls **sbuf** ->sputc(c); otherwise has no effect.

Returns: *this.

Returns: *this.

24.5.4.2 ostreambuf_iterator operations

[lib.ostreambuf.iter.ops]

```
ostreambuf_iterator<charT,traits>& operator*();
Returns: *this.
ostreambuf_iterator<charT,traits>& operator++();
ostreambuf_iterator<charT,traits> operator++(int);
```

bool failed() const throw();

Returns: true if in any prior use of member operator=, the call to *sbuf_*->sputc() returned traits::eof(); or false otherwise.

- 1 This clause describes components that C++ programs may use to perform algorithmic operations on containers (23) and other sequences.
- The following subclauses describe components for non-modifying sequence operation, modifying sequence operations, sorting and related operations, and algorithms from the ISO C library, as summarized in Table 87:

Table 87—Algorithms library summary

Subclause	Header(s)
25.1 Non-modifying sequence operations	
25.2 Mutating sequence operations	<algorithm></algorithm>
25.3 Sorting and related operations	
25.4 C library algorithms	<cstdlib></cstdlib>

Header <algorithm> synopsis

```
namespace std {
// subclause 25.1, non-modifying sequence operations:
 template<class InputIterator, class Function>
   Function for_each(InputIterator first, InputIterator last, Function f);
 template<class InputIterator, class T>
    InputIterator find(InputIterator first, InputIterator last, const T& value);
 template < class InputIterator, class Predicate >
   InputIterator find_if(InputIterator first, InputIterator last,
                          Predicate pred);
 template<class ForwardIterator1, class ForwardIterator2>
   ForwardIterator1
      find_end(ForwardIterator1 first1, ForwardIterator1 last1,
               ForwardIterator2 first2, ForwardIterator2 last2);
  template<class ForwardIterator1, class ForwardIterator2,
           class BinaryPredicate>
   ForwardIterator1
      find_end(ForwardIterator1 first1, ForwardIterator1 last1,
               ForwardIterator2 first2, ForwardIterator2 last2,
               BinaryPredicate pred);
```

```
template < class ForwardIterator1, class ForwardIterator2>
 ForwardIterator1
   \verb|find_first_of(ForwardIterator1||first1|, ForwardIterator1||last1|,
                  ForwardIterator2 first2, ForwardIterator2 last2);
template<class ForwardIterator1, class ForwardIterator2,
         class BinaryPredicate>
 ForwardIterator1
   find_first_of(ForwardIterator1 first1, ForwardIterator1 last1,
             ForwardIterator2 first2, ForwardIterator2 last2,
             BinaryPredicate pred);
template<class ForwardIterator>
 ForwardIterator adjacent_find(ForwardIterator first, ForwardIterator last);
template<class ForwardIterator, class BinaryPredicate>
 ForwardIterator adjacent_find(ForwardIterator first, ForwardIterator last,
                              BinaryPredicate pred);
template<class InputIterator, class T, class Size>
 void count(InputIterator first, InputIterator last, const T& value,
             Size& n);
template < class InputIterator, class Predicate, class Size >
 void count_if(InputIterator first, InputIterator last, Predicate pred,
                Size& n);
template<class InputIterator1, class InputIterator2>
 pair<InputIterator1, InputIterator2>
   mismatch(InputIterator1 first1, InputIterator1 last1,
             InputIterator2 first2);
template<class InputIterator1, class InputIterator2, class BinaryPredicate>
 pair<InputIterator1, InputIterator2>
   mismatch(InputIterator1 first1, InputIterator1 last1,
             InputIterator2 first2, BinaryPredicate pred);
template<class InputIterator1, class InputIterator2>
 bool equal(InputIterator1 first1, InputIterator1 last1,
             InputIterator2 first2);
template < class InputIterator1, class InputIterator2, class BinaryPredicate>
 bool equal(InputIterator1 first1, InputIterator1 last1,
             InputIterator2 first2, BinaryPredicate pred);
template<class ForwardIterator1, class ForwardIterator2>
 ForwardIterator1 search(ForwardIterator1 first1, ForwardIterator1 last1,
                          ForwardIterator2 first2, ForwardIterator2 last2);
template<class ForwardIterator1, class ForwardIterator2,
         class BinaryPredicate>
 ForwardIterator1 search(ForwardIterator1 first1, ForwardIterator1 last1,
                          ForwardIterator2 first2, ForwardIterator2 last2,
                          BinaryPredicate pred);
template<class ForwardIterator, class Size, class T>
 ForwardIterator search_n(ForwardIterator first, ForwardIterator last,
                          Size count, const T& value);
template<class ForwardIterator, class Size, class T, class BinaryPredicate>
 ForwardIterator1 search_n(ForwardIterator first, ForwardIterator last,
                          Size count, const T& value,
                          BinaryPredicate pred);
```

Ι

```
// subclause 25.2, modifying sequence operations:
// 25.2.1, copy:
 template<class InputIterator, class OutputIterator>
   OutputIterator copy(InputIterator first, InputIterator last,
                       OutputIterator result);
 template<class BidirectionalIterator1, class BidirectionalIterator2>
   BidirectionalIterator2
     copy_backward(BidirectionalIterator1 first, BidirectionalIterator1 last,
                   BidirectionalIterator2 result);
// 25.2.2, swap:
 template<class T> void swap(T& a, T& b);
 template<class ForwardIterator1, class ForwardIterator2>
   ForwardIterator2 swap_ranges(ForwardIterator1 first1, ForwardIterator1 last1,
                                 ForwardIterator2 first2);
 template < class ForwardIterator1, class ForwardIterator2>
   void iter_swap(ForwardIterator1 a, ForwardIterator2 b);
 template<class InputIterator, class OutputIterator, class UnaryOperation>
   OutputIterator transform(InputIterator first, InputIterator last,
                             OutputIterator result, UnaryOperation op);
 template < class InputIterator1, class InputIterator2, class OutputIterator,
           class BinaryOperation>
   OutputIterator transform(InputIterator1 first1, InputIterator1 last1,
                             InputIterator2 first2, OutputIterator result,
                             BinaryOperation binary_op);
 template<class ForwardIterator, class T>
   void replace(ForwardIterator first, ForwardIterator last,
                 const T& old_value, const T& new_value);
 template<class ForwardIterator, class Predicate, class T>
   void replace_if(ForwardIterator first, ForwardIterator last,
                    Predicate pred, const T& new_value);
 template < class InputIterator, class OutputIterator, class T>
   OutputIterator replace_copy(InputIterator first, InputIterator last,
                                OutputIterator result,
                                const T& old_value, const T& new_value);
 template<class Iterator, class OutputIterator, class Predicate, class T>
   OutputIterator replace_copy_if(Iterator first, Iterator last,
                                   OutputIterator result,
                                   Predicate pred, const T& new_value);
 template<class ForwardIterator, class T>
   void fill(ForwardIterator first, ForwardIterator last, const T& value);
 template < class OutputIterator, class Size, class T>
   void fill_n(OutputIterator first, Size n, const T& value);
 template<class ForwardIterator, class Generator>
   void generate(ForwardIterator first, ForwardIterator last, Generator gen);
 template<class OutputIterator, class Size, class Generator>
   void generate_n(OutputIterator first, Size n, Generator gen);
```

```
template<class ForwardIterator, class T>
   ForwardIterator remove(ForwardIterator first, ForwardIterator last,
                           const T& value);
 template<class ForwardIterator, class Predicate>
   ForwardIterator remove_if(ForwardIterator first, ForwardIterator last,
                              Predicate pred);
 template < class InputIterator, class OutputIterator, class T>
   {\tt OutputIterator\ remove\_copy(InputIterator\ first,\ InputIterator\ last,}
                              OutputIterator result, const T& value);
 template<class InputIterator, class OutputIterator, class Predicate>
   {\tt OutputIterator\ remove\_copy\_if(InputIterator\ first,\ InputIterator\ last,}
                                  OutputIterator result, Predicate pred);
 template<class ForwardIterator>
   ForwardIterator unique(ForwardIterator first, ForwardIterator last);
 template<class ForwardIterator, class BinaryPredicate>
   ForwardIterator unique(ForwardIterator first, ForwardIterator last,
                           BinaryPredicate pred);
 template<class InputIterator, class OutputIterator>
   OutputIterator unique_copy(InputIterator first, InputIterator last,
                               OutputIterator result);
 template < class InputIterator, class OutputIterator, class BinaryPredicate >
   OutputIterator unique_copy(InputIterator first, InputIterator last,
                               OutputIterator result, BinaryPredicate pred);
 template<class BidirectionalIterator>
   void reverse(BidirectionalIterator first, BidirectionalIterator last);
 template < class Bidirectional Iterator, class Output Iterator>
   OutputIterator reverse_copy(BidirectionalIterator first,
                                BidirectionalIterator last,
                                OutputIterator result);
 template<class ForwardIterator>
   void rotate(ForwardIterator first, ForwardIterator middle,
                ForwardIterator last);
 template<class ForwardIterator, class OutputIterator>
   OutputIterator rotate_copy(ForwardIterator first, ForwardIterator middle,
                               ForwardIterator last, OutputIterator result);
 template<class RandomAccessIterator>
   void random_shuffle(RandomAccessIterator first, RandomAccessIterator last);
 template<class RandomAccessIterator, class RandomNumberGenerator>
   void random_shuffle(RandomAccessIterator first, RandomAccessIterator last,
                        RandomNumberGenerator& rand);
// 25.2.12, partitions:
 template<class BidirectionalIterator, class Predicate>
   BidirectionalIterator partition(BidirectionalIterator first,
                                    BidirectionalIterator last,
                                    Predicate pred);
 template < class BidirectionalIterator, class Predicate >
   BidirectionalIterator stable_partition(BidirectionalIterator first,
                                           BidirectionalIterator last,
                                           Predicate pred);
```

```
// subclause 25.3, sorting and related operations:
// 25.3.1, sorting:
 template < class Random AccessIterator >
   void sort(RandomAccessIterator first, RandomAccessIterator last);
 template<class RandomAccessIterator, class Compare>
   void sort(RandomAccessIterator first, RandomAccessIterator last,
              Compare comp);
 template<class RandomAccessIterator>
   void stable_sort(RandomAccessIterator first, RandomAccessIterator last);
 template<class RandomAccessIterator, class Compare>
   void stable_sort(RandomAccessIterator first, RandomAccessIterator last,
                     Compare comp);
 template<class RandomAccessIterator>
   void partial_sort(RandomAccessIterator first, RandomAccessIterator middle,
                      RandomAccessIterator last);
 template<class RandomAccessIterator, class Compare>
   void partial_sort(RandomAccessIterator first, RandomAccessIterator middle,
                      RandomAccessIterator last, Compare comp);
 template<class InputIterator, class RandomAccessIterator>
   RandomAccessIterator
     partial_sort_copy(InputIterator first, InputIterator last,
                        RandomAccessIterator result_first,
                        RandomAccessIterator result_last);
 template < class InputIterator, class RandomAccessIterator, class Compare >
   RandomAccessIterator
     partial_sort_copy(InputIterator first, InputIterator last,
                        RandomAccessIterator result_first,
                        RandomAccessIterator result_last,
                        Compare comp);
 template<class RandomAccessIterator>
   void nth_element(RandomAccessIterator first, RandomAccessIterator nth,
                     RandomAccessIterator last);
 template<class RandomAccessIterator, class Compare>
   void nth_element(RandomAccessIterator first, RandomAccessIterator nth,
                     RandomAccessIterator last, Compare comp);
// 25.3.3, binary search:
 template<class ForwardIterator, class T>
   ForwardIterator lower_bound(ForwardIterator first, ForwardIterator last,
                                const T& value);
 template<class ForwardIterator, class T, class Compare>
   ForwardIterator lower_bound(ForwardIterator first, ForwardIterator last,
                                const T& value, Compare comp);
 template<class ForwardIterator, class T>
   {\tt ForwardIterator\ upper\_bound(ForwardIterator\ first,\ ForwardIterator\ last,}
                                const T& value);
 template<class ForwardIterator, class T, class Compare>
   ForwardIterator upper_bound(ForwardIterator first, ForwardIterator last,
                                const T& value, Compare comp);
```

```
template<class ForwardIterator, class T>
   pair<ForwardIterator, ForwardIterator>
      equal_range(ForwardIterator first, ForwardIterator last, const T& value);
 template<class ForwardIterator, class T, class Compare>
   pair<ForwardIterator, ForwardIterator>
      equal_range(ForwardIterator first, ForwardIterator last, const T& value,
                  Compare comp);
  template<class ForwardIterator, class T>
   bool binary_search(ForwardIterator first, ForwardIterator last,
                       const T& value);
  template<class ForwardIterator, class T, class Compare>
   bool binary_search(ForwardIterator first, ForwardIterator last,
                       const T& value, Compare comp);
// 25.3.4, merge:
  template < class InputIterator1, class InputIterator2, class OutputIterator>
   OutputIterator merge(InputIterator1 first1, InputIterator1 last1,
                         InputIterator2 first2, InputIterator2 last2,
                         OutputIterator result);
  template < class InputIterator1, class InputIterator2, class OutputIterator,
           class Compare>
   OutputIterator merge(InputIterator1 first1, InputIterator1 last1,
                         InputIterator2 first2, InputIterator2 last2,
                         OutputIterator result, Compare comp);
  template<class BidirectionalIterator>
   void inplace_merge(BidirectionalIterator first,
                       BidirectionalIterator middle,
                       BidirectionalIterator last);
  template<class BidirectionalIterator, class Compare>
    void inplace_merge(BidirectionalIterator first,
                       BidirectionalIterator middle,
                       BidirectionalIterator last, Compare comp);
// 25.3.5, set operations:
  template<class InputIterator1, class InputIterator2>
   bool includes(InputIterator1 first1, InputIterator1 last1,
                  InputIterator2 first2, InputIterator2 last2);
  template < class InputIterator1, class InputIterator2, class Compare >
   bool includes(InputIterator1 first1, InputIterator1 last1,
                  InputIterator2 first2, InputIterator2 last2, Compare comp);
  template<class InputIterator1, class InputIterator2, class OutputIterator>
   {\tt OutputIterator \ set\_union(InputIterator1 \ first1, \ InputIterator1 \ last1,}
                             InputIterator2 first2, InputIterator2 last2,
                             OutputIterator result);
  template<class InputIterator1, class InputIterator2, class OutputIterator,
           class Compare>
   OutputIterator set_union(InputIterator1 first1, InputIterator1 last1,
                             InputIterator2 first2, InputIterator2 last2,
                             OutputIterator result, Compare comp);
```

```
template < class InputIterator1, class InputIterator2, class OutputIterator>
   OutputIterator set_intersection(InputIterator1 first1, InputIterator1 last1,
                                    InputIterator2 first2, InputIterator2 last2,
                                    OutputIterator result);
 template < class InputIterator1, class InputIterator2, class OutputIterator,
           class Compare>
   OutputIterator set_intersection(InputIterator1 first1, InputIterator1 last1,
                                    InputIterator2 first2, InputIterator2 last2,
                                    OutputIterator result, Compare comp);
 template < class InputIterator1, class InputIterator2, class OutputIterator>
   OutputIterator set_difference(InputIterator1 first1, InputIterator1 last1,
                                  InputIterator2 first2, InputIterator2 last2,
                                  OutputIterator result);
 template < class InputIterator1, class InputIterator2, class OutputIterator,
           class Compare>
   OutputIterator set_difference(InputIterator1 first1, InputIterator1 last1,
                                  InputIterator2 first2, InputIterator2 last2,
                                  OutputIterator result, Compare comp);
 template<class InputIterator1, class InputIterator2, class OutputIterator>
   OutputIterator
     set_symmetric_difference(InputIterator1 first1, InputIterator1 last1,
                               InputIterator2 first2, InputIterator2 last2,
                               OutputIterator result);
 template < class InputIterator1, class InputIterator2, class OutputIterator,
            class Compare>
   OutputIterator
     set_symmetric_difference(InputIterator1 first1, InputIterator1 last1,
                               InputIterator2 first2, InputIterator2 last2,
                               OutputIterator result, Compare comp);
// 25.3.6, heap operations:
 template<class RandomAccessIterator>
   void push_heap(RandomAccessIterator first, RandomAccessIterator last);
 template<class RandomAccessIterator, class Compare>
   void push_heap(RandomAccessIterator first, RandomAccessIterator last,
                   Compare comp);
 template<class RandomAccessIterator>
    void pop_heap(RandomAccessIterator first, RandomAccessIterator last);
 template<class RandomAccessIterator, class Compare>
   void pop_heap(RandomAccessIterator first, RandomAccessIterator last,
                  Compare comp);
 template<class RandomAccessIterator>
   \verb|void make_heap(RandomAccessIterator | first, RandomAccessIterator | last)|; \\
 template<class RandomAccessIterator, class Compare>
   void make_heap(RandomAccessIterator first, RandomAccessIterator last,
                   Compare comp);
 template<class RandomAccessIterator>
   void sort_heap(RandomAccessIterator first, RandomAccessIterator last);
 template<class RandomAccessIterator, class Compare>
   void sort_heap(RandomAccessIterator first, RandomAccessIterator last,
                   Compare comp);
```

```
// 25.3.7, minimum and maximum:
 template < class T > const T& min(const T& a, const T& b);
 template < class T, class Compare >
   const T& min(const T& a, const T& b, Compare comp);
  template<class T> const T& max(const T& a, const T& b);
  template<class T, class Compare>
   const T& max(const T& a, const T& b, Compare comp);
  template<class ForwardIterator>
   ForwardIterator min_element(ForwardIterator first, ForwardIterator last);
  template<class ForwardIterator, class Compare>
   ForwardIterator min_element(ForwardIterator first, ForwardIterator last,
                              Compare comp);
  template<class ForwardIterator>
   ForwardIterator max_element(ForwardIterator first, ForwardIterator last);
  template<class ForwardIterator, class Compare>
   ForwardIterator max_element(ForwardIterator first, ForwardIterator last,
                              Compare comp);
  template<class InputIterator1, class InputIterator2>
   bool lexicographical_compare(InputIterator1 first1, InputIterator1 last1,
                                 InputIterator2 first2, InputIterator2 last2);
  template<class InputIterator1, class InputIterator2, class Compare>
   bool lexicographical_compare(InputIterator1 first1, InputIterator1 last1,
                                 InputIterator2 first2, InputIterator2 last2,
                                 Compare comp);
// 25.3.9, permutations
  template<class BidirectionalIterator>
   bool next_permutation(BidirectionalIterator first,
                          BidirectionalIterator last);
  template<class BidirectionalIterator, class Compare>
   bool next_permutation(BidirectionalIterator first,
                          BidirectionalIterator last, Compare comp);
 template<class BidirectionalIterator>
   bool prev_permutation(BidirectionalIterator first,
                          BidirectionalIterator last);
 template<class BidirectionalIterator, class Compare>
   bool prev_permutation(BidirectionalIterator first,
                          BidirectionalIterator last, Compare comp);
```

3 All of the algorithms are separated from the particular implementations of data structures and are parameterized by iterator types. Because of this, they can work with program-defined data structures, as long as these data structures have iterator types satisfying the assumptions on the algorithms.

}

- Both in-place and copying versions are provided for certain algorithms. 217) When such a version is pro-4 vided for algorithm it is called algorithm_copy. Algorithms that take predicates end with the suffix _if (which follows the suffix _copy).
- 5 The Predicate parameter is used whenever an algorithm expects a function object that when applied to the result of dereferencing the corresponding iterator returns a value testable as true. In other words, if an algorithm takes Predicate pred as its argument and first as its iterator argument, it should work correctly in the construct if $(pred(*first)) \{...\}$. The function object pred is assumed not to apply any non-constant function through the dereferenced iterator.

²¹⁷⁾ The decision whether to include a copying version was usually based on complexity considerations. When the cost of doing the operation dominates the cost of copy, the copying version is not included. For example, sort_copy is not included since the cost of sorting is much more significant, and users might as well do copy followed by sort.

- The BinaryPredicate parameter is used whenever an algorithm expects a function object that when applied to the result of dereferencing two corresponding iterators or to dereferencing an iterator and type T when T is part of the signature returns a value testable as true. In other words, if an algorithm takes BinaryPredicate binary_pred as its argument and first1 and first2 as its iterator arguments, it should work correctly in the construct if (pred(*first, *first2)){...}. BinaryPredicate always takes the first iterator type as its first argument, that is, in those cases when T value is part of the signature, it should work correctly in the context of if (pred(*first, value)){...}. binary_pred shall not apply any non-constant function through the dereferenced iterators.
- In the description of the algorithms operators + and are used for some of the iterator categories for which they do not have to be defined. In these cases the semantics of a+n is the same is that of

```
{ X tmp = a;
  advance(tmp, n);
  return tmp;
}
and that of a-b is the same as of
{ Distance n;
  distance(a, b, n);
  return n;
}
```

Box 90

For the following algorithms: reverse, rotate, partition,random_shuffle, stable_partition, sort, stable_sort and inplace_merge the iterator requirement can be relaxed to ForwardIterator. These algorithms could then be dispatched upon the iterator category tags to use the most efficient implementation for each iterator category. We have not included the relaxation at this stage since it is not yet fully implemented.

25.1 Non-modifying sequence operations

[lib.alg.nonmodifying]

25.1.1 For each [lib.alg.foreach]

```
\label{template} \begin{tabular}{ll} template < class InputIterator, class Function > \\ Function for \_ each (InputIterator \ first, InputIterator \ last, Function \ f); \\ \end{tabular}
```

Effects: Applies f to the result of dereferencing every iterator in the range [first, last).

Requires: f shall not apply any non-constant function through the dereferenced iterator.

Returns: f.

Complexity: Applies f exactly last - first times.

Notes: If *f* returns a result, the result is ignored.

25.1.2 Find [lib.alg.find]

Requires: Type T is EqualityComparable (20.1.1).

Returns: The first iterator i in the range [first, last) for which the following corresponding conditions hold: *i == value, pred(*i) == true. Returns last if no such iterator is found.

Complexity: At most last - first applications of the corresponding predicate.

```
25.1.3 Find End [lib.alg.find.end]
```

Effects: Finds a subsequence of equal values in a sequence.

Returns: The last iterator i in the range [first1, last1 - (last2-first2)) such that for any non-negative integer n < (last2-first2), the following corresponding conditions hold: *(i+n) == *(first2+n), pred(*(i+n),*(first2+n)) == true. Returns last1 if no such iterator is found.

Complexity: At most (last2 - first2) * (last1 - first1-(last2 - first2)+1) applications of the corresponding predicate.

25.1.4 Find First [lib.alg.find.first.of]

Effects: Finds an element that matches one of a set of values.

Returns: The first iterator i in the range [first1, last1) such that for some integer j in the range [first2, last2) the following conditions hold: *i == *j, pred(*i,*j) == true. Returns last1 if no such iterator is found.

Complexity: At most (last1-first1) * (last2-first2) applications of the corresponding predicate.

25.1.5 Adjacent find

[lib.alg.adjacent.find]

```
Box 91
```

Should these be ForwardIterator?

Returns: The first iterator i such that both i and i + 1 are in the range [first, last) for which the following corresponding conditions hold: *i == *(i + 1), pred(*i, *(i + 1)) == true. Returns last if no such iterator is found.

Complexity: Exactly find(first, last, value) - first applications of the corresponding predicate.

```
25.1.6 Count
                                                                           [lib.alg.count]
template<class InputIterator, class T>
    iterator_trait<InputIterator>::distance_type
       count(InputIterator first, InputIterator last, const T& value);
template<class InputIterator, class Predicate>
    iterator_trait<InputIterator>::distance_type
      count_if(InputIterator first, InputIterator last, Predicate pred);
Requires: Type T is EqualityComparable (20.1.1).
Effects: Returns the number of iterators i in the range [first, last) for which the following corre-
   sponding conditions hold: *i == value, pred(*i) == true.
Complexity: Exactly last - first applications of the corresponding predicate.
25.1.7 Mismatch
                                                                           [lib.mismatch]
template<class InputIterator1, class InputIterator2>
  pair<InputIterator1, InputIterator2>
      mismatch(InputIterator1 first1, InputIterator1 last1,
                InputIterator2 first2);
template<class InputIterator1, class InputIterator2,
          class BinaryPredicate>
  pair<InputIterator1, InputIterator2>
      mismatch(InputIterator1 first1, InputIterator1 last1,
                InputIterator2 first2, BinaryPredicate pred);
Returns: A pair of iterators i and j such that j == first2 + (i - first1) and i is the first iter-
   ator in the range [first1, last1) for which the following corresponding conditions hold:
  !(*i == *(first2 + (i - first1))), pred(*i, *(first2 + (i - first1))) == false
Returns the pair last1 and first2 + (last1 - first1) if such an iterator i is not found.
Complexity: At most last1 - first1 applications of the corresponding predicate.
25.1.8 Equal
                                                                            [lib.alg.equal]
template<class InputIterator1, class InputIterator2>
 bool equal(InputIterator1 first1, InputIterator1 last1,
              InputIterator2 first2);
template<class InputIterator1, class InputIterator2,
          class BinaryPredicate>
  bool equal(InputIterator1 first1, InputIterator1 last1,
              InputIterator2 first2, BinaryPredicate pred);
Returns: true if for every iterator i in the range [first1, last1) the following corresponding con-
   ditions hold: *i == *(first2 + (i - first1)), pred(*i, *(first2 + (i - first1)))
   first1))) == true. Otherwise, returns false.
Complexity: At most last1 - first1 applications of the corresponding predicate.
25.1.9 Search
                                                                          [lib.alg.search]
```

1

1

```
template<class ForwardIterator1, class ForwardIterator2>
  ForwardIterator1
    search(ForwardIterator1 first1, ForwardIterator1 last1,
           ForwardIterator2 first2, ForwardIterator2 last2);
template<class ForwardIterator1, class ForwardIterator2,
         class BinaryPredicate>
  ForwardIterator1
    search(ForwardIterator1 first1, ForwardIterator1 last1,
           ForwardIterator2 first2, ForwardIterator2 last2,
           BinaryPredicate pred);
Requires: Type T is EqualityComparable (20.1.1), type Size is convertible to integral type (4.7,
Effects: Finds a subsequence of equal values in a sequence.
Returns: The first iterator i in the range [first1, last1 - (last2 - first2)) such that for
   any non-negative integer n less than last2 - first2 the following corresponding conditions hold:
   *(i + n) == *(first2 + n), pred(*(i + n), *(first2 + n)) == true.
   Returns last1 if no such iterator is found.
Complexity: At most (last1 - first1) * (last2 - first2) applications of the correspond-
   ing predicate.
template<class ForwardIterator, class Size, class T>
  ForwardIterator
    search_n(ForwardIterator first, ForwardIterator last, Size count,
           const T& value);
template<class ForwardIterator, class Size, class T,
         class BinaryPredicate>
  ForwardIterator
    search_n(ForwardIterator first, ForwardIterator last, Size count,
           const T& value, BinaryPredicate pred);
Effects: Finds a subsequence of equal values in a sequence.
Returns: The first iterator i in the range [first, last - count) such that for any non-negative
   integer n less than count the following corresponding conditions hold: *(i + n) == value,
   pred(*(i + n), value) == true. Returns last if no such iterator is found.
Complexity: At most (last1 - first1) * count applications of the corresponding predicate.
25.2 Mutating sequence operations
                                                             [lib.alg.modifying.operations]
25.2.1 Copy
                                                                           [lib.alg.copy]
template<class InputIterator, class OutputIterator>
  OutputIterator copy(InputIterator first, InputIterator last,
                       OutputIterator result);
Effects: Copies elements. For each non-negative integer n < (last - first), performs
   *(result + n) = *(first + n).
Returns: result + (last - first).
Requires: result shall not be in the range [first, last).
Complexity: Exactly last - first assignments.
template<class BidirectionalIterator1, class BidirectionalIterator2>
  BidirectionalIterator2
    copy_backward(BidirectionalIterator1 first,
                   BidirectionalIterator1 last,
                   BidirectionalIterator2 result);
```

```
Effects: Copies elements in the range [first, last) into the range [result - (last -
  first), result) starting from last - 1 and proceeding to first. 218) For each positive inte-
  gern <= (last - first), Performs *(result - n) = *(last - n).
Requires: result shall not be in the range [first, last).
Returns: result - (last - first).
Complexity: Exactly last - first assignments.
25.2.2 Swap
                                                                          [lib.alg.swap]
template<class T> void swap(T& a, T& b);
Requires: Type T is Assignable (23.1).
Effects: Exchanges values stored in two locations.
template<class ForwardIterator1, class ForwardIterator2>
  ForwardIterator2
    swap_ranges(ForwardIterator1 first1, ForwardIterator1 last1,
                ForwardIterator2 first2);
Effects: For each non-negative integer n < (last1 - first1) performs: swap(*(first1 +
  n), *(first2 + n)).
Requires: The two ranges [first1, last1) and [first2, first2 + (last1 - first1))
  shall not overlap.
Returns: first2 + (last1 - first1).
Complexity: Exactly last1 - first1 swaps.
template<class ForwardIterator1, class ForwardIterator2>
  void iter_swap(ForwardIterator1 a, ForwardIterator2 b);
Effects: Exchanges the values pointed to by the two iterators a and b.
25.2.3 Transform
                                                                      [lib.alg.transform]
template<class InputIterator, class OutputIterator,
         class UnaryOperation>
  OutputIterator
    transform(InputIterator first, InputIterator last,
              OutputIterator result, UnaryOperation op);
template<class InputIterator1, class InputIterator2,
         class OutputIterator, class BinaryOperation>
  OutputIterator
    transform(InputIterator1 first1, InputIterator1 last1,
              InputIterator2 first2, OutputIterator result,
              BinaryOperation binary_op);
Effects: Assigns through every iterator i in the range [result, result + (last1 - first1))
  a new corresponding value equal to op(*(first1 + (i - result)) or
  binary_op(*(first1 + (i - result), *(first2 + (i - result))).
Requires: op and binary_op shall not have any side effects.
Returns: result + (last1 - first1).
Complexity: Exactly last1 - first1 applications of op or binary_op
Notes: result may be equal to first in case of unary transform, or to first1 or first2 in case of
  binary transform.
```

²¹⁸⁾ copy_backward (_lib.copy.backward_) should be used instead of copy when last is in the range [result - (last - first), result).

```
25.2.4 Replace
                                                                         [lib.alg.replace]
template<class ForwardIterator, class T>
  void replace(ForwardIterator first, ForwardIterator last,
               const T& old_value, const T& new_value);
template<class ForwardIterator, class Predicate, class T>
  void replace_if(ForwardIterator first, ForwardIterator last,
                   Predicate pred, const T& new_value);
Requires: Type T is Assignable (23.1) (and, for replace(), EqualityComparable (20.1.1).
Effects: Substitutes elements referred by the iterator i in the range [first, last) with new_value,
   when the following corresponding conditions hold: *i == old_value, pred(*i) == true.
Complexity: Exactly last - first applications of the corresponding predicate.
template<class InputIterator, class OutputIterator, class T>
  OutputIterator
    replace_copy(InputIterator first, InputIterator last,
                  OutputIterator result,
                  const T& old_value, const T& new_value);
template<class Iterator, class OutputIterator, class Predicate, class T>
  OutputIterator
    replace_copy_if(Iterator first, Iterator last,
                     OutputIterator result,
                     Predicate pred, const T& new_value);
Requires: Type T is Assignable (23.1) (and, for replace_copy(), EqualityComparable
   (20.1.1). The ranges [first, last) and [result, result+(last-first)) shall not over-
Effects: Assigns to every iterator i in the range [result, result + (last - first)) either
  new_value or *(first + (i - result)) depending on whether the following corresponding
  conditions hold:
   *(first + (i - result)) == old_value, pred(*(first + (i - result))) ==
Returns: result + (last - first).
Complexity: Exactly last - first applications of the corresponding predicate.
25.2.5 Fill
                                                                             [lib.alg.fill]
template<class ForwardIterator, class T>
  void fill(ForwardIterator first, ForwardIterator last, const T& value);
template<class OutputIterator, class Size, class T>
  void fill_n(OutputIterator first, Size n, const T& value);
Requires: Type T is Assignable (23.1), Size is convertible to an integral type (4.7, 12.3).
Effects: Assigns value through all the iterators in the range [first, last) or [first, first +
Complexity: Exactly last - first (or n) assignments.
25.2.6 Generate
                                                                        [lib.alg.generate]
template<class ForwardIterator, class Generator>
  void generate(ForwardIterator first, ForwardIterator last,
                 Generator gen);
template<class OutputIterator, class Size, class Generator>
  void generate_n(OutputIterator first, Size n, Generator gen);
```

Effects: Invokes the function object gen and assigns the return value of gen though all the iterators in the range [first, last) or [first, first + n).

Requires: gen takes no arguments, Size is convertible to an integral type (4.7, 12.3).

Complexity: Exactly last - first (or n) invocations of gen and assignments.

25.2.7 Remove [lib.alg.remove]

Requires: Type T is EqualityComparable (20.1.1).

Effects: Eliminates all the elements referred to by iterator i in the range [first, last) for which the following corresponding conditions hold: *i == value, pred(*i) == true.

Returns: The end of the resulting range.

Notes: Stable: the relative order of the elements that are not removed is the same as their relative order in the original range.

Complexity: Exactly last - first applications of the corresponding predicate.

Requires: Type T is EqualityComparable (20.1.1). The ranges [first, last) and [result, result+(last-first)) shall not overlap.

Effects: Copies all the elements referred to by the iterator i in the range [first, last) for which the following corresponding conditions do not hold: *i == value, pred(*i) == true.

Returns: The end of the resulting range.

Complexity: Exactly last - first applications of the corresponding predicate.

Notes: Stable: the relative order of the elements in the resulting range is the same as their relative order in the original range.

25.2.8 Unique [lib.alg.unique]

Effects: Eliminates all but the first element from every consecutive group of equal elements referred to by the iterator i in the range [first, last) for which the following corresponding conditions hold: *i == *(i - 1) or pred(*i, *(i - 1)) == true

Returns: The end of the resulting range.

Complexity: Exactly (last - first) - 1 applications of the corresponding predicate.

```
template<class InputIterator, class OutputIterator>
  OutputIterator
    unique_copy(InputIterator first, InputIterator last,
                 OutputIterator result);
template<class InputIterator, class OutputIterator,
         class BinaryPredicate>
  OutputIterator
    unique_copy(InputIterator first, InputIterator last,
                 OutputIterator result, BinaryPredicate pred);
Requires: The ranges [first, last) and [result, result+(last-first)) shall not over-
Effects: Copies only the first element from every consecutive group of equal elements referred to by the
   iterator i in the range [first, last) for which the following corresponding conditions hold: *i
   == *(i - 1) \text{ or } pred(*i, *(i - 1)) == true
Returns: The end of the resulting range.
Complexity: Exactly last - first applications of the corresponding predicate.
25.2.9 Reverse
                                                                         [lib.alg.reverse]
template<class BidirectionalIterator>
  void reverse(BidirectionalIterator first, BidirectionalIterator last);
Effects: For each non-negative integer i <= (last - first)/2, applies swap to all pairs of itera-
   tors first + i, (last - i) - 1.
Complexity: Exactly (last - first)/2 swaps.
template<class BidirectionalIterator, class OutputIterator>
  OutputIterator
    reverse_copy(BidirectionalIterator first,
                  BidirectionalIterator last, OutputIterator result);
Effects: Copies the range [first, last) to the range [result, result + (last -
   first)) such that for any non-negative integer i < (last - first) the following assignment
   takes place:
        *(result + (last - first) - i) = *(first + i)
Requires: The ranges [first, last) and [result, result + (last - first)) shall not
Returns: result + (last - first).
Complexity: Exactly last - first assignments.
25.2.10 Rotate
                                                                          [lib.alg.rotate]
template<class ForwardIterator>
  void rotate(ForwardIterator first, ForwardIterator middle,
               ForwardIterator last);
Effects: For each non-negative integer i < (last - first), places the element from the position
   first + i into position first + (i + (last - middle)) % (last - first).
Notes: This is a left rotate.
Requires: [first, middle) and [middle, last) are valid ranges.
Complexity: At most last - first swaps.
template<class ForwardIterator, class OutputIterator>
  OutputIterator
    rotate_copy(ForwardIterator first, ForwardIterator middle,
                 ForwardIterator last, OutputIterator result);
```

Effects: Copies the range [first, last) to the range [result, result + (last first)) such that for each non-negative integer i < (last - first) the following assignment takes place:

```
*(first + i) = *(result + (i + (middle - first)) % (last - first))
```

```
Box 92
Should this be:
         *(result + i) = *(first + (i + (middle - first)) % (last - first))
```

Returns: result + (last - first).

Requires The ranges [first, last) and [result, result + (last - first)) shall not overlap.

Complexity: Exactly last - first assignments.

25.2.11 Random shuffle

[lib.alg.random.shuffle]

```
template<class RandomAccessIterator>
 void random_shuffle(RandomAccessIterator first,
                      RandomAccessIterator last);
template<class RandomAccessIterator, class RandomNumberGenerator>
 void random_shuffle(RandomAccessIterator first,
                      RandomAccessIterator last,
                      RandomNumberGenerator& rand);
```

Effects: Shuffles the elements in the range [first, last) with uniform distribution.

Complexity: Exactly (last - first) - 1 swaps.

Notes: random_shuffle() can take a particular random number generating function object rand such rand(n) (where n is a positive argument type RandomAccessIterator::distance) returns a randomly chosen value type RandomAccessIterator::distance) in the interval [0, n).

Box 93

Can it accept an argument that yields a result of a type that, although different from RandomAccessIterator::distance, can be converted to it?

25.2.12 Partitions [lib.alg.partitions]

```
template < class BidirectionalIterator, class Predicate >
 BidirectionalIterator
   partition(BidirectionalIterator first,
              BidirectionalIterator last, Predicate pred);
```

Effects: Places all the elements in the range [first, last) that satisfy pred before all the elements that do not satisfy it.

Returns: An iterator i such that for any iterator j in the range [first, i), pred(*j) == true, and for any iterator k in the range [i, last), pred(*j) == false.

Complexity: At most (last - first)/2 swaps. Exactly last - first applications of the predicate is done.

```
template<class BidirectionalIterator, class Predicate>
 BidirectionalIterator
   stable_partition(BidirectionalIterator first,
                     BidirectionalIterator last, Predicate pred);
```

Effects: Places all the elements in the range [first, last) that satisfy pred before all the elements that do not satisfy it.

Returns: An iterator i such that for any iterator j in the range [first, i), pred(*j) == true, and for any iterator k in the range [i, last), pred(*j) == false. The relative order of the elements in both groups is preserved.

Complexity: At most (last - first) * log(last - first) swaps, but only linear number of swaps if there is enough extra memory. Exactly last - first applications of the predicate.

25.3 Sorting and related operations

[lib.alg.sorting]

- All the operations in clause 25.3 have two versions: one that takes a function object of type Compare and one that uses an operator<.
- 2 Compare is used as a function object which returns true if the first argument is less than the second, and false otherwise. Compare *comp* is used throughout for algorithms assuming an ordering relation. It is assumed that comp will not apply any non-constant function through the dereferenced iterator.
- For all algorithms that take Compare, there is a version that uses operator< instead. That is, comp(*i, *j) == true defaults to *i < *j == true. For the algorithms to work correctly, comp has to induce a strict weak ordering on the values.
- The term *strict* refers to the requirement of an irreflexive relation (!comp(x, x) for all x), and the term *weak* to requirements that are not as strong as those for a total ordering, but stronger than those for a partial ordering. If we define equiv(a, b) as !comp(a, b) && !comp(b, a), then the requirements are that comp and equiv both be transitive relations:
 - comp(a, b) && comp(b, c) implies comp(a, c)
 - equiv(a, b) && equiv(b, c) implies equiv(a, c) [Note: Under these conditions, it can be shown that
 - equiv is an equivalence relation
 - comp induces a well-defined relation on the equivalence classes determined by equiv
 - The induced relation is a strict total ordering. —*end note*]
- A sequence is *sorted with respect to a comparator comp* if for any iterator i pointing to the sequence and any non-negative integer n such that i + n is a valid iterator pointing to an element of the sequence, comp(*(i + n), *i) == false.
- In the descriptions of the functions that deal with ordering relationships we frequently use a notion of equivalence to describe concepts such as stability. The equivalence to which we refer is not necessarily an operator==, but an equivalence relation induced by the strict weak ordering. That is, two elements a and b are considered equivalent if and only if ! (a < b) && ! (b < a).

25.3.1 Sorting [lib.alg.sort]

25.3.1.1 sort [lib.sort]

Effects: Sorts the elements in the range [first, last). **Complexity:** Approximately NlogN (where N == last - first) comparisons on the average. ²¹⁹⁾

²¹⁹⁾ If the worst case behavior is important stable_sort() (25.3.1.2) or partial_sort() (25.3.1.3) should be used.

25.3.1.2 stable_sort

[lib.stable.sort]

Effects: Sorts the elements in the range [first, last).

Complexity: It does at most $N(\log N)^2$ (where N == last - first) comparisons; if enough extra memory is available, it is $N\log N$.

Notes: Stable: the relative order of the equivalent elements is preserved.

25.3.1.3 partial_sort

[lib.partial.sort]

Effects: Places the first middle - first sorted elements from the range [first, last) into the range [first, middle). The rest of the elements in the range [middle, last) are placed in an unspecified order.

Complexity: It takes approximately (last - first) * log(middle - first) comparisons.

25.3.1.4 partial_sort_copy

[lib.partial.sort.copy]

Effects: Places the first min(last - first, result_last - result_first) sorted elements into the range [result_first, result_first + min(last - first,
 result_last - result_first)).

Returns: The smaller of: result_last or result_first + (last - first)

25.3.2 Nth element

[lib.alg.nth.element]

After nth_element the element in the position pointed to by *nth* is the element that would be in that position if the whole range were sorted. Also for any iterator i in the range [first, nth) and any iterator j in the range [nth, last) it holds that: ! (*i > *j) or comp(*j, *i) == false.

Complexity: Linear on average.

25.3.3 Binary search

[lib.alg.binary.search]

All of the algorithms in this section are versions of binary search and assume that the sequence being searched is in order according to the implied or explicit comparison function. They work on non-random access iterators minimizing the number of comparisons, which will be logarithmic for all types of iterators. They are especially appropriate for random access iterators, since these algorithms do a logarithmic number of steps through the data structure. For non-random access iterators they execute a linear number of steps.

25.3.3.1 lower_bound

[lib.lower.bound]

Requires: Type T is LessThanComparable (20.1.2).

Effects: Finds the first position into which value can be inserted without violating the ordering.

Returns: The furthermost iterator i in the range [first, last) such that for any iterator j in the range [first, i) the following corresponding conditions hold: *j < value or comp(*j, value) == true

Box 94

Should the range of i be changed to: [first, last]?

Complexity: At most log(last - first) + 1 comparisons.

25.3.3.2 upper_bound

[lib.upper.bound]

Requires: Type T is LessThanComparable (20.1.2).

Effects: Finds the furthermost position into which value can be inserted without violating the ordering.
Returns: The furthermost iterator i in the range [first, last) such that for any iterator j in the range [first, i) the following corresponding conditions hold: !(value < *j) or comp(value, *j) == false</pre>

```
Box 95
```

Should the range of i be changed to: [first, last]?

Complexity: At most log(last - first) + 1 comparisons.

25.3.3.3 equal range

[lib.equal.range]

Requires: Type T is LessThanComparable (20.1.2).

Effects: Finds the largest subrange [i, j) such that the value can be inserted at any iterator k in it without violating the ordering. k satisfies the corresponding conditions: !(*k < value) && !(value < *k) or comp(*k, value) == false && comp(value, *k) == false.

Complexity: At most 2 * log(last - first) + 1 comparisons.

25.3.3.4 binary_search

[lib.binary.search]

Requires: Type T is LessThanComparable (20.1.2).

Returns: true if there is an iterator i in the range [first last) that satisfies the corresponding conditions: !(*i < value) && !(value < *i) or comp(*i, value) == false && comp(value, *i) == false.

Complexity: At most log(last - first) + 2 comparisons.

25.3.4 Merge [lib.alg.merge]

1

1

```
template < class InputIterator1, class InputIterator2,
        class OutputIterator>
 OutputIterator
   merge(InputIterator1 first1, InputIterator1 last1,
          InputIterator2 first2, InputIterator2 last2,
          OutputIterator result);
template<class InputIterator1, class InputIterator2,
        class OutputIterator, class Compare>
 OutputIterator
   merge(InputIterator1 \ first1, InputIterator1 \ last1,
          InputIterator2 first2, InputIterator2 last2,
          OutputIterator result, Compare comp);
Effects: Merges two sorted ranges [first1, last1) and [first2, last2) into the range
   [result, result + (last1 - first1) + (last2 - first2)).
The resulting range shall not overlap with either of the original ranges.
Returns: result + (last1 - first1) + (last2 - first2).
Complexity: At most (last1 - first1) + (last2 - first2) - 1 comparisons.
Notes: Stable: for equivalent elements in the two ranges, the elements from the first range always precede
  the elements from the second.
template<class BidirectionalIterator>
 void inplace_merge(BidirectionalIterator first,
                     BidirectionalIterator middle,
                     BidirectionalIterator last);
template<class BidirectionalIterator, class Compare>
 void inplace_merge(BidirectionalIterator first,
                     BidirectionalIterator middle,
                     BidirectionalIterator last, Compare comp);
```

Effects: Merges two sorted consecutive ranges [first, middle) and [middle, last), putting the result of the merge into the range [first, last).

Complexity: When enough additional memory is available, (last - first) - 1 comparisons. If no additional memory is available, an algorithm with complexity NlogN (where N is equal to last - first) may be used.

Notes: Stable: for equivalent elements in the two ranges, the elements from the first range always precede the elements from the second.

25.3.5 Set operations on sorted structures

[lib.alg.set.operations]

This section defines all the basic set operations on sorted structures. They even work with multisets (23.3.4) containing multiple copies of equivalent elements. The semantics of the set operations are generalized to multisets in a standard way by defining union() to contain the maximum number of occurrences of every element, intersection() to contain the minimum, and so on.

25.3.5.1 includes [lib.includes]

```
Returns: true if every element in the range [first2, last2) is contained in the range [first1, last1). Returns false otherwise.
```

Complexity: At most 2 * ((last1 - first1) + (last2 - first2)) - 1 comparisons.

25.3.5.2 set union

[lib.set.union]

Effects: Constructs a sorted union of the elements from the two ranges; that is, the set of elements that are present in one or both of the ranges.

Requires: The resulting range shall not overlap with either of the original ranges.

Returns: The end of the constructed range.

Complexity: At most 2 * ((last1 - first1) + (last2 - first2)) - 1 comparisons.

Notes: Stable: if an element is present in both ranges, the one from the first range is copied.

25.3.5.3 set_intersection

[lib.set.intersection]

Effects: Constructs a sorted intersection of the elements from the two ranges; that is, the set of elements that are present in both of the ranges.

Requires: The resulting range shall not overlap with either of the original ranges.

Returns: The end of the constructed range.

Complexity: At most 2 * ((last1 - first1) + (last2 - first2)) - 1 comparisons.

Notes: Stable, that is, if an element is present in both ranges, the one from the first range is copied.

25.3.5.4 set_difference

[lib.set.difference]

Effects: Copies the elements of the range [first1, last1) which are not present in the range [first2, last2) to the range beginning at result. The elements in the constructed range are sorted.

Requires: The resulting range shall not overlap with either of the original ranges.

Returns: The end of the constructed range.

Complexity: At most 2 * ((last1 - first1) + (last2 - first2)) - 1 comparisons.

25.3.5.5 set_symmetric_difference

[lib.set.symmetric.difference]

Effects: Copies the elements of the range [first1, last1) which are not present in the range [first2, last2), and the elements of the range [first2, last2) which are not present in the range [first1, last1) to the range beginning at result. The elements in the constructed range are sorted.

Requires: The resulting range shall not overlap with either of the original ranges.

Returns: The end of the constructed range.

Complexity: At most 2 * ((last1 - first1) + (last2 - first2)) - 1 comparisons.

25.3.6 Heap operations

[lib.alg.heap.operations]

- A *heap* is a particular organization of elements in a range between two random access iterators [a, b). Its two key properties are:
 - (1) *a is the largest element in the range and
 - (2) *a may be removed by pop_heap(), or a new element added by push_heap(), in O(logN) time.
- 2 These properties make heaps useful as priority queues.
- 3 make_heap() converts a range into a heap and sort_heap() turns a heap into a sorted sequence.

25.3.6.1 push_heap [lib.push.heap] template<class RandomAccessIterator> void push heap(RandomAccessIterator first, RandomAccessIterator last); template<class RandomAccessIterator, class Compare> void push heap(RandomAccessIterator first, RandomAccessIterator last, Compare comp); **Requires:** The range [first, last - 1) shall be a valid heap. **Effects:** Places the value in the location last - 1 into the resulting heap [first, last). **Complexity:** At most log(last - first) comparisons. 25.3.6.2 pop heap [lib.pop.heap] template<class RandomAccessIterator> void pop_heap(RandomAccessIterator first, RandomAccessIterator last); template<class RandomAccessIterator, class Compare> void pop_heap(RandomAccessIterator first, RandomAccessIterator last, Compare comp); **Requires:** The range [first, last) shall be a valid heap. Effects: Swaps the value in the location first with the value in the location last - 1 and makes [first, last - 1) into a heap. **Complexity:** At most 2 * log(last - first) comparisons. 25.3.6.3 make_heap [lib.make.heap] template<class RandomAccessIterator> void make_heap(RandomAccessIterator first, RandomAccessIterator last); template<class RandomAccessIterator, class Compare> void make_heap(RandomAccessIterator first, RandomAccessIterator last, Compare comp); **Effects:** Constructs a heap out of the range [first, last). **Complexity:** At most 3 * (last - first) comparisons. [lib.sort.heap] 25.3.6.4 sort heap template<class RandomAccessIterator> void sort_heap(RandomAccessIterator first, RandomAccessIterator last); template<class RandomAccessIterator, class Compare> Compare comp); **Effects:** Sorts elements in the heap [first, last). **Complexity:** At most NlogN comparisons (where N == last - first). **Notes:** Not stable. 25.3.7 Minimum and maximum [lib.alg.min.max] template<class T> const T& min(const T& a, const T& b); template<class T, class Compare> const T& min(const T& a, const T& b, Compare comp); **Requires:** Type T is LessThanComparable (20.1.2) and CopyConstructible (20.1.3). **Returns:** The smaller value.

Notes: Returns the first argument when the arguments are equivalent.

```
template<class T> const T& max(const T& a, const T& b);
template<class T, class Compare>
    const T& max(const T& a, const T& b, Compare comp);

Requires: Type T is LessThanComparable (20.1.2) and CopyConstructible (20.1.3).
Returns: The larger value.
Notes: Returns the first argument when the arguments are equivalent.
template<class ForwardIterator>
    ForwardIterator min_element(ForwardIterator first, ForwardIterator last);
template<class ForwardIterator, class Compare>
    ForwardIterator min_element(ForwardIterator first, ForwardIterator last, Compare comp);
```

Returns: The first iterator i in the range [first, last) such that for any iterator j in the range [first, last) the following corresponding conditions hold: !(*j < *i) or comp(*j, *i) == false

Complexity: Exactly max((last - first) - 1, 0) applications of the corresponding comparisons.

Returns: The first iterator i in the range [first, last) such that for any iterator j in the range [first, last) the following corresponding conditions hold: !(*i < *j) or comp(*i, *j) == false.

Complexity: Exactly max((last - first) - 1, 0) applications of the corresponding comparisons.

25.3.8 Lexicographical comparison

[lib.alg.lex.comparison]

Returns: true if the sequence of elements defined by the range [first1, last1) is lexicographically less than the sequence of elements defined by the range [first2, last2). Returns false otherwise.

Complexity: At most min((last1 - first1), (last2 - first2)) applications of the corresponding comparison.

Notes: If two sequences have the same number of elements and their corresponding elements are equivalent, then neither sequence is lexicographically less than the other. If one sequence is a prefix of the other, then the shorter sequence is lexicographically less than the longer sequence. Otherwise, the lexicographical comparison of the sequences yields the same result as the comparison of the first corresponding pair of elements that are not equivalent.

```
for (i = first1, j = first2;
    i != last1 && j != last2 && !(*i < *j) && !(*j < *i);
    ++i, ++j);
return j == last2 ? false : i == last1 || *i < *j;</pre>
```

25.3.9 Permutation generators

[lib.alg.permutation.generators]

Effects: Takes a sequence defined by the range [first, last) and transforms it into the next permutation. The next permutation is found by assuming that the set of all permutations is lexicographically sorted with respect to operator or comp. If such a permutation exists, it returns true. Otherwise, it transforms the sequence into the smallest permutation, that is, the ascendingly sorted one, and returns false.

DRAFT: 28 May 1996

```
Complexity: At most (last - first)/2 swaps.
```

Effects: Takes a sequence defined by the range [first, last) and transforms it into the previous permutation. The previous permutation is found by assuming that the set of all permutations is lexicographically sorted with respect to operator< or comp.

Returns: true if such a permutation exists. Otherwise, it transforms the sequence into the largest permutation, that is, the descendingly sorted one, and returns false.

Complexity: At most (last - first)/2 swaps.

25.4 C library algorithms

[lib.alg.c.library]

1 Header <cstdlib> (partial, Table 88):

Table 88—Header <cstdlib> synopsis

Type	Name(s)	
Functions:	bsearch	qsort

2 The contents are the same as the Standard C library.

[Note: For the Standard C library function:

the function argument *compar* shall have extern "C" linkage (7.5). Also, since *compar()* may throw an exception, qsort() is allowed to propagate the exception (17.3.4.8). —*end note*]

SEE ALSO: ISO C subclause 7.10.5.

- 1 This clause describes components that C++ programs may use to perform seminumerical operations.
- The following subclauses describe components for complex number types, numeric (*n*-at-a-time) arrays, generalized numeric algorithms, and facilities included from the ISO C library, as summarized in Table 89:

Subclause	Header(s)
26.1 Requirements	
26.2 Complex numbers	<complex></complex>
26.3 Numeric arrays	<valarray></valarray>
26.4 Generalized numeric operations	<numeric></numeric>
26.5 C library	<cmath></cmath>
20.3 C Hotary	<cstdlib></cstdlib>

Table 89—Numerics library summary

26.1 Numeric type requirements

[lib.numeric.requirements]

- The complex and valarray components are parameterized by the type of information they contain and manipulate. A C++ program shall instantiate these components with types that satisfy the following requirements: 220)
 - T is not an abstract class (it has no pure virtual member functions);
 - T is not a reference type;
 - T is not cv-qualified;
 - If T is a class, it has a public default constructor;
 - If T is a class, it has a public copy constructor with the signature $T::T(const\ T\&)$
 - If T is a class, it has a public destructor;
 - If T is a class, it has a public assignment operator whose signature is either T& T::operator=(const T&) or T& T::operator=(T)
 - If *T* is a class, its assignment operator, copy and default constructors, and destructor must correspond to each other in the following sense: Initialization of raw storage using the default constructor, followed by assignment, is semantically equivalent to initialization of raw storage using the copy constructor. Destruction of an object, followed by initialization of its raw storage using the copy constructor, is semantically equivalent to assignment to the original object.

[*Note:* This rule states that there must not be any subtle differences in the semantics of initialization versus assignment. This gives an implementation considerable flexibility in how arrays are initialized. [*Example:* An implementation is allowed to initialize a valarray by allocating storage using the new

²²⁰⁾ In other words, value types. These include built-in arithmetic types, pointers, the library class complex, and instantiations of valarray for value types.

operator (which implies a call to the default constructor for each element) and then assigning each element its value. Or the implementation can allocate raw storage and use the copy constructor to initialize each element. —end example]

If the distinction between initialization and assignment is important for a class, or if it fails to satisfy any of the other conditions listed above, the programmer should use vector (23.2.5) instead of valarray for that class; —end note]

- If T is a class, it does not overload unary operator&.
- In addition, many member and related functions of valarray<T> can be successfully instantiated and will exhibit well-defined behavior if and only if T satisfies additional requirements specified for each such member or related function.
- 3 [Example: It is valid to instantiate valarray<complex>, but operator>() will not be successfully instantiated for valarray<complex> operands, since complex does not have any ordering operators.

 —end example]

26.2 Complex numbers

[lib.complex.numbers]

1 The header <complex> defines a template class, and numerous functions for representing and manipulating complex numbers.

Header <complex> synopsis

```
namespace std {
 template<class T> class complex;
 class complex<float>;
 class complex<double>;
 class complex<long double>;
 // 26.2.5 operators:
 template<class T>
   complex<T> operator+(const complex<T>&, const complex<T>&);
 template<class T> complex<T> operator+(const complex<T>&, T);
 template<class T> complex<T> operator+(T, const complex<T>&);
 template<class T> complex<T> operator-(const complex<T>&, const complex<T>&);
 template<class T> complex<T> operator-(const complex<T>&, T);
 template<class T> complex<T> operator-(T, const complex<T>&);
 template<class T> complex<T> operator*(const complex<T>&, const complex<T>&);
 template<class T> complex<T> operator*(const complex<T>&, T);
 template<class T> complex<T> operator*(T, const complex<T>&);
 template<class T> complex<T> operator/(const complex<T>&, const complex<T>&);
 template<class T> complex<T> operator/(const complex<T>&, const complex<T>&);
 template<class T> complex<T> operator/(T, const complex<T>&);
 template<class T> complex<T> operator+(const complex<T>&);
 template<class T> complex<T> operator-(const complex<T>&);
 template<class T> bool operator==(const complex<T>&, const complex<T>&);
 template<class T> bool operator==(const complex<T>&, T);
 template<class T> bool operator==(T, const complex<T>&);
 template<class T> bool operator!=(const complex<T>&, const complex<T>&);
 template<class T> bool operator!=(const complex<T>&, T);
 template<class T> bool operator!=(T, const complex<T>&);
```

template < class T, class charT, class traits >

```
basic_istream<charT, traits>&
 operator>>(basic_istream<charT, traits>&, complex<T>&);
 template < class T, class charT, class traits >
 basic_ostream<charT, traits>&
 operator<<(basic_ostream<charT, traits>&, const complex<T>&);
  // 26.2.6 values:
 template<class T> T real(const complex<T>&);
 template<class T> T imag(const complex<T>&);
  template<class T> T abs(const complex<T>&);
  template<class T> T arg(const complex<T>&);
  template<class T> T norm(const complex<T>&);
  template<class T> complex<T> conj(const complex<T>&);
  template<class T> complex<T> polar(T, T);
  // 26.2.7 transcendentals:
  template<class T> complex<T> acos (const complex<T>&);
  template<class T> complex<T> asin (const complex<T>&);
  template<class T> complex<T> atan (const complex<T>&);
  template<class T> complex<T> atan2(const complex<T>&, const complex<T>&);
  template<class T> complex<T> atan2(const complex<T>&, T);
  template<class T> complex<T> atan2(T, const complex<T>&);
  template<class T> complex<T> cos (const complex<T>&);
  template<class T> complex<T> cosh (const complex<T>&);
  template<class T> complex<T> exp (const complex<T>&);
  template<class T> complex<T> log (const complex<T>&);
  template<class T> complex<T> log10(const complex<T>&);
 template<class T> complex<T> pow(const complex<T>&, int);
  template<class T> complex<T> pow(const complex<T>&, T);
  template<class T> complex<T> pow(const complex<T>&, const complex<T>&);
  template<class T> complex<T> pow(T, const complex<T>&);
  template<class T> complex<T> sin (const complex<T>&);
  template<class T> complex<T> sinh (const complex<T>&);
 template<class T> complex<T> sqrt (const complex<T>&);
 template<class T> complex<T> tan (const complex<T>&);
 template<class T> complex<T> tanh (const complex<T>&);
}
26.2.1 Template class complex
                                                                      [lib.complex]
namespace std {
 template<class T>
 class complex {
 public:
   typedef T value_type;
   complex(T re = T(), T im = T());
   template<class X> complex(const complex<X>&);
```

ı

```
T real() const;
   T imag() const;
   complex<T>& operator= (const T&);
   complex<T>& operator+=(const T&);
   complex<T>& operator-=(const T&);
   complex<T>& operator*=(const T&);
   complex<T>& operator/=(const T&);
    template<class X> complex<T>& operator= (const complex<X>&);
    template<class X> complex<T>& operator+=(const complex<X>&);
    template<class X> complex<T>& operator-=(const complex<X>&);
    template<class X> complex<T>& operator*=(const complex<X>&);
    template<class X> complex<T>& operator/=(const complex<X>&);
  };
template<class T> complex<T> operator+(const complex<T>&, T);
template<class T> complex<T> operator+(T, const complex<T>&);
template<class T> complex<T> operator-(const complex<T>&, T);
template<class T> complex<T> operator-(T, const complex<T>&);
template<class T> complex<T> operator*(const complex<T>&, T);
template<class T> complex<T> operator*(T, const complex<T>&);
template<class T> complex<T> operator/(const complex<T>&, T);
template<class T> complex<T> operator/(T, const complex<T>&);
template<class T> complex<T> operator==(const complex<T>&, T);
template<class T> complex<T> operator==(T, const complex<T>&);
template<class T> complex<T> operator!=(const complex<T>&, T);
template<class T> complex<T> operator!=(T, const complex<T>&);
```

Box 96

(David Vandevoorde) I suspect the scalar argument really should be passed by reference to const as is done elsewhere in the library (for the generic case, that is).

Box 97

Change: Collapsed the three constructors into one with default arguments to match [lib.complex.members].

—ark

1 The class complex describes an object that can store the Cartesian components, real() and imag(), of a complex number.

26.2.2 complex specializations

[lib.complex.special]

```
class complex<float> {
public:
   typedef float value_type;

  complex(float re = 0.0f, float im = 0.0f);
  explicit complex(const complex<double>&);
  explicit complex(const complex<long double>&);
```

```
float real() const;
  float imag() const;
 complex<float>& operator= (float);
 complex<float>& operator+=(float);
 complex<float>& operator-=(float);
 complex<float>& operator*=(float);
 complex<float>& operator/=(float);
  template<class X> complex<float>& operator= (const complex<X>&);
  template<class X> complex<float>& operator+=(const complex<X>&);
  template<class X> complex<float>& operator-=(const complex<X>&);
  template<class X> complex<float>& operator*=(const complex<X>&);
  template<class X> complex<float>& operator/=(const complex<X>&);
};
class complex<double> {
public:
 typedef double value_type;
 complex(double re = 0.0, double im = 0.0);
 complex(const complex<float>&);
 explicit complex(const complex<long double>&);
 double real() const;
 double imag() const;
 complex<double>& operator= (double);
 complex<double>& operator+=(double);
 complex<double>& operator-=(double);
  complex<double>& operator*=(double);
 complex<double>& operator/=(double);
  template<class X> complex<double>& operator= (const complex<X>&);
  template<class X> complex<double>& operator+=(const complex<X>&);
  template<class X> complex<double>& operator-=(const complex<X>&);
 template<class X> complex<double>& operator*=(const complex<X>&);
  template<class X> complex<double>& operator/=(const complex<X>&);
};
class complex<long double> {
public:
 typedef long double value_type;
 complex(long double re = 0.0L, long double im = 0.0L);
 complex(const complex<float>&);
 complex(const complex<double>&);
```

```
long double real() const;
long double imag() const;

complex<long double>& operator= (long double&);
complex<long double>& operator+=(long double&);
complex<long double>& operator-=(long double&);
complex<long double>& operator*=(long double&);
complex<long double>& operator/=(long double&);

template<class X> complex<long double>& operator= (const complex<X>&);
template<class X> complex<long double>& operator+=(const complex<X>&);
template<class X> complex<long double>& operator-=(const complex<X>&);
template<class X> complex<long double>& operator-=(const complex<X>&);
template<class X> complex<long double>& operator*=(const complex<X>&);
template<class X> complex<long double>& operator/=(const complex<X>&);
template<class X> complex<long double>& operator/=(const complex<X>&);
};
```

26.2.3 complex member functions

[lib.complex.members]

```
template<class T> complex(T re = T(), T im = T());
```

Effects: Constructs an object of class complex.

Postcondition: real() == re && imag() == im.

26.2.4 complex member operators

[lib.complex.member.ops]

```
complex<T>& operator+=(const T& rhs);
```

Effects: Adds the scalar value *rhs* to the real part of the complex value *this and stores the result in the real part of *this, leaving the imaginary part unchanged.

```
Returns: *this.
```

1

```
complex<T>& operator = (const T& rhs);
```

Effects: Subtracts the scalar value *rhs* from the real part of the complex value *this and stores the result in the real part of *this, leaving the imaginary part unchanged.

```
Returns: *this.
```

```
complex<T>& operator*=(const T& rhs);
```

Effects: Multiplies the scalar value *rhs* by the complex value *this and stores the result in *this.

Returns: *this.

```
complex<T>& operator/=(const T& rhs);
```

Effects: Divides the scalar value *rhs* into the complex value *this and stores the result in *this.

Returns: *this.

```
template<class T> complex<T>& operator+=(const complex<T>& rhs);
```

Effects: Adds the complex value *rhs* to the complex value *this and stores the sum in *this.

Returns: *this.

```
template<class T> complex<T>& operator-=(const complex<T>& rhs);
```

Effects: Subtracts the complex value *rhs* from the complex value *this and stores the difference in *this.

Returns: *this.

```
template<class T> complex<T>& operator*=(const complex<T>& rhs);
```

Effects: Multiplies the complex value *rhs* by the complex value *this and stores the product in *this.

```
Returns: *this.
template<class T> complex<T>& operator/=(const complex<T>& rhs);
Effects: Divides the complex value rhs into the complex value *this and stores the quotient in *this.
Returns: *this.
                                                                    [lib.complex.ops]
26.2.5 complex non-member operations
template<class T> complex<T> operator+(const complex<T>& lhs);
Notes: unary operator.
Returns: complex<T>(1hs).
template<class T>
  complex<T> operator+(const complex<T>& 1hs, const complex<T>& rhs);
template<class T> complex<T> operator+(const complex<T>& lhs, T rhs);
template<class T> complex<T> operator+(T lhs, const complex<T>& rhs);
Returns: complex<T>(1hs) += rhs.
template<class T> complex<T> operator-(const complex<T>& lhs);
Notes: unary operator.
Returns: complex<T>(-lhs.real(),-lhs.imag()).
template<class T>
  complex<T> operator-(const complex<T>& lhs, const complex<T>& rhs);
template<class T> complex<T> operator-(const complex<T>& lhs, T rhs);
template<class T> complex<T> operator-(T lhs, const complex<T>& rhs);
Returns: complex<T>(1hs) -= rhs.
template<class T>
 complex<T> operator*(const complex<T>& lhs, const complex<T>& rhs);
template<class T> complex<T> operator*(const complex<T>& lhs, T rhs);
template<class T> complex<T> operator*(T lhs, const complex<T>& rhs);
Returns: complex<T>(lhs) *= rhs.
template<class T>
  complex<T> operator/(const complex<T>& lhs, const complex<T>& rhs);
template<class T> complex<T> operator/(const complex<T>& lhs, T rhs);
template<class T> complex<T> operator/(T lhs, const complex<T>& rhs);
Returns: complex<T>(1hs) /= rhs.
template<class T>
 bool operator==(const complex<T>& lhs, const complex<T>& >rhs);
template<class T> bool operator==(const complex<T>& lhs, T rhs);
template<class T> bool operator==(T 1hs, const complex<T>& rhs);
Returns: lhs.real() == rhs.real() \&\& lhs.imag() == rhs.imag().
Notes: The imaginary part is assumed to be T(), or 0.0, for the T arguments.
template<class T>
 bool operator!=(complex<T>& lhs, complex<T>& rhs);
template<class T> bool operator!=(complex<T>& lhs, T rhs);
template<class T> bool operator!=(T lhs, complex<T>& rhs);
Returns: rhs.real() != lhs.real() || rhs.imag() != lhs.imag().
template<class T, class charT, class traits>
basic_istream<charT, traits>&
```

operator>>(basic_istream<charT, traits>& is, complex<T>& x);

Effects: Extracts a complex number x of the form: u, (u), or (u,v), where u is the real part and v is the imaginary part (27.6.1.2).

Requires: The input values be convertible to T.

```
If bad input is encountered, calls is.setstate(ios::failbit) (which may throw ios::failure(27.4.4.3).
```

Returns: is.

```
template<class T, class charT, class traits>
basic_ostream<charT, traits>&
  operator<<(basic_ostream<charT, traits>& o, const complex<T>& x);
```

Effects: inserts the complex number x onto the stream o as if it were implemented as follows:

```
template<class T, class charT, class traits>
basic_ostream<charT, traits>&
  operator<<(basic_ostream<charT, traits>& o, const complex<T>& x)
{
     basic_ostringstream<charT, traits> s;
     s.flags(o.flags());
     s.imbue(o.getloc());
     s.precision(o.precision());
     s << '(' << x.real() << "," << x.imag() << ')' << ends;
     return o << s.str();
}</pre>
```

26.2.6 complex value operations

[lib.complex.value.ops]

```
Returns: x.real().
template<class T> T imag(const complex<T>& x);

Returns: x.imag().
template<class T> T abs(const complex<T>& x);

Returns: the magnitude of x.
template<class T> T arg(const complex<T>& x);

Returns: the phase angle of x.
template<class T> T norm(const complex<T>& x);

Returns: the squared magnitude of x.
template<class T> T complex<T>& x);

Returns: the squared magnitude of x.
template<class T> complex<T> conj(const complex<T>& x);

Returns: the complex conjugate of x.
```

Returns: the complex value corresponding to a complex number whose magnitude is *rho* and whose phase angle is *theta*.

26.2.7 complex transcendentals

[lib. complex. transcendentals]

```
template<class T> complex<T> acos (const complex<T>& x);
template<class T> complex<T> asin (const complex<T>& x);
template<class T> complex<T> atan (const complex<T>& x);
template<class T> complex<T> atan2(const complex<T>& x);
template<class T> complex<T> atan2(const complex<T>& x, T y);
template<class T> complex<T> atan2(T x, const complex<T>& y);
template<class T> complex<T> cos (const complex<T>& x);
\label{template}  \mbox{template$<$class T>$ complex$<$T>$ cosh (const complex$<$T>& $x$);} 
\label{template}  \mbox{template$<$class T>$ complex$<$T>$ exp (const complex$<$T>& x)$;} 
template<class T> complex<T> log (const complex<T>& x);
template<class T> complex<T> log10(const complex<T>& x);
template<class T>
 complex<T> pow(const complex<T>& x, const complex<T>& y);
template<class T> complex<T> pow (const complex<T>& x, T y);
template<class T> complex<T> pow (T x, const complex<T>& y);
template<class T> complex<T> pow (const complex<T>& x, int y);
template<class T> complex<T> sin (const complex<T>& x);
template<class T> complex<T> sinh (const complex<T>& x);
template<class T> complex<T> sqrt (const complex<T>& x);
template<class T> complex<T> tan (const complex<T>& x);
template<class T> complex<T> tanh (const complex<T>& x);
```

- Each of these functions returns a complex value corresponding to the mathematical function (26.5) computed for complex arguments.
- The sqrt function returns the complex value whose phase angle is greater than -\$pi\$/2 and less than or equal to \$pi\$/2. All other functions which can produce multiple values return a complex value whose imaginary part is greater than -\$pi\$ and less than or equal to \$pi\$.

Box 98

(David Vandevoorde) This last sentence is erroneous as acknowledged during the formal voting session in Santa Cruz. The following is wording that is somewhat closer to what was intended: The log function returns the complex value whose phase angle is greater than -\$pi\$ and less than \$pi\$ (I believe equality should not be included). The remaining multivalued functions should return the complex values that ensue from their canonical reduction in terms of the log function.

complex arguments.

26.3 Numeric arrays

[lib.numarray]

Header <valarray> synopsis

```
#include <cstddef>
                      // for size_t
namespace std {
 template<class T> class valarray;
                                          // An array of type T
 class slice;
                                          // a BLAS-like slice out of an array
 template<class T> class slice_array;
                                          // a generalized slice out of an array
 class qslice;
 template<class T> class gslice_array;
 template<class T> class mask_array;
                                          // a masked array
 template<class T> class indirect_array; // an indirected array
 template<class T> valarray<T> operator*
    (const valarray<T>&, const valarray<T>&);
 template<class T> valarray<T> operator* (const valarray<T>&, const T&);
 template<class T> valarray<T> operator* (const T&, const valarray<T>&);
```

```
template<class T> valarray<T> operator/
  (const valarray<T>&, const valarray<T>&);
template<class T> valarray<T> operator/ (const valarray<T>&, const T&);
template<class T> valarray<T> operator/ (const T&, const valarray<T>&);
template<class T> valarray<T> operator%
  (const valarray<T>&, const valarray<T>&);
template<class T> valarray<T> operator% (const valarray<T>&, const T&);
template<class T> valarray<T> operator% (const T&, const valarray<T>&);
template<class T> valarray<T> operator+
  (const valarray<T>&, const valarray<T>&);
template<class T> valarray<T> operator+ (const valarray<T>&, const T&);
template<class T> valarray<T> operator+ (const T&, const valarray<T>&);
template<class T> valarray<T> operator-
  (const valarray<T>&, const valarray<T>&);
template<class T> valarray<T> operator- (const valarray<T>&, const T&);
template<class T> valarray<T> operator- (const T&, const valarray<T>&);
template<class T> valarray<T> operator^
  (const valarray<T>&, const valarray<T>&);
template<class T> valarray<T> operator^ (const valarray<T>&, const T&);
template<class T> valarray<T> operator^ (const T&, const valarray<T>&);
template<class T> valarray<T> operator&
  (const valarray<T>&, const valarray<T>&);
template<class T> valarray<T> operator& (const valarray<T>&, const T&);
template<class T> valarray<T> operator& (const T&, const valarray<T>&);
template<class T> valarray<T> operator|
  (const valarray<T>&, const valarray<T>&);
template<class T> valarray<T> operator | (const valarray<T>&, const T&);
template<class T> valarray<T> operator| (const T&, const valarray<T>&);
template<class T> valarray<T> operator<<
 (const valarray<T>&, const valarray<T>&);
template<class T> valarray<T> operator<<(const valarray<T>&, const T&);
template<class T> valarray<T> operator<<(const T&, const valarray<T>&);
template<class T> valarray<T> operator>>
  (const valarray<T>&, const valarray<T>&);
template<class T> valarray<T> operator>>(const valarray<T>&, const T&);
template<class T> valarray<T> operator>>(const T&, const valarray<T>&);
template<class T> valarray<T> operator&&
  (const valarray<T>&, const valarray<T>&);
template<class T> valarray<T> operator&&(const valarray<T>&, const T&);
template<class T> valarray<T> operator&&(const T&, const valarray<T>&);
template<class T> valarray<T> operator | |
  (const valarray<T>&, const valarray<T>&);
template<class T> valarray<T> operator | (const valarray<T>&, const T&);
template<class T> valarray<T> operator||(const T&, const valarray<T>&);
```

26.3 Numeric arrays DRAFT: 28 May 1996 Numerics library 26–11

```
template<class T>
 valarray<bool> operator==(const valarray<T>&, const valarray<T>&);
template<class T> valarray<bool> operator==(const valarray<T>&, const T&);
template<class T> valarray<bool> operator==(const T&, const valarray<T>&);
template<class T>
 valarray<bool> operator!=(const valarray<T>&, const valarray<T>&);
template<class T> valarray<bool> operator!=(const valarray<T>&, const T&);
template<class T> valarray<bool> operator!=(const T&, const valarray<T>&);
template<class T>
 valarray<bool> operator< (const valarray<T>&, const valarray<T>&);
template<class T> valarray<bool> operator< (const valarray<T>&, const T&);
template<class T> valarray<bool> operator< (const T&, const valarray<T>&);
template<class T>
 valarray<bool> operator> (const valarray<T>&, const valarray<T>&);
template<class T> valarray<bool> operator> (const valarray<T>&, const T&);
template<class T> valarray<bool> operator> (const T&, const valarray<T>&);
template < class T >
 valarray<bool> operator<=(const valarray<T>&, const valarray<T>&);
template<class T> valarray<bool> operator<=(const valarray<T>&, const T&);
template<class T> valarray<bool> operator<=(const T&, const valarray<T>&);
template<class T>
 valarray<bool> operator>=(const valarray<T>&, const valarray<T>&);
template<class T> valarray<bool> operator>=(const valarray<T>&, const T&);
template<class T> valarray<bool> operator>=(const T&, const valarray<T>&);
template<class T> T min(const valarray<T>&);
template<class T> T max(const valarray<T>&);
template<class T> valarray<T> abs (const valarray<T>&);
template<class T> valarray<T> acos (const valarray<T>&);
template<class T> valarray<T> asin (const valarray<T>&);
template<class T> valarray<T> atan (const valarray<T>&);
template<class T> valarray<T> atan2(const valarray<T>&, const valarray<T>&);
template<class T> valarray<T> atan2(const valarray<T>&, const T&);
template<class T> valarray<T> atan2(const T&, const valarray<T>&);
template<class T> valarray<T> cos (const valarray<T>&);
template<class T> valarray<T> cosh (const valarray<T>&);
template<class T> valarray<T> exp (const valarray<T>&);
template<class T> valarray<T> log (const valarray<T>&);
template<class T> valarray<T> log10(const valarray<T>&);
template<class T> valarray<T> pow (const valarray<T>&, const valarray<T>&);
template<class T> valarray<T> pow (const valarray<T>&, const T&);
template<class T> valarray<T> pow (const T&, const valarray<T>&);
template<class T> valarray<T> sin (const valarray<T>&);
template<class T> valarray<T> sinh (const valarray<T>&);
template<class T> valarray<T> sqrt (const valarray<T>&);
template<class T> valarray<T> tan (const valarray<T>&);
template<class T> valarray<T> tanh (const valarray<T>&);
```

The header <valarray> defines five template classes (valarray, slice_array, gslice_array, mask_array, and indirect_array), two classes (slice and gslice), and a series of related function signatures for representing and manipulating arrays of values.

}

- 2 The valarray array classes are defined to be free of certain forms of aliasing, thus allowing operations on these classes to be optimized.
- These library functions are permitted to throw a bad_alloc (18.4.2.1) exception if there are not sufficient resources available to carry out the operation. Note that the exception is not mandated.

Box 99

ISSUE: The descriptions of valarray and the associated classes which follow lack any discussion of possible exceptions.

26.3.1 Template class valarray

[lib.template.valarray]

```
namespace std {
 template<class T> class valarray {
 public:
                                                                                ١
   typedef T value_type;
   // 26.3.1.1 construct/destroy:
   valarray();
   explicit valarray(size_t);
   valarray(const T&, size_t);
   valarray(const T*, size_t);
   valarray(const valarray&);
   valarray(const slice_array<T>&);
   valarray(const gslice_array<T>&);
   valarray(const mask_array<T>&);
   valarray(const indirect_array<T>&);
   ~valarray();
  // 26.3.1.2 assignment:
   valarray<T>& operator=(const valarray<T>&);
   valarray<T>& operator=(const T&);
   valarray<T>& operator=(const slice_array<T>&);
   valarray<T>& operator=(const gslice_array<T>&);
   valarray<T>& operator=(const mask_array<T>&);
   valarray<T>& operator=(const indirect_array<T>&);
  // 26.3.1.3 element access:
   Т
                     operator[](size_t) const;
   T&
                     operator[](size_t);
  // _lib.valarray.subset_ subset operations:
   valarray<T> operator[](slice) const;
   slice_array<T> operator[](slice);
valarray<T> operator[](const gslice&) const;
   gslice_array<T> operator[](const gslice&);
   indirect_array<T> operator[](const valarray<size_t>&);
  // 26.3.1.5 unary operators:
   valarray<T> operator+() const;
   valarray<T> operator-() const;
   valarray<T> operator~() const;
   valarray<T> operator!() const;
```

```
// 26.3.1.6 computed assignment:
 valarray<T>& operator*= (const T&);
 valarray<T>& operator/= (const T&);
 valarray<T>& operator%= (const T&);
 valarray<T>& operator+= (const T&);
 valarray<T>& operator-= (const T&);
 valarray<T>& operator^= (const T&);
 valarray<T>& operator&= (const T&);
 valarray<T>& operator |= (const T&);
 valarray<T>& operator<<=(const T&);</pre>
 valarray<T>& operator>>=(const T&);
 valarray<T>& operator*= (const valarray<T>&);
 valarray<T>& operator/= (const valarray<T>&);
 valarray<T>& operator%= (const valarray<T>&);
 valarray<T>& operator+= (const valarray<T>&);
 valarray<T>& operator-= (const valarray<T>&);
 valarray<T>& operator^= (const valarray<T>&);
 valarray<T>& operator = (const valarray<T>&);
 valarray<T>& operator&= (const valarray<T>&);
 valarray<T>& operator<<=(const valarray<T>&);
 valarray<T>& operator>>=(const valarray<T>&);
// 26.3.1.7 member functions:
 size_t length() const;
 operator T*();
 operator const T*() const;
      sum() const;
 т
      min() const;
 т
      max() const;
 valarray<T> shift (int) const;
 valarray<T> cshift(int) const;
 valarray<T> apply(T func(T)) const;
 valarray<T> apply(T func(const T&)) const;
 void free();
                                                                                 void resize(size_t sz, const T& c = T());
```

- The template class valarray< T> is a one-dimensional smart array, with elements numbered sequentially from zero. It is a representation of the mathematical concept of an ordered set of values. The illusion of higher dimensionality may be produced by the familiar idiom of computed indices, together with the powerful subsetting capabilities provided by the generalized subscript operators. ²²¹⁾
- 2 An implementation is permitted to qualify any of the functions declared in <valarray> as inline.

26.3.1.1 valarray constructors

[lib.valarray.cons]

valarray();

Effects: Constructs an object of class valarray<T>, ²²²⁾ which has zero length until it is passed into a library function as a modifiable lvalue or through a non-constant this pointer. This default constructor is essential, since arrays of valarray are likely to prove useful. There must also be a way to

The intent is to specify an array template that has the minimum functionality necessary to address aliasing ambiguities and the proliferation of temporaries. Thus, the valarray template is neither a matrix class nor a field class. However, it is a very useful building block for designing such classes.

222) For convenience, such objects are referred to as "arrays" throughout the remainder of subclause 26.3.

DRAFT: 28 May 1996

change the size of an array after initialization; this is supplied by the semantics of the assignment operator.

```
explicit valarray(size_t);
```

The array created by this constructor has a length equal to the value of the argument. The elements of the array are constructed using the default constructor for the instantiating type T.

```
valarray(const T&, size_t);
```

The array created by this constructor has a length equal to the second argument. The elements of the array are initialized with the value of the first argument.

```
valarray(const T*, size_t);
```

The array created by this constructor has a length equal to the second argument n. The values of the elements of the array are initialized with the first n values pointed to by the first argument. If the value of the second argument is greater than the number of values pointed to by the first argument, the behavior is undefined. This constructor is the preferred method for converting a C array to a valarray object.

```
valarray(const valarray<T>&);
```

The array created by this constructor has the same length as the argument array. The elements are initialized with the values of the corresponding elements of the argument array. This copy constructor creates a distinct array rather than an alias. Implementations in which arrays share storage are permitted, but they must implement a copy-on-reference mechanism to ensure that arrays are conceptually distinct.

```
valarray(const slice_array<T>&);
valarray(const gslice_array<T>&);
valarray(const mask_array<T>&);
valarray(const indirect_array<T>&);
```

5 These conversion constructors convert one of the four reference templates to a valarray.

```
~valarray();
```

26.3.1.2 valarray assignment

[lib.valarray.assign]

```
valarray<T>& operator=(const valarray<T>&);
```

Each element of the *this array is assigned the value of the corresponding element of the argument array.

The resulting behavior is undefined if the length of the argument array is not equal to the length of the *this array.

```
valarray<T>& operator=(const T&);
```

The scalar assignment operator causes each element of the *this array to be assigned the value of the argument.

```
valarray<T>& operator=(const slice_array<T>&);
valarray<T>& operator=(const gslice_array<T>&);
valarray<T>& operator=(const mask_array<T>&);
valarray<T>& operator=(const indirect_array<T>&);
```

- These operators allow the results of a generalized subscripting operation to be assigned directly to a valarray.
- If the value of an element in the left hand side of a valarray assignment operator depends on the value of another element in that left hand side, the resulting behavior is undefined.

26.3.1.3 valarray element access

[lib.valarray.access]

```
T operator[](size_t) const;
T& operator[](size_t);
```

- When applied to a constant array, the subscript operator returns the value of the corresponding element of the array. When applied to a non-constant array, the subscript operator returns a reference to the corresponding element of the array.
- Thus, the expression (a[i] = q, a[i]) == q evaluates as true for any non-constant valarray<T> a, any T q, and for any size_t i such that the value of i is less than the length of a.
- The expression &a[i+j] == &a[i] + j evaluates as true for all $size_t$ i and $size_t$ j such that i+j is less than the length of the non-constant array a.
- Likewise, the expression &a[i] != &b[j] evaluates as true for any two non-constant arrays a and b and for any size_t i and size_t j such that i is less than the length of a and j is less than the length of b. This property indicates an absence of aliasing and may be used to advantage by optimizing compilers. ²²³⁾
- The reference returned by the subscript operator for a non-constant array is guaranteed to be valid until the member function resize(size_t, const T&) (26.3.1.7) is called for that array or until the lifetime of that array ends, whichever happens first.
- If the subscript operator is invoked with a size_t argument whose value is not less than the length of the array, the behavior is undefined.

Box 100

(David Vandevoorde) I misdrafted motion 55 (to disassociate assignment of valarrays from resizing valarrays) in Santa Cruz saying the the paragraph above should be removed. It should have stated that only the first sentence should be removed: that is the change reflected here.

26.3.1.4 valarray subset operations

[lib.valarray.sub]

```
valarray<T> operator[](slice) const;
slice_array<T> operator[](slice);
valarray<T> operator[](const gslice&) const;
gslice_array<T> operator[](const gslice&);
valarray<T> operator[](const valarray<bool>&) const;
mask_array<T> operator[](const valarray<bool>&);
valarray<T> operator[](const valarray<size_t>&) const;
indirect_array<T> operator[](const valarray<size_t>&);
```

1 Each of these operations returns a subset of the array. The const-qualified versions return this subset as a new valarray. The non-const versions return a class template object which has reference semantics to the original array.

26.3.1.5 valarray unary operators

[lib.valarray.unary]

```
valarray<T> operator+() const;
valarray<T> operator-() const;
valarray<T> operator~() const;
valarray<T> operator!() const;
```

²²³⁾ Compilers may take advantage of inlining, constant propagation, loop fusion, tracking of pointers obtained from operator new, and other techniques to generate efficient valarrays.

- DRAFT: 28 May 1996
- Each of these operators may only be instantiated for a type *T* to which the indicated operator can be applied and for which the indicated operator returns a value which is of type & *T* or which may be unambiguously converted to type *T*.
- Each of these operators returns an array whose length is equal to the length of the array. Each element of the returned array is initialized with the result of applying the indicated operator to the corresponding element of the array.

26.3.1.6 valarray computed assignment

[lib.valarray.cassign]

```
valarray<T>& operator*= (const valarray<T>&);
valarray<T>& operator/= (const valarray<T>&);
valarray<T>& operator%= (const valarray<T>&);
valarray<T>& operator+= (const valarray<T>&);
valarray<T>& operator-= (const valarray<T>&);
valarray<T>& operator^= (const valarray<T>&);
valarray<T>& operator%= (const valarray<T>&);
valarray<T>& operator%= (const valarray<T>&);
valarray<T>& operator|= (const valarray<T>&);
valarray<T>& operator<= (const valarray<T>&);
valarray<T>& operator<== (const valarray<T>&);
valarray<T>& operator<== (const valarray<T>&);
```

- Each of these operators may only be instantiated for a type *T* to which the indicated operator can be applied. Each of these operators performs the indicated operation on each of its elements and the corresponding element of the argument array.
- 2 The array is then returned by reference.
- If the array and the argument array do not have the same length, the behavior is undefined. The appearance of an array on the left hand side of a computed assignment does not invalidate references or pointers.
- If the value of an element in the left hand side of a valarray computed assignment operator depends on the value of another element in that left hand side, the resulting behavior is undefined.

```
valarray<T>& operator*= (const T&);
valarray<T>& operator/= (const T&);
valarray<T>& operator%= (const T&);
valarray<T>& operator+= (const T&);
valarray<T>& operator-= (const T&);
valarray<T>& operator^= (const T&);
valarray<T>& operator^= (const T&);
valarray<T>& operator&= (const T&);
valarray<T>& operator|= (const T&);
valarray<T>& operator<=(const T&);
valarray<T>& operator<=(const T&);
valarray<T>& operator<>= (const T&);
```

- Each of these operators may only be instantiated for a type *T* to which the indicated operator can be applied.
- Each of these operators applies the indicated operation to each element of the array and the non-array argument.
- 7 The array is then returned by reference.
- The appearance of an array on the left hand side of a computed assignment does *not* invalidate references or pointers to the elements of the array.

26.3.1.7 valarray member functions

[lib.valarray.members]

```
size_t length() const;
```

1 This function returns the number of elements in the array.

```
operator T*();
operator const T*() const;
```

- A non-constant array may be converted to a pointer to the instantiating type. A constant array may be converted to a pointer to the instantiating type, qualified by const.
- It is guaranteed that &a[0] == (T*)a for any non-constant valarray<T> a. The pointer returned for a non-constant array (whether or not it points to a type qualified by const) is valid for the same duration as a reference returned by the size_t subscript operator. The pointer returned for a constant array is valid for the lifetime of the array. 224)

```
T sum() const;
```

This function may only be instantiated for a type T to which operator+= can be applied. This function returns the sum of all the elements of the array.

If the array has length 0, the behavior is undefined. If the array has length 1, sum returns the value of element 0. Otherwise, the returned value is calculated by applying operator+= to a copy of an element of the array and all other elements of the array in an unspecified order.

```
valarray<T> shift(int) const;
```

- This function returns an array whose length is identical to the array, but whose element values are shifted the number of places indicated by the argument.
- A positive argument value results in a left shift, a negative value in a right shift, and a zero value in no shift.
- 7 [Example: If the argument has the value -2, the first two elements of the result will be constructed using the default constructor; the third element of the result will be assigned the value of the first element of the argument; etc. —end example]

```
valarray<T> cshift(int) const;
```

- This function returns an array whose length is identical to the array, but whose element values are shifted in a circular fashion the number of places indicated by the argument.
- 9 A positive argument value results in a left shift, a negative value in a right shift, and a zero value in no shift.

```
valarray<T> apply(T func(T)) const;
valarray<T> apply(T func(const T&)) const;
```

These functions return an array whose length is equal to the array. Each element of the returned array is assigned the value returned by applying the argument function to the corresponding element of the array.

```
void free();
```

11 This function sets the length of an array to zero. ²²⁵⁾

```
void resize(size_t sz, const T& c = T());
```

This member function changes the length of the to*thisarray thenszand Resizing invalidates all pointers and references to elements in the array.

This form of access is essential for reusability and cross-language programming.

²²⁵⁾ An implementation may reclaim the storage used by the array when this function is called.

26.3.2 valarray non-member operations

[lib.valarray.nonmembers]

26.3.2.1 valarray binary operators

[lib.valarray.binary]

```
template<class T> valarray<T> operator*
    (const valarray<T>&, const valarray<T>&);
template<class T> valarray<T> operator/
    (const valarray<T>&, const valarray<T>&);
template<class T> valarray<T> operator%
    (const valarray<T>&, const valarray<T>&);
template<class T> valarray<T> operator+
    (const valarray<T>&, const valarray<T>&);
template<class T> valarray<T> operator-
    (const valarray<T>&, const valarray<T>&);
template<class T> valarray<T> operator^
    (const valarray<T>&, const valarray<T>&);
template<class T> valarray<T> operator&
    (const valarray<T>&, const valarray<T>&);
template<class T> valarray<T> operator
    (const valarray<T>&, const valarray<T>&);
template<class T> valarray<T> operator<<
    (const valarray<T>&, const valarray<T>&);
template<class T> valarray<T> operator>>
    (const valarray<T>&, const valarray<T>&);
template<class T> valarray<T> operator&&
    (const valarray<T>&, const valarray<T>&);
template<class T> valarray<T> operator | |
    (const valarray<T>&, const valarray<T>&);
```

- Each of these operators may only be instantiated for a type *T* to which the indicated operator can be applied and for which the indicated operator returns a value which is of type *T* or which can be unambiguously converted to type *T*.
- 2 Each of these operators returns an array whose length is equal to the lengths of the argument arrays. Each element of the returned array is initialized with the result of applying the indicated operator to the corresponding elements of the argument arrays.
- 3 If the argument arrays do not have the same length, the behavior is undefined.

```
template<class T> valarray<T> operator* (const valarray<T>&, const T&);
template<class T> valarray<T> operator* (const T&, const valarray<T>&);
template<class T> valarray<T> operator/ (const valarray<T>&, const T&);
template<class T> valarray<T> operator/ (const T&, const valarray<T>&);
template<class T> valarray<T> operator% (const valarray<T>&, const T&);
template<class T> valarray<T> operator% (const T&, const valarray<T>&);
template<class T> valarray<T> operator+ (const valarray<T>&, const T&);
template<class T> valarray<T> operator+ (const T&, const valarray<T>&);
template<class T> valarray<T> operator- (const valarray<T>&, const T&);
template<class T> valarray<T> operator- (const T&, const valarray<T>&);
template<class T> valarray<T> operator^ (const valarray<T>&, const T&);
template<class T> valarray<T> operator^ (const T&, const valarray<T>&);
template<class T> valarray<T> operator& (const valarray<T>&, const T&);
template<class T> valarray<T> operator& (const T&, const valarray<T>&);
template<class T> valarray<T> operator | (const valarray<T>&, const T&);
template<class T> valarray<T> operator | (const T&, const valarray<T>&);
template<class T> valarray<T> operator<<(const valarray<T>&, const T&);
template<class T> valarray<T> operator<<(const T&, const valarray<T>&);
template<class T> valarray<T> operator>>(const valarray<T>&, const T&);
template<class T> valarray<T> operator>>(const T&, const valarray<T>&);
template<class T> valarray<T> operator&&(const valarray<T>&, const T&);
template<class T> valarray<T> operator&&(const T&, const valarray<T>&);
template<class T> valarray<T> operator | (const valarray<T>&, const T&);
template<class T> valarray<T> operator | (const T&, const valarray<T>&);
```

- Each of these operators may only be instantiated for a type *T* to which the indicated operator can be applied and for which the indicated operator returns a value which is of type *T* or which can be unambiguously converted to type *T*.
- Each of these operators returns an array whose length is equal to the length of the array argument. Each element of the returned array is initialized with the result of applying the indicated operator to the corresponding element of the array argument and the non-array argument.

26.3.2.2 valarray comparison operators

[lib.valarray.comparison]

```
template<class T> valarray<bool> operator==
    (const valarray<T>&, const valarray<T>&);
template<class T> valarray<bool> operator!=
    (const valarray<T>&, const valarray<T>&);
template<class T> valarray<bool> operator<
    (const valarray<T>&, const valarray<T>&);
template<class T> valarray<bool> operator>
    (const valarray<T>&, const valarray<T>&);
template<class T> valarray<bool> operator>
    (const valarray<T>&, const valarray<T>&);
template<class T> valarray<bool> operator<=
    (const valarray<T>&, const valarray<T>&);
template<class T> valarray<bool> operator>=
    (const valarray<T>&, const valarray<T>&);
```

- Each of these operators may only be instantiated for a type *T* to which the indicated operator can be applied and for which the indicated operator returns a value which is of type *bool* or which can be unambiguously converted to type *bool*.
- Each of these operators returns a *bool* array whose length is equal to the length of the array arguments. Each element of the returned array is initialized with the result of applying the indicated operator to the corresponding elements of the argument arrays.
- 3 If the two array arguments do not have the same length, the behavior is undefined.

```
template<class T> valarray<bool> operator==(const valarray&, const T&);<br/>template<class T> valarray<bool> operator==(const T&, const valarray&);<br/>template<class T> valarray<bool> operator!=(const valarray&, const T&);<br/>template<class T> valarray<bool> operator!=(const Valarray&, const T&);<br/>template<class T> valarray<bool> operator<br/>(const valarray&, const T&);<br/>template<class T> valarray<bool> operator<br/>(const Valarray&, const T&);<br/>template<class T> valarray<br/>(const Valarray&, const Valarray&);
```

- Each of these operators may only be instantiated for a type *T* to which the indicated operator can be applied and for which the indicated operator returns a value which is of type *bool* or which can be unambiguously converted to type *bool*.
- Each of these operators returns a *bool* array whose length is equal to the length of the array argument. Each element of the returned array is initialized with the result of applying the indicated operator to the corresponding element of the array and the non-array argument.

26.3.2.3 valarray min and max functions

[lib.valarray.min.max]

```
template<class T> T min(const valarray<T>& a);
template<class T> T max(const valarray<T>& a);
```

- These functions may only be instantiated for a type *T* to which operator> and operator< may be applied and for which operator> and operator< return a value which is of type *bool* or which can be unambiguously converted to type *bool*.
- These functions return the minimum (a.min()) or maximum (a.max()) value found in the argument array a.
- The value returned for an array of length 0 is undefined. For an array of length 1, the value of element 0 is returned. For all other array lengths, the determination is made using operator> and operator<, in a manner analogous to the application of operator+= for the sum function.

26.3.2.4 valarray transcendentals

[lib.valarray.transcend]

```
template<class T> valarray<T> abs (const valarray<T>&);
template<class T> valarray<T> acos (const valarray<T>&);
template<class T> valarray<T> asin (const valarray<T>&);
template<class T> valarray<T> atan (const valarray<T>&);
template<class T> valarray<T> atan2
    (const valarray<T>&, const valarray<T>&);
template<class T> valarray<T> atan2(const valarray<T>&, const T&);
template<class T> valarray<T> atan2(const T&, const valarray<T>&);
template<class T> valarray<T> cos (const valarray<T>&);
template<class T> valarray<T> cosh (const valarray<T>&);
template<class T> valarray<T> exp (const valarray<T>&);
template<class T> valarray<T> log (const valarray<T>&);
template<class T> valarray<T> log10(const valarray<T>&);
template<class T> valarray<T> pow
    (const valarray<T>&, const valarray<T>&);
template<class T> valarray<T> pow (const valarray<T>&, const T&);
template<class T> valarray<T> pow   (const T&, const valarray<T>&);
template<class T> valarray<T> sin   (const valarray<T>&);
template<class T> valarray<T> sinh (const valarray<T>&);
template<class T> valarray<T> sqrt (const valarray<T>&);
template<class T> valarray<T> tan (const valarray<T>&);
template<class T> valarray<T> tanh (const valarray<T>&);
```

Each of these functions may only be instantiated for a type *T* to which a unique function with the indicated name can be applied. This function must return a value which is of type *T* or which can be unambiguously converted to type *T*.

26.3.3 Class slice [lib.class.slice]

```
namespace std {
  class slice {
   public:
     slice();
     slice(size_t, size_t, size_t);

     size_t start() const;
     size_t length() const;
     size_t stride() const;
};
}
```

The slice class represents a BLAS-like slice from an array. Such a slice is specified by a starting index, a length, and a stride. ²²⁶⁾

26.3.3.1 slice constructors

[lib.cons.slice]

```
slice();
slice(size_t start, size_t length, size_t stride);
slice(const slice&);
```

The default constructor for slice creates a slice which specifies no elements. A default constructor is provided only to permit the declaration of arrays of slices. The constructor with arguments for a slice takes a start, length, and stride parameter.

BLAS stands for *Basic Linear Algebra Subprograms*. C++ programs may instantiate this class. See, for example, Dongarra, Du Croz, Duff, and Hammerling: *A set of Level 3 Basic Linear Algebra Subprograms*; Technical Report MCS–P1–0888, Argonne National Laboratory (USA), Mathematics and Computer Science Division, August, 1988.

2 [Example: slice(3, 8, 2) constructs a slice which selects elements 3, 5, 7, ... 17 from an array.

—end example]

26.3.3.2 slice access functions

[lib.slice.access]

```
size_t start() const;
size_t length() const;
size_t stride() const;
```

1 These functions return the start, length, or stride specified by a slice object.

26.3.4 Template class slice_array

[lib.template.slice.array]

```
namespace std {
 template <class T> class slice_array {
 public:
   typedef T value_type;
   void operator= (const valarray<T>&) const;
   void operator*= (const valarray<T>&) const;
   void operator/= (const valarray<T>&) const;
   void operator%= (const valarray<T>&) const;
   void operator+= (const valarray<T>&) const;
   void operator-= (const valarray<T>&) const;
   void operator^= (const valarray<T>&) const;
   void operator&= (const valarray<T>&) const;
   void operator = (const valarray<T>&) const;
   void operator<<=(const valarray<T>&) const;
   void operator>>=(const valarray<T>&) const;
   void fill(const T&);
  ~slice_array();
 private:
   slice_array();
   slice_array(const slice_array&);
   slice_array& operator=(const slice_array&);
        remainder implementation defined
    //
  };
}
```

1 The slice_array template is a helper template used by the slice subscript operator

```
slice_array<T> valarray<T>::operator[](slice);
```

It has reference semantics to a subset of an array specified by a slice object.

- [Example: The expression a [slice(1, 5, 3)] = b; has the effect of assigning the elements of b to a slice of the elements in a. For the slice shown, the elements selected from a are 1, 4, ..., 13. —end example]
- 3 [Note: C++ programs may not instantiate slice_array, since all its constructors are private. It is intended purely as a helper class and should be transparent to the user. —end note]

26.3.4.1 slice_array constructors

[lib.cons.slice.arr]

```
slice_array();
slice_array(const slice_array&);
```

1 The slice_array template has no public constructors. These constructors are declared to be private. These constructors need not be defined.

26.3.4.2 slice_array assignment

[lib.slice.arr.assign]

The second of these two assignment operators is declared private and need not be defined. The first has reference semantics, assigning the values of the argument array elements to selected elements of the valarray<T> object to which the slice array object refers.

26.3.4.3 slice_array computed assignment

[lib.slice.arr.comp.assign]

```
void operator*= (const valarray<T>&) const;
void operator/= (const valarray<T>&) const;
void operator%= (const valarray<T>&) const;
void operator+= (const valarray<T>&) const;
void operator-= (const valarray<T>&) const;
void operator^= (const valarray<T>&) const;
void operator^= (const valarray<T>&) const;
void operator&= (const valarray<T>&) const;
void operator|= (const valarray<T>&) const;
void operator<=(const valarray<T>&) const;
void operator<=(const valarray<T>&) const;
void operator>=(const valarray<T>&) const;
```

These computed assignments have reference semantics, applying the indicated operation to the elements of the argument array and selected elements of the valarray<T> object to which the slice_array object refers.

26.3.4.4 slice_array fill function

[lib.slice.arr.fill]

```
void fill(const T&);
```

1 This function has reference semantics, assigning the value of its argument to the elements of the valarray<T> object to which the slice_array object refers.

26.3.5 The gslice class

[lib.class.gslice]

- This class represents a generalized slice out of an array. A galice is defined by a starting offset (s), a set of lengths (l_i) , and a set of strides (d_i) . The number of lengths must equal the number of strides.
- A gslice represents a mapping from a set of indices (i_j) , equal in number to the number of strides, to a single index k. It is useful for building multidimensional array classes using the valarray template, which is one-dimensional. The set of one-dimensional index values specified by a gslice are $k = s + \sum_{i} i_j d_j$ where the multidimensional indices i_j range in value from 0 to $l_{ij} 1$.
- 3 [Example: The gslice specification

```
start = 3
length = \{2, 4, 3\}
stride = \{19, 4, 1\}
```

yields the sequence of one-dimensional indices

$$k=3+(0,1)\times19+(0,1,2,3)\times4+(0,1,2)\times1$$

which are ordered as shown in the following table:

```
(i_0, i_1, i_2, k) =
        (0, 0, 0, 3),
        (0, 0, 1, 4),
        (0, 0, 2, 5),
        (0, 1, 0, 7),
        (0, 1, 1, 8),
        (0, 1, 2, 9),
        (0, 2, 0, 11),
        (0, 2, 1, 12),
        (0, 2, 2, 13),
        (0, 3, 0, 15),
        (0, 3, 1, 16),
        (0, 3, 2, 17),
        (1, 0, 0, 22),
        (1, 0, 1, 23),
        (1, 3, 2, 36)
```

That is, the highest-ordered index turns fastest. —end example]

- 4 It is possible to have degenerate generalized slices in which an address is repeated.
- 5 [*Example*: If the stride parameters in the previous example are changed to {1, 1, 1}, the first few elements of the resulting sequence of indices will be

```
(0, 0, 0, 3),
(0, 0, 1, 4),
(0, 0, 2, 5),
(0, 1, 0, 4),
(0, 1, 1, 5),
(0, 1, 2, 6),
```

—end example]

If a degenerate slice is used as the argument to the non-const version of operator[](const gslice&), the resulting behavior is undefined.

26.3.5.1 gslice constructors

[lib.gslice.cons]

The default constructor creates a gslice which specifies no elements. The constructor with arguments builds a gslice based on a specification of start, lengths, and strides, as explained in the previous section.

26.3.5.2 gslice access functions

[lib.gslice.access]

```
size_t start() const;
valarray<size_t> length() const;
valarray<size_t> stride() const;
```

These access functions return the representation of the start, lengths, or strides specified for the gslice.

26.3.6 Template class gslice_array

[lib.template.gslice.array]

```
namespace std {
  template <class T> class gslice_array {
 public:
   typedef T value_type;
   void operator= (const valarray<T>&) const;
   void operator*= (const valarray<T>&) const;
   void operator/= (const valarray<T>&) const;
   void operator%= (const valarray<T>&) const;
   void operator+= (const valarray<T>&) const;
   void operator = (const valarray < T > &) const;
   void operator^= (const valarray<T>&) const;
   void operator&= (const valarray<T>&) const;
   void operator = (const valarray<T>&) const;
   void operator<<=(const valarray<T>&) const;
   void operator>>=(const valarray<T>&) const;
   void fill(const T&);
  ~gslice_array();
 private:
   gslice_array();
   gslice_array(const gslice_array&);
   gslice_array& operator=(const gslice_array&);
   // remainder implementation defined
 };
}
```

1 This template is a helper template used by the slice subscript operator

```
gslice_array<T> valarray<T>::operator[](const gslice&);
```

It has reference semantics to a subset of an array specified by a qslice object.

- Thus, the expression a[gslice(1, length, stride)] = b has the effect of assigning the elements of b to a generalized slice of the elements in a.
- 3 [*Note:* C++ programs may not instantiate gslice_array, since all its constructors are private. It is intended purely as a helper class and should be transparent to the user. —end note]

26.3.6.1 gslice_array constructors

[lib.gslice.array.cons]

```
gslice_array();
gslice_array(const gslice_array&);
```

1 The gslice_array template has no public constructors. It declares the above constructors to be private. These constructors need not be defined.

26.3.6.2 gslice_array assignment

[lib.gslice.array.assign]

```
void operator=(const valarray<T>&) const;
qslice_array& operator=(const qslice_array&);
```

The second of these two assignment operators is declared private and need not be defined. The first has reference semantics, assigning the values of the argument array elements to selected elements of the valarray<T> object to which the gslice_array refers.

26.3.6.3 gslice_array computed assignment

[lib.gslice.array.comp.assign]

```
void operator*= (const valarray<T>&) const;
void operator/= (const valarray<T>&) const;
void operator%= (const valarray<T>&) const;
void operator+= (const valarray<T>&) const;
void operator-= (const valarray<T>&) const;
void operator^= (const valarray<T>&) const;
void operator^= (const valarray<T>&) const;
void operator&= (const valarray<T>&) const;
void operator|= (const valarray<T>&) const;
void operator<=(const valarray<T>&) const;
void operator<=(const valarray<T>&) const;
void operator>=(const valarray<T>&) const;
```

These computed assignments have reference semantics, applying the indicated operation to the elements of the argument array and selected elements of the valarray<T> object to which the gslice_array object refers.

26.3.6.4 gslice_array fill function

[lib.gslice.array.fill]

```
void fill(const T&);
```

This function has reference semantics, assigning the value of its argument to the elements of the valarray<T> object to which the gslice_array object refers.

26.3.7 Template class mask_array

[lib.template.mask.array]

```
namespace std {
 template <class T> class mask_array {
 public:
    typedef T value_type;
   void operator= (const valarray<T>&) const;
   void operator*= (const valarray<T>&) const;
   void operator/= (const valarray<T>&) const;
   void operator%= (const valarray<T>&) const;
   void operator+= (const valarray<T>&) const;
   void operator = (const valarray < T > &) const;
   void operator^= (const valarray<T>&) const;
   void operator&= (const valarray<T>&) const;
   void operator|= (const valarray<T>&) const;
   void operator<<=(const valarray<T>&) const;
   void operator>>=(const valarray<T>&) const;
   void fill(const T&);
   ~mask_array();
 private:
   mask_array();
   mask_array(const mask_array&);
   mask_array& operator=(const mask_array&);
   // remainder implementation defined
 };
```

1 This template is a helper template used by the mask subscript operator:

```
mask array<T> valarray<T>::operator[](const valarray<bool>&).
```

It has reference semantics to a subset of an array specified by a boolean mask. Thus, the expression a[mask] = b; has the effect of assigning the elements of b to the masked elements in a (those for which the corresponding element in mask is true.

2 [Note: C++ programs may not declare instances of mask_array, since all its constructors are private. It is intended purely as a helper class, and should be transparent to the user. —end note]

26.3.7.1 mask_array constructors

[lib.mask.array.cons]

```
mask_array();
mask_array(const mask_array&);
```

1 The mask_array template has no public constructors. It declares the above constructors to be private. These constructors need not be defined.

26.3.7.2 mask array assignment

[lib.mask.array.assign]

```
void operator=(const valarray<T>&) const;
mask_array& operator=(const mask_array&);
```

The second of these two assignment operators is declared private and need not be defined. The first has reference semantics, assigning the values of the argument array elements to selected elements of the valarray<T> object to which it refers.

26.3.7.3 mask_array computed assignment

[lib.mask.array.comp.assign]

```
void operator*= (const valarray<T>&) const;
void operator/= (const valarray<T>&) const;
void operator%= (const valarray<T>&) const;
void operator+= (const valarray<T>&) const;
void operator-= (const valarray<T>&) const;
void operator^= (const valarray<T>&) const;
void operator^= (const valarray<T>&) const;
void operator&= (const valarray<T>&) const;
void operator|= (const valarray<T>&) const;
void operator<=(const valarray<T>&) const;
void operator<>=(const valarray<T>&) const;
void operator>>=(const valarray<T>&) const;
```

These computed assignments have reference semantics, applying the indicated operation to the elements of the argument array and selected elements of the valarray<T> object to which the mask object refers.

26.3.7.4 mask_array fill function

[lib.mask.array.fill]

```
void fill(const T&);
```

This function has reference semantics, assigning the value of its argument to the elements of the valarray<T> object to which the mask_array object refers.

26.3.8 Template class indirect_array

[lib.template.indirect.array]

```
namespace std {
  template <class T> class indirect_array {
  public:
    typedef T value_type;
    void operator= (const valarray<T>&) const;
    void operator*= (const valarray<T>&) const;
    void operator/= (const valarray<T>&) const;
    void operator%= (const valarray<T>&) const;
    void operator+= (const valarray<T>&) const;
    void operator-= (const valarray<T>&) const;
    void operator^= (const valarray<T>&) const;
    void operator&= (const valarray<T>&) const;
    void operator = (const valarray<T>&) const;
    void operator<<=(const valarray<T>&) const;
    void operator>>=(const valarray<T>&) const;
    void fill(const T&);
   ~indirect_array();
  private:
    indirect_array();
    indirect_array(const indirect_array&);
    indirect_array& operator=(const indirect_array&);
    // remainder implementation defined
 };
}
```

1 This template is a helper template used by the indirect subscript operator

```
indirect_array<T> valarray<T>::operator[](const valarray<int>&).
```

It has reference semantics to a subset of an array specified by an indirect_array. Thus the expression a[indirect] = b; has the effect of assigning the elements of b to the elements in a whose indices appear in indirect.

2 [Note: C++ programs may not declare instances of indirect_array, since all its constructors are private. It is intended purely as a helper class, and should be transparent to the user. —end note]

26.3.8.1 indirect_array constructors

[lib.indirect.array.cons]

```
indirect_array();
indirect_array(const indirect_array&);
```

The indirect_array template has no public constructors. The constructors listed above are private. These constructors need not be defined.

26.3.8.2 indirect_array assignment

[lib.indirect.array.assign]

```
void operator=(const valarray<T>&) const;
indirect_array& operator=(const indirect_array&);
```

- 1 The second of these two assignment operators is declared private and need not be defined. The first has reference semantics, assigning the values of the argument array elements to selected elements of the valarray<T> object to which it refers.
- If the indirect_array specifies an element in the valarray<T> object to which it refers more than once, the behavior is undefined.
- 3 [Example:

```
int addr[] = {2, 3, 1, 4, 4};
valarray<int> indirect(addr, 5);
valarray<double> a(0., 10), b(1., 5);
array[indirect] = b;
```

results in undefined behavior since element 4 is specified twice in the indirection. —end example]

26.3.8.3 indirect_array computed assignment

[lib.indirect.array.comp.assign]

```
void operator*= (const valarray<T>&) const;
void operator/= (const valarray<T>&) const;
void operator%= (const valarray<T>&) const;
void operator+= (const valarray<T>&) const;
void operator-= (const valarray<T>&) const;
void operator^= (const valarray<T>&) const;
void operator^= (const valarray<T>&) const;
void operator&= (const valarray<T>&) const;
void operator|= (const valarray<T>&) const;
void operator<=(const valarray<T>&) const;
void operator<=(const valarray<T>&) const;
void operator>=(const valarray<T>&) const;
```

- These computed assignments have reference semantics, applying the indicated operation to the elements of the argument array and selected elements of the valarray<T> object to which the indirect_array object refers.
- 2 If the indirect_array specifies an element in the valarray<T> object to which it refers more than once, the behavior is undefined.

26.3.8.4 indirect array fill function

[lib.indirect.array.fill]

```
void fill(const T&);
```

1 This function has reference semantics, assigning the value of its argument to the elements of the valarray<T> object to which the indirect_array object refers.

26.4 Generalized numeric operations

[lib.numeric.ops]

Header < numeric > synopsis

26.4.1 Accumulate [lib.accumulate]

Effects: Initializes the accumulator acc with the initial value init and then modifies it with acc =
 acc + *i or acc = binary_op(acc, *i) for every iterator i in the range [first, last)
 in order.²²⁷⁾

Requires: binary_op shall not cause side effects.

26.4.2 Inner product

[lib.inner.product]

Effects: Computes its result by initializing the accumulator acc with the initial value init and then modifying it with acc = acc + (*i1) * (*i2) or acc = binary_op1(acc, binary_op2(*i1, *i2)) for every iterator i1 in the range [first, last) and iterator i2 in the range [first2, first2 + (last - first)) in order.

Requires: binary_op1 and binary_op2 shall not cause side effects.

26.4.3 Partial sum

[lib.partial.sum]

²²⁷⁾ accumulate is similar to the APL reduction operator and Common Lisp reduce function, but it avoids the difficulty of defining the result of reduction on an empty sequence by always requiring an initial value.

```
template <class InputIterator, class OutputIterator>
 OutputIterator
   partial_sum(InputIterator first, InputIterator last,
               OutputIterator result);
template
  <class InputIterator, class OutputIterator, class BinaryOperation>
    OutputIterator
      partial_sum(InputIterator first, InputIterator last,
                  OutputIterator result, BinaryOperation binary_op);
Effects: Assigns to every iterator i in the range [result, result + (last - first)) a value
  correspondingly equal to
  ((...(*first + *(first + 1)) + ...) + *(first + (i - result)))
  binary_op(binary_op(..., binary_op(*first, *(first + 1)),...),
  *(first + (i - result)))
Returns: result + (last - first).
Complexity: Exactly (last - first) - 1 applications of binary op.
Requires: binary_op is expected not to have any side effects.
Notes: result may be equal to first.
26.4.4 Adjacent difference
                                                                [lib.adjacent.difference]
template <class InputIterator, class OutputIterator>
  OutputIterator
    adjacent_difference(InputIterator first, InputIterator last,
                        OutputIterator result);
template
  <class InputIterator, class OutputIterator, class BinaryOperation>
    OutputIterator
      adjacent_difference(InputIterator first, InputIterator last,
                           OutputIterator result,
                           BinaryOperation binary_op);
Effects: Assigns to every element referred to by iterator i in the range [result + 1, result +
  (last - first)) a value correspondingly equal to
  *(first + (i - result)) - *(first + (i - result) - 1)
  binary_op(*(first + (i - result)), *(first + (i - result) - 1)).
  result gets the value of *first.
Requires: binary_op shall not have any side effects.
Notes: result may be equal to first.
Returns: result + (last - first).
Complexity: Exactly (last - first) - 1 applications of binary_op.
26.5 C Library
                                                                          [lib.c.math]
Tables 90 and 91 describe headers <cmath> and <cstdlib> (abs(), div(), rand(), srand()),
respectively.
```

1

Table 90—Header <cmath> synopsis

Type	Name(s)			
Macro:	HUGE_VAL			
Functions:				
acos	cos	fmod	modf	tan
asin	cosh	frexp	woq	tanh
atan	exp	ldexp	sin	
atan2	fabs	log	sinh	
ceil	floor	log10	sqrt	

Table 90—Header <cstdlib> synopsis

Type	Name(s)			
Macros:	RAND_MAX			
Types:	div_t	ldiv_t		
Functions:				
abs	labs	srand		
div	ldiv	rand		

- 2 The contents are the same as the Standard C library, with the following additions:
- In addition to the int versions of certain math functions in <cstdlib>, C++ adds long overloaded versions of these functions, with the same semantics.
- 4 The added signatures are:

```
long abs(long);  // labs()
ldiv_t div(long, long);  // ldiv()
```

- In addition to the double versions of the math functions in <cmath>, C++ adds float and long double overloaded versions of these functions, with the same semantics.
- 6 The added signatures are:

```
float abs (float);
float acos (float);
float asin (float);
float atan (float);
float atan2(float, float);
float ceil (float);
float cos (float);
float cosh (float);
float exp (float);
float fabs (float);
float floor(float);
float fmod (float, float);
float frexp(float, int*);
float ldexp(float, int);
float log (float);
float log10(float);
                                                                                     Ι
float modf (float, float*);
float pow (float, float);
float pow (float, int);
float sin (float);
float sinh (float);
float sqrt (float);
float tan (float);
float tanh (float);
                           // fabs()
double abs(double);
double pow(double, int);
long double abs (long double);
long double acos (long double);
long double asin (long double);
long double atan (long double);
long double atan2(long double, long double);
long double ceil (long double);
long double cos (long double);
long double cosh (long double);
long double exp (long double);
long double fabs (long double);
long double floor(long double);
long double frexp(long double, int*);
long double fmod (long double, long double);
long double frexp(long double, int*);
                                                                                     I
long double ldexp(long double, int);
long double log (long double);
long double log10(long double);
long double modf (long double, long double*);
long double pow (long double, long double);
long double pow (long double, int);
long double sin (long double);
long double sinh (long double);
long double sqrt (long double);
long double tan (long double);
long double tanh (long double);
```

SEE ALSO: ISO C subclauses 7.5, 7.10.2, 7.10.6.

27 Input/output library

[lib.input.output]

- 1 This clause describes components that C++ programs may use to perform input/output operations.
- The following subclauses describe requirements for stream parameters, and components for forward declarations of iostreams, predefined iostreams objects, base iostreams classes, stream buffering, stream formatting and manipulators, string streams, and file streams, as summarized in Table 92:

Table 92—Input/output library summary

Subclause	Header(s)	
27.1 Requirements		
27.2 Forward declarations	<iosfwd></iosfwd>	
27.3 Standard iostream objects	<iostream></iostream>	
27.4 Iostreams base classes	<ios></ios>	
27.5 Stream buffers	<streambuf></streambuf>	
	<istream></istream>	
27.6 Formatting and manipulators	<ostream></ostream>	
	<iomanip></iomanip>	
27.7 String strooms	<sstream></sstream>	
27.7 String streams	<cstdlib></cstdlib>	
	<fstream></fstream>	
27.8 File streams	<cstdio></cstdio>	
	<cwchar></cwchar>	

27.1 Iostreams requirements

[lib.iostreams.requirements]

27.1.1 Definitions

[lib.iostreams.definitions]

- 1 Additional definitions:
 - **character** In this clause, the term "character" means any unit element which, treated sequentially, can represent text. The term does not only mean char and wchar_t type objects, but any value which can be represented by a type which provides the definitions specified in (21.1).
 - character container type Character container type is a class or a type used to represent a *character*. It is used for one of the template parameters of the iostream class templates. A character container class shall have a trivial constructor and destructor and a copy constructor and copy assignment operator that preserves its value and semantics.
 - **iostream class templates** The iostream class templates are templates defined in this clause that take two template arguments: charT and traits. The argument charT is a character container class, and the argument traits is a structure which defines additional characteristics and functions of the character type represented by charT necessary to implement the iostream class templates.
 - **narrow-oriented iostream classes** The narrow-oriented iostream classes are the instantiations of the iostream class templates on the character container class char and the default value of the traits

DRAFT: 28 May 1996

parameter. The traditional iostream classes are regarded as the narrow-oriented iostream classes (27.3.1).

- wide-oriented iostream classes The wide-oriented iostream classes are the instantiations of the iostream class templates on the character container class wchar_t and the default value of the traits parameter. (27.3.2).
- **repositional streams and arbitrary-positional streams** A *repositional stream*, can seek to only the position where we previously encountered. On the other hand, an *arbitrary-positional* stream can seek to any integral position within the length of the stream. Every arbitrary-positional stream is repositional.

27.1.2 Type requirements

[lib.iostreams.type.reqmts]

Box 101

Change Most of types here were moved to the strings chapter as part of the consolidation of char_traits. All the semantics wasn't moved. In particular, the "Position TypeR equirements" seems not to have an equivalent. And some of the types (SZ_T and POS_T) are referred to in other places in this chapter which requires editorial attention.

So, I've place the moved items in editorial boxes, without changing the text.

Box 102

1

2

1

1

There are several types and functions needed for implementing the iostream class templates. Some of these types and functions depend on the definition of the character container type. The collection of these functions describes the behavior which the implementation of the iostream class templates expects to the character container class.

27.1.2.1 Type CHAR T

[lib.iostreams.char.t]

- Those C++ programs that provide a character container type as the template parameter have to provide all of these functions as well as the container class itself. The collection of these functions can be regarded as the collection of the common definitions for the implementation of the character container class.
- 2 No default definition/declaration is provided here.
- 3 Convertible to type *INT T*.

Box 103

27.1.2.2 Type INT T

[lib.iostreams.int.t]

Another *character container type* which can also hold an end-of-file value. It is used as the return type of some of the iostream class member functions. If *CHAR_T* is either char or wchar_t, *INT_T* shall be int or wint_t, respectively.

²²⁸⁾ It is usually a synonym for one if the signed basic integral types whose representation at least as many bits as type long. An implementation may use the same type for both *OFF_T* and *POS_T*.

Box 104

27.1.2.3 Type *OFF T*

[lib.iostreams.off.t]

- 1 A type that can represent offsets to positional information. 228) It is used to represent:
 - a signed displacement, measured in characters, from a specified position within a sequence.
 - an absolute position within a sequence.
- 2 The value *OFF* T(-1) can be used as an error indicator.
- The effect of passing to any function defined in this clause an *OFF_T* value not obtained from a function defined in this clause (for example, assigned an arbitrary integer), is undefined, except where otherwise noted.
- Convertible to type *POS_T*.²²⁹⁾ But no validity of the resulting *POS_T* value is ensured, whether or not the *OFF_T* value is valid.

Box 105

27.1.2.4 Type *POS T*

[lib.iostreams.pos.t]

- An implementation-defined type for seek operations which describes an object that can store all the information necessary to reposition to the position.
- The type *POS_T* describes an object that can store all the information necessary to restore an arbitrary sequence to a previous *stream position* and *conversion state*. ²³⁰⁾
- With a stream buffer for a repositional stream (but not an arbitrary-positional stream), a C++ program can either obtain the current position of the stream buffer or specify a position previously obtained.
- A class or built-in type P satisfies the requirements of a position type, and a class or built-in type O satisfies the requirements of an offset type if the following expressions are valid, as shown in Table 93.

27.1.2.5 Type *SZ_T*

[lib.iostreams.sz.t]

A type that represents one of the signed basic integral types. It is used to represent the number of characters transferred in an I/O operation, or the size of I/O buffers.

²³⁰⁾ The conversion state is used for sequences that translate between wide-character and generalized multibyte encoding, as described in Amendment 1 to the C Standard.

Box 106

27.1.2.6 Type *STATE T*

[lib.iostreams.state.t]

STATE_T is an implementation-defined value-oriented type. It holds the conversion state, and is compatible with the function locale::codecvt().

- 1 In the following table,
 - P refers to type POS T,
 - p and q refer to an values of type **POS_T**,
 - 0 refers to type OFF T,
 - \circ refers to a value of type OFF T, and
 - i refers to a value of type int.

Table 93—Position type requirements

expression	return type	operational semantics	assertion/note pre/post-condition
P(i)			p == P(i)
			note: a destructor is assumed.
P p(i);			
P p = i;			post: p == P(i).
P(0)	POS_T	converts from offset	
O(p)	OFF_T	converts to offset	P(O(p)) == p
p == q	convertible to bool		== is an equivalence relation
p != q	convertible to bool	! (p==q)	
q = p + o	POS_T	+ offset	q-o == p
p += 0			
q = p - o	POS_T	- offset	q+o == p
p -= o			
o = p - q	OFF_T	distance	q+o == p

- The behavior of the stream after restoring the position with a **POS_T** value modified using any other arithmetic operations is undefined.
- The stream operations whose return type is POS_T may return $POS_T(OFF_T(-1))$ as an *invalid* POS_T value to signal an error.
- The conversion $POS_T(OFF_T(-1))$ constructs the invalid POS_T value, which is available only for comparing to the return value of such member functions.

27.2 Forward declarations

[lib.iostream.forward]

Header <iosfwd> synopsis

```
namespace std {
  template<class charT> class basic_ios;
  template<class charT> class basic_istream;
  template<class charT> class basic_ostream;

  typedef basic_ios<char> ios;
  typedef basic_ios<wchar_t> wios;

  typedef basic_istream<char> istream;
  typedef basic_istream<wchar_t> wistream;

  typedef basic_ostream<char> ostream;
  typedef basic_ostream<char> ostream;
  typedef basic_ostream<wchar_t> wostream;
}
```

- The template class basic_ios<charT,traits> serves as a base class for the classes basic_istream<charT,traits> and basic_ostream<charT,traits>.
- The class ios is an instance of the template class basic_ios, specialized by the type char.
- 3 The class wios is an instance of the template class basic_ios specialized by the type wchar_t.

27.3 Standard iostream objects

[lib.iostream.objects]

Header <iostream> synopsis

```
namespace std {
   extern istream cin;
   extern ostream cout;
   extern ostream cerr;
   extern ostream clog;

   extern wistream wcin;
   extern wostream wcout;
   extern wostream wcerr;
   extern wostream wclog;
}
```

- 1 The header <iostream> declares objects that associate objects with the standard C streams provided for by the functions declared in <cstdio> (27.8.2).
- 2 Mixing operations on corresponding wide- and narrow-character streams follows the same semantics as mixing such operations on FILEs, as specified in Amendment 1 of the ISO C standard.

Box 107

Issue 27-108: These objects need to be constructed and associations established before dynamic initialization of file scope variables is begun.

The objects are constructed, and the associations are established, the first time an object of class basic_ios<charT,traits>::Init is constructed. The objects are *not* destroyed during program execution.

²³¹⁾ Constructors and destructors for static objects can access these objects to read input from stdin or write output to stdout or stderr.

27.3.1 Narrow stream objects

[lib.narrow.stream.objects]

istream cin;

1 The object cin controls input from an unbuffered stream buffer associated with the object stdin, declared in <cstdio>.

DRAFT: 28 May 1996

After the object cin is initialized, cin.tie() returns &cout.

ostream cout;

The object cout controls output to an unbuffered stream buffer associated with the object stdout, declared in <cstdio> (27.8.2).

ostream cerr;

- The object cerr controls output to an unbuffered stream buffer associated with the object stderr, declared in <cstdio> (27.8.2).
- 5 After the object cerr is initialized, cerr.flags() & unitbuf is nonzero.

ostream clog;

The object clog controls output to a stream buffer associated with the object stderr, declared in <cstdio> (27.8.2).

27.3.2 Wide stream objects

[lib.wide.stream.objects]

wistream wcin;

- 1 The object wcin controls input from an unbuffered stream buffer associated with the object stdin, declared in <cstdio>.
- After the object wcin is initialized, wcin.tie() returns &wcout.

wostream wcout;

The object wcout controls output to an unbuffered stream buffer associated with the object stdout, declared in <cstdio> (27.8.2).

wostream wcerr;

- 4 The object wcerr controls output to an unbuffered stream buffer associated with the object stderr, declared in <cstdio> (27.8.2).
- After the object weerr is initialized, weerr.flags() & unitbuf is nonzero.

wostream wclog;

The object wclog controls output to a stream buffer associated with the object stderr, declared in <cstdio>(27.8.2).

27.4 Iostreams base classes

[lib.iostreams.base]

Header <ios> synopsis

I

```
#include <exception> // for exception
namespace std {
 typedef OFF T streamoff;
 typedef SZ \overline{T} streamsize;
  class ios_base;
  template<class charT, class traits = char_traits<charT> >
    class basic_ios;
  typedef basic_ios<char>
                             ios;
  typedef basic_ios<wchar_t> wios;
// 27.4.5, manipulators:
 ios_base& boolalpha (ios_base& str);
 ios_base& noboolalpha(ios_base& str);
  ios_base& showbase (ios_base& str);
  ios_base& noshowbase (ios_base& str);
  ios_base& showpoint (ios_base& str);
  ios_base& noshowpoint(ios_base& str);
  ios_base& showpos (ios_base& str);
  ios_base& noshowpos (ios_base& str);
  ios_base& skipws (ios_base& str);
  ios_base& noskipws (ios_base& str);
  ios_base& uppercase (ios_base& str);
  ios_base& nouppercase(ios_base& str);
// 27.4.5.2 adjustfield:
 ios_base& internal (ios_base& str);
ios_base& left (ios_base& str);
ios_base& right (ios_base& str);
// 27.4.5.3 basefield:
 // 27.4.5.4 floatfield:
 ios_base& fixed (ios_base& str);
 ios_base& scientific (ios_base& str);
27.4.1 Types
                                                                    [lib.stream.types]
typedef OFF\ T wstreamoff;
```

1 The type wstreamoff is an implementation-defined type that satisfies the requirements of type *OFF_T* (27.1.2.3).

typedef POS T wstreampos;

The type wstreampos is an implementation-defined type that satisfies the requirements of type *POS_T* (27.1.2.4).

```
typedef SZ T streamsize;
```

DRAFT: 28 May 1996

The type streamsize is a synonym for one of the signed basic integral types. It is used to represent the number of characters transferred in an I/O operation, or the size of I/O buffers. 232)

27.4.2 Template struct ios_traits

[lib.ios.traits]

Box 108

Issue 27-207: ios_traits was previously defined here. Character traits have now been consolidated into char_traits defined in the string header. Since declarations for them are needed to use the type-defs they should probably be available here somehow.

#include <ios>

27.4.3 Classios_base

[lib.ios.base]

```
namespace std {
 class ios_base {
 public:
   class failure;
   typedef T1 fmtflags;
   static const fmtflags boolalpha;
   static const fmtflags dec;
   static const fmtflags fixed;
   static const fmtflags hex;
   static const fmtflags internal;
   static const fmtflags left;
   static const fmtflags oct;
   static const fmtflags right;
   static const fmtflags scientific;
   static const fmtflags showbase;
   static const fmtflags showpoint;
   static const fmtflags showpos;
   static const fmtflags skipws;
   static const fmtflags unitbuf;
   static const fmtflags uppercase;
   static const fmtflags adjustfield;
   static const fmtflags basefield;
   static const fmtflags floatfield;
   typedef T2 iostate;
   static const iostate badbit;
   static const iostate eofbit;
   static const iostate failbit;
   static const iostate goodbit;
   typedef T3 openmode;
   static const openmode app;
   static const openmode ate;
   static const openmode binary;
   static const openmode in;
   static const openmode out;
   static const openmode trunc;
```

streamsize is used in most places where ISO C would use size_t. Most of the uses of streamsize could use size_t, except for the strstreambuf constructors, which require negative values. It should probably be the signed type corresponding to size_t (which is what Posix.2 calls ssize_t).

```
typedef T4 seekdir;
 static const seekdir beg;
 static const seekdir cur;
 static const seekdir end;
 class Init;
// 27.4.4.3 iostate flags:
 iostate exceptions() const;
 void exceptions(iostate except);
// 27.4.3.2 fmtflags state:
  fmtflags flags() const;
 fmtflags flags(fmtflags fmtfl);
 fmtflags setf(fmtflags fmtfl);
 fmtflags setf(fmtflags fmtfl, fmtflags mask);
 void unsetf(fmtflags mask);
 streamsize precision() const;
 streamsize precision(streamsize prec);
 streamsize width() const;
 streamsize width(streamsize wide);
// 27.4.3.3 locales:
 locale imbue(const locale& loc);
 locale getloc() const;
// 27.4.3.4 storage:
 static int xalloc();
 long& iword(int index);
 void*& pword(int index);
 // destructor
 ~ios_base();
```

Box 109

Change: The destructor always existed. N0842R1 added description without calling for adding the declaration. The editor has added the declaration.

```
// _lib.ios.base.callback_ callbacks;
  enum event { erase_event, imbue_event, copyfmt_event };
  typedef void (*event_callback)(event, ios_base&, int index);
  void register_callback(event_call_back fn, int index);

protected:
  ios_base();

private:
// static int index; exposition only
// long* iarray; exposition only
// void** parray; exposition only
};
}
```

[lib.ios::failure]

Box 110

Issue 27-208: Add the following declarations:

```
// 27.4.4.3 iostate flags:
  operator bool() const
bool operator!() const

iostate rdstate() const;

void clear(iostate state = goodbit);

void setstate(iostate state);
bool good() const;
bool eof() const;
bool fail() const;
bool bad() const;

ios_base& copyfmt(const ios_base& rhs);
```

Note that there will still be a version of copyfmt() specified for basic_ios. The task of "copying the state" can be divided between these two functions: ios_base::copyfmt() copies the current state of the fmtflags, while basic_ios::copyfmt() copies the tie() state (if that is indeed what is involved in copying the format).

- 1 ios_base defines several member types:
 - a class failure derived from exception;
 - a class Init:
 - three bitmask types, fmtflags, iostate, and openmode;
 - an enumerated type, seekdir.
- 2 It maintains several kinds of data:
 - state information that reflects the integrity of the stream buffer;
 - control information that influences how to interpret (format) input sequences and how to generate (format) output sequences;
 - additional information that is stored by the program for its private use.
- 3 [Note: For the sake of exposition, the maintained data is presented here as:
 - static int *index*, specifies the next available unique index for the integer or pointer arrays maintained for the private use of the program, initialized to an unspecified value;
 - long* *iarray*, points to the first element of an arbitrary-length long array maintained for the private use of the program;
 - void** parray, points to the first element of an arbitrary-length pointer array maintained for the private use of the program. —end note]

27.4.3.1 Types [lib.ios.types]

27.4.3.1.1 Class ios_base::failure

[lib.ios::fmtflags]

```
namespace std {
 class ios_base::failure : public exception {
 public:
   explicit failure(const string& msg);
   virtual ~failure();
    virtual const char* what() const;
 };
}
```

1 The class failure defines the base class for the types of all objects thrown as exceptions, by functions in the iostreams library, to report errors detected during stream buffer operations.

```
explicit failure(const string& msg);
```

Effects: Constructs an object of class failure, initializing the base class with exception (msg).

Postcondition: what() == msg.str()

```
const char* what() const;
```

Returns: The message msg with which the exception was created.

```
27.4.3.1.2 Type ios_base::fmtflags
```

typedef *T1* fmtflags;

The type fmtflags is a bitmask type (17.2.2.1.2). Setting its elements has the effects indicated in Table 1

Table 94	-fmtflags	effects
----------	-----------	---------

Element	Effect(s) if set
boolalpha	insert and extract bool type in alphabetic format
dec	converts integer input or generates integer output in decimal base
fixed	generate floating-point output in fixed-point notation;
hex	converts integer input or generates integer output in hexadecimal base;
internal	adds fill characters at a designated internal point in certain generated output, or
	identical to right if no such point is designated;
left	adds fill characters on the right (final positions) of certain generated output;
oct	converts integer input or generates integer output in octal base;
right	adds fill characters on the left (initial positions) of certain generated output;
scientific	generates floating-point output in scientific notation;
showbase	generates a prefix indicating the numeric base of generated integer output;
showpoint	generates a decimal-point character unconditionally in generated floating-point output;
showpos	generates a + sign in non-negative generated numeric output;
skipws	skips leading white space before certain input operations;
unitbuf	flushes output after each output operation;
uppercase	replaces certain lowercase letters with their uppercase equivalents in generated output.

Type fmtflags also defines the constants indicated in Table 95:

[lib.ios::iostate]

Table 95—fmtflags constants

Constant	Allowable values	
adjustfield	left right internal	
basefield	dec oct hex	
floatfield	scientific fixed	

27.4.3.1.3 Type ios_base::iostate

typedef T2 iostate;

1 The type iostate is a bitmask type (17.2.2.1.2) that contains the elements indicated in Table 96:

Table 96—iostate effects

Element	Effect(s) if set
badbit	indicates a loss of integrity in an input or output sequence (such as an irrecover-
	able read error from a file);
eofbit	indicates that an input operation reached the end of an input sequence;
failbit	indicates that an input operation failed to read the expected characters, or that an
	output operation failed to generate the desired characters.

2 Type iostate also defines the constant:

— goodbit, the value zero.

27.4.3.1.4 Type ios_base::openmode

typedef T3 openmode;

1 The type openmode is a bitmask type (17.2.2.1.2). It contains the elements indicated in Table 97:

Table 97—openmode effects

Element	Effect(s) if set
app	seek to end before each write
ate	open and seek to end immediately after opening
binary	perform input and output in binary mode (as opposed to text mode)
in	open for input
out	open for output
trunc	truncate an existing stream when opening

27.4.3.1.5 Type ios_base::seekdir

typedef T4 seekdir;

1 The type seekdir is an enumerated type (17.2.2.1.1) that contains the elements indicated in Table 98:

[lib.ios::seekdir]

[lib.ios::openmode]

Table 98—seekdir effects

Element	Meaning
beg	request a seek (for subsequent input or output) relative to the beginning of the stream
cur	request a seek relative to the current position within the sequence
end	request a seek relative to the current end of the sequence

27.4.3.1.6 Class ios_base::Init

[lib.ios::Init]

```
namespace std {
  class ios_base::Init {
  public:
    Init();
    ~Init();
  private:
// static int init_cnt; exposition only
  };
}
```

- The class Init describes an object whose construction ensures the construction of the eight objects declared in <iostream> (27.3) that associate file stream buffers with the standard C streams provided for by the functions declared in <cstdio> (27.8.2).
- 2 For the sake of exposition, the maintained data is presented here as:
 - static int <code>init_cnt</code>, counts the number of constructor and destructor calls for class <code>Init</code>, initialized to zero.

Init();

Effects: Constructs an object of class Init. If <code>init_cnt</code> is zero, the function stores the value one in <code>init_cnt</code>, then constructs and initializes the objects cin, cout, cerr, clog (27.3.1), wcin, wcout, wcerr, and wclog (27.3.2). In any case, the function then adds one to the value stored in <code>init_cnt</code>.

~Init();

Effects: Destroys an object of class Init. The function subtracts one from the value stored in
 init_cnt and, if the resulting stored value is one, calls cout.flush(), cerr.flush(),
 clog.flush(), wcout.flush(), wcerr.flush(), wclog.flush().

27.4.3.2 ios_base fmtflags state functions

[lib.fmtflags.state]

fmtflags flags() const;

Returns: The format control information for both input and output.

fmtflags flags(fmtflags fmtfl);

Postcondition: fmtfl == flags(). **Returns:** The previous value of flags().

fmtflags setf(fmtflags fmtfl);

Effects: Sets fmtfl in flags().

Returns: The previous value of flags().

fmtflags setf(fmtflags fmtfl, fmtflags mask);

```
Effects: Clears mask in flags(), sets fmtfl & mask in flags().
Returns: The previous value of flags().
void unsetf(fmtflags mask);
Effects: Clears mask in flags().
streamsize precision() const;
Returns: The precision (number of digits after the decimal point) to generate on certain output conver-
   sions.
streamsize precision(streamsize prec);
Postcondition: prec == precision().
Returns: The previous value of precision().
streamsize width() const;
Returns: The minimum field width (number of characters) to generate on certain output conversions.
streamsize width(streamsize wide);
Postcondition: wide == width().
Returns: The previous value of width().
27.4.3.3 ios_base locale functions
                                                                           [lib.ios.base.locales]
locale imbue(const locale loc);
Postcondition: loc == getloc().
Returns: The previous value of getloc().
locale getloc() const;
Effects:
           Calls
                  each
                          registered
                                      callback
                                                        (fn,index)
                                                                        (lib.ios.callback)
                                                pair
   (*fn)(imbue_event,*this,index) at such a time that a call to ios_base::getloc()
   from within fn returns the new locale value loc.
Returns: If no locale has been imbued, a copy of the global C++ locale, locale(), in effect at the time
   of construction. Otherwise, returns the imbued locale, to be used to perform locale-dependent input and
```

DRAFT: 28 May 1996

27.4.3.4 ios_base storage functions

[lib.ios.base.storage]

```
static int xalloc();
Returns: index++.
long& iword(int idx);
```

output operations.

Effects: If <code>iarray</code> is a null pointer, allocates an array of <code>long</code> of unspecified size and stores a pointer to its first element in <code>iarray</code>. The function then extends the array pointed at by <code>iarray</code> as necessary to include the element <code>iarray[idx]</code>. Each newly allocated element of the array is initialized to zero. The reference returned may become invalid after another call to the object's <code>iword</code> member with a different index, after a call to its <code>copyfmt</code> member, or when the object is destroyed.

```
Returns: iarray[idx].
void* & pword(int idx);
```

Effects: If parray is a null pointer, allocates an array of pointers to void of unspecified size and stores a pointer to its first element in parray. The function then extends the array pointed at by parray as necessary to include the element parray[idx]. Each newly allocated element of the array is

An implementation is free to implement both the integer array pointed at by *iarray* and the pointer array pointed at by *parray* as sparse data structures, possibly with a one-element cache for each.

initialized to a null pointer. The reference returned may become invalid after another call to the object's pword member with a different index, after call to its copyfmt member, or when the object is destroyed.

Returns: parray[idx].

Notes: After a subsequent call to pword(int) for the same object, the earlier return value may no longer be valid. H4 "ios base callbacks" lib.ios.base.callback

```
void register_callback(event_callback fn, int index);
```

Effects: Registers the pair (fn,index) such that during calls to imbue() (_lib.ios.imbue_), copyfmt(), or ~ios_base() (_lib.ios.cons_), the function fn is called with argument index. Functions registered are called when an even occurs, in opposie order of registration. Functions registered while a callback function is active are not called until the next event.

Notes: Identical pairs are not merged. A function registered twice will be called twice. Functions registered

27.4.3.5 ios_base constructors/destructors

[lib.ios.base.cons]

ios_base();

Effects: The ios_base members are have an indeterminate value after construction.

```
~ios_base();
```

Effects: Destroys an object of class ios_base. Calls each registered callback pair (fn,index) (lib.ios.base.callback_) as (*fn)(imbue_envent,*this,index) at such ta time that any ios_base member function called from within fn has well defined results.

27.4.4 Template class basic_ios

[lib.ios]

```
namespace std {
 template<class charT, class traits = char_traits<charT> >
 class basic_ios : public ios_base {
 public:
  // Types:
   typedef charT
                                      char_type;
   typedef typename traits::int_type int_type;
    typedef typename traits::pos_type pos_type;
    typedef typename traits::off_type off_type;
   operator bool() const
   bool operator!() const
   iostate rdstate() const;
   void clear(iostate state = goodbit);
   void setstate(iostate state);
   bool good() const;
   bool eof() const;
   bool fail() const;
   bool bad() const;
  // 27.4.4.1 Constructor/destructor:
    explicit basic_ios(basic_streambuf<charT,traits>* sb);
   virtual ~basic_ios();
  // 27.4.4.2 Members:
   basic_ostream<charT,traits>* tie() const;
   basic_ostream<charT,traits>* tie(basic_ostream<charT,traits>* tiestr);
   basic_streambuf<charT,traits>* rdbuf() const;
   basic_streambuf<charT,traits>* rdbuf(basic_streambuf<charT,traits>* sb);
```

```
basic_ios& copyfmt(const basic_ios& rhs);

char_type fill() const;
   char_type fill(char_type ch);

// 27.4.3.3 locales:
   locale imbue(const locale& loc);

protected:
   basic_ios();
   void init(basic_streambuf<charT,traits>* sb);
};
}
```

Box 111 Issue 27-208: Move the following declarations to class ios_base: // 27.4.4.3 iostate flags: operator bool() const bool operator!() const iostate rdstate() const; void clear(iostate state = goodbit); void setstate(iostate state); bool good() const;

27.4.4.1 basic_ios constructors

bool eof() const;
bool fail() const;
bool bad() const;

[lib.basic.ios.cons]

```
explicit basic_ios(basic_streambuf<charT,traits>* sb);
```

Effects: Constructs an object of class basic_ios, assigning initial values to its member objects by calling init(sb).

```
basic_ios();
```

Effects: Constructs an object of class basic_ios (27.4.3.5) leaving its member objects uninitialized. The object must be initialized by calling its init member function. If it is destroyed before it has been initialized the behavior is undefined.

```
void init(basic_streambuf<charT,traits>* sb);
```

Postconditions: The postconditions of this function are indicated in Table 99:

Table 99—ios_base() effects

Element	Value
rdbuf()	sb
tie()	0
rdstate()	goodbit if sb is not a null pointer, otherwise badbit.
exceptions()	goodbit
flags()	skipws dec
width()	zero
precision()	6
fill()	the space character
getloc()	a copy of the value returned by locale()
index	???
iarray	a null pointer
parray	a null pointer

27.4.4.2 Member functions

[lib.basic.ios.members]

basic_ostream<charT,traits>* tie() const;

Returns: An output sequence that is *tied* to (synchronized with) the sequence controlled by the stream buffer.

basic_ostream<charT,traits>* tie(basic_ostream<charT,traits>* tiestr);

Postcondition: tiestr == tie().

Returns: The previous value of tie().

basic_streambuf<charT,traits>* rdbuf() const;

Returns: A pointer to the streambuf associated with the stream.

basic_streambuf<charT,traits>* rdbuf(basic_streambuf<charT,traits>* sb);

Postcondition: sb == rdbuf().

Effects: Calls clear().

Box 112

Issue We need to consider whether the the locale currently imbued in the stream should be imbued into the streambuf.

```
Returns: The previous value of rdbuf().
```

```
// 27.4.3.3 locales:
locale imbue(const locale& loc);
```

Effects: Calls ios_base::imbue(loc) (27.4.3.3) and if rdbuf()!=0 then rdbuf()->pubimbue(loc) (27.5.2.2.1).

Returns: The prior value of ios_base::imbue().

```
char_type fill() const
```

Returns: The character used to pad (fill) an output conversion to the specified field width.

```
char_type fill(char_type fillch);
```

Postcondition: & fillch == fill() **Returns:** The previous value of fill().

*

basic_ios& copyfmt(const basic_ios& rhs);

Effects: Assigns to the member objects of *this the corresponding member objects of rhs, except that:

- rdstate() and rdbuf() are left unchanged;
- exceptions() is altered last by calling exception(rhs.except).
- The contents of arrays pointed at by pword and iword are copied not the pointers themselves. 234)
- If any newly stored pointer values in *this point at objects stored outside the object rhs, and those objects are destroyed when rhs is destroyed, the newly stored pointer values are altered to point at newly constructed copies of the objects.
- Before copying any parts of *rhs*, calls each registered callback pair (*fn*, *index*) as (**fn*)(ease_event, *this, *index*). After all parts but exceptions() have been replaced, calls each callback pair that was copied from *rhs* as (**fn*)(copy_event, *this, *index*),.

Notes: The second pass permits a copied pword value to be zeroed, or its referent deep copied or reference counted or have other special action taken.

Returns: *this.

27.4.4.3 basic_ios iostate flags functions

[lib.iostate.flags]

Box 113

Issue 27-203: Having operator bool() is far from the optimal treatment, because among other problems, it defines expressions like cout >> \times to do something nonsensical, namely convert cout to type bool and then shift it right \times places. The traditional solution to this problem is to have an operator void*(), but resolutions from the Core WG may well allow for a better solution. Once it is known whether the Core WG has resolved this problem, the Committee will revisit these conversion operators.

```
Returns: !fail().
bool operator!() const

Returns: fail().
iostate rdstate() const;

Returns: The control state of the stream buffer.
void clear(iostate state = goodbit);

Postcondition: state == rdstate().

Effects: If (rdstate() & exceptions()) == 0, returns. Otherwise, the function throws an object fail of class basic_ios::failure (27.4.3.1.1), constructed with implementation-defined argument values.

void setstate(iostate state);

Effects: Calls clear(rdstate() | state) (which may throw basic_ios::failure (27.4.3.1.1)).
bool good() const;
```

This suggests an infinite amount of copying, but the implementation can keep track of the maximum element of the arrays that is non-zero.

basic_ios iostate flags functions

```
Returns: rdstate() == 0
bool eof() const;
Returns: true if eofbit is set in rdstate().
```

Returns: true if failbit or badbit is set in rdstate(). ²³⁵⁾

bool bad() const;

bool fail() const;

Returns: true if badbit is set in rdstate().

iostate exceptions() const;

Returns: A mask that determines what elements set in rdstate() cause exceptions to be thrown.

void exceptions(iostate except);

Postcondition: except == exceptions().

Effects: Calls clear(rdstate()).

27.4.5 ios_base manipulators

[lib.std.ios.manip]

27.4.5.1 fmtflags manipulators

[lib.fmtflags.manip]

ios_base& boolalpha(ios_base& str);

Effects: Calls str.setf(ios base::boolalpha).

Returns: str.

ios_base& noboolalpha(ios_base& str);

Effects: Calls str.unsetf(ios_base::boolalpha).

Returns: str.

ios_base& showbase(ios_base& str);

Effects: Calls str.setf(ios_base::showbase).

Returns: str.

ios_base& noshowbase(ios_base& str);

Effects: Calls str.unsetf(ios_base::showbase).

Returns: str.

ios_base& showpoint(ios_base& str);

Effects: Calls str.setf(ios_base::showpoint).

Returns: str.

ios_base& noshowpoint(ios_base& str);

Effects: Calls str.unsetf(ios_base::showpoint).

Returns: str.

ios_base& showpos(ios_base& str);

Effects: Calls str.setf(ios_base::showpos).

Returns: str.

ios_base& noshowpos(ios_base& str);

²³⁵⁾ Checking badbit also for fail() is historical practice.

```
Effects: Calls str.unsetf(ios_base::showpos).
Returns: str.
ios_base& skipws(ios_base& str);
Effects: Calls str.setf(ios_base::skipws).
Returns: str.
ios_base& noskipws(ios_base& str);
Effects: Calls str.unsetf(ios base::skipws).
Returns: str.
ios_base& uppercase(ios_base& str);
Effects: Calls str.setf(ios_base::uppercase).
Returns: str.
ios_base& nouppercase(ios_base& str);
Effects: Calls str.unsetf(ios_base::uppercase).
Returns: str.
ios_base& unitbuf(ios_base& str);
Effects: Calls str.setf(ios_base::unitbuf).
Returns: str.
ios_base& nounitbuf(ios_base& str);
Effects: Calls str.unsetf(ios base::unitbuf).
Returns: str.
27.4.5.2 adjustfield manipulators
                                                                 [lib.adjustfield.manip]
ios_base& internal(ios_base& str);
Effects: Calls str.setf(ios base::internal, ios base::adjustfield).
Returns: str.
ios_base& left(ios_base& str);
Effects: Calls str.setf(ios_base::left, ios_base::adjustfield).
Returns: str.
ios_base& right(ios_base& str);
Effects: Calls str.setf(ios_base::right, ios_base::adjustfield).
Returns: str.
27.4.5.3 basefield manipulators
                                                                  [lib.basefield.manip]
ios_base& dec(ios_base& str);
Effects: Calls str.setf(ios_base::dec, ios_base::basefield).
Returns: str.
ios_base& hex(ios_base& str);
Effects: Calls str.setf(ios_base::hex, ios_base::basefield).
Returns: str.
```

The function signature dec(ios_base&) can be called by the function signature basic_ostream& stream::operator<<(basic_ostream& (*)(basic_ostream&)) to permit expressions of the form cout << dec to change the format flags stored in cout.

Header <streambuf> synopsis

27.5 Stream buffers

```
Box 114
Should the #include be <ios> or <iosfwd> or <string>
```

1 The header <streambuf> defines types that control input from and output to *character* sequences.

27.5.1 Stream buffer requirements

[lib.streambuf.reqts]

[lib.stream.buffers]

- 1 Stream buffers can impose various constraints on the sequences they control. Some constraints are:
 - The controlled input sequence can be not readable.
 - The controlled output sequence can be not writable.
 - The controlled sequences can be associated with the contents of other representations for character sequences, such as external files.
 - The controlled sequences can support operations *directly* to or from associated sequences.
 - The controlled sequences can impose limitations on how the program can read characters from a sequence, write characters to a sequence, put characters back into an input sequence, or alter the stream position.
- Each sequence is characterized by three pointers which, if non-null, all point into the same charT array object. The array object represents, at any moment, a (sub)sequence of characters from the sequence. Operations performed on a sequence alter the values stored in these pointers, perform reads and writes directly to or from associated sequences, and alter "the stream position" and conversion state as needed to maintain this subsequence relationship. The three pointers are:
 - the *beginning pointer*, or lowest element address in the array (called *xbeg* here);
 - the *next pointer*, or next element address that is a current candidate for reading or writing (called

```
xnext here);
```

- the *end pointer*, or first element address beyond the end of the array (called *xend* here).
- The following semantic constraints shall always apply for any set of three pointers for a sequence, using the pointer names given immediately above:
 - If *xnext* is not a null pointer, then *xbeg* and *xend* shall also be non-null pointers into the same charT array, as described above; otherwise, *xbeg* and *xend* shall also be null.
 - If xnext is not a null pointer and xnext < xend for an output sequence, then a write position is available. In this case, *xnext shall be assignable as the next element to write (to put, or to store a character value, into the sequence).
 - If xnext is not a null pointer and xbeg < xnext for an input sequence, then a putback position is available. In this case, xnext[-1] shall have a defined value and is the next (preceding) element to store a character that is put back into the input sequence.</p>
 - If xnext is not a null pointer and xnext < xend for an input sequence, then a read position is available. In this case, *xnext shall have a defined value and is the next element to read (to get, or to obtain a character value, from the sequence).</p>

27.5.2 Template class basic_streambuf<charT,traits>

[lib.streambuf]

```
namespace std {
                                                                                  template<class charT, class traits = char_traits<charT> >
 class basic_streambuf {
 public:
 // Types:
   typedef charT
                                      char_type;
   typedef typename traits::int_type int_type;
   typedef typename traits::pos_type pos_type;
   typedef typename traits::off_type off_type;
   virtual ~basic_streambuf();
 // 27.5.2.2.1 locales:
   locale pubimbue(const locale &loc);
   locale getloc() const;
 // 27.5.2.2.2 buffer and positioning:
   basic_streambuf<char_type,traits>*
            pubsetbuf(char_type* s, streamsize n);
   pos_type pubseekoff(off_type off, ios_base::seekdir way,
                        ios_base::openmode which = ios_base::in | ios_base::out);
   pos_type pubseekpos(pos_type sp,
                        ios_base::openmode which = ios_base::in | ios_base::out);
   int
             pubsync();
 // Get and put areas:
 // 27.5.2.2.3 Get area:
   streamsize in_avail();
   int_type snextc();
   int_type sbumpc();
   int_type sqetc();
   streamsize sqetn(char_type* s, streamsize n);
 // 27.5.2.2.4 Putback:
   int_type sputbackc(char_type c);
   int_type sungetc();
```

Template class basic_streambuf<charT,traits>

```
// 27.5.2.2.5 Put area:
  int_type sputc(char_type c);
  streamsize sputn(const char_type* s, streamsize n);
protected:
 basic_streambuf();
// 27.5.2.3.1 Get area:
  char_type* eback() const;
  char_type* gptr() const;
  char_type* egptr() const;
  void
            gbump(int n);
  void
           setg(char_type* gbeg, char_type* gnext, char_type* gend);
// 27.5.2.3.2 Put area:
  char_type* pbase() const;
  char_type* pptr() const;
  char_type* epptr() const;
        pbump(int n);
  void
  void
            setp(char_type* pbeg, char_type* pend);
// 27.5.2.4 virtual functions:
// 27.5.2.4.1 Locales:
  virtual void imbue(const locale &loc);
// 27.5.2.4.2 Buffer management and positioning:
  virtual basic_streambuf<char_type,traits>*
                  setbuf(char_type* s, streamsize n);
  virtual pos_type seekoff(off_type off, ios_base::seekdir way,
           ios_base::openmode which = ios_base::in | ios_base::out);
  virtual pos_type seekpos(pos_type sp,
           ios_base::openmode which = ios_base::in | ios_base::out);
  virtual int
                  sync();
// 27.5.2.4.3 Get area:
  virtual streamsize xsgetn(char_type* s, streamsize n);
  virtual int_type underflow();
  virtual int_type uflow();
// 27.5.2.4.4 Putback:
  virtual int_type     pbackfail(int_type c = traits::eof());
// 27.5.2.4.5 Put area:
  virtual streamsize xsputn(const char_type* s, streamsize n);
  virtual int_type overflow (int_type c = traits::eof());
};
```

- The class template basic_streambuf<charT, traits> serves as an abstract base class for deriving various *stream buffers* whose objects each control two *character sequences*:
 - a character input sequence;

}

- a character *output sequence*.
- The class streambuf is an instantiation of the template class basic_streambuf specialized by the type char.

Template class basic_streambuf<charT, traits>

3 The class wstreambuf is an instantiation of the template class basic_streambuf specialized by the type wchar_t.

DRAFT: 28 May 1996

27.5.2.1 basic streambuf constructors

[lib.streambuf.cons]

basic_streambuf();

Effects: Constructs an object of class basic_streambuf<charT, traits> and initializes: 237)

- all its pointer member objects to null pointers,
- the getloc() member to to a copy the global locale, locale(), at the time of construction.

Notes: Once the getloc() member is initialized, results of calling locale member functions, and of members of facets so obtained, can safely be cached until the next time the member imbue is called.

27.5.2.2 basic_streambuf public member functions

[lib.streambuf.members]

27.5.2.2.1 Locales [lib.streambuf.locales]

locale pubimbue(const locale& loc);

Postcondition: loc == getloc().

Effects: Calls imbue (10c). **Returns:** Previous value of getloc().

locale getloc() const;

Returns: If pubimbue () has ever been called, then the last value of *loc* supplied, otherwise the current global locale, locale(). If called after pubimbue() has been called but before pubimbue has returned (i.e. from within the call of imbue()) then it returns the previous value.

27.5.2.2.2 Buffer management and positioning

[lib.streambuf.buffer]

```
basic_streambuf<char_type,traits>* pubsetbuf(char_type* s, streamsize n);
Returns: setbuf(s,n).
pos_type pubseekoff(off_type off, ios_base::seekdir way,
               ios_base::openmode which = ios_base::in | ios_base::out);
Returns: seekoff(off, way, which).
pos_type pubseekpos(pos_type sp,
               ios_base::openmode which = ios_base::in | ios_base::out);
Returns: seekpos(sp, which).
int pubsync();
Returns: sync().
```

27.5.2.2.3 Get area

[lib.streambuf.pub.get]

streamsize in_avail();

Returns: If a read position is available, returns eqptr() - qptr(). Otherwise returns showmanyc() (27.5.2.4.3).

int_type snextc();

The default constructor is protected for class basic_streambuf to assure that only objects for classes derived from this class may be constructed.

```
Effects: Calls sbumpc().
Returns: if that function returns traits::eof(), returns traits::eof(). Otherwise, returns
   sgetc().
Notes: Uses traits::eof().
int_type sbumpc();
Returns: If the input sequence read position is not available, returns uflow(). Otherwise, returns
   traits::to_int_type(*gptr()) and increments the next pointer for the input sequence.
int_type sgetc();
Returns: If the input sequence read position is not available, returns underflow(). Otherwise, returns
   traits::to_int_type(*gptr()).
streamsize sgetn(char_type* s, streamsize n);
Returns: xsqetn(s,n).
27.5.2.2.4 Putback
                                                                    [lib.streambuf.pub.pback]
int_type sputbackc(char_type c);
Returns: If the input sequence putback position is not available, or if traits::eq(c,gptr()[-1])
   returns false, then returns pbackfail(traits::to_int_type(c)). Otherwise, decrements the
   next pointer for the input sequence and returns traits::to int type(*qptr()).
int_type sungetc();
Returns: If the input sequence putback position is not available, returns pbackfail(). Otherwise,
                                                                                      returns
                                           for
                                                  the
                                                         input
                                                                  sequence
   decrements
                 the
                        next
                                pointer
                                                                              and
   traits::to_int_type(*gptr()).
27.5.2.2.5 Put area
                                                                       [lib.streambuf.pub.put]
int_type sputc(char_type c);
                                                                                      returns
Returns:
                 the
                       output
                                sequence
                                            write
                                                    position
                                                              is
                                                                    not
                                                                          available.
   overflow(traits::to_int_type(c)). Otherwise, stores c at the next pointer for the output
   sequence, increments the pointer, and returns traits::to_int_type(c).
streamsize sputn(const char_type* s, streamsize n);
Returns: xsputn(s, n).
27.5.2.3 basic_streambuf protected member functions
                                                                     [lib.streambuf.protected]
27.5.2.3.1 Get area access
                                                                      [lib.streambuf.get.area]
char_type* eback() const;
Returns: The beginning pointer for the input sequence.
char_type* gptr() const;
Returns: The next pointer for the input sequence.
char_type* egptr() const;
Returns: The end pointer for the input sequence.
void gbump(int n);
Effects: Advances the next pointer for the input sequence by n.
void setg(char_type* gbeg, char_type* gnext, char_type* gend);
```

Postconditions: gbeg == eback(), gnext == gptr(), and gend == egptr().

27.5.2.3.2 Put area access

[lib.streambuf.put.area]

```
char_type* pbase() const;
```

Returns: The beginning pointer for the output sequence.

```
char_type* pptr() const;
```

Returns: The next pointer for the output sequence.

```
char_type* epptr() const;
```

Returns: The end pointer for the output sequence.

```
void pbump(int n);
```

Effects: Advances the next pointer for the output sequence by n.

```
void setp(char_type* pbeg, char_type* pend);
```

Postconditions: pbeg == pbase(), pbeg == pptr(), and pend == epptr().

27.5.2.4 basic streambuf virtual functions

[lib.streambuf.virtuals]

27.5.2.4.1 Locales

[lib.streambuf.virt.locales]

```
void imbue(const locale&)
```

Effects: Change any translations based on locale.

Notes: Allows the derived class to be informed of changes in locale at the time they occur. Between invocations of this function a class derived from streambuf can safely cache results of calls to locale functions and to members of facets so obtained.

Default behavior: Does nothing.

27.5.2.4.2 Buffer management and positioning

[lib.streambuf.virt.buffer]

```
basic_streambuf* setbuf(char_type* s, streamsize n);
```

Effects: Performs an operation that is defined separately for each class derived from basic_streambuf in this clause (27.7.1.3, 27.8.1.4).

Default behavior: Returns this.

Effects: Alters the stream positions within one or more of the controlled sequences in a way that is defined separately for each class derived from basic_streambuf in this clause (27.7.1.3, 27.8.1.4).

Default behavior: Returns an object of class post type that stores an *invalid stream position* (27.1.1).

Effects: Alters the stream positions within one or more of the controlled sequences in a way that is defined separately for each class derived from basic_streambuf in this clause (_lib.stringbuf::seekpos_, _lib.filebuf::seekpos_).

Default behavior: Returns an object of class pos_type that stores an *invalid stream position*.

```
int sync();
```

Effects: Synchronizes the controlled sequences with the arrays. That is, if pbase() is non-null the characters between pbase() and pptr() are written to the controlled sequence.

Buffer management and positioning

Box 115

Issue 27-312: This description does not say what happens to the input sequence (if there is one.)

The pointers may then be reset as appropriate.

Returns: -1 on failure. What constitutes failure is determined by each derived class (27.8.1.4).

Default behavior: Returns zero.

Box 116

Issue 27-312: Is it possible to synchonize the input sequence in all cases? If not, can we liberalize this specification to accomodate those constraints?

27.5.2.4.3 Get area

[lib.streambuf.virt.get]

int showmanyc();²³⁸⁾

Returns: an estimate of the number of characters available in the sequence, or -1. If it returns a positive value, then successive calls to underflow() will not return traits::eof() until at least that number of characters have been supplied. If showmanyc() returns -1, then calls to underflow() or uflow() will fail. 239)

Default behavior: Returns zero. **Notes:** Uses traits::eof().

streamsize xsgetn(char_type* s, streamsize n);

Effects: Assigns up to n characters to successive elements of the array whose first element is designated by s. The characters assigned are read from the input sequence as if by repeated calls to sbumpc(). Assigning stops when either n characters have been assigned or a call to sbumpc() would return traits::eof().

Returns: The number of characters assigned. ²⁴⁰⁾

Notes: Uses traits::eof().

int_type underflow();

Notes: The public members of basic_streambuf call this virtual function only if gptr() is null or gptr() >= egptr()

Returns: traits::to_int_type(c), where c is the first *character* of the *pending sequence*, without moving the input sequence position past it. If the pending sequence is null then the function returns traits::eof() to indicate failure.

- 1 The *pending sequence* of characters is defined as the concatenation of:
 - a) If gptr() is non-NULL, then the egptr() gptr() characters starting at gptr(), otherwise the empty sequence.
 - b) Some sequence (possibly empty) of characters read from the input sequence.
- 2 The result character is
 - a) If the pending sequence is non-empty, the first character of the sequence.
 - b) If the pending sequence empty then the next character that would be read from the input sequence.

The morphemes of showmanyc are "es-how-many-see", not "show-manic".

undeflow or uflow might fail by throwing an exception prematurely. The intention is not only that the calls will not return eof() but that they will return "immediately." Classes derived from basic_streambuf can provide more efficient ways to implement xsgetn() and xsputn() by over-

riding these definitions from the base class.

- 3 The *backup sequence* is defined as the concatenation of:
 - a) If eback() is null then empty,
 - b) Otherwise the gptr() eback() characters beginning at eback().

Effects: The function sets up the gptr() and egptr() satisfying one of:

- a) If the pending sequence is non-empty, egptr() is non-null and egptr() gptr() characters starting at gptr() are the characters in the pending sequence
- b) If the pending sequence is empty, either gptr() is null or gptr() and egptr() are set to the same non-NULL pointer.
- If eback() and gptr() are non-null then the function is not constrained as to their contents, but the "usual backup condition" is that either:
 - a) If the backup sequence contains at least gptr() eback() characters, then the gptr() eback() characters starting at eback() agree with the last gptr() eback() characters of the backup sequence.
 - b) Or the *n* characters starting at gptr() n agree with the backup sequence (where *n* is the length of the backup sequence)

Default behavior: Returns traits::eof().

```
int_type uflow();
```

Requires: The constraints are the same as for underflow(), except that the result character is transferred from the pending sequence to the backup sequence, and the pending sequence may not be empty before the transfer.

Default behavior: Calls underflow(). If underflow() returns traits::eof(), returns traits::eof(). Otherwise, returns the value of traits::to_int_type(*gptr()) and increment the value of the next pointer for the input sequence.

Returns: traits::eof(c) to indicate failure.

27.5.2.4.4 Putback

[lib.streambuf.virt.pback]

```
int_type pbackfail(int_type c = traits::eof());
```

Notes: The public functions of basic_streambuf call this virtual function only when gptr() is null, * gptr() == eback(), or traits::eq(*gptr(),traits::to_char_type(c)) returns | false. Other calls shall also satisfy that constraint.

The *pending sequence* is defined as for underflow(), with the modifications that

- If traits::eq_int_type(c,traits::eof()) returns true, then the input sequence is backed up one character before the pending sequence is determined.
- If traits::eq_int_type(c,traits::eof()) return false, then c is prepended. Whether the input sequence is backed up or modified in any other way is unspecified.

Postcondition: On return, the constraints of gptr(), eback(), and pptr() are the same as for underflow().

Returns: traits::eof() to indicate failure. Failure may occur because the input sequence could not be backed up, or if for some other reason the pointers could not be set consistent with the constraints. pbackfail() is called only when put back has really failed.

Returns some value other than traits::eof() to indicate success.

Default behavior: Returns traits::eof().

27.5.2.4.5 Put area

[lib.streambuf.virt.put]

```
streamsize xsputn(const char_type* s, streamsize n);
```

Effects: Writes up to n characters to the output sequence as if by repeated calls to sputc(c). The characters written are obtained from successive elements of the array whose first element is designated by s. Writing stops when either n characters have been written or a call to sputc(c) would return traits::eof().

Returns: The number of characters written.

```
int_type overflow(int_type c = traits::eof());
```

Effects: Consumes some initial subsequence of the characters of the pending sequence. The pending sequence is defined as the concatenation of

- a) if pbase() is NULL then the empty sequence otherwise, pptr() pbase() characters beginning at pbase().
- b) if traits::eq_int_type(c,traits::eof()) returns true, then the empty sequence otherwise, the sequence consisting of c.

Notes: The member functions sputc() and sputn() call this function in case that no room can be found in the put buffer enough to accomodate the argument character sequence.

Requires: Every overriding definition of this virtual function shall obey the following constraints:

- 1) The effect of consuming a character on the associated output sequence is specified²⁴¹⁾
- 2) Let r be the number of characters in the pending sequence not consumed. If r is non-zero then pbase() and pptr() must be set so that: pptr() - pbase() == r and the r characters starting at pbase() are the associated output stream. In case r is zero (all characters of the pending sequence have been consumed) then either pbase() is set to NULL, or pbase() and pptr() are both set to the same non-NULL value.
- 3) The function may fail if either appending some character to the associated output stream fails or if it is unable to establish pbase() and pptr() according to the above rules.

Returns: traits::eof() or throws an exception if the function fails. Otherwise, returns some value other than traits::eof() to indicate success. $^{242)}$

Default behavior: Returns traits::eof().

true, in which case it returns traits::not_eof(c).

27.6 Formatting and manipulators

[lib.iostream.format]

Header <istream> synopsis

```
#include <ios> // for char_traits
                                                                                   1
namespace std {
 template <class charT, class traits = char_traits<charT> >
   class basic_istream;
 typedef basic_istream<char>
                                  istream;
 typedef basic_istream<wchar_t> wistream;
 template<class charT, class traits>
   basic_istream<charT,traits>& ws(basic_istream<charT,traits>& is);
}
```

That is, for each class derived from an instance of basic_streambuf in this clause (27.7.1, 27.8.1.1), a specification of how suming a character effects the associated output sequence is given. There is no requirement on a program-defined class. Consuming a character effects the associated output sequence is given. There is no requirement of a resource of the sequence o

1

Header <ostream> synopsis

```
#include <ios> // for char_traits

namespace std {
  template <class charT, class traits = char_traits<charT> >
      class basic_ostream;
  typedef basic_ostream<char>      ostream;
  typedef basic_ostream<wchar_t> wostream;

  template <class charT, class traits>
      basic_ostream<charT, traits>& endl(basic_ostream<charT, traits>& os);
  template <class charT, class traits>
      basic_ostream<charT, traits>& ends(basic_ostream<charT, traits>& os);
  template <class charT, class traits>
      basic_ostream<charT, traits>& ends(basic_ostream<charT, traits>& os);
  template <class charT, class traits>
      basic_ostream<charT, traits>& flush(basic_ostream<charT, traits>& os);
}
```

Header <iomanip> synopsis

```
#include <ios>
namespace std {
    // Types T1, T2, ... are unspecified
    // implementation types
    T1 resetiosflags(ios_base::fmtflags mask);
    T2 setiosflags (ios_base::fmtflags mask);
    T3 setbase(int base);
    T4 setfill(int c);
    T5 setprecision(int n);
    T6 setw(int n);
}
```

27.6.1 Input streams

1

[lib.input.streams]

The header <istream> defines two types and a function signature that control input from a stream buffer.

27.6.1.1 Template class basic_istream

[lib.istream]

```
namespace std {
                                                                                   template <class charT, class traits = char_traits<charT> >
 class basic_istream : virtual public basic_ios<charT,traits> {
 public:
  // Types:
   typedef charT
                                      char_type;
    typedef typename traits::int_type int_type;
    typedef typename traits::pos_type pos_type;
    typedef typename traits::off_type off_type;
  // 27.6.1.1.1 Constructor/destructor:
   explicit basic_istream(basic_streambuf<charT,traits>* sb);
   virtual ~basic_istream();
  // 27.6.1.1.2 Prefix/suffix:
   class sentry;
```

```
// 27.6.1.2 Formatted input:
  basic_istream<charT,traits>& operator>>
      (basic_istream<charT,traits>& (*pf)(basic_istream<charT,traits>&))
  basic_istream<charT,traits>& operator>>
      (basic_ios<charT,traits>& (*pf)(basic_ios<charT,traits>&))
  basic_istream<charT,traits>& operator>>(char_type* s);
  basic_istream<charT,traits>& operator>>(char_type& c);
  basic_istream<charT,traits>& operator>>(bool& n);
  basic_istream<charT,traits>& operator>>(short& n);
  basic_istream<charT,traits>& operator>>(unsigned short& n);
  basic_istream<charT,traits>& operator>>(int& n);
  basic_istream<charT,traits>& operator>>(unsigned int& n);
  basic_istream<charT,traits>& operator>>(long& n);
  basic_istream<charT,traits>& operator>>(unsigned long& n);
  basic_istream<charT,traits>& operator>>(float& f);
  basic_istream<charT,traits>& operator>>(double& f);
  basic_istream<charT,traits>& operator>>(long double& f);
  basic_istream<charT,traits>& operator>>(void*& p);
  basic_istream<charT,traits>& operator>>
      (basic_streambuf<char_type,traits>* sb);
// 27.6.1.3 Unformatted input:
  streamsize gcount() const;
  int_type get();
  basic_istream<charT,traits>& get(char_type& c);
  basic_istream<charT,traits>& get(char_type* s, streamsize n,
                    char_type delim = traits::newline());
  basic_istream<charT,traits>& get(basic_streambuf<char_type,traits>& sb,
                    char_type delim = traits::newline());
  basic_istream<charT,traits>& getline(char_type* s, streamsize n,
                        char_type delim = traits::newline());
  basic_istream<charT,traits>& ignore
      (streamsize n = 1, int_type delim = traits::eof());
  int_type
                               peek();
  basic_istream<charT,traits>& read
                                       (char_type* s, streamsize n);
  streamsize
                               readsome(char_type* s, streamsize n);
  basic_istream<charT,traits>& putback(char_type c);
  basic_istream<charT,traits>& unget();
  int sync();
  pos_type tellg();
  basic_istream<charT,traits>& seekg(pos_type);
  basic_istream<charT,traits>& seekg(off_type, ios_base::seekdir);
};
```

1 The class basic_istream defines a number of member function signatures that assist in reading and interpreting input from sequences controlled by a stream buffer.

}

Two groups of member function signatures share common properties: the *formatted input functions* (or *extractors*) and the *unformatted input functions*. Both groups of input functions are described as if they obtain (or *extract*) input *characters* by calling rdbuf()->sbumpc() or rdbuf()->sgetc(). They may use other public members of istream.

Box 117

Issue 27-413: X3J16/95-0149==WG21/N0749 deleted a sentence that prevented the functions from calling other streambuf virtuals (such as seek.)

If rdbuf()->sbumpc() or rdbuf()->sgetc() returns traits::eof(), then the input function, except as explicitly noted otherwise, completes its actions and does setstate(eofbit), which may throw ios base::failure(27.4.4.3), before returning.

Box 118

Issue: The timing here ought to be that eofbit is set at the time a function returns traits::eof() but throwing of an exception (because eofbit is on in exceptions() is deferred until the function would otherwise return. The consequence would be that under various conditions the function might set more than one bit in the error state.

If one of these called functions throws an exception, then unless explicitly noted otherwise the input function set badbit in error state. If badbit is on in exception(), the input function rethrows the exception without completing its actions, otherwise it does not throw anything and treat as an error.

27.6.1.1.1 basic_istream constructors

[lib.istream.cons]

explicit basic_istream(basic_streambuf<charT,traits>* sb);

Effects: Constructs an object of class basic_istream, assigning initial values to the base class by calling basic_ios::init(sb) (27.4.4.1).

Postcondition: gcount() == 0
virtual ~basic_istream();

Effects: Destroys an object of class basic_istream. **Notes:** Does not perform any operations of rdbuf().

27.6.1.1.2 Class basic_istream::sentry

[lib.istream::sentry]

```
namespace std {
  template <class charT,class traits = char_traits<charT> >
  class basic_istream<charT,traits>::sentry {
    bool ok_; // exposition only
    public:
    explicit sentry(basic_istream<charT,traits>& is, bool noskipws = false);
    ~sentry();
    operator bool() { return ok_; }
  };
}
```

1 The class sentry defines a class that is responsible for doing exception safe prefix and suffix operations.

```
explicit sentry(basic_istream<charT,traits>& is, bool noskipws = false);
```

Effects: If is.good() is true, prepares for formatted or unformatted input. First, if is.tie() is not a null pointer, the function calls is.tie()->flush() to synchronize the output sequence with any associated external C stream. If noskipws is zero and is.flags() & ios_base::skipws is nonzero, the function extracts and discards each character as long as the next available input character c is a whitespace character.

²⁴³⁾ The call is.tie()->flush() does not necessarily occur if the function can determine that no synchronization is necessary.

Class basic_istream::sentry

Notes: The constructor explicit sentry(basic_istream<charT, traits>& is, bool noskipws = false) uses the currently imbued locale in *is*, to determine whether the next input character is whitespace or not.

To decide if the character c is a whitespace character, the constructor performs "as if" it executes the following code fragment:

```
const ctype<charT>& ctype = use_facet<ctype<charT> >(is.getloc());
if (ctype.is(ctype.space,c)!=0)
// c is a whitespace character.
```

- If, after any preparation is completed, is.good() is true, ok_ == true otherwise, ok_ == false. During preparation, the constructor may call setstate(failbit) (which may throw ios_base::failure(27.4.4.3))²⁴⁴⁾
- 4 [Example: A typical implementation of the sentry constructor might include code such as:

27.6.1.2 Formatted input functions

operator bool();
Effects: Returns ok_.

[lib.istream.formatted]

27.6.1.2.1 Common requirements

[lib.istream.formatted.regmts]

Each formatted input function begins execution by constructing an object of class sentry with the default argument noskipws = false. If this object returns true, while converting to a value of type bool, the function endeavors to obtain the requested input. If an exception is thrown during input then ios::badbit is turned on 245 in *this's error state. If (exception()&badbit)!= 0 then the exception is rethrown In any case, the formatted input function ends by destructing the sentry object, then returns *this

Box 119

1

Change: Description of exception handling was added as authorized by Santa Cruz motion for aggressive editing with regards to exception handling.

²⁴⁴⁾ The sentry constructor and destructor can also perform additional implementation-dependent operations.

This is done without causing an ios::failure to be thrown.

27.6.1.2.2 Arithmetic Extractors

[lib.istream.formatted.arithmetic]

Box 120

Change: The definitions of the arithmetic extractors have been consolidated here as part of the aggressive editing authorized in Monterey.

DRAFT: 28 May 1996

```
operator>>(short& val);
operator>>(unsigned short& val);
operator>>(int& val);
operator>>(unsigned int& val);
operator>>(long& val);
operator>>(unsigned long& val);
operator>>(float& val);
operator>>(double& val);
operator>>(long double& val);
operator>>(long double& val);
operator>>(long double& val);
```

As in the case of the inserters, these extractors depend on the locale's num_get<> (22.2.2.1) object to perform parsing the input stream data. The conversion occurs as if it performed the following code fragment:

```
typedef num_get< charT,istreambuf_iterator<charT,traits> > numget;
iostate err = 0;
use_facet< numget >(loc).get(*this, 0, *this, err, val);
setstate(err);
```

Box 121

1

Change: As part of the aggressive editing the use of a temporary has been eliminated.

In the above fragment, loc stands for the private member of the basic_ios class,

The first argument provides an object of the istream_iterator class which is an iterator pointed to an input stream. It bypasses istreams and uses streambufs directly. Class locale relies on this type as its interface to istream, since the flexibility it has been abstracted away from direct dependence on istream.

27.6.1.2.3 basic_istream::operator>>

[lib.istream::extractors]

Ш

```
Box 122
```

Issue 27-901: The status of char_type operators needs to be clarified.

```
basic_istream<charT,traits>& operator>>(char_type* s);
```

Effects: Extracts characters and stores them into successive locations of an array whose first element is designated by $s.^{248)}$ If width() is greater than zero, n is width(). Otherwise n is the number of elements of the largest array of char_type that can store a terminating eos. n is the maximum

²⁴⁶⁾ See, for example, the function signature ws(basic_istream&) (27.6.1.4).

²⁴⁷⁾ See, for example, the function signature dec(ios_base&) (27.4.5.3).

Note that this function is not overloaded on types signed char and unsigned char.

basic_istream::operator>>

number of characters stored.

- 1 Characters are extracted and stored until any of the following occurs:
 - n-1 characters are stored;
 - end-of-file occurs on the input sequence;
 - ctype.is(ctype.space,c) is true for the next available input character c. In the above code fragment, the argument ctype is acquired by use_facet<ctype<charT> >(getloc()).

DRAFT: 28 May 1996

- A null byte (charT(0)) in the next position, which may be the first position if no characters were extractes. And call width(0).
- If the function extracted no characters, it calls setstate(failbit), which may throw ios_base::failure(27.4.4.3).

Returns: *this.

Notes: Uses traits::eos().

basic_istream<charT,traits>& operator>>(char_type& c);

Effects: Extracts a character, if one is available, and stores it in *c*. Otherwise, the function calls setstate(failbit).

Returns: *this.

basic_istream<charT,traits>& operator>>(void*& p);

Effects: Converts a pointer to void, if one is available, and stores it in p.

Returns: *this.

Box 123

Issue 27-607 The above description needs work. Maybe there should be a getnum for it. (Using %p conversion specifier).

```
basic_istream<charT,traits>& operator>>
   (basic_streambuf<charT,traits>* sb);
```

Requires: *sb* shall be non-null.

Effects: If *sb* is null, calls setstate(badbit), which may throw ios_base::failure (27.4.4.3). Extracts characters from *this and inserts them in the output sequence controlled by *sb*. Characters are extracted and inserted until any of the following occurs:

- end-of-file occurs on the input sequence;
- inserting in the output sequence fails (in which case the character to be inserted is not extracted);
- an exception occurs (in which case the exception is caught).
- If the function inserts no characters, it calls setstate(failbit), which may throw ios_base::failure (27.4.4.3). If failure was due to catching an exception thrown while extracting characters from sb and failbit is on in exceptions() (27.4.4.3), then the caught exception is rethrown.

Returns: *this.

27.6.1.3 Unformatted input functions

[lib.istream.unformatted]

Each unformatted input function begins execution by constructing an object of class sentry with the default argument noskipws = true. If this object returns true, while converting to a value of type bool, the function endeavors to obtain the requested input. It also counts the number of characters extracted. In any case, the unformatted input function ends by storing the count in a member object and destructing the sentry object, then returning the value specified for the unformatted input function.

```
streamsize gcount() const;
```

Returns: The number of characters extracted by the last unformatted input member function called for the object.

```
int_type get();
```

Effects: Extracts a character *c*, if one is available. Otherwise, the function calls setstate(failbit), which may throw ios_base::failure(27.4.4.3),

Returns: *c* if available, otherwise traits::eof().

```
basic_istream<charT,traits>& get(char_type& c);
```

Effects: Extracts a character, if one is available, and assigns it to c. Otherwise, the function calls setstate(failbit) (which may throw ios_base::failure (27.4.4.3)).

Returns: *this.

Effects: Extracts characters and stores them into successive locations of an array whose first element is designated by s. Characters are extracted and stored until any of the following occurs:

- -n 1 characters are stored;
- end-of-file occurs on the input sequence (in which case the function calls setstate(eofbit));
- c == delim for the next available input character c (in which case c is not extracted).

If the function stores no characters, it calls setstate(failbit) (which may throw ios_base::failure (27.4.4.3)). In any case, it then stores a null character into the next successive location of the array.

Returns: *this.

Effects: Extracts characters and inserts them in the output sequence controlled by sb. Characters are extracted and inserted until any of the following occurs:

- end-of-file occurs on the input sequence;
- inserting in the output sequence fails (in which case the character to be inserted is not extracted);
- -c = delim for the next available input character c (in which case c is not extracted);
- an exception occurs (in which case, the exception is caught but not rethrown).
- If the function inserts no characters, it calls setstate(failbit), which may throw ios_base::failure(27.4.4.3).

Returns: *this.

Effects: Extracts characters and stores them into successive locations of an array whose first element is designated by s. Characters are extracted and stored until one of the following occurs:

- 1) end-of-file occurs on the input sequence (in which case the function calls setstate(eofbit));
- 2) c == delim for the next available input character c (in which case the input character is extracted but not stored); (252)

 $[\]frac{249)}{100}$ Note that this function is not overloaded on types signed charand unsigned char.

²⁵⁰⁾ Note that this function is not overloaded on types signed char and unsigned char.

²⁵¹⁾ Note that this function is not overloaded on types signed char and unsigned char.

²⁵²⁾ Since the final input character is "extracted," it is counted in the grount (), even though it is not stored.

- 3) n 1 characters are stored (in which case the function calls setstate(failbit)).
- These conditions are tested in the order shown. ²⁵³⁾ 4
- If the function extracts no characters, it calls setstate(failbit) (which may throw 5 ios_base::failure(27.4.4.3)).²⁵⁴⁾
- In any case, it then stores a null character (using traits::eos()) into the next successive location of 6 the array.

Returns: *this.

7 [Example:

```
#include <iostream>
  int main()
    using namespace std;
    const int line_buffer_size = 100;
    char buffer[line_buffer_size];
    int line_number = 0;
    while (cin.getline(buffer, line_buffer_size) || cin.gcount()) {
      int count = cin.gcount();
      if (cin.eof())
        cout << "Partial final line"; // cin.fail() is false</pre>
      else if (cin.fail()) {
        cout << "Partial long line";</pre>
        cin.clear(cin.rdstate() & ~ios::failbit);
      } else {
        count--;
                       // Don't include '\n' in count
        cout << "Line " << ++line_number;</pre>
      cout << " (" << count << " chars): " << buffer << endl;</pre>
  }
—end example]
basic_istream<charT,traits>&
    ignore(int n = 1, int_type delim = traits::eof());
```

Effects: Extracts characters and discards them. Characters are extracted until any of the following occurs:

```
— if n != numeric_limits<int>::max() (18.2.1), n characters are extracted
```

— end-of-file occurs on the input sequence (in which case the function calls setstate(eofbit), which may throw ios_base::failure(27.4.4.3));

— c = delim for the next available input character c (in which case c is extracted).

Notes: The last condition will never occur if *delim* == traits::eof().

Returns: *this.

int_type peek();

Returns: traits::eof() if good() is false. Otherwise, returns rdbuf()->sqetc().

basic_istream<charT,traits>& read(char_type* s, streamsize n);

This allows an input line which exactly fills the buffer, without setting failbit. This is different behavior than the historical $\begin{array}{l} \text{AT\&T implementation.} \\ \text{254)} \text{ This implies an empty input line will not cause failbit to be set.} \end{array}$

П

П

П

Effects: Extracts characters and stores them into successive locations of an array whose first element is designated by s. Characters are extracted and stored until either of the following occurs:

- n characters are stored;
- end-of-file occurs on the input sequence (in which case the function calls setstate(failbit), which may throw ios_base::failure(27.4.4.3)).

Returns: *this.

streamsize readsome(char_type* s, streamsize n);

Box 124

Effects:

Issue 27-414: If !good() calls setstate(failbit) and returns.

Otherwise extracts characters and stores them into successive locations of an array whose first element is designated by s. If rdbuf()->in_avail() == -1, calls setstate(eofbit) (which may throw ios_base::failure(27.4.4.3)), and extracts no characters;

- If rdbuf()->in_avail() == 0, extracts no characters
- If $rdbuf() sin_avail() > 0$, $extracts min(rdbuf() sin_avail(), n)$).

Returns: The number of characters extracted.

basic_istream<charT,traits>& putback(char_type c);

Effects: If rdbuf() is not null, calls rdbuf->sputbackc() . If rdbuf() is null, or if | sputback() returns traits::eof(), calls setstate(badbit) (which may throw ios_base::failure(27.4.4.3)).

Box 125

Issue 27-414: Should not call virtual if good () r eturns false.

Returns: *this.

basic_istream<charT,traits>& unget();

Effects: If rdbuf() is not null, calls rdbuf()->sungetc(). If rdbuf() is null, or if sungetc() returns traits::eof(), calls setstate(badbit) (which may throw ios_base::failure (27.4.4.3)).

Box 126

Editorial Proposal Issue 27-414: Should not call virtual if good () returns false.

Returns: *this.

int sync();

Effects: If rdbuf() is a null pointer, returns -1. Otherwise, calls rdbuf()->pubsync() and, if that function returns -1 calls setstate(badbit) (which may throw ios_base::failure (27.4.4.3), and returns traits::eof(). Otherwise, returns zero.

pos_type tellg();

Returns: if fail() == true, returns pos_type(-1) to indicate failure. Otherwise, returns rdbuf()->pubseekoff(0, cur, in).

Note that this function is not overloaded on types signed char and unsigned char.

```
Box 127
Change: pos_type(-1) in above sentence replaces streampos(-1)
```

basic_istream<charT,traits>& seekg(pos_type pos);

Effects: If fail() != true, executes rdbuf()->pubseekpos(pos).
Returns: *this.
basic_istream<charT,traits>& seekg(off_type& off, ios_base::seekdir dir);

Effects: If fail() != true, executes rdbuf()->pubseekoff(off, dir).

Returns: *this.

27.6.1.4 Standard basic_istream manipulators

[lib.istream.manip]

```
namespace std {
  template<class charT, class traits>
    basic_istream<charT,traits>& ws(basic_istream<charT,traits>& is);
}
```

Effects: Skips any whitespace in the input sequence: saves a copy of the fmtflags, by storing the result of the call to *is*.flags(), calls *is*.setf(ios_base::skipws), then constructs a sentry object and restores the fmtflags to their saved values.

Returns: is. H4 "Template class basic_iostream" lib.iostreamclass

```
namespace std {
  template <class charT, class traits = char_traits<charT> >
  class basic_iostream :
    public basic_istream<charT,traits>,
    public basic_ostream<charT,traits> {
  public:
    // constructor/destructor
       explict basic_iostream(basic_streambuf<charT,traits>* sb);
    virtual ~basic_iostream();
  };
}
```

The class basic_iostream inherits a number of functions that allow reading input and writing output to sequences controlled by a stream buffer.

27.6.1.4.1 basic iostream constructors

[lib.iostream.cons]

```
explicit basic_iostream(basic_streambuf<charT,traits>* sb);
```

Effects Constructs an object of class basic_iostream, assigning initial values to the base classes by calling basic_istream<charT, traits>(sb) (27.6.1.1) and basic_ostream<charT, traits>(sb) (27.6.2.1)

Postcondition: rdbuf()==sb and gcount()==0.

```
virtual ~basic_iostream();
```

Effects: Destroys an object of class basic_iostream.

Notes: Does not perform any operations on rdbuf().

27.6.2 Output streams

1

[lib.output.streams]

1 The header <ostream> defines a type and several function signatures that control output to a stream buffer.

27.6.2.1 Template class basic_ostream

[lib.ostream]

```
namespace std {
                                                                                       template <class charT, class traits = char_traits<charT> >
  class basic_ostream : virtual public basic_ios<charT,traits> {
  public:
  // Types:
    typedef charT
                                        char_type;
    typedef typename traits::int_type int_type;
    typedef typename traits::pos_type pos_type;
    typedef typename traits::off_type off_type;
  // 27.6.2.2 Constructor/destructor:
    explicit basic_ostream(basic_streambuf<char_type,traits>* sb);
    virtual ~basic_ostream();
  // 27.6.2.3 Prefix/suffix:
    class sentry;
  // 27.6.2.4 Formatted output:
    basic_ostream<charT,traits>& operator<<</pre>
        (basic_ostream<charT,traits>& (*pf)(basic_ostream<charT,traits>&));
    basic_ostream<charT,traits>& operator<<</pre>
        (basic_ios<charT,traits>& (*pf)(basic_ios<charT,traits>&));
    basic_ostream<charT,traits>& operator<<(const char_type* s);</pre>
    basic_ostream<charT,traits>& operator<<(char_type c);</pre>
    basic_ostream<charT,traits>& operator<<(bool n);</pre>
    basic_ostream<charT,traits>& operator<<(short n);</pre>
    basic_ostream<charT,traits>& operator<<(unsigned short n);</pre>
    basic_ostream<charT,traits>& operator<<(int n);</pre>
    basic_ostream<charT,traits>& operator<<(unsigned int n);</pre>
    basic_ostream<charT,traits>& operator<<(long n);</pre>
    basic_ostream<charT,traits>& operator<<(unsigned long n);</pre>
    basic_ostream<charT,traits>& operator<<(float f);</pre>
    basic_ostream<charT,traits>& operator<<(double f);</pre>
    basic_ostream<charT,traits>& operator<<(long double f);</pre>
    basic_ostream<charT,traits>& operator<<(void* p);</pre>
    basic_ostream<charT,traits>& operator<<</pre>
        (basic_streambuf<char_type,traits>* sb);
  // 27.6.2.5 Unformatted output:
    basic_ostream<charT,traits>& put(char_type c);
    basic_ostream<charT,traits>& write(const char_type* s, streamsize n);
    basic_ostream<charT,traits>& flush();
    pos_type tellp();
    basic_ostream<charT,traits>& seekp(pos_type);
    basic_ostream<charT,traits>& seekp(off_type, ios_base::seekdir);
 };
}
```

- 1 The class basic_ostream defines a number of member function signatures that assist in formatting and writing output to output sequences controlled by a stream buffer.
- Two groups of member function signatures share common properties: the *formatted output functions* (or *inserters*) and the *unformatted output functions*. Both groups of output functions generate (or *insert*) output *characters* by actions equivalent to calling rdbuf().sputc(int_type). They may use other public members of basic_ostream except that they do not invoke any virtual members of rdbuf() except

```
overflow().
```

If one of these called functions throws an exception, then unless explicitly noted otherwise the output function set badbit in error state. If badbit is on in exception(), the output function rethrows the exception without completing its actions, otherwise it does not throw anything and treat as an error.

27.6.2.2 basic_ostream constructors

[lib.ostream.cons]

```
explicit basic_ostream(basic_streambuf<charT,traits>* sb);
```

Effects: Constructs an object of class basic_ostream, assigning initial values to the base class by calling basic_ios<charT,traits>::init(sb) (27.4.4.1).

```
Postcondition: rdbuf() == sb.
virtual ~basic_ostream();
```

3

Effects: Destroys an object of class basic_ostream.

Notes: Does not perform any operations on rdbuf ().

27.6.2.3 Class basic_ostream::sentry

[lib.ostream::sentry]

```
namespace std {
  template <class charT,class traits = char_traits<charT> >
  class basic_ostream<charT,traits>::sentry {
    bool ok_; // exposition only
    public:
    explicit sentry(basic_ostream<charT,traits>& os);
    ~sentry();
    operator bool() { return ok_; }
  };
}
```

1 The class sentry defines a class that is responsible for doing exception safe prefix and suffix operations.

explicit sentry(basic_ostream<charT,traits>& os);

- If os.good() is nonzero, prepares for formatted or unformatted output. If os.tie() is not a null pointer, calls os.tie()->flush().
- If, after any preparation is completed, os.good() is true, ok_ == true otherwise, ok_ == false. During preparation, the constructor may call setstate(failbit) (which may throw ios_base::failure(27.4.4.3))²⁵⁷⁾

```
~sentry();
```

If ((os.flags() & ios_base::unitbuf) && !uncaught_exception()) is true, calls os.flush().

```
operator bool();
```

Effects: Returns ok .

```
pos_type tellp();
```

Returns: if fail() == true, returns pos_type(-1) to indicate failure. Otherwise, returns | rdbuf()->pubseekoff(0, cur, out).

The call os.tie()->flush() does not necessarily occur if the function can determine that no synchronization is necessary.

The sentry constructor and destructor can also perform additional implementation-dependent operations.

```
Box 128

Change: pos type(-1) in above sentence replaces streampos(-1).
```

basic_ostream<charT,traits>& seekp(pos_type& pos);

```
Effects: If fail() != true, executes rdbuf()->pubseekpos(pos).
Returns: *this.
basic_ostream<charT,traits>& seekp(off_type& off, ios_base::seekdir dir);
If fail() != true, executes rdbuf()->pubseekoff(off, dir).
Returns: *this.
```

DRAFT: 28 May 1996

27.6.2.4 Formatted output functions

[lib.ostream.formatted]

27.6.2.4.1 Common requirements

[lib.ostream.formatted.regmts]

Box 129

Change: This section has been subject to "aggressive editorial revision" as authorized at the Santa Cruz meeting. Detailed descriptions of the behavior of the conversions on arithmetic types has been moved to _lib.factet.num.put.virtuals_. The descriptions of other insertors have been revised to remove references to printf conversion specifiers.

Each formatted output function begins execution by constructing an object of class sentry. If this object returns true when converted to a value of type bool, the function endeavors to generate the requested output. If the generation fails, then the formatted output function does setstate(ios::fail) which might throw and exception. If an exception is thrown during output then ios::badbit is turned on this's error state If (exception()&badbit)!= 0 then the exception is rethrown. Whether or not an exception is thrown the sentry object is destroyed before leaving the formatted output function. If no exception is thrown the result of the formatted output function is *this.

Box 130

Change: The discussion of failure and exception handling has been added, This is part of the editorial aggressive treatment of exceptions authorized at Santa Cruz.

The descriptions of the individual formatted output operations describes how they perform output and does not mention the sentry object.

27.6.2.4.2 Arithmetic Insertors

[lib.ostream.insertors.arithmetic]

```
operator<<(short val);
operator<<(unsigned short val);
operator<<(int val);
operator<<(unsigned int val);
operator<<(long val);
operator<<(unsigned long val);
operator<<(float val);
operator<<(double val);
operator<<(long double val);</pre>
```

Effects:

²⁵⁸⁾ withhout causing an ios::failure to be thrown.

The classes num_get<> and num_put<> handle locale-dependent numeric formatting and parsing. These inserter functions refers the imbued locale value to utilize these numeric formatting functionality. The formatting conversion occurs as if it performed the following code fragment:

```
bool failed =
  use_facet< num_put<charT,ostreambuf_iterator<charT,traits> > (getloc()).
  put(*this, *this, fill(), val). failed();
```

The first argument provides an object of the ostreambuf_iterator<> class which is an iterator for class basic_ostream<>. It bypasses ostreams and uses streambufs directly. Class locale relies on these types as its interface to iostreams, since for flexibility it has been abstracted away from direct dependence on ostream. The second parameter is a reference to the base subobject of type ios_base. It provides formatting specifications such as field width, and a locale from which to obtain other facets.

27.6.2.4.3 basic_ostream::operator<<

[lib.ostream.inserters]

```
basic_ostream<charT,traits>& operator<</pre>
    (basic_ostream<charT,traits>& (*pf)(basic_ostream<charT,traits>&))

Returns: pf(*this).<sup>259)</sup>

basic_ostream<charT,traits>& operator<<
    (basic_ios<charT,traits>& (*pf)(basic_ios<charT,traits>&))

Effects: Calls pf(*this).

Returns: *this.<sup>260)</sup>
```

Box 131

Issue 27-901: The way insertors for char_type work needs to be clarified. The current discussion seems to assume that char_type is char.

basic_ostream<charT,traits>& operator<<(const char_type* s);</pre>

Requires: s shall be a null-terminated byte string.

Effects: Converts the NTBS s with the conversion specifier s.

Returns: *this.

basic_ostream<charT,traits>& operator<<(char_type c);</pre>

Effects: Converts the char_type c with the conversion specifier c and a field width of zero. 261

Notes: The stored field width (basic_ios<charT, traits>::width()) is *not* set to zero.

Returns: *this.

basic_ostream<charT,traits>& operator<<(bool n);</pre>

1 Behaves as if:

```
use_facet<num_put<charT,istreambuf_iterator<charT,traits> >(getloc())
   .put(*this, *this, fill(), n);
```

which writes out a 0 or 1, or the results of use_facet<numpunct<charT> >(getloc()).truename() or falsename() (22.2.2), according as whether the boolalpha flag is set.

Returns: *this.

basic_ostream<charT,traits>& operator<<(void* p);</pre>

²⁵⁹⁾ See, for example, the function signature endl(basic_ostream&) (27.6.2.6).

²⁶⁰⁾ See, for example, the function signature dec(ios_base&) (27.4.5.3).

Note that this function is not overloaded on types signed char and unsigned char.

Effects: Converts the pointer to void p with the conversion specifier p.

Returns: *this.

Box 132

Issue 27-607 This needs attention, there is nothing in the locale to deal with %p. As a consequence of the aggressive editting the void* insertor remains as the only reference to conversion specifiers in this section.

DRAFT: 28 May 1996

```
basic_ostream<charT,traits>& operator<<
    (basic_streambuf<charT,traits>* sb);
```

Effects: If sb is null calls setstate(badbit) (which may throw ios_base::failure).

- Gets characters from sb and inserts them in *this. Characters are read from sb and inserted until any of the following occurs:
 - end-of-file occurs on the input sequence;
 - inserting in the output sequence fails (in which case the character to be inserted is not extracted);
 - an exception occurs while getting a character from sb.
- If the function inserts no characters, it calls setstate(failbit) (which may throw ios_base::failure(27.4.4.3)). If an exception was thrown while extracting a character, the function set failbit in error state, and if failbit is on in exceptions() the caught exception is rethrown.

Returns: *this.

27.6.2.5 Unformatted output functions

[lib.ostream.unformatted]

Each formatted output function begins execution by constructing an object of class sentry. If this object returns true, while converting to a value of type bool, the function endeavors to generate the requested output. In any case, the formatted output function ends by destructing the sentry object, then returning the value specified for the formatted output function.

```
basic_ostream<charT,traits>& put(char_type c);
```

Effects: Inserts the character *c*, if possible. ²⁶²⁾

2 Otherwise, calls setstate(badbit) (which may throw ios_base::failure(27.4.4.3)).

Returns: *this.

```
basic_ostream& write(const char_type* s, streamsize n);
```

Effects: Obtains characters to insert from successive locations of an array whose first element is designated by s. ²⁶³⁾ Characters are inserted until either of the following occurs:

- n characters are inserted:
- inserting in the output sequence fails (in which case the function calls setstate(badbit), which may throw ios_base::failure(27.4.4.3)).

Returns: *this.

basic_ostream& flush();

If rdbuf() is not a null pointer, calls rdbuf()->pubsync(). If that function returns -1 calls setstate(badbit) (which may throw ios_base::failure(27.4.4.3)).

Returns: *this.

Note that this function is not overloaded on types signed char and unsigned char.

 $^{^{263)}}$ Note that this function is not overloaded on types signed char and unsigned char.

27.6.2.6 Standard basic_ostream manipulators

[lib.ostream.manip]

```
namespace std {
  template<class charT, class traits>
    basic_ostream<charT,traits>& endl(basic_ostream<charT,traits>& os);
}

Effects: Calls os.put(traits::newline()), then os.flush().
Returns: os.

namespace std {
  template<class charT, class traits>
    basic_ostream<charT,traits>& ends(basic_ostream<charT,traits>& os);
}

Effects: Inserts a null character into the output sequence: calls os.put(traits::eos()).
Returns: os.

namespace std {
  template<class charT, class traits>
    basic_ostream<charT,traits>& flush(basic_ostream<charT,traits>& os);
}

Effects: Calls os.flush().
Returns: os.
```

27.6.3 Standard manipulators

[lib.std.manip]

- 1 The header <iomanip> defines a type and several related functions that use this type to provide extractors and inserters that alter information maintained by class ios_base and its derived classes.
- In describing functions declared in iomanip types *smanip* are n implementation-defined function type (8.3.5) returned by the standard manipulators.

```
smanip resetiosflags(ios_base::fmtflags mask);

Returns: smanip(f, mask), where f can be defined as:

template<class charT, class traits>
    ios_base& f(ios_base& str, ios_base::fmtflags mask)
{     // reset specified flags
        str.setf(ios_base::fmtflags(0), mask);
        return str;
     }

smanip setiosflags(ios_base::fmtflags mask);

Returns: smanip(f,mask), where f can be defined as:
    ios_base& f(ios_base& str, ios_base::fmtflags mask)
{        // set specified flags
            str.setf(mask);
            return str;
     }

smanip setbase(int base);
```

The effect of executing cout << end1 is to insert a newline character in the output sequence controlled by cout, then synchronize it with any external file with which it might be associated.

chronize it with any external file with which it might be associated.

265) The expression cin >> resetiosflags(ios_base::skipws) clears ios_base::skipws in the format flags stored in the istream object cin (the same as cin >> noskipws), and the expression cout << resetiosflags(ios_base::showbase) clears ios_base::showbase in the format flags stored in the ostream object cout (the same as cout << noshowbase).

```
Returns: smanip(f, base), where f can be defined as:
    ios_base& f(ios_base& str, int base)
    { // set basefield
      str.setf(n == 8 ? ios_base::oct :
                      n == 10 ? ios_base::dec :
                      n == 16 ? ios_base::hex :
                                 ios_base::fmtflags(0), ios_base::basefield);
      return str;
smanip setfill(int c);
Returns: smanip(f, c), where f can be defined as:
    ios_base& f(ios_base& str, int c)
    { // set fill character
      str.fill(c);
      return str;
smanip setprecision(int n);
Returns: smanip(f, n), where f can be defined as:
    ios_base& f(ios_base& str, int n)
    { // set precision
      str.precision(n);
      return str;
```

Returns: smanip(f, n), where f can be defined as:

```
ios_base& f(ios_base& str, int n)
{  // set width
   str.width(n);
  return str;
}
```

27.7 String-based streams

smanip setw(int n);

[lib.string.streams]

The header <sstream> defines four template classes, and six types, that associate stream buffers with objects of class basic_string, as described in subclause 21.2.

Header <sstream> synopsis

```
#include <streambuf>
#include <istream>
#include <ostream>
namespace std {
 template <class charT, class traits = char_traits<charT> >
   class basic_stringbuf;
 typedef basic_stringbuf<char>
                                  stringbuf;
 typedef basic_stringbuf<wchar_t> wstringbuf;
 template <class charT, class traits = char_traits<charT> >
   class basic_istringstream;
 typedef basic_istringstream<char>
                                      istringstream;
 typedef basic_istringstream<wchar_t> wistringstream;
                                                                                  I
 template <class charT, class traits = char_traits<charT> >
   class basic_ostringstream;
 typedef basic_ostringstream<char>
                                      ostringstream;
 typedef basic_ostringstream<wchar_t> wostringstream;
27.7.1 Template class basic_stringbuf
                                                                     [lib.stringbuf]
namespace std {
                                                                                  I
 template <class charT, class traits = char_traits<charT> >
 class basic_stringbuf : public basic_streambuf<charT,traits> {
 public:
  // Types:
    typedef charT
                                      char_type;
    typedef typename traits::int_type int_type;
    typedef typename traits::pos_type pos_type;
    typedef typename traits::off_type off_type;
  // 27.7.1.1 Constructors:
    explicit basic_stringbuf(ios_base::openmode which
                              = ios_base::in | ios_base::out);
   explicit basic_stringbuf(const basic_string<char_type>& str,
                             ios_base::openmode which
                              = ios_base::in | ios_base::out);
  // 27.7.1.2 Get and set:
   basic_string<char_type> str() const;
   void
                          str(const basic_string<char_type>& s);
 protected:
  // 27.7.1.3 Overridden virtual functions:
   virtual int_type underflow();
   virtual int_type    pbackfail(int_type c = traits::eof());
   virtual int_type overflow (int_type c = traits::eof());
   virtual pos_type seekoff(off_type off, ios_base::seekdir way,
                               ios_base::openmode which
                                = ios_base::in | ios_base::out);
   virtual pos_type seekpos(pos_type sp,
                               ios_base::openmode which
                                = ios_base::in | ios_base::out);
```

- The class basic_stringbuf is derived from basic_streambuf to associate possibly the input sequence and possibly the output sequence with a sequence of arbitrary *characters*. The sequence can be initialized from, or made available as, an object of class basic_string.
- 2 For the sake of exposition, the maintained data is presented here as:
 - ios_base::openmode *mode*, has in set if the input sequence can be read, and out set if the output sequence can be written.

DRAFT: 28 May 1996

27.7.1.1 basic_stringbuf constructors

[lib.stringbuf.cons]

Effects: Constructs an object of class basic_stringbuf, initializing the base class with basic_streambuf() (27.5.2.1), and initializing *mode* with *which*.

Notes: The function allocates no array object.

Effects: Constructs an object of class basic_stringbuf, initializing the base class with basic_streambuf() (27.5.2.1), and initializing *mode* with *which*.

Postconditions: str() == str. If str.size() > 0, sets the get and/or put pointers as indicated in Table 100:

Table 100—str get/set areas

Condition		Setting		
(which & ios_base::in)	!= 0	setg(str(),str(),str()+str.size())		
(which & ios_base::out)	!= 0	setp(str(),str(),str()+str.size())		

27.7.1.2 Member functions

[lib.stringbuf.members]

basic_string<char_type> str() const;

Returns: The return value of this function are indicated in Table 101:

Table 101—str return values

Condition	Return Value
(mode & basic_ios::in)	<pre>basic_string<char_type>(eback(),egptr()-eback())</char_type></pre>
!= 0 and (gptr() != 0)	
(mode & basic_ios::out)	<pre>basic_string<char_type>(pbase(),pptr()-pbase())</char_type></pre>
!= 0 and (pptr() != 0)	
Otherwise	<pre>basic_string<char_type>()</char_type></pre>

void str(const basic_string<char_type>& s);

Effects: If s.length() is zero, executes:

```
setg(0, 0, 0);
setp(0, 0);
```

Postcondition: str() == s. If str.size() > 0, sets the get and/or put pointers as indicated in Table 102:

Table 102—str get/set areas

Condition		Setting		
(which & ios_base::in)	!= 0	setg(str(),str(),str()+str.size())		
(which & ios_base::out)	!= 0	setp(str(),str(),str()+str.size())		

27.7.1.3 Overridden virtual functions

[lib.stringbuf.virtuals]

int_type underflow();

Returns: If the input sequence has a read position available, returns traits::to_int_type(*gptr()).

Otherwise, returns traits::eof().

int_type pbackfail(int_type c = traits::eof());

Box 133

Check vs. 27.5.2.4 and 27.8.1.4

Effects: Puts back the character designated by c to the input sequence, if possible, in one of three ways:

- If traits::eq_int_type(c,traits::eof()) returns false and if the input sequence has a
 putback position available, and if traits::eq(to_char_type(c),gptr()[-1]) returns true,
 assigns gptr() 1 to gptr().
 Returns: c.
- If traits::eq_int_type(c,traits::eof()) returns false and if the input sequence has a putback position available, and if mode & ios_base::out is nonzero, assigns c to *--gptr().
 Returns: c.
- If traits::eq_int_type(c, traits::eof()) returns true and if the input sequence has a putback position available, assigns gptr() - 1 to gptr(). Returns: traits::not_eof(c).

Returns: traits::eof() to indicate failure.

Notes: If the function can succeed in more than one of these ways, it is unspecified which way is chosen.

```
int\_type \ overflow(int\_type \ c = traits::eof());
```

Effects: Appends the character designated by c to the output sequence, if possible, in one of two ways:

- If traits::eq_int_type(c,traits::eof()) returns false and if either the output sequence has a write position available or the function makes a write position available (as described below), the function calls sputc(c).
 - Signals success by returning c.
- If traits::eq_int_type(c, traits::eof()) returns true, there is no character to append.
 Signals success by returning a value other than traits::eof().

Notes: The function can alter the number of write positions available as a result of any call.

Returns: traits::eof() to indicate failure.

[Note: The function can make a write position available only if (mode & ios_base::out) != 0. To make a write position available, the function reallocates (or initially allocates) an array object with a sufficient number of elements to hold the current array object (if any), plus one additional write position. If (mode & ios_base::in) != 0, the function alters the read end pointer egptr() to point just past the new write position (as does the write end pointer epptr()). —end note

```
Box 134
Check vs. 27.8.1.4
```

Effects: Alters the stream position within one of the controlled sequences, if possible, as indicated in Table 103:

Table 103—seekoff positioning

Conditions	Result		
(which & basic_ios::in) != 0	positions the input sequence		
(which & basic_ios::out) != 0	positions the output sequence		
Otherwise,			
(which & (basic_ios::in	positions both the input and the output sequences		
basic_ios::out)) ==			
(basic_ios::in			
basic_ios::out))			
and way == either			
basic_ios::beg or			
basic_ios::end			
Otherwise,	the positioning operation fails.		

For a sequence to be positioned, if its next pointer (either gptr() or pptr()) is a null pointer, the positioning operation fails. Otherwise, the function determines newoff as indicated in Table 104:

Table 104—newoff values

Condition	newoff Value		
<pre>way == basic_ios::beg</pre>	0		
way == basic_ios::cur	the next pointer minus the beginning pointer (xnext - xbeg).		
way == basic_ios::end	the end pointer minus the beginning pointer (xend - xbeg)		
<pre>If (newoff + off) < 0, or (xend - xbeg) < (new- off + off)</pre>	the positioning operation fails		

3 Otherwise, the function assigns xbeg + newoff + off to the next pointer xnext.

Returns: pos_type(newoff), constructed from the resultant offset newoff (of type off_type), that stores the resultant stream position, if possible. If the positioning operation fails, or if the constructed object cannot represent the resultant stream position, the object stores an invalid stream position.

Box 135 Check vs. 27.8.1.4

Effects: Alters the stream position within one of the controlled sequences, if possible, to correspond to the stream position stored in sp (as described below).

- If (which & basic_ios::in) != 0, positions the input sequence.
- If (which & basic_ios::out) != 0, positions the output sequence.
- If the function positions neither sequence, the positioning operation fails.
- For a sequence to be positioned, if its next pointer (either gptr()) or pptr()) is a null pointer, the positioning operation fails. Otherwise, the function determines newoff from sp.offset():
 - If newoff is an invalid stream position, has a negative value, or has a value greater than (xend xbeg), the positioning operation fails.
 - Otherwise, the function adds *newoff* to the beginning pointer *xbeg* and stores the result in the next pointer *xnext*.

Returns: pos_type(newoff), constructed from the resultant offset newoff (of type off_type), that stores the resultant stream position, if possible. If the positioning operation fails, or if the constructed object cannot represent the resultant stream position, the object stores an invalid stream position.

27.7.2 Template class basic_istringstream

[lib.istringstream]

```
namespace std {
 template <class charT, class traits = char_traits<charT> >
 class basic_istringstream : public basic_istream<charT,traits> {
 public:
  // Types:
    typedef charT
                                      char_type;
    typedef typename traits::int_type int_type;
    typedef typename traits::pos_type pos_type;
    typedef typename traits::off_type off_type;
  // 27.7.2.1 Constructors:
    explicit basic_istringstream(ios_base::openmode which = ios_base::in);
    explicit basic_istringstream(const basic_string<charT>& str,
                                 ios_base::openmode which = ios_base::in);
  // 27.7.2.2 Members:
   basic_stringbuf<charT,traits>* rdbuf() const;
   basic_string<charT> str() const;
   void
                        str(const basic_string<charT>& s);
 private:
// basic_stringbuf<charT,traits> sb;
                                        exposition only
 };
}
```

The class basic_istringstream<charT,traits> supports reading objects of class basic_string<charT,traits>. It uses a basic_stringbuf object to control the associated storage. For the sake of exposition, the maintained data is presented here as:

```
— sb, the stringbuf object.
```

```
27.7.2.1 basic_istringstream constructors
```

[lib.istringstream.cons]

```
explicit basic_istringstream(ios_base::openmode which = ios_base::in);
```

Effects: Constructs an object of class basic_istringstream<charT, traits>, initializing the base class with basic_istream(&sb) and initializing sb with basic_stringbuf<charT, traits>(which)) (27.7.1.1).

DRAFT: 28 May 1996

Effects: Constructs an object of class basic_istringstream<charT, traits>, initializing the base class with basic_istream(&sb) and initializing sb with basic_stringbuf<charT, traits>(str, which)) (27.7.1.1).

27.7.2.2 Member functions

[lib.istringstream.members]

```
basic_stringbuf<charT,traits>* rdbuf() const;

Returns: (basic_stringbuf<charT,traits>*)&sb.
basic_string<charT> str() const;

Returns: rdbuf()->str().<sup>266)</sup>

void str(const basic_string<charT>& s);
```

27.7.2.3 Class basic_ostringstream

Effects: Calls rdbuf()->str(s).

[lib.ostringstream]

```
namespace std {
 template <class charT, class traits = char_traits<charT> >
 class basic_ostringstream : public basic_ostream<charT,traits> {
 public:
  // Types:
   typedef charT
                             char_type;
   typedef typename traits::int_type int_type;
   typedef typename traits::pos_type pos_type;
   typedef typename traits::off_type off_type;
 // 27.7.2.4 Constructors/destructor:
   explicit basic_ostringstream(ios_base::openmode which = ios_base::out);
   explicit basic_ostringstream(const basic_string<charT>& str,
                                 ios_base::openmode which = ios_base::out);
   virtual ~basic_ostringstream();
 // 27.7.2.5 Members:
   basic_stringbuf<charT,traits>* rdbuf() const;
   basic_string<charT> str() const;
   void
                        str(const basic_string<charT>& s);
 private:
  basic_stringbuf<charT,traits> sb;
                                      exposition only
 };
}
```

The class basic_ostringstream<charT,traits> supports writing objects of class basic_string<charT,traits>. It uses a basic_stringbuf object to control the associated storage. For the sake of exposition, the maintained data is presented here as:

²⁶⁶⁾ rdbuf () is never NULL because it always returns the private object.

— *sb*, the stringbuf object.

```
27.7.2.4 basic_ostringstream constructors
```

[lib.ostringstream.cons]

explicit basic_ostringstream(ios_base::openmode which = ios_base::out);

Effects: Constructs an object of class basic ostringstream, initializing the base class with basic_ostream(&sb) initializing with and sb basic stringbuf<charT, traits>(which)) (27.7.1.1).

```
explicit basic_ostringstream(const basic_string<charT>& str,
                             ios_base::openmode which = ios_base::out);
```

Effects: Constructs an object of class basic_ostringstream<charT, traits>, initializing the base class with basic_ostream(&sb) initializing sb with and basic stringbuf<charT, traits>(str, which)) (27.7.1.1).

27.7.2.5 Member functions

[lib.ostringstream.members]

basic_stringbuf<charT,traits>* rdbuf() const; Returns: (basic_stringbuf<charT,traits>*)&sb.

basic_string<charT> str() const;

```
Returns: rdbuf()->str().<sup>267)</sup>
```

void str(const basic_string<charT>& s);

Effects: Calls rdbuf()->str(s).

27.7.3 Template class basic_stringstream

[lib.stringstream]

```
namespace std {
  template<class charT, class traits=char_traits<charT> >
  class basic_stringstream
    : public basic_iostream<charT,traits> {
  public:
    // Types
    typedef charT
                                       char_type;
    typedef typename traits::int_type int_type;
    typedef typename traits::pos_type pos_type;
    typedef typename traits::off_type off_type;
    // constructors/destructors
    explicit basic_stringstream(
        ios_base::openmode which = ios_base::out | ios_base::in);
    explicit basic_stringstream(
        const basic_string<charT>& str,
        ios_base::openmode which = ios_base::out | ios_base::in);
    // Members:
    basic_stringbuf<charT,traits>* rdbuf() const;
    basic_string<charT> strs() const;
    void str(const basic_string<charT>& str);
 private:
     // basic_stringbuf<charT, traits> sb; exposition only
};
```

²⁶⁷⁾ rdbuf () is never NULL because it always returns the private object.

1

The template class basic_stringstream<charT,traits> supports reading and writing from objects of class basic_string<charT,traits>. It uses a basic_stringbuf<charT,traits> object to control the associated sequence. For the sake of exposition, the maintained data is presented here as

DRAFT: 28 May 1996

— *sb*, the stringbuf object.

27.7.4 basic stringstream constructors

[lib.stringstream.cons]

```
explicit basic_stringstream(
  ios_base::openmode which = ios_base::out|iosbase::in);
```

Effects: Constructs an object of class basic_stringstream<charT,traits>, initializing the base class with basic_iostream(&sb) and initializing sb with basic_stringbuf<charT,traits>(which).

```
explicit basic_stringstream(
   const basic_string<charT>& str,
   ios_base::openmode which = ios_base::out|iosbase::in);
```

Effects: Constructs an object of class basic_stringstream<charT, traits>, initializing the base class with basic_iostream(&sb) and initializing sb with basic_stringbuf<charT, traits>(str, which).

27.7.5 Member [functions]

```
basic_stringbuf<charT,traits>* rdbuf() const;
```

Returns: &sb

basic_string<charT> str() const;

Returns: rdbuf()->str().²⁶⁸⁾

void str(const basic_string<charT>& str);

Effects: Calls rdbuf()->str(str).

27.8 File-based streams

[lib.file.streams]

27.8.1 File streams [lib.fstreams]

1 The header <fstream> defines four class templates, and six types, that associate stream buffers with files and assist reading and writing files.

Header <fstream> synopsis

²⁶⁸⁾ rdbuf () is never NULL because it always returns the private object.

```
#include <streambuf>
#include <istream>
#include <ostream>
namespace std {
 template <class charT, class traits = char_traits<charT> >
   class basic_filebuf;
 typedef basic_filebuf<char>
                                 filebuf;
 typedef basic_filebuf<wchar_t> wfilebuf;
 template <class charT, class traits = char_traits<charT> >
   class basic_ifstream;
 typedef basic_ifstream<char>
                                  ifstream;
 typedef basic_ifstream<wchar_t> wifstream;
                                                                                  template <class charT, class traits = char_traits<charT> >
   class basic_ofstream;
 typedef basic_ofstream<char>
                                ofstream;
 typedef basic_ofstream<wchar_t> wofstream;
```

Issue: basic_filebuf<charT, traits> should be specified so that it treats a file as a sequence of charT. Except for filebuf and wfilebuf that implies it treats the file as binary.

- In this subclause, the type name FILE refers to the type FILE defined in <cstdio> (27.8.2). $^{269)}$
 - **File** A File provides an external source/sink stream whose *underlaid character type* is char (byte). 270)
 - Multibyte character and Files A File provides byte sequences. So the streambuf (or its derived classes) treats a file as the external source/sink byte sequence. In a large character set environment, multibyte character sequences are held in files. In order to provide the contents of a file as wide character sequences, wide-oriented filebuf, namely wfilebuf should convert wide character sequences.

Box 137

Change: The following "sentence" has been removed. Its original intent was unclear. Because of necessity of the conversion between the external source/sink streams and wide character sequences.

27.8.1.1 Template class basic_filebuf

[lib.filebuf]

²⁶⁹⁾ In C FILE must be a typedef. In C++ it may be a typedef or other type name.

A File is a sequence of multibyte characters. In order to provide the contents as a wide character sequence, filebuf should convert between wide character sequences and multibyte character sequences.

```
// 27.8.1.2 Constructors/destructor:
   basic_filebuf();
   virtual ~basic_filebuf();
  // 27.8.1.3 Members:
   bool is_open() const;
   basic_filebuf<charT,traits>* open(const char* s, ios_base::openmode mode);
   basic_filebuf<charT,traits>* close();
 protected:
 // 27.8.1.4 Overridden virtual functions:
   virtual int_type underflow();
   virtual int_type pbackfail(int_type c = traits::eof());
   virtual int_type overflow (int_type c = traits::eof());
   virtual basic_streambuf<charT,traits>*
                    setbuf(char_type* s, streamsize n);
   virtual pos_type seekoff(off_type off, ios_base::seekdir way,
                            ios_base::openmode which
                              = ios_base::in | ios_base::out);
   virtual pos_type seekpos(pos_type sp, ios_base::openmode which
                              = ios_base::in | ios_base::out);
   virtual int
                    sync();
                   imbue(const locale& loc);
   virtual void
 };
}
```

- 1 The class basic_filebuf<charT,traits> associates both the input sequence and the output sequence with a file.
- The restrictions on reading and writing a sequence controlled by an object of class basic_filebuf<charT, traits> are the same as for reading and writing with the Standard C library FILEs.
- 3 In particular:
 - If the file is not open for reading the input sequence cannot be read.
 - If the file is not open for writing the output sequence cannot be written.
 - A joint file position is maintained for both the input sequence and the output sequence.
- In order to support file I/O and multibyte/wide character conversion, conversions are performed using getloc(). Specifically:
 - when input is performed, bytes are read from the file and converted to charT "as if" by using use_facet<codecvt<char,charT,typename traits::state_type> >(getloc())

Change: char_traits::state_type has been changed to traits::state_type The former made no sense, the latter is sensible.

— when output is performed, charT's are converted to char "as if" by using use_facet<codecvt<charT,char,typename traits::state_type> >(getloc()).

Change: char_traits::state_type has been changed to traits::state_type The former made no sense, the latter is sensible.

27.8.1.2 basic filebuf constructors

[lib.filebuf.cons]

basic_filebuf();

Effects: Constructs an object of class basic_filebuf<charT,traits>, initializing the base class with basic_streambuf<charT,traits>() (27.5.2.1).

Postcondition: is_open() == false.

virtual ~basic_filebuf();

Effects: Destroys an object of class basic_filebuf<charT, traits>. Calls close().

27.8.1.3 Member functions

[lib.filebuf.members]

bool is_open() const;

Returns: true if the associated file is available and open.

```
basic_filebuf<charT,traits>* open(
   const char* s,
   ios_base::openmode mode );
```

Effects: If is_open() == true, returns a null pointer. Otherwise, initializes the filebuf as required.

It then opens a file, if possible, whose name is the NTBS s ("as if" by calling ::fopen(s, modstr)).

The NTBS modstr is determined from mode & ~ios_base::ate as indicated in Table 105:

	i	stdio equivalent			
in			"r"		
out	trum	nc	" w "		
out	app		"a"		
in out			"r+"		
in binary		"rb"			
out trunc binary		"wb"			
out app binary		"ab"			
in	out	trunc	"w+"		
in	out	app	"a+"		
in	out	binary	"r+b"		
in	out	trunc binary	"w+b"		
in	out	app binary	"a+b"		

Table 105—File open modes

Box 140

Issue 27-803 The table omits many cases, including the common case of out.

If the open operation succeeds and (mode & ios_base::ate) != 0, positions the file to the end ("as if" by calling ::fseek(file, 0, SEEK_END)).

 $[\]overline{\text{271)}} \text{ The macro SEEK_END is defined, and the function signatures fopen(const_char_type*, const_char_type*) and}$

If the repositioning operation fails, calls close() and returns a null pointer to indicate failure.

Returns: this if successful, a null pointer otherwise.

```
basic_filebuf<charT,traits>* close();
```

Effects: If is_open() == false, returns a null pointer. Otherwise, closes the file ("as if" by calling ::fclose(file)). 272)

Returns: this on success, a null pointer otherwise.

Postcondition: is_open() == false.

27.8.1.4 Overridden virtual functions

[lib.filebuf.virtuals]

Ш

```
int showmanyc();
```

Effects: Behaves the same as basic_streambuf::showmanyc() (27.5.2.4).

Notes: An implementation might well provide an overriding definition for this function signature if it can determine that more characters can be read from the input sequence.

```
int_type underflow();
```

Effects: Behaves according to the description of basic_streambuf<charT,traits>:: underflow(), with the specialization that a sequence of characters is read from the input sequence "as if" by reading from the associated file into an internal buffer (from_buf) and then "as if" doing

```
Box 141

Change: typename traits::state_type replaces char traits::state type" in the above code.
```

This must be done in such a way that the class can recover the position (fpos_t) corresponding to each character between to_buf and to_end. If the value of r indicates that convert() ran out of space in to_buf, retry with a larger to_buf.

```
int_type pbackfail(int_type c = traits::eof());
```

Box 142

Check vs. 27.5.2.4.

Effects: Puts back the character designated by c to the input sequence, if possible, in one of three ways:

- If traits::eq_int_type(c,traits::eof()) returns false and if the function makes a put-back position available and if traits::eq(to_char_type(c),gptr()[-1]) returns true, decrements the next pointer for the input sequence, gptr().
 Returns: c.
- If traits::eq_int_type(c,traits::eof()) returns false and if the function makes a put-back position available, and if the function is permitted to assign to the putback position, decrements the next pointer for the input sequence, and stores c there.

 Returns: c.

fseek(FILE*, long, int) are declared, in <cstdio> (27.8.2).

The function signature fclose(FILE*) is declared, in <cstdio> (27.8.2).

П

— If traits::eq_int_type(c,traits::eof()) returns true and if either the input sequence has a putback position available or the function makes a putback position available, decrements the next pointer for the input sequence, gptr().

Returns: $traits::not_eof(c)$.

Returns: traits::eof() to indicate failure.

Notes: If is_open() == false, the function always fails.

The function does not put back a character directly to the input sequence.

If the function can succeed in more than one of these ways, it is unspecified which way is chosen. The function can alter the number of putback positions available as a result of any call.

int_type overflow(int_type c = traits::eof());

Effects: Behaves according to the description of basic_streambuf<charT,traits>::overflow(c), except that the behavior of "consuming characters" is performed by first coverting "as if" by:

```
charT* b = pbase();
charT* p = pptr();
charT* end;
char buf[BSIZE];
char* ebuf;
codecvt_base::result r =
   use_facet<codecvt<charT, char, typename traits::state_type> >(getloc()).
        convert(st,b(),p(),end,buf,buf+BSIZE,ebuf);
```

Box 143

Change: traits::state_type replaces char_traits::state_type in the above code.

and then

- If r == codecvt_base::error then fail.
- If r == codecvt base::noconv then output characters from b upto (and not including) p.
- If r == codecvt_base::partial then output to the file characters from buf upto ebuf, and repeat using characters from end to p. If output fails, fail (without repeating).
- Otherwise output from buf to ebuf, and fail if output fails. At this point if b != p and b == end (buf isn't large enough) then increase BSIZE and repeat from the beginning.

Returns: traits::eof() to indicate failure. If is_open() == false, the function always fails.

basic_streambuf* setbuf(char_type* s, int n);

Box 144

Issue 27-809: Check vs. 27.5.2.4 and 27.7.1.3.

Effects: The current state is determined as follows: If the the last operation was overflow(), the current state is obtained by combining the shiftstate contained in st with the current position (fpos_t) of the file. If the last operation was underflow(), the shiftstate and file position are determined (according to whatever means they were saved by underflow()) as corresponding to pptr().

Then, alters the stream position within the controlled sequences, if possible, as described below.

If $is_open() = false$, the positioning operation fails. Otherwise, repositions within the associated file ("as if" by calling :: fseek(file, off, whence). 273)

 $[\]overline{\text{273)}} \text{ The macros SEEK_SET, SEEK_CUR, and SEEK_END are defined, and the function signature fseek(FILE*, long, int)}$

DRAFT: 28 May 1996

Notes: The function determines one of three values for the argument *whence*, of type int, as indicated in Table 106:

Table 106—seekoff effects

way Value	stdio Equivalent		
basic_ios::beg	SEEK_SET		
basic_ios::cur	SEEK_CUR		
basic_ios::end	SEEK_END		

```
Box 145

Change: The previous paragraph was in a [] note, but it is clearly needed and substantive.
```

The function extracts the conversion state from *off* by means of *get_offstate()* to reset the rdstate() member.

Box 146

Issue: The previous sentence contradict earlier paragraph. And it makes no sense as conversion states are not embedded in offsets. And there is no get_offstate function.

Returns: a newly constructed pos_type object that stores the resultant stream position, if possible. If the positioning operation fails, or if the object cannot represent the resultant stream position, returns an invalid stream position (27.1.2.4).

Box 147 Issue 27-815 [TBS] Check vs. 27.5.2.4 and 27.7.1.3.

int sync();

Box 148 Issue 27-811 [TBS] Check vs. 27.5.2.4.

void imbue(const locale& loc);

27.8.1.5 Template class basic_ifstream

```
[lib.ifstream]
```

$Template\ class\ {\tt basic_ifstream}$

```
// 27.8.1.6 Constructors:
   basic_ifstream();
   explicit basic_ifstream(const char* s, openmode mode = in);

// 27.8.1.7 Members:
   basic_filebuf<charT,traits>* rdbuf() const;

bool is_open();
   void open(const char* s, openmode mode = in);
   void close();
   private:

// basic_filebuf<charT,traits> sb; exposition only
   };
}
```

The class basic_ifstream<charT, traits> supports reading from named files. It uses a basic_filebuf<charT, traits> object to control the associated sequence. For the sake of exposition, the maintained data is presented here as:

— *sb*, the filebuf object.

27.8.1.6 basic_ifstream constructors

[lib.ifstream.cons]

basic_ifstream();

Effects: Constructs an object of class basic_ifstream<charT, traits>, initializing the base class with basic_istream(&sb) and initializing sb with basic_filebuf<charT, traits>()) (27.6.1.1.1, 27.8.1.2).

```
explicit basic_ifstream(const char* s, openmode mode = in);
```

Effects: Constructs an object of class basic_ifstream, initializing the base class with basic_istream(&sb) and initializing sb with basic_filebuf<charT,traits>()) (27.6.1.1.1, 27.8.1.2), then calls rdbuf()->open(s, mode).

27.8.1.7 Member functions

[lib.ifstream.members]

```
basic_filebuf<charT,traits>* rdbuf() const;
```

Returns: (basic_filebuf<charT,traits>*)&sb.

bool is_open();

```
Returns: rdbuf()->is_open().<sup>275)</sup>
```

void open(const char* s, openmode mode = in);

Effects: Calls rdbuf()->open(s, mode). If is_open() returns false, calls setstate(failbit) (which may throw ios_base::failure(27.4.4.3)).

void close();

Effects: Calls rdbuf()->close() and, if that function returns false, calls setstate(failbit) (which may throw ios_base::failure(27.4.4.3)).

²⁷⁴⁾ rdbuf () is never NULL because it always returns the private object. 275) rdbuf () is never NULL because it always returns the private object.

27.8.1.8 Template class basic_ofstream

[lib.ofstream]

```
namespace std {
 template <class charT, class traits = char_traits<charT> >
 class basic_ofstream : public basic_ostream<charT,traits> {
 public:
  // Types:
   typedef charT
                                      char_type;
   typedef typename traits::int_type int_type;
   typedef typename traits::pos_type pos_type;
   typedef typename traits::off_type off_type;
  // 27.8.1.9 Constructors:
   basic_ofstream();
   explicit basic_ofstream(const char* s, openmode mode = out | trunc);
  // 27.8.1.10 Members:
   basic_filebuf<charT,traits>* rdbuf() const;
   bool is_open();
   void open(const char* s, ios_base::openmode mode = out | trunc);
   void close();
 private:
// basic_filebuf<charT,traits> sb;
                                        exposition only
 };
}
```

DRAFT: 28 May 1996

The class basic_ofstream<charT, traits> supports writing to named files. It uses a basic_filebuf<charT, traits> object to control the associated sequence. For the sake of exposition, the maintained data is presented here as:

— sb, the filebuf object.

27.8.1.9 basic_ofstream constructors

[lib.ofstream.cons]

basic_ofstream();

Effects: Constructs an object of class basic_ofstream<charT, traits>, initializing the base class with basic_ostream(&sb) and initializing sb with basic_filebuf<charT, traits>()) (27.6.2.2, 27.8.1.2).

```
explicit basic_ofstream(const char* s, openmode mode = out);
```

Effects: Constructs an object of class basic_ofstream<charT, traits>, initializing the base class with basic_ostream(&sb) and initializing sb with basic_filebuf<charT, traits>()) (27.6.2.2, 27.8.1.2), then calls rdbuf()->open(s, mode).

27.8.1.10 Member functions

[lib.ofstream.members]

```
basic_filebuf<charT,traits>* rdbuf() const;

Returns: (basic_filebuf<charT,traits>*)&sb.
bool is_open();

Returns: rdbuf()->is_open().

void open(const char* s, openmode mode = out);
```

²⁷⁶⁾ rdbuf () is never NULL because it always returns the private object.

Effects: Calls rdbuf()->open(s, mode). If is_open() is then false, calls setstate(failbit) (which may throw ios_base::failure(27.4.4.3)).

void close();

Effects: Calls rdbuf()->close() and, if that function fails (returns a null pointer), calls setstate(failbit) (which may throw ios base::failure(27.4.4.3)).

27.8.1.11 Template class basic_fstream

[lib.fstream]

```
namespace std {
  template<clas charT, class traits=ios_ytraits<charT> >
  class basic_fstream
    : public basic_iostream<charT,traits> {
  public:
    // Types
    typedef charT
                                       char_type;
    typedef typename traits::int_type ins_type;
    typedef typename traits::pos_type pos_type;
    typedef typename traits::off_type off_type;
    // constructors/destructor
    basic_fstream();
    explicit basic_fstream(
        const char* s,
        ios_base::openmode mode = ios_base::in|ios_base::out);
    // Members:
    basic_filebuf<charT,traits>* rdbuf() const;
    bool is_open();
    void open(
        const char* s,
        ios_base::openmode mode = ios_base::in|ios_base::out);
    void close();
  private:
    // basic_filebuf<charT, traits> sb; exposition only
```

The template class basic_fstream<charT, traits> supports reading and writing from named files. It uses a tobasic_filebuf<charT, traits>object For the sake of exposition, the maintained data is presented here as:

— *sb*, the basic filebuf object.

27.8.1.12 basic fstream constructors

[lib.fstream.cons]

```
basic_fstream();
```

Effects: Constructs an object of class basic_fstream<charT,traits>, initializing the base class with basic_iostream(&sb) and initializing sb with basic_filebuf<charT,traits>().

```
explicit basic_fstream(const char* s, ios_base::openmode mode);
```

Effects: Construct an object of class basic_fstream<charT,traits>, initializing the base class with basic_iostream(&sb) and initializing sb with basic_filebuf<charT,traits>(). Then calls sb.open(s,mode).

DRAFT: 28 May 1996

27.8.2 C Library files [lib.c.files]

Table 107 describes header <cstdio>.

Table 107—Header <cstdio> synopsis

Type			Name(s)		
Macros:					
BUFSIZ	L_tmpnam	SEEK_SET	TMP_MAX		
EOF	NULL <cstdio></cstdio>	stderr	_IOFBF		
FILENAME_MAX	SEEK_CUR	stdin	_IOLBF		
FOPEN_MAX	SEEK_END	stdout	_IONBF		
Types:	FILE	fpos_t	size_t <cstdio></cstdio>		
Functions:					
clearerr	fgets	fscanf	gets	rewind	
fclose	fopen	fseek	perror	scanf	tmpnam
feof	fprintf	fsetpos	printf	setbuf	ungetc
ferror	fputc	ftell	putc	setvbuf	vprintf
fflush	fputs	fwrite	puts	sprintf	vfprintf
fgetc	fread	getc	remove	sscanf	vsprintf
fgetpos	freopen	getchar	putchar	rename	tmpfile

SEE ALSO: ISO C subclause 7.9, Amendment 1 subclause 4.6.2.

Annex A (informative) Grammar summary

[gram]

This summary of C++ syntax is intended to be an aid to comprehension. It is not an exact statement of the language. In particular, the grammar described here accepts a superset of valid C++ constructs. Disambiguation rules (6.8, 7.1, 10.2) must be applied to distinguish expressions from declarations. Further, access control, ambiguity, and type rules must be used to weed out syntactically valid but meaningless constructs.

A.1 Keywords [gram.key]

New context-dependent keywords are introduced into a program by typedef (7.1.3), namespace (7.3.1), class (9), enumeration (7.2), and template (14) declarations.

Note that a typedef-name naming a class is also a class-name (9.1).

A.2 Lexical conventions [gram.lex]

```
hex-quad:
hexadecimal-digit hexadecimal-digit hexadecimal-digit
universal-character-name:
??u hex-quad
??U hex-quad hex-quad
```

```
preprocessing-token:
          header-name
          identifier
          pp-number
          character-literal
          string-literal
          preprocessing-op-or-punc
          each non-white-space character that cannot be one of the above
token:
          identifier
          keyword
          literal
          operator
          punctuator
header-name:
          <h-char-sequence>
           "q\text{-}char\text{-}sequence"
h-char-sequence:
          h-char
          h-char-sequence h-char
h-char:
          any member of the source character set except
                    new-line and >
q-char-sequence:
          q-char
          q-char-sequence q-char
q-char:
          any member of the source character set except
                     new-line and "
pp-number:
          digit
           . digit
          pp-number digit
          pp-number nondigit
          pp-number \in sign
          pp-number E sign
          pp-number.
identifier:
          nondigit
          identifier nondigit
          identifier digit
nondigit: one of
          universal-character-name
          _abcdefghijklm
            nopqrstuvwxyz
             ABCDEFGHIJKLM
             {\tt N} \ {\tt O} \ {\tt P} \ {\tt Q} \ {\tt R} \ {\tt S} \ {\tt T} \ {\tt U} \ {\tt V} \ {\tt W} \ {\tt X} \ {\tt Y} \ {\tt Z}
digit: one of
          0 1 2 3 4 5 6 7 8 9
```

%=

! =

->

or_eq

```
preprocessing-op-or-punc: one of
                                                        ##
{
                      [
                                                                   (
                                                                              )
                                             응:
                                                        응:응:
                      <%
                                 응>
<:
           :>
           delete ?
                                 ::
new
                                             왕
+
                                                                   &
!
                      <
                                            +=
                                                                   *=
                                 >
                                                        -=
                                                                              /=
^=
                      |=
           &=
                                 <<
                                            >>
                                                        >>=
                                                                   <<=
                                                                              ==
                                 &&
           >=
                                             ++
<=
           and_eq bitand bitor
and
                                            compl
                                                        not
                                                                   not_eq
                                                                              or
           xor_eq
xor
literal:
           integer-literal
           character-literal
           floating-literal
           string-literal
           boolean-literal
integer-literal:
           decimal\mbox{-}literal\ integer\mbox{-}suffix_{opt}
           octal-literal integer-suffix_{opt}
           hexadecimal-literal integer-suffix_{opt}
decimal-literal:
           nonzero-digit
           decimal-literal digit
octal-literal:
           octal-literal octal-digit
hexadecimal-literal:
           0x hexadecimal-digit
           0X hexadecimal-digit
           hexadecimal-literal hexadecimal-digit
nonzero-digit: one of
           1 2 3
                       4
                           5 6
octal-digit: one of
           0 1 2 3 4 5 6 7
hexadecimal-digit: one of
               1
                       3
                            4
                                5
                   С
                       d
                            е
                                f
              В
                  C D
                           Ε
integer-suffix:
           unsigned \hbox{-} suffix\ long \hbox{-} suffix_{opt}
           long-suffix unsigned-suffix opt
unsigned-suffix: one of
           u U
long-suffix: one of
           1 L
```

```
character-literal:
             'c-char-sequence'
             L'c-char-sequence'
c-char-sequence:
             c-char-sequence c-char
c-char:
             any member of the source character set except
                          the single-quote ', backslash \, or new-line character
             escape-sequence
             universal-character-name
escape-sequence:
             simple-escape-sequence
             octal-escape-sequence
             hexadecimal-escape-sequence
simple-escape-sequence: one of
             \' \" \? \\
\a \b \f \n \r \t \v
octal-escape-sequence:
             \ octal-digit
             \setminus \ octal\text{-}digit \ octal\text{-}digit
             \ octal-digit octal-digit octal-digit
hexadecimal-escape-sequence:
             \x hexadecimal-digit
             hexadecimal-escape-sequence hexadecimal-digit
floating-literal:
             fractional-constant exponent-part_{opt} floating-suffix_{opt}
             digit-sequence exponent-part floating-suffix<sub>opt</sub>
fractional-constant:
             \mathit{digit}\text{-}\mathit{sequence}_{\mathit{opt}} . \mathit{digit}\text{-}\mathit{sequence}
             digit-sequence .
exponent-part:
             \in sign_{opt} digit-sequence
             E sign<sub>opt</sub> digit-sequence
sign: one of
digit-sequence:
             digit-sequence digit
floating-suffix: one of
             f 1 F L
string-literal:
             "s-char-sequence_{opt}"
             L"s-char-sequence<sub>opt</sub>"
```

s-char-sequence:

```
s-char
                      s-char-sequence s-char
           s-char:
                      any member of the source character set except
                                  the double-quote ", backslash \, or new-line character
                      escape-sequence
                      universal-character-name
           boolean-literal:
                      false
                      true
A.3 Basic concepts
                                                                                                    [gram.basic]
           translation unit:
                      declaration-seq_{opt}
A.4 Expressions
                                                                                                     [gram.expr]
           primary-expression:
                      literal
                      this
                      :: identifier
                      :: operator-function-id
                      :: qualified-id
                       ( expression )
                      id-expression
           id\text{-}expression:
                      unqualified-id
                      qualified-id
           id-expression:
                      unqualified-id
                      qualified-id
           unqualified-id:
                      identifier
                      operator-function-id
                      conversion-function-id
                       ~class-name
                      template-id
           qualified-id:
                      nested-name-specifier template_{opt} unqualified-id
           nested-name-specifier:
                      class-or-namespace-name::nested-name-specifier_{opt}
           class-or-namespace-name:
                      class-name
                      namespace-name
```

```
postfix-expression:
           primary-expression
           postfix-expression [ expression ]
           postfix-expression ( expression-list<sub>opt</sub> )
           simple-type-specifier ( expression-list<sub>opt</sub> )
           postfix-expression . template_{opt} ::_{opt} id-expression
           postfix-expression -> template<sub>opt</sub> ::<sub>opt</sub> id-expression
           postfix-expression . pseudo-destructor-name
           postfix-expression -> pseudo-destructor-name
           postfix-expression ++
           postfix-expression --
           dynamic_cast < type-id > ( expression )
           static_cast < type-id > ( expression )
           reinterpret_cast < type-id > ( expression )
           const_cast < type-id > ( expression )
           typeid ( expression )
           typeid ( type-id )
expression-list:
           assignment-expression
           expression-list , assignment-expression
pseudo-destructor-name:
            ::_{opt} nested-name-specifier_{opt} type-name :: ~ type-name
            ::_{opt} nested-name-specifier_{opt} ~ type-name
unary-expression:
           postfix-expression
           ++ cast-expression
           -- cast-expression
           unary-operator cast-expression
           sizeof unary-expression
           sizeof ( type-id )
           new-expression
           delete-expression
unary-operator: one of
           * & + - ! ~
new-expression:
            ::_{opt} new new-placement_{opt} new-type-id new-initializer_{opt}
            ::_{opt} new new-placement_{opt} ( type-id ) new-initializer_{opt}
new-placement:
            ( expression-list )
new-type-id:
           type-specifier-seq new-declarator<sub>opt</sub>
new-declarator:
           ptr-operator new-declarator<sub>opt</sub>
           direct-new-declarator
direct-new-declarator:
           [ expression ]
           direct-new-declarator [ constant-expression ]
new-initializer:
            (expression-list_{opt})
```

```
delete-expression:
            ::_{opt} delete cast-expression
           :: opt delete [ ] cast-expression
cast-expression:
           unary-expression
           ( type-id ) cast-expression
pm-expression:
           cast-expression
           pm-expression .* cast-expression
           pm-expression ->* cast-expression
multiplicative-expression:
           pm-expression
           multiplicative \hbox{-} expression \quad * \quad pm\hbox{-} expression
           multiplicative-expression / pm-expression
           multiplicative-expression % pm-expression
additive-expression:
           multiplicative-expression
           additive-expression + multiplicative-expression
           additive-expression - multiplicative-expression
shift-expression:
           additive-expression
           shift-expression << additive-expression
           shift-expression >> additive-expression
relational-expression:
           shift-expression
           relational-expression < shift-expression
           relational-expression > shift-expression
           relational-expression <= shift-expression
           relational-expression >= shift-expression
equality-expression:
           relational-expression
           equality-expression == relational-expression
           equality\-expression != relational\-expression
and-expression:
           equality-expression
           and-expression & equality-expression
exclusive-or-expression:
           and-expression
           exclusive-or-expression ^ and-expression
inclusive-or-expression:
           exclusive-or-expression
           inclusive-or-expression | exclusive-or-expression
logical-and-expression:
           inclusive-or-expression
           logical-and-expression && inclusive-or-expression
```

```
logical-or-expression:
                      logical-and-expression
                      logical-or-expression | logical-and-expression
           conditional-expression:
                     logical-or-expression
                      logical-or-expression ? expression : assignment-expression
           assignment-expression:
                     conditional-expression
                      logical-or-expression assignment-operator assignment-expression
                      throw-expression
           assignment-operator: one of
                      = *= /= %=
           expression:
                     assignment-expression
                      expression , assignment-expression
           constant-expression:
                     conditional-expression
A.5 Statements
                                                                                            [gram.stmt.stmt]
           statement:
                      labeled-statement
                     expression-statement
                      compound-statement
                      selection-statement
                      iteration-statement
                     jump-statement
                      declaration-statement
                      try-block
           labeled-statement:
                     identifier : statement
                      case constant-expression : statement
                     default : statement
           expression-statement:
                      expression_{opt};
           compound-statement:
                       \{ statement-seq_{opt} \}
           statement-seq:
                     statement
                     statement-seq statement
           selection-statement:
                     if ( condition ) statement
                      if ( condition ) statement else statement
                      switch ( condition ) statement
           condition:
                      expression
```

type-specifier-seq declarator = assignment-expression

```
iteration-statement:
                       while ( condition ) statement
                       do statement while ( expression ) ;
                       for ( for\text{-}init\text{-}statement\ condition_{opt} ; expression_{opt} ) statement
           for-init-statement:
                       expression-statement
                       simple-declaration
           jump-statement:
                       break ;
                       continue ;
                       return expression<sub>opt</sub> ;
                       goto identifier ;
           declaration-statement:
                       block-declaration
A.6 Declarations
                                                                                                     [gram.dcl.dcl]
           declaration-seq:
                       declaration
                       declaration-seq declaration
           declaration:
                       block-declaration
                       function-definition
                       template-declaration
                       linkage-specification
                       namespace-definition
           block-declaration:
                       simple-declaration
                       asm-definition
                       namespace-alias-definition
                       using-declaration
                       using-directive
           simple-declaration:
                       decl-specifier-seq_{opt} init-declarator-list_{opt};
           decl-specifier-seq_{opt} init-declarator-list_{opt};
           decl-specifier:
                       storage-class-specifier
                       type-specifier
                       function-specifier
                       friend
                       typedef
           decl-specifier-seq:
                       decl-specifier-seq_{opt} decl-specifier
           storage-class-specifier:
                       auto
                       register
                       static
                       extern
                       mutable
```

```
function-specifier:
            inline
            virtual
            explicit
typedef-name:
            identifier
type-specifier:
            simple-type-specifier
            class-specifier
            enum-specifier
            elaborated-type-specifier
            cv-qualifier
simple-type-specifier:
             :: :_{\texttt{opt}} \ \textit{nested-name-specifier}_{\textit{opt}} \ \textit{type-name}
            wchar_t
            bool
            short
            int
            long
            signed
            unsigned
            float
            double
            void
type-name:
            class-name
            enum-name
            typedef-name
elaborated-type-specifier:
            class\text{-}key \ :: \ _{\texttt{opt}} \ nested\text{-}name\text{-}specifier_{opt} \ identifier
            enum :: opt nested-name-specifier opt identifier
enum-name:
            identifier
enum-specifier:
            enum identifier_{opt} { enumerator-list_{opt} }
enumerator-list:
            enumerator-definition
            enumerator-list , enumerator-definition
enumerator-definition:
            enumerator
            enumerator = constant-expression
enumerator:
            identifier
```

```
namespace-name:
            original-namespace-name
            namespace-alias
original-namespace-name:
            identifier
name space-definition:\\
            named-namespace-definition
            unnamed-namespace-definition
named-namespace-definition:
            original-namespace-definition
            extension-namespace-definition
original-namespace-definition:
            namespace identifier { namespace-body }
extension-namespace-definition:
            namespace original-namespace-name { namespace-body }
unnamed-namespace-definition:
            namespace { namespace-body }
namespace-body:
            declaration-seq_{opt}
namespace-alias:
            identifier
namespace-alias-definition:
            namespace identifier = qualified-namespace-specifier;
qualified-namespace-specifier:
            ::_{opt} nested-name-specifier_{opt} namespace-name
using-declaration:
            \texttt{using typename}_{\texttt{opt}} \ ::_{\texttt{opt}} \ \textit{nested-name-specifier unqualified-id} \ ;
            using :: unqualified-id;
using-directive:
            using namespace ::_{opt} nested-name-specifier<sub>opt</sub> namespace-name;
asm-definition:
            asm ( string-literal ) ;
linkage-specification:
            \texttt{extern} \ \textit{string-literal} \ \left\{ \ \textit{declaration-seq}_{\textit{opt}} \ \right\}
            extern string-literal declaration
                                                                                            [gram.dcl.decl]
```

A.7 Declarators

```
init-declarator-list:
            init-declarator
            init-declarator-list , init-declarator
init-declarator:
            declarator initializer_{opt}
```

```
declarator:
                             direct-declarator
                            ptr-operator declarator
direct-declarator:
                            declarator-id
                             direct-declarator \ ( \ parameter-declaration-clause \ ) \ cv-qualifier-seq_{opt} \ exception-specification_{opt} \ exceptio
                             direct-declarator [ constant-expression<sub>opt</sub> ]
                             ( declarator )
ptr-operator:
                             * cv-qualifier-seq<sub>opt</sub>
                             ::_{opt} nested-name-specifier * cv-qualifier-seq_{opt}
cv-qualifier-seq:
                             cv-qualifier cv-qualifier-seq_{opt}
cv-qualifier:
                             const
                             volatile
declarator-id:
                              ::_{opt} id\text{-expression}
                              ::_{opt} nested-name-specifier_{opt} type-name
type-id:
                             type-specifier-seq abstract-declarator<sub>opt</sub>
type-specifier-seq:
                             type	ext{-}specifier \ type	ext{-}specifier-seq_{opt}
abstract-declarator:
                            ptr-operator\ abstract-declarator_{opt}
                             direct-abstract-declarator
direct-abstract-declarator:
                             direct-abstract-declarator_{opt} \ \ [ \ \ constant-expression_{opt} \ \ ]
                             ( abstract-declarator )
parameter-declaration-clause:
                            parameter-declaration-list_{opt} ... _{opt}
                             parameter-declaration-list, ...
parameter-declaration-list:
                             parameter-declaration
                             parameter-declaration-list , parameter-declaration
parameter-declaration:
                             decl-specifier-seq declarator
                             decl-specifier-seq declarator = assignment-expression
                             decl-specifier-seq abstract-declarator_{opt}
                             decl-specifier-seq abstract-declarator_{opt} = assignment-expression
```

```
function-definition:
                          decl-specifier-seq_{opt} declarator ctor-initializer_{opt} function-body
                          decl-specifier-seq<sub>opt</sub> declarator function-try-block
            function-body:
                          compound-statement
             initializer:
                          = initializer-clause
                          ( expression-list )
            initializer-clause:
                          assignment-expression
                          { initializer-list , opt }
             initializer-list:
                          initializer-clause
                          initializer-list , initializer-clause
A.8 Classes
                                                                                                                    [gram.class]
             class-name:
                          identifier
                          template-id
             class-specifier:
                          class-head { member-specification<sub>opt</sub> }
             class-head:
                          class-key\ identifier_{opt}\ base-clause_{opt}
                          class-key nested-name-specifier identifier base-clause opt
             class-key:
                          class
                          struct
                          union
            member-specification:
                          member-declaration member-specification_{opt}
                          access-specifier \; : \; member-specification_{opt}
             member-declaration:
                          decl	ext{-}specifier	ext{-}seq_{opt} \hspace{0.2cm} member	ext{-}declarator	ext{-}list_{opt} \hspace{0.2cm} ;
                          function-definition; opt
                          qualified-id;
                          using-declaration
             member-declarator-list:
                          member-declarator
                          member-declarator-list , member-declarator
             member-declarator:
                          declarator\ pure-specifier_{opt}
                          declarator\ constant\mbox{-}initia \mbox{\^{l}} izer_{opt}
                          identifier_{opt}: constant-expression
            pure-specifier:
                           = 0
```

[gram.class.derived]

DRAFT: 28 May 1996

```
constant-initializer:
= constant-expression
```

```
A.9 Derived classes
```

```
base-specifier-list:

base-specifier base-specifier

base-specifier:

::opt nested-name-specifier

virtual access-specifier virtual opt ::opt nested-name-specifier opt class-name

access-specifier:

private

protected
```

A.10 Special member functions

public

[gram.special]

A.11 Overloading [gram.over]

```
operator-function-id:
operator operator
```

```
operator: one of
       new delete
                     new[]
                               delete[]
                           용
       !
                           +=
                                              %=
                = <<
                          >>
                               >>= <<=
                                              ! =
            &=
                                         ==
            >=
       <=
               &&
       ( )
            []
```

```
A.12 Templates
                                                                                                      [gram.temp]
           template-declaration:
                       template < template-parameter-list > declaration
           template-parameter-list:
                       template-parameter
                       template-parameter-list , template-parameter
           template-parameter:
                       type-parameter
                       parameter-declaration
           type-parameter:
                       {\tt class}\ identifier_{opt}
                       class identifier_{opt} = type-id
                       typename identifier_{opt}
                       typename identifier_{opt} = type-id
                       template < template - parameter - list > class identifier_{opt}
                       template < template-parameter-list > class identifier_{opt} = template-name
           template-id:
                       template-name < template-argument-list >
           template-name:
                       identifier
           template-argument-list:
                       template-argument
                       template-argument-list , template-argument
           template-argument:
                       assignment\hbox{-}expression
                       type-id
                       template-name
           elaborated-type-specifier:
                       \verb|typename|::_{opt} nested-name-specifier identifier full-template-argument-list_{opt}
           full-template-argument-list:
                       < template-argument-list >
           explicit-instantiation:
                       template declaration
           specialization:
                       template < > declaration
```

A.13 Exception handling

[gram.except]

```
try-block:
                 try compound-statement handler-seq
function-try-block:
                 {\tt try} \ \ \textit{ctor-initializer}_{\textit{opt}} \textit{function-body handler-seq}
handler\text{-}seq:
               handler handler-seq<sub>opt</sub>
handler:
               {\tt catch}\ (\ \textit{exception-declaration}\ )\ \textit{compound-statement}
exception-declaration:\\
               type-specifier-seq declarator
               type	ext{-}specifier	ext{-}seq\ abstract	ext{-}declarator
               type-specifier-seq
throw-expression:
               throw assignment-expression<sub>opt</sub>
exception-specification:
               throw ( type\text{-}id\text{-}list_{opt} )
type	ext{-}id	ext{-}list:
               type	ext{-}id
               type-id-list , type-id
```

Annex B (informative) Implementation quantities

[limits]

Because computers are finite, C++ implementations are inevitably limited in the size of the programs they can successfully process. Every implementation shall

Box 149

This clause is non-normative, which means that this sentence must be restated in elsewhere as a normative requirement on implementations.

document those limitations where known. This documentation may cite fixed limits where they exist, say how to compute variable limits as a function of available resources, or say that fixed limits do not exist or are unknown.

- The limits may constrain quantities that include those described below or others. The bracketed number following each quantity is recommended as the minimum for that quantity. However, these quantities are only guidelines and do not determine compliance.
 - Nesting levels of compound statements, iteration control structures, and selection control structures [256].
 - Nesting levels of conditional inclusion [256].
 - Pointer, array, and function declarators (in any combination) modifying an arithmetic, structure, union, or incomplete type in a declaration [256].
 - Nesting levels of parenthesized expressions within a full expression [256].
 - Number of initial characters in an internal identifier or macro name [1024].
 - Number of initial characters in an external identifier [1 024].
 - External identifiers in one translation unit [65 536].
 - Identifiers with block scope declared in one block [1 024].
 - Macro identifiers simultaneously defined in one transation unit [65 536].
 - Parameters in one function definition [256].
 - Arguments in one function call [256].
 - Parameters in one macro definition [256].
 - Arguments in one macro invocation [256].
 - Characters in one logical source line [65 536].
 - Characters in a character string literal or wide string literal (after concatenation) [65 536].
 - Size of an object [262 144].

This is trivial for some implementations to meet and very hard for others.

- Nesting levels for #include files [256].
- Case labels for a switch statement (excluding those for any nested switch statements) [16384].

DRAFT: 28 May 1996

- Data members in a single class, structure, or union [16 384].
- Enumeration constants in a single enumeration [4096].
- Levels of nested class, structure, or union definitions in a single struct-declaration-list [256].
- Functions registered by atexit()[32].
- Direct and indirect base classes [16384].
- Direct base classes for a single class [1 024].
- Members declared in a single class [4096].
- Final overriding virtual functions in a class, accessible or not [16 384].

Box 151

I'm not quite sure what this means, but it was passed in Munich in this form.

- Direct and indirect virtual bases of a class [1 024].
- Static members of a class [1 024].
- Friend declarations in a class [4096].
- Access control declarations in a class [4096].
- Member initializers in a constructor definition [6 144].
- Scope qualifications of one identifier [256].
- Nested external specifications [1 024].
- Template arguments in a template declaration [1 024].
- Recursively nested template instantiations [17].
- Handlers per try block [256].
- Throw specifications on a single function declaration [256].

Annex C (informative) Compatibility

[diff]

- This Annex summarizes the evolution of C++ since the first edition of *The C++ Programming Language* and explains in detail the differences between C++ and C. Because the C language as described by this International Standard differs from the dialects of Classic C used up till now, we discuss the differences between C++ and ISO C as well as the differences between C++ and Classic C.
- 2 C++ is based on C (K&R78) and adopts most of the changes specified by the ISO C standard. Converting programs among C++, K&R C, and ISO C may be subject to vicissitudes of expression evaluation. All differences between C++ and ISO C can be diagnosed by an implementation. With the exceptions listed in this Annex, programs that are both C++ and ISO C have the same meaning in both languages.

C.1 Extensions [diff.c]

1 This subclause summarizes the major extensions to C provided by C++.

C.1.1 C++ features available in 1985

[diff.early]

- 1 This subclause summarizes the extensions to C provided by C++ in the 1985 version of its manual:
- The types of function parameters can be specified (8.3.5) and will be checked (5.2.2). Type conversions will be performed (5.2.2). This is also in ISO C.
- 3 Single-precision floating point arithmetic may be used for float expressions; 3.9.1 and 4.8. This is also in ISO C.
- 4 Function names can be overloaded; 13.
- 5 Operators can be overloaded; 13.5.
- Functions can be inline substituted; 7.1.2.
- 7 Data objects can be const; 7.1.5. This is also in ISO C.
- 8 Objects of reference type can be declared; 8.3.2 and 8.5.3.
- A free store is provided by the new and delete operators; 5.3.4, 5.3.5.
- 10 Classes can provide data hiding (11), guaranteed initialization (12.1), user-defined conversions (12.3), and dynamic typing through use of virtual functions (10.3).
- The name of a class or enumeration is a type name; 9.
- A pointer to any non-const and non-volatile object type can be assigned to a void*; 4.10. This is also in ISO C.
- A pointer to function can be assigned to a void*; 4.10.
- 14 A declaration within a block is a statement; 6.7.
- 15 Anonymous unions can be declared; 9.5.

C.1.2 C++ features added since 1985

[diff.c++]

- 1 This subclause summarizes the major extensions of C++ since the 1985 version of this manual:
- A class can have more than one direct base class (multiple inheritance); 10.1.
- 3 Class members can be protected; 11.
- 4 Pointers to class members can be declared and used; 8.3.3, 5.5.
- Operators new and delete can be overloaded and declared for a class; 5.3.4, 5.3.5, 12.5. This allows the "assignment to this" technique for class specific storage management to be removed to the anachronism subclause; C.3.3.
- 6 Objects can be explicitly destroyed; 12.4.
- 7 Assignment and initialization are defined as memberwise assignment and initialization; 12.8.
- 8 The overload keyword was made redundant and moved to the anachronism subclause; C.3.
- 9 General expressions are allowed as initializers for static objects; 8.5.
- Data objects can be volatile; 7.1.5. Also in ISO C.
- 11 Initializers are allowed for static class members; 9.4.
- Member functions can be static; 9.4.
- 13 Member functions can be const and volatile; 9.3.2.
- Linkage to non-C++ program fragments can be explicitly declared; 7.5.
- Operators \rightarrow , \rightarrow *, and , can be overloaded; 13.5.
- 16 Classes can be abstract; 10.4.
- 17 Prefix and postfix application of ++ and -- on a user-defined type can be distinguished.
- Templates; 14.
- 19 Exception handling; 15.
- 20 The bool type (3.9.1).

C.2 C++ and ISO C [diff.iso]

1 The subclauses of this subclause list the differences between C++ and ISO C, by the chapters of this document.

C.2.1 Clause 2: lexical conventions

[diff.lex]

Subclause 2.3

1 **Change:** C++ style comments (//) are added

A pair of slashes now introduce a one-line comment.

Rationale: This style of comments is a useful addition to the language.

Effect on original feature: Change to semantics of well-defined feature. A valid ISO C expression containing a division operator followed immediately by a C-style comment will now be treated as a C++ style comment. For example:

```
{
  int a = 4;
  int b = 8 //* divide by a*/ a;
  +a;
}
```

Difficulty of converting: Syntactic transformation. Just add white space after the division operator. **How widely used:** The token sequence //* probably occurs very seldom.

Subclause 2.11

2 **Change:** New Keywords

New keywords are added to C++; see 2.11.

Rationale: These keywords were added in order to implement the new semantics of C++.

Effect on original feature: Change to semantics of well-defined feature. Any ISO C programs that used any of these keywords as identifiers are not valid C++ programs.

Difficulty of converting: Syntactic transformation. Converting one specific program is easy. Converting a large collection of related programs takes more work.

How widely used: Common.

Subclause 2.13.2

3 Change: Type of character literal is changed from int to char

Rationale: This is needed for improved overloaded function argument type matching. For example:

```
int function( int i );
int function( char c );
function( 'x' );
```

It is preferable that this call match the second version of function rather than the first.

Effect on original feature: Change to semantics of well-defined feature. ISO C programs which depend on

```
sizeof('x') == sizeof(int)
```

will not work the same as C++ programs.

Difficulty of converting: Simple.

How widely used: Programs which depend upon sizeof('x') are probably rare.

C.2.2 Clause 3: basic concepts

[diff.basic]

Subclause 3.1

1 **Change:** C++ does not have "tentative definitions" as in C

E.g., at file scope,

```
int i;
int i;
```

is valid in C, invalid in C++. This makes it impossible to define mutually referential file-local static objects, if initializers are restricted to the syntactic forms of C. For example,

```
struct X { int i; struct X *next; };
static struct X a;
static struct X b = { 0, &a };
static struct X a = { 1, &b };
```

Rationale: This avoids having different initialization rules for built-in types and user-defined types.

Effect on original feature: Deletion of semantically well-defined feature.

Difficulty of converting: Semantic transformation. In C++, the initializer for one of a set of mutually-referential file-local static objects must invoke a function call to achieve the initialization.

How widely used: Seldom.

Subclause 3.3

2 **Change:** A struct is a scope in C++, not in C

Rationale: Class scope is crucial to C++, and a struct is a class.

Effect on original feature: Change to semantics of well-defined feature.

Difficulty of converting: Semantic transformation.

How widely used: C programs use struct extremely frequently, but the change is only noticeable when struct, enumeration, or enumerator names are referred to outside the struct. The latter is probably rare.

DRAFT: 28 May 1996

Subclause 3.5 [also 7.1.5]

Change: A name of file scope that is explicitly declared const, and not explicitly declared extern, has internal linkage, while in C it would have external linkage

Rationale: Because const objects can be used as compile-time values in C++, this feature urges programmers to provide explicit initializer values for each const. This feature allows the user to put const objects in header files that are included in many compilation units.

Effect on original feature: Change to semantics of well-defined feature.

Difficulty of converting: Semantic transformation

How widely used: Seldom

Subclause 3.6

4 Change: Main cannot be called recursively and cannot have its address taken

Rationale: The main function may require special actions.

Effect on original feature: Deletion of semantically well-defined feature

Difficulty of converting: Trivial: create an intermediary function such as mymain(argc, argv).

How widely used: Seldom

Subclause 3.9

5 **Change:** C allows "compatible types" in several places, C++ does not

For example, otherwise-identical struct types with different tag names are "compatible" in C but are distinctly different types in C++.

Rationale: Stricter type checking is essential for C++.

Effect on original feature: Deletion of semantically well-defined feature.

Difficulty of converting: Semantic transformation The "typesafe linkage" mechanism will find many, but not all, of such problems. Those problems not found by typesafe linkage will continue to function properly, according to the "layout compatibility rules" of this International Standard.

How widely used: Common.

Subclause 4.10

6 Change: Converting void* to a pointer-to-object type requires casting

```
char a[10];
void *b=a;
void foo() {
char *c=b;
}
```

ISO C will accept this usage of pointer to void being assigned to a pointer to object type. C++ will not.

Rationale: C++ tries harder than C to enforce compile-time type safety.

Effect on original feature: Deletion of semantically well-defined feature.

DRAFT: 28 May 1996

Difficulty of converting: Could be automated. Violations will be diagnosed by the C++ translator. The fix is to add a cast. For example:

```
char *c = (char *) b;
```

How widely used: This is fairly widely used but it is good programming practice to add the cast when assigning pointer-to-void to pointer-to-object. Some ISO C translators will give a warning if the cast is not used.

Subclause 4.10

7 **Change:** Only pointers to non-const and non-volatile objects may be implicitly converted to void* **Rationale:** This improves type safety.

Effect on original feature: Deletion of semantically well-defined feature.

Difficulty of converting: Could be automated. A C program containing such an implicit conversion from (e.g.) pointer-to-const-object to void* will receive a diagnostic message. The correction is to add an explicit cast.

How widely used: Seldom.

C.2.3 Clause 5: expressions

[diff.expr]

Subclause 5.2.2

1 **Change:** Implicit declaration of functions is not allowed

Rationale: The type-safe nature of C++.

Effect on original feature: Deletion of semantically well-defined feature. Note: the original feature was labeled as "obsolescent" in ISO C.

Difficulty of converting: Syntactic transformation. Facilities for producing explicit function declarations are fairly widespread commercially.

How widely used: Common.

Subclause 5.3.3, 5.4

2 **Change:** Types must be declared in declarations, not in expressions

In C, a size of expression or cast expression may create a new type. For example,

```
p = (void*)(struct x {int i;} *)0;
```

declares a new type, struct x.

Rationale: This prohibition helps to clarify the location of declarations in the source code.

Effect on original feature: Deletion of a semantically well-defined feature.

Difficulty of converting: Syntactic transformation.

How widely used: Seldom.

C.2.4 Clause 6: statements

[diff.stat]

Subclause 6.4.2, 6.6.4 (switch and goto statements)

1 **Change:** It is now invalid to jump past a declaration with explicit or implicit initializer (except across entire block not entered)

Rationale: Constructors used in initializers may allocate resources which need to be de-allocated upon leaving the block. Allowing jump past initializers would require complicated run-time determination of allocation. Furthermore, any use of the uninitialized object could be a disaster. With this simple compiletime rule, C++ assures that if an initialized variable is in scope, then it has assuredly been initialized.

Effect on original feature: Deletion of semantically well-defined feature.

DRAFT: 28 May 1996

Difficulty of converting: Semantic transformation.

How widely used: Seldom.

Subclause 6.6.3

2 **Change:** It is now invalid to return (explicitly or implicitly) from a function which is declared to return a value without actually returning a value

Rationale: The caller and callee may assume fairly elaborate return-value mechanisms for the return of class objects. If some flow paths execute a return without specifying any value, the implementation must embody many more complications. Besides, promising to return a value of a given type, and then not returning such a value, has always been recognized to be a questionable practice, tolerated only because very-old C had no distinction between void functions and int functions.

Effect on original feature: Deletion of semantically well-defined feature.

Difficulty of converting: Semantic transformation. Add an appropriate return value to the source code, e.g. zero.

How widely used: Seldom. For several years, many existing C implementations have produced warnings in this case.

C.2.5 Clause 7: declarations

[diff.dcl]

Subclause 7.1.1

1 **Change:** In C++, the static or extern specifiers can only be applied to names of objects or functions Using these specifiers with type declarations is illegal in C++. In C, these specifiers are ignored when used on type declarations. Example:

Rationale: Storage class specifiers don't have any meaning when associated with a type. In C++, class members can be defined with the static storage class specifier. Allowing storage class specifiers on type declarations could render the code confusing for users.

Effect on original feature: Deletion of semantically well-defined feature.

Difficulty of converting: Syntactic transformation.

How widely used: Seldom.

Subclause 7.1.3

Change: A C++ typedef name must be different from any class type name declared in the same scope (except if the typedef is a synonym of the class name with the same name). In C, a typedef name and a struct tag name declared in the same scope can have the same name (because they have different name spaces)

Example:

```
typedef struct name1 { /*...*/ } name1; // valid C and C++ struct name { /*...*/ }; typedef int name; // valid C, invalid C++
```

Rationale: For ease of use, C++ doesn't require that a type name be prefixed with the keywords class, struct or union when used in object declarations or type casts. Example:

Effect on original feature: Deletion of semantically well-defined feature.

Difficulty of converting: Semantic transformation. One of the 2 types has to be renamed. **How widely used:** Seldom.

Subclause 7.1.5 [see also 3.5]

3 Change: const objects must be initialized in C++ but can be left uninitialized in C

Rationale: A const object cannot be assigned to so it must be initialized to hold a useful value.

Effect on original feature: Deletion of semantically well-defined feature.

Difficulty of converting: Semantic transformation.

How widely used: Seldom.

Subclause 7.1.5 (type specifiers)

4 **Change:** Banning implicit int

In C++ a *decl-specifier-seq* must contain a *type-specifier*. In the following example, the left-hand column presents valid C; the right-hand column presents equivalent C++:

Rationale: In C++, implicit int creates several opportunities for ambiguity between expressions involving function-like casts and declarations. Explicit declaration is increasingly considered to be proper style. Liaison with WG14 (C) indicated support for (at least) deprecating implicit int in the next revision of C.

Effect on original feature: Deletion of semantically well-defined feature.

Difficulty of converting: Syntactic transformation. Could be automated.

How widely used: Common.

Subclause 7.2

Change: C++ objects of enumeration type can only be assigned values of the same enumeration type. In C, objects of enumeration type can be assigned values of any integral type Example:

```
enum color { red, blue, green };
color c = 1;  // valid C, invalid C++
```

Rationale: The type-safe nature of C++.

Effect on original feature: Deletion of semantically well-defined feature.

Difficulty of converting: Syntactic transformation. (The type error produced by the assignment can be automatically corrected by applying an explicit cast.)

How widely used: Common.

Subclause 7.2

Change: In C++, the type of an enumerator is its enumeration. In C, the type of an enumerator is int. Example:

```
enum e { A };
sizeof(A) == sizeof(int) // in C
sizeof(A) == sizeof(e) // in C++
/* and sizeof(int) is not necessary equal to sizeof(e) */
```

Rationale: In C++, an enumeration is a distinct type.

Effect on original feature: Change to semantics of well-defined feature.

Difficulty of converting: Semantic transformation.

DRAFT: 28 May 1996

How widely used: Seldom. The only time this affects existing C code is when the size of an enumerator is taken. Taking the size of an enumerator is not a common C coding practice.

C.2.6 Clause 8: declarators

[diff.decl]

Subclause 8.3.5

1 **Change:** In C++, a function declared with an empty parameter list takes no arguments.

In C, an empty parameter list means that the number and type of the function arguments are unknown" Example:

Rationale: This is to avoid erroneous function calls (i.e. function calls with the wrong number or type of arguments).

Effect on original feature: Change to semantics of well-defined feature. This feature was marked as "obsolescent" in C.

Difficulty of converting: Syntactic transformation. The function declarations using C incomplete declaration style must be completed to become full prototype declarations. A program may need to be updated further if different calls to the same (non-prototype) function have different numbers of arguments or if the type of corresponding arguments differed.

How widely used: Common.

Subclause 8.3.5 [see 5.3.3]

Change: In C++, types may not be defined in return or parameter types. In C, these type definitions are allowed

Example:

Rationale: When comparing types in different compilation units, C++ relies on name equivalence when C relies on structural equivalence. Regarding parameter types: since the type defined in an parameter list would be in the scope of the function, the only legal calls in C++ would be from within the function itself.

Effect on original feature: Deletion of semantically well-defined feature.

Difficulty of converting: Semantic transformation. The type definitions must be moved to file scope, or in header files.

How widely used: Seldom. This style of type definitions is seen as poor coding style.

Subclause 8.4

Change: In C++, the syntax for function definition excludes the "old-style" C function. In C, "old-style" syntax is allowed, but deprecated as "obsolescent."

Rationale: Prototypes are essential to type safety.

Effect on original feature: Deletion of semantically well-defined feature.

Difficulty of converting: Syntactic transformation.

How widely used: Common in old programs, but already known to be obsolescent.

Subclause 8.5.2

4 **Change:** In C++, when initializing an array of character with a string, the number of characters in the string (including the terminating '\0') must not exceed the number of elements in the array. In C, an array can be initialized with a string even if the array is not large enough to contain the string terminating '\0'

Example:

```
char array[4] = "abcd";  // valid C, invalid C++
```

Rationale: When these non-terminated arrays are manipulated by standard string routines, there is potential for major catastrophe.

Effect on original feature: Deletion of semantically well-defined feature.

Difficulty of converting: Semantic transformation. The arrays must be declared one element bigger to contain the string terminating $' \setminus 0'$.

How widely used: Seldom. This style of array initialization is seen as poor coding style.

C.2.7 Clause 9: classes [diff.class]

Subclause 9.1 [see also 7.1.3]

Change: In C++, a class declaration introduces the class name into the scope where it is declared and hides any object, function or other declaration of that name in an enclosing scope. In C, an inner scope declaration of a struct tag name never hides the name of an object or function in an outer scope Example:

Rationale: This is one of the few incompatibilities between C and C++ that can be attributed to the new C++ name space definition where a name can be declared as a type and as a nontype in a single scope causing the nontype name to hide the type name and requiring that the keywords class, struct, union or enum be used to refer to the type name. This new name space definition provides important notational conveniences to C++ programmers and helps making the use of the user-defined types as similar as possible to the use of built-in types. The advantages of the new name space definition were judged to outweigh by far the incompatibility with C described above.

Effect on original feature: Change to semantics of well-defined feature.

Difficulty of converting: Semantic transformation. If the hidden name that needs to be accessed is at global scope, the :: C++ operator can be used. If the hidden name is at block scope, either the type or the struct tag has to be renamed.

How widely used: Seldom.

Subclause 9.7

Change: In C++, the name of a nested class is local to its enclosing class. In C the name of the nested class belongs to the same scope as the name of the outermost enclosing class Example:

Rationale: C++ classes have member functions which require that classes establish scopes. The C rule would leave classes as an incomplete scope mechanism which would prevent C++ programmers from maintaining locality within a class. A coherent set of scope rules for C++ based on the C rule would be very complicated and C++ programmers would be unable to predict reliably the meanings of nontrivial examples involving nested or local functions.

Effect on original feature: Change of semantics of well-defined feature.

Difficulty of converting: Semantic transformation. To make the struct type name visible in the scope of the enclosing struct, the struct tag could be declared in the scope of the enclosing struct, before the enclosing struct is defined. Example:

```
struct Y; // struct Y and struct X are at the same scope
struct X {
          struct Y { /* ... */ } y;
};
```

All the definitions of C struct types enclosed in other struct definitions and accessed outside the scope of the enclosing struct could be exported to the scope of the enclosing struct. Note: this is a consequence of the difference in scope rules, which is documented at subclause 3.3 above.

How widely used: Seldom.

Subclause 9.9

3 **Change:** In C++, a typedef name may not be redefined in a class declaration after being used in the declaration

Example:

Rationale: When classes become complicated, allowing such a redefinition after the type has been used can create confusion for C++ programmers as to what the meaning of 'I' really is.

Effect on original feature: Deletion of semantically well-defined feature.

Difficulty of converting: Semantic transformation. Either the type or the struct member has to be renamed.

How widely used: Seldom.

C.2.8 Clause 12: special member functions

[diff.special]

Subclause 12.8 (copying class objects)

1 **Change:** Copying volatile objects

The implicitly-declared copy constructor and implicitly-declared copy assignment operator cannot make a copy of a volatile lvalue. For example, the following is valid in ISO C:

```
struct X { int i; };
struct X x1, x2;
volatile struct X x3 = {0};
x1 = x3; // invalid C++
x2 = x3; // also invalid C++
```

Rationale: Several alternatives were debated at length. Changing the parameter to volatile const X& would greatly complicate the generation of efficient code for class objects. Discussion of providing two alternative signatures for these implicitly-defined operations raised unanswered concerns about creating ambiguities and complicating the rules that specify the formation of these operators according to the bases and members.

Effect on original feature: Deletion of semantically well-defined feature.

Difficulty of converting: Semantic transformation. If volatile semantics are required for the copy, a user-declared constructor or assignment must be provided. If non-volatile semantics are required, an explicit const cast can be used.

How widely used: Seldom.

C.2.9 Clause 16: preprocessing directives

[diff.cpp]

Subclause 16.8 (predefined names)

Change: Whether __STDC__ is defined and if so, what its value is, are implementation-defined Rationale: C++ is not identical to ISO C. Mandating that __STDC__ be defined would require that translators make an incorrect claim. Each implementation must choose the behavior that will be most useful to its marketplace.

Effect on original feature: Change to semantics of well-defined feature.

Difficulty of converting: Semantic transformation.

How widely used: Programs and headers that reference __STDC__ are quite common.

C.3 Anachronisms [diff.anac]

The extensions presented here may be provided by an implementation to ease the use of C programs as C++ programs or to provide continuity from earlier C++ implementations. Note that each of these features has undesirable aspects. An implementation providing them should also provide a way for the user to ensure that they do not occur in a source file. A C++ implementation is not obliged to provide these features.

- The word overload may be used as a *decl-specifier* (7) in a function declaration or a function definition. When used as a *decl-specifier*, overload is a reserved word and cannot also be used as an identifier.
- The definition of a static data member of a class for which initialization by default to all zeros applies (8.5, 9.4) may be omitted.
- 4 An old style (that is, pre-ISO C) C preprocessor may be used.
- 5 An int may be assigned to an object of enumeration type.
- The number of elements in an array may be specified when deleting an array of a type for which there is no destructor; 5.3.5.
- A single function operator++() may be used to overload both prefix and postfix ++ and a single function operator--() may be used to overload both prefix and postfix --; 13.5.6.

C.3.1 Old style function definitions

[diff.fct.def]

1 The C function definition syntax

max(a,b) int b; { return (a<b) ? b : a; }

may be used. If a function defined like this has not been previously declared its parameter type will be taken to be (...), that is, unchecked. If it has been declared its type must agree with that of the declaration

2 Class member functions may not be defined with this syntax.

8

C.3.2 Old style base class initializer

[diff.base.init]

In a *mem-initializer*(12.6.2), the *class-name* naming a base class may be left out provided there is exactly one immediate base class. For example,

```
class B {
    // ...
public:
    B (int);
};

class D : public B {
    // ...
    D(int i) : (i) { /* ... */ }
};
```

causes the B constructor to be called with the argument i.

C.3.3 Assignment to this

[diff.this]

Memory management for objects of a specific class can be controlled by the user by suitable assignments to the this pointer. By assigning to the this pointer before any use of a member, a constructor can implement its own storage allocation. By assigning the null pointer to this, a destructor can avoid the standard deallocation operation for objects of its class. Assigning the null pointer to this in a destructor also suppressed the implicit calls of destructors for bases and members. For example,

```
class Z {
   int z[10];
   Z() { this = my_allocator( sizeof(Z) ); }
   ~Z() { my_deallocator( this ); this = 0; }
};
```

- On entry into a constructor, this is nonnull if allocation has already taken place (as it will have for auto, static, and member objects) and null otherwise.
- Calls to constructors for a base class and for member objects will take place (only) after an assignment to this. If a base class's constructor assigns to this, the new value will also be used by the derived class's constructor (if any).
- Note that if this anachronism exists either the type of the this pointer cannot be a *const or the enforcement of the rules for assignment to a constant pointer must be subverted for the this pointer.

C.3.4 Cast of bound pointer

[diff.bound]

A pointer to member function for a particular object may be cast into a pointer to function, for example, (int(*)())p->f. The result is a pointer to the function that would have been called using that member function for that particular object. Any use of the resulting pointer is – as ever – undefined.

C.3.5 Nonnested classes

[diff.class.nonnested]

Where a class is declared within another class and no other class of that name is declared in the program that class can be used as if it was declared outside its enclosing class (exactly as a C struct). For example,

C.3.5 Nonnested classes DRAFT: 28 May 1996 Compatibility C-13

```
struct S {
    struct T {
        int a;
    };
    int b;
};
struct T x;  // meaning `S::T x;'
```

C.4 Standard C library

5

[diff.library]

- This subclause summarizes the contents of the C++ Standard library included from the Standard C library. It also summarizes the explicit changes in definitions, declarations, or behavior from the ISO/IEC 9899:1990 and ISO/IEC 9899:1990/DAM 1 noted in other subclauses (17.3.1.2, 18.1, 21.3).
- 2 The C++ Standard library provides 54 standard macros from the C library, as shown in Table 108.
- The header names (enclosed in < and >) indicate that the macro may be defined in more than one header. All such definitions are equivalent (3.2).

Table	108_	_Standard	Macros
IZINE	1110-	—3 121111211	viacins

assert	HUGE_VAL	NULL <cstring></cstring>	SIGILL	va_arg
BUFSIZ	LC_ALL	NULL <ctime></ctime>	SIGINT	va_end
CLOCKS_PER_SEC	LC_COLLATE	NULL <cwchar></cwchar>	SIGSEGV	va_start
EDOM	LC_CTYPE	offsetof	SIGTERM	WCHAR_MAX
EOF	LC_MONETARY	RAND_MAX	SIG_DFL	WCHAR_MIN
ERANGE	LC_NUMERIC	SEEK_CUR	SIG_ERR	WEOF <cwchar></cwchar>
errno	LC_TIME	SEEK_END	SIG_IGN	WEOF <cwctype></cwctype>
EXIT_FAILURE	L_tmpnam	SEEK_SET	stderr	_IOFBF
EXIT_SUCCESS	MB_CUR_MAX	setjmp	stdin	_IOLBF
FILENAME_MAX	NULL <cstddef></cstddef>	SIGABRT	stdout	_IONBF
FOPEN_MAX	NULL <cstdio></cstdio>	SIGFPE	TMP_MAX	

4 The C++ Standard library provides 45 standard values from the C library, as shown in Table 109:

Table 109—Standard Values

CHAR_BIT	FLT_DIG	INT_MIN	MB_LEN_MAX
CHAR_MAX	FLT_EPSILON	LDBL_DIG	SCHAR_MAX
CHAR_MIN	FLT_MANT_DIG	LDBL_EPSILON	SCHAR_MIN
DBL_DIG	FLT_MAX	LDBL_MANT_DIG	SHRT_MAX
DBL_EPSILON	FLT_MAX_10_EXP	LDBL_MAX	SHRT_MIN
DBL_MANT_DIG	FLT_MAX_EXP	LDBL_MAX_10_EXP	UCHAR_MAX
DBL_MAX	FLT_MIN	LDBL_MAX_EXP	UINT_MAX
DBL_MAX_10_EXP	FLT_MIN_10_EXP	LDBL_MIN	ULONG_MAX
DBL_MAX_EXP	FLT_MIN_EXP	LDBL_MIN_10_EXP	USHRT_MAX
DBL_MIN	FLT_RADIX	LDBL_MIN_EXP	
DBL_MIN_10_EXP	FLT_ROUNDS	LONG_MAX	
DBL_MIN_EXP	INT_MAX	LONG_MIN	

The C++ Standard library provides 19 standard types from the C library, as shown in Table 110:

Table 110—Standard Types

clock_t	ldiv_t	size_t <cstdio></cstdio>	wctrans_t
div_t	mbstate_t	size_t <cstring></cstring>	wctype_t
FILE	ptrdiff_t	size_t <ctime></ctime>	wint_t <cwchar></cwchar>
fpos_t	sig_atomic_t	time_t	wint_t <cwctype></cwctype>
jmp_buf	size_t <cstddef></cstddef>	va_list	

6 The C++ Standard library provides 2 standard structures from the C library, as shown in Table 111:

Table 111—Standard Structs

lconv tm

7 The C++ Standard library provides 209 standard functions from the C library, as shown in Table 112:

Table 112—Standard Functions

abort fgetpos gmtime log10 rename strtok wcscpy abs fgets isalnum longimp rewind strtol wcscspn acos fgetwc isalpha malloc scanf strtoul wcsftime asctime fgetws iscntrl mblen setbuf strxfrm wcslen asin floor isdigit mbrlen setlocale swprintf wcsncat atan fmod isgraph mbrtowc setvbuf swscanf wcsncmp atan2 fopen islower mbsinit signal system wcsncpy atexit fprintf isprint mbsrtowcs sin tan wcspbrk atof fputc ispunct mbstowcs sinh tanh wcsrchr atoi fputs isspace mbtowc sprintf time wcsrtombs atol fputwc isupper memchr sqrt tmpfile wcsspn bsearch fputws iswalnum memcmp srand tmpnam wcsstr btowc fread iswalpha memcpy scanf tolower wcstod calloc free iswcntrl memmove strcat toupper wcstok ceil freopen iswctype memset strchr towctrans wcstol clearerr frexp iswdigit mktime strcmp towlower wcstombs clock fscanf iswgraph modf strcoll towupper wcstoul cos fseek iswlower perror strcpy unget c wcsxfrm cosh fsetpos iswprint pow strcspn ungetwc wctob ctime ftell iswpunct printf strerror vfprintf wctrans div fwprintf iswupper putchar strlen vprintf wctrans div fwprintf iswupper putchar strlen vprintf wmemchr exp fwscanf isxdigit putw strncmp vswprintf wmemchr exp fwscanf isxdigit putw strncmp vswprintf wmemcmp fabs getc labs putwchar strncpy vwprintf wmemcmp fclose getchar ldexp qsort strpbrk wcromb memset ferror gets localeconv rand strspn wcscoll	L						
acos fgetwc isalpha malloc scanf strtoul wesftime asctime fgetws iscntrl mblen setbuf strxfrm weslen asin floor isdigit mbrlen setbuf swprintf wesneat atan fmod isgraph mbrtowc setvbuf swscanf wesnemp atan2 fopen islower mbsinit signal system wesnepy atexit fprintf isprint mbsrtowcs sin tan wespbrk atof fputc ispunct mbstowcs sin tan wesrchr atoi fputs isspace mbtowc sprintf time wesrtombs atol fputwc isupper memchr sqrt tmpfile wesspn bsearch fputws iswalnum mememp srand tmpnam wesstr btowc fread iswalpha memcpy sscanf tolower westod calloc free iswentrl memmove streat toupper westok ceil freopen iswetype memset strchr towetrans westol clearerr frexp iswdigit mktime strcmp towlower westombs clock fscanf iswgraph modf streoll towupper westoul cos fseek iswlower perror strepy ungete weskfrm cosh fsetpos iswprint pow stresp ungetwe wetob difftime fwide iswspace putc strftime vfprintf wetomb difftime fwide iswspace putc strftime vfprintf wetomb difftime fwide iswspace putc strftime vsprintf wetrans div fwprintf iswupper putchar strlen vsprintf wmemchr exp fwscanf isxdigit puts strncat vsprintf wmemchr exp fwscanf isxdigit puts strncat vsprintf wmemcmp fabs getc labs putwchar strncpy vwprintf wmemcmp fabs getc labs putwchar strncpy vwprintf memcmove feof getenv ldiv raise strrchr wescat memset ferror gets localeconv rand strspn weschn wscanf	abort	fgetpos	gmtime	log10	rename	strtok	wcscpy
asctime fgetws iscntrl mblen setbuf strxfrm wcslen asin floor isdigit mbrlen setlocale swprintf wcsncat tann fmod isgraph mbrtowc setvbuf swscanf wcsncmp atan2 fopen islower mbsinit signal system wcsncpy atexit fprintf isprint mbsrtowcs sin tan wcspbrk atof fputc ispunct mbstowcs sinh tanh wcsrchr atoi fputs isspace mbtowc sprintf time wcsrtombs atol fputwc isupper memchr sqrt tmpfile wcsspn bsearch fputws iswalnum memcmp srand tmpnam wcsstr btowc fread iswalpha memcpy sscanf tolower wcstod calloc free iswcntrl memmove strcat toupper wcstok ceil freopen iswctype memset strchr towctrans wcstol clearerr frexp iswdigit mktime strcmp towlower wcstombs clock fscanf iswgraph modf strcoll towupper wcstoul cos fseek iswlower perror strcpy ungetc wcsxfrm cosh fsetpos iswprint pow strcspn ungetwc wctob ctime ftell iswpunct printf strerror vfprintf wctomb difftime fwide iswspace putc strftime vfwprintf wctrans div fwprintf iswupper putchar strlen vprintf wmemchr exp fwscanf isxdigit putws strncat vsprintf wmemchr exp ffwscanf isxdigit putws strncmp vswprintf wmemchr fabs getc labs putwchar strpy vwprintf wmemchr fabs getc labs putwchar strpy wcschr wprintf fflush getwc localtime realloc strstr wcscmp wscanf	abs	fgets	isalnum	longjmp	rewind	strtol	wcscspn
asin floor isdigit mbrlen setlocale swprintf wcsncat atan fmod isgraph mbrtowc setvbuf swscanf wcsncmp atan2 fopen islower mbsinit signal system wcsncpy atexit fprintf isprint mbsrtowcs sin tan wcspbrk atof fputc ispunct mbstowcs sinh tanh wcsrchr atoi fputs isspace mbtowc sprintf time wcsrtombs atol fputwc isupper memchr sqrt tmpfile wcsspn bsearch fputws iswalnum memcmp srand tmpnam wcsstr btowc fread iswalpha memcpy sscanf tolower wcstod calloc free iswcntrl memmove strcat toupper wcstok ceil freopen iswctype memset strchr towctrans wcstol clearerr frexp iswdigit mktime strcmp towlower wcstombs clock fscanf iswgraph modf strcoll towupper wcstoul cos fseek iswlower perror strcpy ungetc wcsxfrm cosh fsetpos iswprint pow strcspn ungetc wctob ctime ftell iswpunct printf strerror vfprintf wctomb difftime fwide iswspace putc strftime vfwprintf wctomb difftime fwite iswdigit puts strncat vsprintf wmemchr exp fwscanf isxdigit putws strncemp vswprintf wmemchr fabs getc labs putwchar strncpy vwprintf wmemcmp fabs getc labs putwchar strpprk wcrtomb wmemcove feof getenv ldiv raise strrchr wcscmp wscanf fflush getwc localtime realloc strstr wcscmp wscanf	acos	fgetwc	isalpha	malloc	scanf	strtoul	wcsftime
atan fmod isgraph mbrtowc setvbuf swscanf wcsncmp atan2 fopen islower mbsinit signal system wcsncpy atexit fprintf isprint mbsrtowcs sin tan wcspbrk atof fputc ispunct mbstowcs sinh tanh wcsrchr atoi fputs isspace mbtowc sprintf time wcsrtombs atol fputwc isupper memchr sqrt tmpfile wcsspn bsearch fputws iswalnum memcmp srand tmpnam wcsstr btowc fread iswalpha memcpy sscanf tolower wcstod calloc free iswcntrl memmove strcat toupper wcstok ceil freopen iswctype memset strchr towctrans wcstol clearerr frexp iswdigit mktime strcmp towlower wcstombs clock fscanf iswgraph modf strcoll towupper wcstowl cos fseek iswlower perror strcpy ungetc wcsxfrm cosh fsetpos iswprint pow strcspn ungetwc wctob ctime ftell iswpunct printf strerror vfprintf wctomb difftime fwide iswspace putc strftime vfwprintf wctrans div fwprintf iswupper putchar strlen vprintf wctype exit fwrite iswxdigit puts strncat vsprintf wmemchr exp fwscanf isxdigit putwc strncmp vswprintf wmemchr fabs getc labs putwchar strncpy vwprintf memcmp fclose getchar ldexp qsort strpbrk wctomb wmemmove feof getenv ldiv raise strstr wcscmp wscanf	asctime	fgetws	iscntrl	mblen	setbuf	strxfrm	wcslen
atan2 fopen islower mbsinit signal system wcsncpy atexit fprintf isprint mbsrtowcs sin tan wcspbrk atof fputc ispunct mbstowcs sinh tanh wcsrchr atoi fputs isspace mbtowc sprintf time wcsrtombs atol fputwc isupper memchr sqrt tmpfile wcsspn bearch fputws iswalnum memcmp srand tmpnam wcsstr btowc fread iswalpha memcpy sscanf tolower wcstod calloc free iswcntrl memmove streat toupper wcstok ceil freopen iswctype memset strchr towctrans wcstol clearerr frexp iswdigit mktime strcmp towlower wcstombs clock fscanf iswgraph modf strcoll towupper wcstoul cos fseek iswlower perror strcpy ungetc wcsxfrm cosh fsetpos iswprint pow strcspn ungetwc wctob ctime ftell iswpunct printf strerror vfprintf wctomb difftime fwide iswspace putc strftime vfwprintf wctrans div fwprintf iswupper putchar strlen vprintf wmemchr exp fwscanf isxdigit puts strncat vsprintf wmemchr fabs getc labs putwchar strncpy vwprintf memcmp fabs getc labs putwchar strncpy wcschr wprintf fflush getwc localtime realloc strstr wcscmp wscanf	asin	floor	isdigit	mbrlen	setlocale	swprintf	wcsncat
atexit fprintf isprint mbsrtowcs sin tan wcspbrk atof fputc ispunct mbstowcs sinh tanh wcsrchr atoi fputs isspace mbtowc sprintf time wcsrtombs atol fputwc isupper memchr sqrt tmpfile wcsspn bsearch fputws iswalnum memcmp srand tmpnam wcsstr btowc fread iswalpha memcpy sscanf tolower wcstod calloc free iswcntrl memmove streat toupper wcstok ceil freopen iswctype memset strchr towctrans wcstol clearerr frexp iswdigit mktime strcmp towlower wcstombs clock fscanf iswgraph modf strcoll towupper wcstoul cos fseek iswlower perror strcpy ungetc wcsxfrm cosh fsetpos iswprint pow strcspn ungetwc wctob ctime ftell iswpunct printf strerror vfprintf wctomb difftime fwide iswspace putc strftime vfwprintf wctrans div fwprintf iswupper putchar strlen vprintf wmemchr exp fwscanf isxdigit puts strncat vsprintf wmemchr fabs getc labs putwchar strncpy vwprintf wmemcmp fabs getc labs putwchar strppr wcschr wprintf fflush getwc localtime realloc strstr wcscmp wscanf	atan	fmod	isgraph	mbrtowc	setvbuf	swscanf	wcsncmp
atof fputc ispunct mbstowcs sinh tanh wcsrchr atoi fputs isspace mbtowc sprintf time wcsrtombs atol fputwc isupper memchr sqrt tmpfile wcsspn bsearch fputws iswalnum memcmp srand tmpnam wcsstr btowc fread iswalpha memcpy sscanf tolower wcstod calloc free iswcntrl memmove strcat toupper wcstok ceil freopen iswctype memset strchr towctrans wcstol clearerr frexp iswdigit mktime strcmp towlower wcstombs clock fscanf iswgraph modf strcoll towupper wcstoul cos fseek iswlower perror strcpy ungetc wcsxfrm cosh fsetpos iswprint pow strcspn ungetwc wctob ctime ftell iswpunct printf strerror vfprintf wctomb difftime fwide iswspace putc strftime vfwprintf wctrans div fwprintf iswupper putchar strlen vprintf wctype exit fwrite iswxdigit puts strncat vsprintf wmemchr exp fwscanf isxdigit putwc strncmp vswprintf wmemcmp fabs getc labs putwchar strncpy vwprintf wmemcmp fclose getchar ldexp qsort strpbrk wcromb wmemmove feof getenv ldiv raise strrchr wcscat wmemset ferror gets localeconv rand strspn wcschr wprintf fflush getwc localtime realloc strstr wcscmp	atan2	fopen	islower	mbsinit	signal	system	wcsncpy
atoi fputs isspace mbtowc sprintf time wcsrtombs atol fputwc isupper memchr sqrt tmpfile wcsspn bsearch fputws iswalnum memcmp srand tmpnam wcsstr btowc fread iswalpha memcpy sscanf tolower wcstod calloc free iswcntrl memmove strcat toupper wcstok ceil freopen iswctype memset strchr towctrans wcstol clearerr frexp iswdigit mktime strcmp towlower wcstombs clock fscanf iswgraph modf strcoll towupper wcstoul cos fseek iswlower perror strcpy ungetc wcsxfrm cosh fsetpos iswprint pow strcspn ungetwc wctob ctime ftell iswpunct printf strerror vfprintf wctomb difftime fwide iswspace putc strftime vfwprintf wctrans div fwprintf iswupper putchar strlen vprintf wctype exit fwrite iswxdigit puts strncat vsprintf wmemchr exp fwscanf isxdigit putwc strncmp vswprintf wmemcmp fabs getc labs putwchar strncpy vwprintf wmemcmp fclose getchar ldexp qsort strpbrk wcrtomb wmemmove feof getenv ldiv raise strstr wcscmp wscanf fflush getwc localtime realloc strstr wcscmp wscanf	atexit	fprintf	isprint	mbsrtowcs	sin	tan	wcspbrk
atol fputwe isupper memchr sqrt tmpfile wesspn bsearch fputws iswalnum memcmp srand tmpnam westr btowe fread iswalpha memcpy sscanf tolower westod calloc free iswentrl memmove streat toupper westok ceil freopen iswetype memset strehr towetrans westol clearerr frexp iswdigit mktime stremp towlower westombs clock fscanf iswgraph modf streell towupper westoul cos fseek iswlower perror strepy ungete wesxfrm cosh fsetpos iswprint pow strespn ungetwe wetob ctime ftell iswpunct printf strerror vfprintf wetomb difftime fwide iswspace pute strftime vfwprintf wetrans div fwprintf iswupper putchar strlen vprintf wetype exit fwrite iswxdigit puts strneat vsprintf wmemchr exp fwscanf isxdigit putwe strnemp vswprintf wmemcmp fabs gete labs putwehar strnepy vwprintf wmemcmp fclose getchar ldexp qsort strpbrk wertomb wmemmove feof getenv ldiv raise strrehr wescat wmemset ferror gets localeconv rand strspn weschr wprintf fflush getwe localtime realloc strstr wescmp	atof	fputc	ispunct	mbstowcs	sinh	tanh	wcsrchr
bsearch fputws iswalnum memcmp srand tmpnam wcsstr btowc fread iswalpha memcpy sscanf tolower wcstod calloc free iswcntrl memmove strcat toupper wcstok ceil freopen iswctype memset strchr towctrans wcstol clearerr frexp iswdigit mktime strcmp towlower wcstombs clock fscanf iswgraph modf strcoll towupper wcstoul cos fseek iswlower perror strcpy ungetc wcsxfrm cosh fsetpos iswprint pow strcspn ungetwc wctob ctime ftell iswpunct printf strerror vfprintf wctomb difftime fwide iswspace putc strftime vfwprintf wctrans div fwprintf iswupper putchar strlen vprintf wctype exit fwrite iswxdigit puts strncat vsprintf wmemchr exp fwscanf isxdigit putwc strncmp vswprintf wmemcmp fabs getc labs putwchar strncpy vwprintf wmemcmp fclose getchar ldexp qsort strpbrk wcrtomb wmemmove feof getenv ldiv raise strrchr wcscat wmemset ferror gets localeconv rand strspn wcscmp wscanf	atoi	fputs	isspace	mbtowc	sprintf	time	wcsrtombs
btowc fread iswalpha memcpy sscanf tolower wcstod calloc free iswcntrl memmove strcat toupper wcstok ceil freopen iswctype memset strchr towctrans wcstol clearerr frexp iswdigit mktime strcmp towlower wcstombs clock fscanf iswgraph modf strcoll towupper wcstoul cos fseek iswlower perror strcpy ungetc wcsxfrm cosh fsetpos iswprint pow strcspn ungetwc wctob ctime ftell iswpunct printf strerror vfprintf wctomb difftime fwide iswspace putc strftime vfwprintf wctrans div fwprintf iswupper putchar strlen vprintf wctype exit fwrite iswxdigit puts strncat vsprintf wmemchr exp fwscanf isxdigit putwc strncmp vswprintf wmemcmp fabs getc labs putwchar strncpy vwprintf wmemcmp fclose getchar ldexp qsort strpbrk wcrtomb wmemmove feof getenv ldiv raise strrchr wcscat wmemset ferror gets localeconv rand strspn wcschr wprintf fflush getwc localtime realloc strstr wcscmp wscanf	atol	fputwc	isupper	memchr	sqrt	tmpfile	wcsspn
calloc free iswcntrl memmove strcat toupper wcstok ceil freopen iswctype memset strchr towctrans wcstol clearerr frexp iswdigit mktime strcmp towlower wcstombs clock fscanf iswgraph modf strcoll towupper wcstoul cos fseek iswlower perror strcpy ungetc wcsxfrm cosh fsetpos iswprint pow strcspn ungetwc wctob ctime ftell iswpunct printf strerror vfprintf wctomb difftime fwide iswspace putc strftime vfwprintf wctrans div fwprintf iswupper putchar strlen vprintf wctype exit fwrite iswxdigit puts strncat vsprintf wmemchr exp fwscanf isxdigit putwc strncmp vswprintf wmemcmp fabs getc labs putwchar strpbrk wcrtomb wmemmove feof getenv ldiv raise strrchr wcscat wmemset ferror gets localeconv rand strspn wcschr wprintf fflush getwc localtime realloc strstr wcscmp	bsearch	fputws	iswalnum	memcmp	srand	tmpnam	wcsstr
ceil freopen iswctype memset strchr towctrans wcstol clearerr frexp iswdigit mktime strcmp towlower wcstombs clock fscanf iswgraph modf strcoll towupper wcstoul cos fseek iswlower perror strcpy ungetc wcsxfrm cosh fsetpos iswprint pow strcspn ungetwc wctob ctime ftell iswpunct printf strerror vfprintf wctomb difftime fwide iswspace putc strftime vfwprintf wctrans div fwprintf iswupper putchar strlen vprintf wctype exit fwrite iswxdigit puts strncat vsprintf wmemchr exp fwscanf isxdigit putwc strncmp vswprintf wmemcmp fabs getc labs putwchar strncpy vwprintf wmemcmp fclose getchar ldexp qsort strpbrk wcrtomb wmemmove feof getenv ldiv raise strspn wcschr wprintf fflush getwc localtime realloc strstr wcscmp wscanf	btowc	fread	iswalpha	memcpy	sscanf	tolower	wcstod
clearerr frexp iswdigit mktime strcmp towlower wcstombs clock fscanf iswgraph modf strcoll towupper wcstoul cos fseek iswlower perror strcpy ungetc wcsxfrm cosh fsetpos iswprint pow strcspn ungetwc wctob ctime ftell iswpunct printf strerror vfprintf wctomb difftime fwide iswspace putc strftime vfwprintf wctrans div fwprintf iswupper putchar strlen vprintf wctype exit fwrite iswxdigit puts strncat vsprintf wmemchr exp fwscanf isxdigit putwc strncmp vswprintf wmemcmp fabs getc labs putwchar strncpy vwprintf wmemcpy fclose getchar ldexp qsort strpbrk wcrtomb wmemmove feof getenv ldiv raise strrchr wcscat wmemset fflush getwc localtime realloc strstr wcscmp wscanf	calloc	free	iswcntrl	memmove	strcat	toupper	wcstok
clock fscanf iswgraph modf strcoll towupper wcstoul cos fseek iswlower perror strcpy ungetc wcsxfrm cosh fsetpos iswprint pow strcspn ungetwc wctob ctime ftell iswpunct printf strerror vfprintf wctomb difftime fwide iswspace putc strftime vfwprintf wctrans div fwprintf iswupper putchar strlen vprintf wctype exit fwrite iswxdigit puts strncat vsprintf wmemchr exp fwscanf isxdigit putwc strncmp vswprintf wmemcmp fabs getc labs putwchar strncpy vwprintf wmemcpy fclose getchar ldexp qsort strpbrk wcrtomb wmemmove feof getenv ldiv raise strspn wcscat wmemset fflush getwc localtime realloc strstr wcscmp wscanf	ceil	freopen	iswctype	memset	strchr	towctrans	wcstol
cos fseek iswlower perror strcpy ungetc wcsxfrm cosh fsetpos iswprint pow strcspn ungetwc wctob ctime ftell iswpunct printf strerror vfprintf wctomb difftime fwide iswspace putc strftime vfwprintf wctrans div fwprintf iswupper putchar strlen vprintf wctype exit fwrite iswxdigit puts strncat vsprintf wmemchr exp fwscanf isxdigit putwc strncmp vswprintf wmemcmp fabs getc labs putwchar strncpy vwprintf wmemcpy fclose getchar ldexp qsort strpbrk wcrtomb wmemmove feof getenv ldiv raise strrchr wcscat wmemset ferror gets localeconv rand strspn wcschr wprintf fflush getwc localtime realloc strstr wcscmp wscanf	clearerr	frexp	iswdigit	mktime	strcmp	towlower	wcstombs
cosh fsetpos iswprint pow strcspn ungetwc wctob ctime ftell iswpunct printf strerror vfprintf wctomb difftime fwide iswspace putc strftime vfwprintf wctrans div fwprintf iswupper putchar strlen vprintf wctype exit fwrite iswxdigit puts strncat vsprintf wmemchr exp fwscanf isxdigit putwc strncmp vswprintf wmemcmp fabs getc labs putwchar strncpy vwprintf wmemcpy fclose getchar ldexp qsort strpbrk wcrtomb wmemmove feof getenv ldiv raise strnchr wcscat wmemset ferror gets localeconv rand strspn wcschr wprintf fflush getwc localtime realloc strstr wcscmp wscanf	clock	fscanf	iswgraph	modf	strcoll	towupper	wcstoul
ctime ftell iswpunct printf strerror vfprintf wctomb difftime fwide iswspace putc strftime vfwprintf wctrans div fwprintf iswupper putchar strlen vprintf wctype exit fwrite iswxdigit puts strncat vsprintf wmemchr exp fwscanf isxdigit putwc strncmp vswprintf wmemcmp fabs getc labs putwchar strncpy vwprintf wmemcpy fclose getchar ldexp qsort strpbrk wcrtomb wmemmove feof getenv ldiv raise strrchr wcscat wmemset ferror gets localeconv rand strspn wcschr wprintf fflush getwc localtime realloc strstr wcscmp wscanf	cos	fseek	iswlower	perror	strcpy	ungetc	wcsxfrm
difftime fwide iswspace putc strftime vfwprintf wctrans div fwprintf iswupper putchar strlen vprintf wctype exit fwrite iswxdigit puts strncat vsprintf wmemchr exp fwscanf isxdigit putwc strncmp vswprintf wmemcmp fabs getc labs putwchar strncpy vwprintf wmemcpy fclose getchar ldexp qsort strpbrk wcrtomb wmemmove feof getenv ldiv raise strrchr wcscat wmemset ferror gets localeconv rand strspn wcschr wprintf fflush getwc localtime realloc strstr wcscmp wscanf	cosh	fsetpos	iswprint	pow	strcspn	ungetwc	wctob
div fwprintf iswupper putchar strlen vprintf wctype exit fwrite iswxdigit puts strncat vsprintf wmemchr exp fwscanf isxdigit putwc strncmp vswprintf wmemcmp fabs getc labs putwchar strncpy vwprintf wmemcpy fclose getchar ldexp qsort strpbrk wcrtomb wmemmove feof getenv ldiv raise strrchr wcscat wmemset ferror gets localeconv rand strspn wcschr wprintf fflush getwc localtime realloc strstr wcscmp wscanf	ctime	ftell	iswpunct	printf	strerror	vfprintf	wctomb
exit fwrite iswxdigit puts strncat vsprintf wmemchr exp fwscanf isxdigit putwc strncmp vswprintf wmemcmp fabs getc labs putwchar strncpy vwprintf wmemcpy fclose getchar ldexp qsort strpbrk wcrtomb wmemmove feof getenv ldiv raise strrchr wcscat wmemset ferror gets localeconv rand strspn wcschr wprintf fflush getwc localtime realloc strstr wcscmp wscanf	difftime	fwide	iswspace	putc	strftime	vfwprintf	wctrans
exp fwscanf isxdigit putwc strncmp vswprintf wmemcmp fabs getc labs putwchar strncpy vwprintf wmemcpy fclose getchar ldexp qsort strpbrk wcrtomb wmemmove feof getenv ldiv raise strrchr wcscat wmemset ferror gets localeconv rand strspn wcschr wprintf fflush getwc localtime realloc strstr wcscmp wscanf	div	fwprintf	iswupper	putchar	strlen	vprintf	wctype
fabs getc labs putwchar strncpy vwprintf wmemcpy fclose getchar ldexp qsort strpbrk wcrtomb wmemmove feof getenv ldiv raise strrchr wcscat wmemset ferror gets localeconv rand strspn wcschr wprintf fflush getwc localtime realloc strstr wcscmp wscanf	exit	fwrite	iswxdigit	puts	strncat	vsprintf	wmemchr
fclose getchar ldexp qsort strpbrk wcrtomb wmemmove feof getenv ldiv raise strrchr wcscat wmemset ferror gets localeconv rand strspn wcschr wprintf fflush getwc localtime realloc strstr wcscmp wscanf	exp	fwscanf	isxdigit	putwc	strncmp	vswprintf	wmemcmp
feof getenv ldiv raise strrchr wcscat wmemset ferror gets localeconv rand strspn wcschr wprintf fflush getwc localtime realloc strstr wcscmp wscanf	fabs	getc	labs	putwchar	strncpy	vwprintf	wmemcpy
ferror gets localeconv rand strspn wcschr wprintf fflush getwc localtime realloc strstr wcscmp wscanf	fclose	getchar	ldexp	qsort	strpbrk	wcrtomb	wmemmove
fflush getwc localtime realloc strstr wcscmp wscanf	feof	getenv	ldiv	raise	strrchr	wcscat	wmemset
	ferror	gets	localeconv	rand	strspn	wcschr	wprintf
fgetc getwchar log remove strtod wcscoll	fflush	getwc	localtime	realloc	strstr	wcscmp	wscanf
	fgetc	getwchar	log	remove	strtod	wcscoll	

C.4.1 Modifications to headers

[diff.mods.to.headers]

For compatibility with the Standard C library, the C++ Standard library provides the 18 *C headers* (D.4), but their use is deprecated in C++.

DRAFT: 28 May 1996

C.4.2 Modifications to definitions

[diff.mods.to.definitions]

C.4.2.1 Type wchar_t

[diff.wchar.t]

wchar_t is a keyword in this International Standard (2.11). It does not appear as a type name defined in any of <cstddef>, <cstdlib>, or <cwchar> (21.3).

C.4.2.2 Header <iso646.h>

[diff.header.iso646.h]

The tokens and, and_eq, bitand, bitor, compl, not_eq, not, or, or_eq, xor, and xor_eq are keywords in this International Standard (2.11). They do not appear as macro names defined in <ciso646>.

C.4.2.3 Macro NULL [diff.null]

The macro NULL, defined in any of <clocale>, <cstddef>, <cstdio>, <cstdlib>, <cstring>, <ctime>, or <cwchar>, is an implementation-defined C++ null-pointer constant in this International Standard (18.1).

C.4.3 Modifications to declarations

[diff.mods.to.declarations]

- 1 Header <cstring>: The following functions have different declarations:
 - strchr
 - strpbrk
 - strrchr
 - strstr
 - memchr
- 2 Subclause (21.3) describes the changes.

C.4.4 Modifications to behavior

[diff.mods.to.behavior]

- 1 Header <cstdlib>: The following functions have different behavior:
 - atexit
 - exit

Subclause (18.3) describes the changes.

- 2 Header <cset jmp>: The following functions have different behavior:
 - longjmp

Subclause (18.7) describes the changes.

C.4.4.1 Macro offsetof(type, member-designator)

[diff.offsetof]

The macro offsetof, defined in <cstddef>, accepts a restricted set of type arguments in this International Standard. Subclause (18.1) describes the change.

C.4.4.2 Memory allocation functions

[diff.malloc]

The functions calloc, malloc, and realloc are restricted in this International Standard. Subclause (20.4.6) describes the changes.

Annex D (normative) Compatibility features

[depr]

- 1 This Clause describes features of the C++ Standard that are specified for compatibility with existing implementations.
- These are deprecated features, where *deprecated* is defined as: Normative for the current edition of the Standard, but not guaranteed to be part of the Standard in future revisions.

D.1 Postfix increment operator

[depr.post.incr]

1 The use of an operand of type bool with the postfix ++ operator is deprecated (see 5.2.6).

D.2 static keyword

[depr.static]

1 The use of the static keyword is deprecated when declaring objects in namespace scope (see 3.3.5).

D.3 Access declarations

[depr.access.dcl]

1 Access declarations are deprecated (see 11.3).

2

D.4 Standard C library headers

[depr.c.headers]

1 For compatibility with the Standard C library, the C++ Standard library provides the 18 *C headers*, as shown in Table 113:

Table 113—C Headers

```
<assert.h>
             <iso646.h>
                          <setjmp.h>
                                        <stdio.h>
                                                     <wchar.h>
<ctype.h>
             imits.h>
                          <siqnal.h>
                                        <stdlib.h>
                                                     <wctype.h>
<errno.h>
             <locale.h>
                          <stdarg.h>
                                        <string.h>
<float.h>
             <math.h>
                          <stddef.h>
                                        <time.h>
```

- Each C header, whose name has the form *name*. h, behaves as if each name placed in the Standard library namespace by the corresponding *cname* header is also placed within the namespace scope of the namespace std and is followed by an explicit *using-declaration* (7.3.3)
- 3 [Example: The header <cstdlib> provides its declarations and definitions within the namespace std. The header <stdlib.h> makes these available in the global name space, much as in the C Standard.

 —end example]
- 4 The C++ headers
 - <iostream.h> and
 - <strstream.h>
 are similarly available.

D.5 Old iostreams members

[depr.ios.members]

1 The following member names are in addition to names specified in Clause lib.iostreams:

```
namespace std {
  class ios_base {
   public:
    typedef T1 io_state;
    typedef T2 open_mode;
    typedef T3 seek_dir;
    typedef OFF_T streamoff;
    typedef OFF_T streampos;
    // remainder unchanged
  };
}
```

- The type io_state is a synonym for an integer type (indicated here as *T1*) that permits certain member functions to overload others on parameters of type iostate and provide the same behavior.
- The type open_mode is a synonym for an integer type (indicated here as *T2*) that permits certain member functions to overload others on parameters of type openmode and provide the same behavior.
- The type seek_dir is a synonym for an integer type (indicated here as *T3*) that permits certain member functions to overload others on parameters of type iostate and provide the same behavior.
- The type streamoff is an implementation-defined type that satisfies the requirements of type *OFF_T* (27.1.2.3).
- The type streampos is an implementation-defined type that satisfies the requirements of type **POS_T** (27.1.2.4).
- An implementation may provide the following additional member function, which has the effect of calling sbumpc() (27.5.2.2.3):

```
namespace std {
  template<class charT, class traits = ios_traits<charT> >
  class basic_streambuf {
  public:
    void stossc();
    // remainder unchanged
  };
}
```

An implementation may provide the following member functions that overload signatures specified in Clause lib.iostreams:

```
namespace std {
  template<class charT, class Traits> class basic_ios {
  public:
    void clear(io_state state);
    void setstate(io_state state);
    // remainder unchanged
  };

class ios_base {
  public:
    void exceptions(io_state);
    // remainder unchanged
  };
```

```
template<class charT, class traits = ios_traits<charT> >
 class basic_streambuf {
 public:
   pos_type pubseekoff(off_type off, ios_base::seek_dir way,
              ios_base::open_mode which = ios_base::in | ios_base::out);
   pos_type pubseekpos(pos_type sp,
              ios_base::open_mode which = ios_base::in | ios_base::out);
   // remainder unchanged
 };
  template <class charT, class traits = ios_traits<charT> >
 class basic_filebuf : public basic_streambuf<charT,traits> {
   basic_filebuf<charT,traits>* open(const char* s, ios_base::open_mode mode);
   // remainder unchanged
 template <class charT, class traits = file_traits<charT> >
 class basic_ifstream : public basic_istream<charT,traits> {
   void open(const char* s, open_mode mode = in);
   // remainder unchanged
 };
 template <class charT, class traits = file_traits<charT> >
 class basic_ofstream : public basic_ostream<charT,traits> {
 public:
   void open(const char* s, ios_base::open_mode mode = out | trunc);
   // remainder unchanged
 };
}
```

DRAFT: 28 May 1996

The effects of these functions is to call the corresponding member function specified in Clause lib.iostreams .

Box 152

9

ISSUE: Were these intended to be allowed in the template, or only in the specializations for char?

D.6 char* streams

[depr.str.strstreams]

The header <strstream> (and, as per D.4, <strstream.h>) defines three types that associate stream buffers with character array objects and assist reading and writing such objects.

D.6.1 Class strstreambuf

[depr.strstreambuf]

```
namespace std {
  class strstreambuf : public basic_streambuf<char> {
  public:
    explicit strstreambuf(streamsize alsize_arg = 0);
    strstreambuf(void* (*palloc_arg)(size_t), void (*pfree_arg)(void*));
    strstreambuf(char* gnext_arg, streamsize n, char* pbeg_arg = 0);
    strstreambuf(const char* gnext_arg, streamsize n);
```

Ι

```
strstreambuf(signed char* gnext\_arg, streamsize n,
                 signed char* pbeg_arg = 0);
    strstreambuf(const signed char* gnext_arg, streamsize n);
    strstreambuf(unsigned char* gnext_arg, streamsize n,
                 unsigned char* pbeg_arg = 0);
    \verb|strstreambuf(const unsigned char* gnext_arg, streamsize n)|;
    virtual ~strstreambuf();
    void freeze(bool freezef1 = 1);
    char* str();
    int pcount();
  protected:
    virtual int_type overflow (int_type c = EOF);
    virtual int_type pbackfail(int_type c = EOF);
    virtual int_type underflow();
    virtual pos_type seekoff(off_type off, ios_base::seekdir way,
                              ios_base::openmode which
                               = ios_base::in | ios_base::out);
    virtual pos_type seekpos(pos_type sp, ios_base::openmode which
                              = ios_base::in | ios_base::out);
    virtual streambuf<char>* setbuf(char* s, streamsize n);
 private:
// typedef T1 strstate;
                                         exposition only
// static const strstate allocated;
                                         exposition only
// static const strstate constant;
                                         exposition only
// static const strstate dynamic;
                                         exposition only
// static const strstate frozen;
                                         exposition only
// strstate strmode;
                                         exposition only
// streamsize alsize;
                                         exposition only
// void* (*palloc)(size_t);
                                         exposition only
// void (*pfree)(void*);
                                         exposition only
 };
```

- The class strstreambuf associates the input sequence, and possibly the output sequence, with an object of some *character* array type, whose elements store arbitrary values. The array object has several attributes.
- 2 [*Note:* For the sake of exposition, these are represented as elements of a bitmask type (indicated here as *T1*) called *strstate*. The elements are:
 - allocated, set when a dynamic array object has been allocated, and hence should be freed by the destructor for the strstreambuf object;
 - constant, set when the array object has const elements, so the output sequence cannot be written;
 - *dynamic*, set when the array object is allocated (or reallocated) as necessary to hold a character sequence that can change in length;
 - frozen, set when the program has requested that the array object not be altered, reallocated, or freed.—end note]
- 3 [*Note:* For the sake of exposition, the maintained data is presented here as:
 - strstate strmode, the attributes of the array object associated with the strstreambuf object;
 - int alsize, the suggested minimum size for a dynamic array object;
 - void* (*palloc) (size_t), points to the function to call to allocate a dynamic array object;

— void (*pfree) (void*), points to the function to call to free a dynamic array object. —end note]

Each object of class strstreambuf has a *seekable area*, delimited by the pointers *seeklow* and *seekhigh*. If *gnext* is a null pointer, the seekable area is undefined. Otherwise, *seeklow* equals *gbeg* and *seekhigh* is either *pend*, if *pend* is not a null pointer, or *gend*.

D.6.1.1 strstreambuf constructors

[depr.strstreambuf.cons]

explicit strstreambuf(streamsize alsize_arg = 0);

Effects: Constructs an object of class strstreambuf, initializing the base class with streambuf(). The postconditions of this function are indicated in Table 114:

Table 114—strstreambuf(streamsize) effects

Element	Value
strmode	dynamic
alsize	alsize_arg
palloc	a null pointer
pfree	a null pointer

strstreambuf(void* (*palloc_arg)(size_t), void (*pfree_arg)(void*));

Effects: Constructs an object of class strstreambuf, initializing the base class with streambuf(). The postconditions of this function are indicated in Table 115:

Table 115—strstreambuf(void* (*)(size_t),void (*)(void*) effects

Element	Value
strmode	dynamic
alsize	an unspecified value
palloc	palloc_arg
pfree	pfree_arg

Effects: Constructs an object of class strstreambuf, initializing the base class with streambuf(). The postconditions of this function are indicated in Table 116:

Table 116—strstreambuf(charT*, streamsize, charT*) effects

Element	Value
strmode	0
alsize	an unspecified value
palloc	a null pointer
pfree	a null pointer

1 gnext_arg shall point to the first element of an array object whose number of elements N is determined as follows:

```
— If n > 0, N is n.
```

```
— If n == 0, Nis::strlen(gnext_arg).
— If n < 0, Nis INT MAX.<sup>277)</sup>
```

2 If pbeg_arg is a null pointer, the function executes:

```
setg(gnext_arg, gnext_arg, gnext_arg + N);
```

3 Otherwise, the function executes:

```
setg(gnext_arg, gnext_arg, pbeg_arg);
setp(pbeg_arg, pbeg_arg + N);

strstreambuf(const char* gnext_arg, streamsize n);
strstreambuf(const signed char* gnext_arg, streamsize n);
strstreambuf(const unsigned char* gnext_arg, streamsize n);
```

Effects: Behaves the same as strstreambuf((char*)gnext_arg,n), except that the constructor also sets constant in strmode.

```
virtual ~strstreambuf();
```

Effects: Destroys an object of class strstreambuf. The function frees the dynamically allocated array object only if strmode & allocated != 0 and strmode & frozen == 0. (Subclause _lib.strstreambuf.virtuals_ describes how a dynamically allocated array object is freed.)

D.6.1.2 Member functions

[depr.strstreambuf.members]

```
void freeze(bool freezefl = 1);
```

Effects: If strmode & dynamic is non-zero, alters the freeze status of the dynamic array object as follows:

- If freezefl is false, the function sets frozen in strmode.
- Otherwise, it clears frozen in strmode.

```
char* str();
```

Effects: Calls freeze(), then returns the beginning pointer for the input sequence, gbeg.

Notes: The return value can be a null pointer.

```
int pcount() const;
```

Effects: If the next pointer for the output sequence, *pnext*, is a null pointer, returns zero. Otherwise, returns the current effective length of the array object as the next pointer minus the beginning pointer for the output sequence, *pnext* - *pbeg*.

D.6.1.3 strstreambuf overridden virtual functions

[depr.strstreambuf.virtuals]

```
int_type overflow(int_type c = EOF);
```

Box 153

This needs to be rewritten in terms of consuming characters to be consistent with the revised protocol for overflow.

Effects: Appends the character designated by c to the output sequence, if possible, in one of two ways:

— If c = EOF and if either the output sequence has a write position available or the function makes a write position available (as described below), assigns c = t + t.

The function signature strlen(const char*) is declared in <cstring>. (21.3). The macro INT_MAX is defined in <climits>(18.2).

strstreambuf overridden virtual functions

Returns (unsigned char) c.

— If c == EOF, there is no character to append. Returns a value other than EOF.

1 Returns EOF to indicate failure.

Notes: The function can alter the number of write positions available as a result of any call.

To make a write position available, the function reallocates (or initially allocates) an array object with a sufficient number of elements n to hold the current array object (if any), plus at least one additional write position. How many additional write positions are made available is otherwise unspecified. ²⁷⁸⁾ If palloc is not a null pointer, the function calls (*palloc)(n) to allocate the new dynamic array object. Otherwise, it evaluates the expression new chart[n]. In either case, if the allocation fails, the function returns EOF. Otherwise, it sets allocated in strmode.

- To free a previously existing dynamic array object whose first element address is *p*: If *pfree* is not a null pointer, the function calls (**pfree*)(*p*). Otherwise, it evaluates the expression delete[] *p*.
- If strmode & dynamic == 0, or if strmode & frozen != 0, the function cannot extend the array (reallocate it with greater length) to make a write position available.

int_type pbackfail(int_type c = EOF);

Box 154

This needs to be rewritten in terms of consuming characters to be consistent with the revised protocol for pbackfail.

- 4 Puts back the character designated by c to the input sequence, if possible, in one of three ways:
 - If c != EOF, if the input sequence has a putback position available, and if (char)c == gnext[- 1], assigns gnext 1 to gnext.
 Returns c.
 - If c != EOF, if the input sequence has a putback position available, and if strmode & constant is zero, assigns c to *--gnext.
 Returns c.
 - If c == EOF and if the input sequence has a putback position available, assigns gnext 1 to gnext.

Returns a value other than EOF.

5 Returns EOF to indicate failure.

Notes: If the function can succeed in more than one of these ways, it is unspecified which way is chosen. The function can alter the number of putback positions available as a result of any call.

int_type underflow();

Box 155

This needs to be rewritten in terms of consuming characters to be consistent with the revised protocol for underflow.

Effects: Reads a character from the *input sequence*, if possible, without moving the stream position past it, as follows:

— If the input sequence has a read position available the function signals success by returning | .(unsignedchar)*gnext

An implementation should consider alsize in making this decision.

— Otherwise, if the current write next pointer pnext is not a null pointer and is greater than the current read end pointer gend, makes a read position available by: assigning to gend a value greater than gnext and no greater than pnext.

DRAFT: 28 May 1996

Returns (unsigned char)*gnext.

6 Returns EOF to indicate failure.

Notes: The function can alter the number of read positions available as a result of any call.

pos_type seekoff(off_type off, seekdir way, openmode which = in | out);

Box 156 Check vs. 27.7.1.3

Effects: Alters the stream position within one of the controlled sequences, if possible, as indicated in Table 117:

Table 117—seekoff positioning

Conditions	Result
(which & ios::in) != 0	positions the input sequence
(which & ios::out) != 0	positions the output sequence
Otherwise,	
(which & (ios::in	positions both the input and the output sequences
ios::out)) == (ios::in	
ios::out))	
and way == either	
ios::beg or ios::end	
Otherwise,	the positioning operation fails.

Box 157

Comment: this condition is unclear. If the 2nd condition is true, is the 1st condition always true? If so, the 2nd operation may occur, mayn't it?

For a sequence to be positioned, if its next pointer is a null pointer, the positioning operation fails. Otherwise, the function determines *newoff* as indicated in Table 118:

Table 118—newoff values

Condition	newoff Value
way == ios::beg	0
way == ios::cur	the next pointer minus the beginning pointer (xnext - xbeg)
way == ios::end	seekhigh minus the beginning pointer (seekhigh - xbeg)
<pre>If (newoff + off) < (seeklow - xbeg), or (seekhigh - xbeg) < (newoff + off)</pre>	the positioning operation fails

strstreambuf overridden virtual functions

8 Otherwise, the function assigns xbeg + newoff + off to the next pointer xnext.

Returns: pos_type(newoff), constructed from the resultant offset newoff (of type off_type), that stores the resultant stream position, if possible. If the positioning operation fails, or if the constructed object cannot represent the resultant stream position, the object stores an invalid stream position.

Box 158

Note: Need posT object which stores an invalid stream position. Comment: Not clear if the constructed object cannot represent the resultant stream position

Effects: Alters the stream position within one of the controlled sequences, if possible, to correspond to the stream position stored in sp (as described below).

- If (which & ios::in) != 0, positions the input sequence.
- If (which & ios::out) != 0, positions the output sequence.
- If the function positions neither sequence, the positioning operation fails.
- For a sequence to be positioned, if its next pointer is a null pointer, the positioning operation fails. Otherwise, the function determines newoff from sp.offset():
 - If newoff is an invalid stream position, has a negative value, or has a value greater than (seekhigh-seeklow), the positioning operation fails
 - Otherwise, the function adds newoff to the beginning pointer xbeg and stores the result in the next pointer xnext.

Returns: pos_type(newoff), constructed from the resultant offset newoff (of type off_type), that stores the resultant stream position, if possible. If the positioning operation fails, or if the constructed object cannot represent the resultant stream position, the object stores an invalid stream position.

```
streambuf<char>* setbuf(char* s, streamsize n);
```

Effects: Performs an operation that is defined separately for each class derived from strstreambuf.

D.6.2 Class istrstream

[depr.istrstream]

```
namespace std {
  class istrstream : public basic_istream<char> {
   public:
     explicit istrstream(const char* s);
     explicit istrstream(char* s);
     istrstream(const char* s, streamsize n);
     istrstream(char* s, streamsize n);
     virtual ~istrstream();

     strstreambuf* rdbuf() const;
     char *str();
     private:
// strstreambuf sb; exposition only
     };
}
```

1 The class istrstream supports the reading of objects of class strstreambuf. It supplies a strstreambuf object to control the associated array object. For the sake of exposition, the maintained data is presented here as:

DRAFT: 28 May 1996

— *sb*, the strstreambuf object.

D.6.2.1 istrstream constructors

[depr.istrstream.cons]

```
explicit istrstream(const char* s);
explicit istrstream(char* s);
```

Effects: Constructs an object of class istrstream, initializing the base class with istream(&sb) and initializing sb with strstreambuf(s,0)). s shall designate the first element of an NTBS.

```
istrstream(const char* s, streamsize n);
```

Effects: Constructs an object of class istrstream, initializing the base class with istream(&sb) and initializing sb with strstreambuf(s,n). s shall designate the first element of an array whose length is n elements, and n shall be greater than zero.

D.6.2.2 Member functions

[depr.istrstream.members]

```
strstreambuf* rdbuf() const;
Returns: (strstreambuf*)&sb.
char* str();
Returns: rdbuf()->str().
```

D.6.3 Class ostrstream

[depr.ostrstream]

```
namespace std {
  class ostrstream : public basic_ostream<char> {
  public:
    ostrstream();
    ostrstream(char* s, int n, ios_base::openmode mode = ios_base::out);
    virtual ~ostrstream();

    strstreambuf* rdbuf() const;
    void freeze(int freezefl = 1);
    char* str();
    int pcount() const;
    private:
// strstreambuf sb; exposition only
    };
}
```

1 The class ostrstream supports the writing of objects of class strstreambuf. It supplies a strstreambuf object to control the associated array object. For the sake of exposition, the maintained data is presented here as:

— *sb*, the strstreambuf object.

D.6.3.1 ostrstream constructors

[depr.ostrstream.cons]

```
ostrstream();
```

Effects: Constructs an object of class ostrstream, initializing the base class with ostream(&sb) and initializing sb with strstreambuf()).

```
ostrstream(char* s, int n, ios_base::openmode mode = ios_base::out);
```

Effects: Constructs an object of class ostrstream, initializing the base class with ostream(&sb), and initializing sb with one of two constructors:

```
— If mode \& app == 0, then s shall designate the first element of an array of n elements. The constructor is strstreambuf(s, n, s).
```

— If mode & app != 0, then s shall designate the first element of an array of n elements that contains an NTBS whose first element is designated by s.

The constructor is strstreambuf(s, n, s + ::strlen(s)).

```
D.6.3.2 Member functions
```

[depr.ostrstream.members]

```
Returns: (strstreambuf*)&sb.
void freeze(int freezefl = 1);

Effects: Calls rdbuf()->freeze(freezefl).
char* str();

Returns: rdbuf()->str().
int pcount() const;

Returns: rdbuf()->pcount().
D.6.4 Class strstream

[depr.strstream]
```

```
namespace std {
 class strstream
   : public basic_iostream<char> {
 public:
  // Types
   typedef char
                                                 char_type;
   typedef typename ios_traits<char>::int_type int_type
   typedef typename ios_traits<char>::pos_type pos_type;
   typedef typename ios_traits<char>::off_type off_type;
  // consturctors/destructor
   strstream();
   strstream(char* s, int n,
              ios_base::openmode mode = ios_base::in|ios_base::out);
   virtual ~strstream();
  // Members:
   strstreambuf* rdbuf() const;
   void freeze(int freezefl = 1);
   int pcount() const;
   char* str();
 private:
  // strstreambuf sb; exposition only
  };
}
```

1 The class strstream supports reading and writing from objects of classs strstreambuf. It supplies a strstreambuf object to control the associated array object. For the sake of exposition, the maintained data is presented here as

— *sb*, the strstreambuf object.

The function signature strlen(const char*) is declared in <cstring> (21.3).

D.6.4.1 strstream constructors

[depr.strstream.cons]

ststream();

Effects: Constructs an object of class strstream, initializing the base class with iostream(&sb).

Effects: Constructs an object of class strstream, initializing the base class with iostream(&sb) and initializing sb with one of the two constructors:

DRAFT: 28 May 1996

- If mode&app==0, then s shall designate the first element of an array of n elements. The constructor is strstreambuf(s,n,s).
- If mode&app==0, then s shall designate the first element of an array of n elements that contains an NTBS whose first element is designated by s. The constructor is strstreambuf(s, n, s+::strlen(s)).

virtual ~strstream()

Effects: Destroys an object of class strstream.

strstreambuf* rdbuf() const;

Returns: &sb.

void freeze(int freezefl = 1);

Effects: Calls rdbuf()->freeze(freezefl).

char* str();

Returns: rdbuf()->str().

int pcount() const;

Returns: rdbuf()->pcount().

Annex E (normative) Universal-character-names for Identifiers [extended]

- 1 This Clause lists the hexadecimal code values that are valid in universal-character-names in C++ identifiers.
- This table is reproduced unchanged from ISO/IEC PDTR 10176, produced by ISO/IEC JTC1/SC22/WG20, except that the ranges 0041-005a and 0061-007a designate the upper and lower case English alphabets, which are part of the basic source character set, and are not repeated in the table below. [*Note:* If PDTR 10176 is changed during its balloting and adoption as a TR, then this table should be changed to match its changes.]

Latin: 00c0-00d6,00d8-00f6,00f8-01f5,01fa-0217, 0250-02a8,1e00-1e9a,1ea0-1ef9

Greek: 0384,0388-038a,038c,038e-03a1,03a3-03ce,03d0-03d6,03da,03dc,03de, 03e0,03e2-03f3, 1f00-1f15,1f18-1f1d,1f20-1f45,1f48-1f4d,1f50-1f57,1f59,1f5b,1f5d, 1f5f-1f7d,1f80-1fb4,1fb6-1fbc,1fc2-1fc4,1fc6-1fcc,1fd0-1fd3,1fd6-1fdb,1fe0-1fec,1ff2-1ff4,1ff6-1ffc

Cyrilic: 0401-040d,040f-044f,0451-045c,045e-0481,0490-04c4,04c7-04c8, 04cb-04cc,04d0-04eb,04ee-04f5,04f8-04f9

Armenian: 0531-0556,0561-0587

Hebrew: 05d0-05ea,05f0-05f4

Arabic: 0621-063a,0640-0652,0670-06b7,06ba-06be,06c0-06ce,06e5-06e7

Devanagari: 0905-0939,0958-0962

Bengali: 0985-098c,098f-0990,0993-09a8,09aa-09b0,09b2,09b6-09b9, 09dc-09dd,09df-09e1,09f0-09f1

Gurmukhi: 0a05-0a0a,0a0f-0a10,0a13-0a28,0a2a-0a30,0a32-0a33, 0a35-0a36,0a38-0a39,0a59-0a5c,0a5e

 $Gujarati:\ 0a85-0a8b,0a8d,0a8f-0a91,0a93-0aa8,0aaa-0ab0,0ab2-0ab3,\ 0ab5-0ab9,0ae0$

Oriya: 0b05-0b0c,0b0f-0b10,0b13-0b28,0b2a-0b30,0b32-0b33,0b36-0b39, 0b5c-0b5d,0b5f-0b61

Tamil: 0b85-0b8a,0b8e-0b90,0b92-0b95,0b99-0b9a,0b9c,0b9e-0b9f,0ba3-0ba4, 0ba8-0baa,0bae-0bb5,0bb7-0bb9

Telugu: 0c05-0c0c,0c0e-0c10,0c12-0c28,0c2a-0c33,0c35-0c39,0c60-0c61

Kannada: 0c85-0c8c,0c8e-0c90,0c92-0ca8,0caa-0cb3,0cb5-0cb9,0ce0-0ce1

Malayalam: 0d05-0d0c,0d0e-0d10,0d12-0d28,0d2a-0d39,0d60-0d61

Thai: 0e01-0e30,0e32-0e33,0e40-0e46,0e4f-0e5b

Universal-character-names for Identifiers

Lao: 0e81-0e82,0e84,0e87,0e88,0e8a,0e0d,0e94-0e97,0e99-0e9f,0ea1-0ea3, 0ea5,0ea7,0eaa,0eab,0ead-0eb0,0eb2,0eb3,0ebd,0ec0-0ec4,0ec6

Georgian: 10a0-10c5,10d0-10f6

Hiragana: 3041-3094,309b-309e

Katakana: 30a1-30fe

Bopmofo: 3105-312c

Hangul: 1100-1159,1161-11a2,11a8-11f9

 $CJK\ \ Unified\ \ Ideographs:\ f900-fa2d,\ fb1f-fb36,fb38-fb3c,fb3e,fb40-fb41,fb42-fb44,fb46-fbb1,fbd3-fd3f,\ fd50-fd8f,fd92-fdc7,fdf0-fdfb,fe70-fe72,fe74,5e76-fefc,\ \ ff21-ff3a,ff41-ff5a,ff66-ffbe,ffc2-ffc7,ffca-ffcf,ffd2-ffd7,ffda-ffdc,4e00-9fa5$